

#### CORPORATE IDENTITY NUMBER: U52300HP2007PLC030800

REGISTERED OFFICE	CORPORATE OFFICE	CONTACT PERSON
Plot No. 3, Sector- III, Parwanoo, Himachal Pradesh -173 220	Kamla Centre, S.C.O. 88-89, Sector 8-C Madhya Marg, Chandigarh -160 009	Anil Kumar Company Secretary and
Telephone: + 91 1792 232 462/233 402	Telephone: + 91 172 2548 223/24	Compliance Officer
E-MAIL	TELEPHONE	WEBSITE
anil.dhiman@ethoswatches.com	+ 91 172 2548 223/24	www.ethoswatches.com

### PROMOTERS OF OUR COMPANY: YASHOVARDHAN SABOO, KDDL LIMITED, MAHEN DISTRIBUTION LIMITED

Initial public offering of up to [●] Equity Shares of face value ₹ 10 each ("Equity Shares") aggregating up to ₹ [●] ("Offer") which comprises:

- Fresh issue of up to [•] Equity Shares aggregating up to ₹ 40,000 lakhs ("Fresh Issue")
- Offer for Sale up to 11,08,037 Equity Shares aggregating up to ₹ [•] ("Offer for Sale").

This Offer is being made through the Book Building Process, in terms of Rule 19(2)(b) of the Securities Contracts (Regulation) Rules, 1957, as amended ("SCRR") read with Regulation 31 of the Securities and Exchange Board of India (Issue of Capital and Disclosure Requirements) Regulations, 2018, as amended (the "SEBI ICDR Regulations") and in compliance with Regulation 6(1) of the SEBI ICDR Regulations.

OFFER FOR SALE			
Name of the Selling Shareholders	Туре	Number of Shares	Average cost of acquisition (In ₹)
Yashovardhan Saboo	Promoter	Up to 2,75,000	100.95
KDDL Limited	Promoter	Up to 5,00,000	93.51
Mahen Distribution Limited	Promoter	Up to 50,000	36.38
Saboo Ventures LLP	Promoter's Group	Up to 1,50,000	180.56
Anuradha Saboo	Promoter's Group	Up to 60,000	141.36
Jai Vardhan Saboo	Promoter's Group	Up to 15,000	186.24
VBL Innovations Private Limited	Promoter's Group	Up to 10,500	140.24
Anil Khanna	Other	Up to 6,250	130.80
Nagarajan Subramanian	Other	Up to 19,231	99.09
C. Raja Sekhar	Other	Up to 10,556	121.96
Karan Singh Bhandari	Other	Up to 3,000	28.86
Harsh Vardhan Bhuwalka	Other	Up to 2,125	140.24
Anand Vardhan Bhuwalka	Other	Up to 2,125	140.24
Shalini Bhuwalka	Other	Up to 2,125	140.24
Manju Bhuwalka	Other	Up to 2,125	140.24
BID/OFFER PROGRAMME			
Anchor Investor Bidding Date [●]			•]
Bid/Offer Opens On*		[1	•]
Bid/Offer Closes On**		[	•]

<sup>\*</sup>Our Company and Selling Shareholders may, in consultation with the Book Running Lead Managers, consider participation by Anchor Investors in accordance with the SEBI ICDR Regulations. The Anchor Investor Bid/Offer Period shall be one Working Day prior to the Bid/Offer Opening Date.

<sup>\*\*</sup> Our Company and Selling Shareholders may, in consultation with the Book Running Lead Managers, consider closing the Bid/Offer Period for QIBs one Working Day prior to the Bid/Offer Closing Date in accordance with the SEBI ICDR Regulations.



Our Company was originally incorporated as 'Kamla Retail Limited' under the provisions of Companies Act, 1956, at Parwanoo, Himachal Pradesh, pursuant to the certificate of incorporation dated November 5, 2007, issued by the Assistant Registrar of Companies, Punjab, Himachal Pradesh and Chandigarh. Subsequently, the name of our Company was changed to 'Ethos Limited' pursuant to a special resolution passed by the Shareholders of our Company on March 2, 2012, and a revised certificate of incorporation was issued by Registrar of Companies, Himachal Pradesh on March 5, 2012. For further details in relation to change in name and Registered Office of our Company, see "History and Certain Corporate Matters" on page 216.

Registered Office: Plot No. 3 Sector- III, Parwanoo Himachal Pradesh -173 220; Telephone: + (91) 1792 232 462/233 402

Corporate Office: Kamla Centre, S.C.O. 88-89, Sector 8-C Madhya Marg, Chandigarh 160 009; Telephone: + (91) 172 2548223/24

Contact Person: Anil Kumar, Company Secretary and Compliance Officer; Telephone: + (91) 9780687553 E-mail: anil.dhiman@ethoswatches.com; Website: www.ethoswatches.com;

Corporate Identity Number: U52300HP2007PLC030800

#### OUR PROMOTERS: YASHOVARDHAN SABOO; KDDL LIMITED AND MAHEN DISTRIBUTION LIMITED

INITIAL PUBLIC OFFERING OF UP TO [♠] EQUITY SHARES OF FACE VALUE OF ₹ 10 EACH ("EQUITY SHARES") OF ETHOS LIMITED (THE "COMPANY" OR THE "ISSUER") FOR CASH AT A PRICE OF ₹ [•] PER EQUITY SHARE (INCLUDING A SHARE PREMIUM OF ₹ [•] PER EQUITY SHARE) ("OFFER PRICE") AGGREGATING UP TO ₹ [•] LAKHS (THE "OFFER") COMPRISING A FRESH ISSUE OF UP TO [•] EQUITY SHARES AGGREGATING UP TO ₹ 40,000 LAKHS (THE "FRESH ISSUE") AND AN OFFER FOR SALE OF UP TO 11,08,037 EQUITY SHARES AGGREGATING UP TO ₹ [•] LAKHS BY THE SELLING SHAREHOLDERS REFERRED TO IN ANNEXURE A. (THE "OFFER FOR SALE"). THE OFFER WOULD CONSTITUTE [ullet]%, OF OUR POST-OFFER PAID-UP EQUITY SHARE CAPITAL.

THE OFFER PRICE IS [•] TIMES THE FACE VALUE OF THE EQUITY SHARES. THE PRICE BAND WILL BE DECIDED BY OUR COMPANY AND SELLING SHAREHOLDERS IN CONSULTATION WITH THE BOOK RUNNING LEAD MANAGERS, AND THE MINIMUM BID LOT WILL BE DECIDED BY OUR COMPANY AND SELLING SHAREHOLDERS IN CONSULTATION WITH THE BOOK RUNNING LEAD MANAGERS AS PER APPLICABLE LAW, AND WILL BE DECIDED BY OUR COMPANY AND SELLING SHAREHOLDERS IN CONSULTATION WITH THE BOOK RUNNING LEAD MANAGERS AS PER APPLICABLE LAW, AND WILL BE DECIDED BY OUR COMPANY AND SELLING SHAREHOLDERS IN CONSULTATION WITH THE BOOK RUNNING LEAD MANAGERS AS PER APPLICABLE LAW, AND WILL BE DECIDED BY OUR COMPANY AND SELLING SHAREHOLDERS IN CONSULTATION WITH THE BOOK RUNNING LEAD MANAGERS AS PER APPLICABLE LAW, AND WILL BE DECIDED BY OUR COMPANY AND SELLING SHAREHOLDERS IN CONSULTATION WITH THE BOOK RUNNING LEAD MANAGERS, AND THE MINIMUM BID LOT WILL BE DECIDED BY OUR COMPANY AND SELLING SHAREHOLDERS IN CONSULTATION WITH THE BOOK RUNNING LEAD MANAGERS, AND THE MINIMUM BID LOT WILL BE DECIDED BY OUR COMPANY AND SELLING SHAREHOLDERS IN CONSULTATION WITH THE BOOK RUNNING LEAD MANAGERS, AND THE MINIMUM BID LOT WILL BE DECIDED BY OUR COMPANY AND SELLING SHAREHOLDERS IN CONSULTATION WITH THE BOOK RUNNING LEAD MANAGERS, AND THE MINIMUM BID LOT WILL BE DECIDED BY OUR COMPANY AND SELLING SHAREHOLDERS IN CONSULTATION WITH THE BOOK RUNNING LEAD MANAGERS, AND WILL BE ADVERTISED IN [6] EDITIONS OF [6] AN ENGLISH NATIONAL DAILY NEWSPAPER [6], HINDI ALSO BEING THE REGIONAL LANGUAGE OF HIMACHAL PRADESH, WHERE OUR REGISTERED OFFICE IS LOCATED, EACH WITH WIDE CIRCULATION, AT LEAST TWO WORKING DAYS PRIOR TO THE BID/OFFER OPENING DATE AND SHALL BE MADE AVAILABLE TO BSE LIMITED ("BSE") AND NATIONAL STOCK EXCHANGE OF INDIA LIMITED ("NSE"), (BSE TOGETHER WITH NSE, THE "STOCK EXCHANGES") FOR THE PURPOSE OF UPLOADING ON THEIR RESPECTIVE WEBSITES IN ACCORDANCE WITH SECURITIES AND EXCHANGE BOARD OF INDIA (ISSUE OF CAPITAL AND DISCLOSURE REQUIREMENTS) REGULATIONS, 2018, AS AMENDED (THE "SEBI ICDR REGULATIONS").

OUR COMPANY, IN CONSULTATION WITH THE BOOK RUNNING LEAD MANAGERS, MAY CONSIDER A FURTHER ISSUE OF EQUITY SHARES, INCLUDING BY WAY OF A PRIVATE PLACEMENT OF EQUITY SHARES AGGREGATING UP TO ₹ 5,000 LAKHS AT ITS DISCRETION, PRIOR TO THE FILING OF THE RED HERRING PROSPECTUS WITH THE REGISTRAR OF COMPANIES, HIMACHAL PRADESH AT CHANDIGARH ("PRE-IPO PLACEMENT"). IF THE PRE-IPO PLACEMENT IS COMPLETED, THE FRESH ISSUE SIZE WILL BE REDUCED TO THE EXTENT OF SUCH PRE-IPO PLACEMENT, SUBJECT TO THE OFFER CONSTITUTING AT LEAST [•]% OF THE POST-OFFER PAID-UP EQUITY SHARE CAPITAL OF OUR COMPANY.

In case of any revision to the Price Band, the Bid/Offer Period will be extended by at least three additional Working Days after such revision in the Price Band, subject to the Bid/Offer Period not exceeding 10 Working Days. In cases of force majeure, banking strike or similar circumstances, our Company may, in consultation with the Book Running Lead Managers, for reasons to be recorded in writing, extend the Bid / Offer Period for a minimum of three Working Days, subject to the Bid/ Offer Period not exceeding 10 Working Days. Any revision in the Price Band and the revised Bid/Offer Period, if applicable, will be widely disseminated by notification to the Stock Exchanges, by issuing a public notice, and also by indicating the change on the respective websites of the Book Running Lead Managers and at the terminals of the Syndicate Member(s) and by intimation to the Designated Intermediaries and the Sponsor Banks, as applicable.

This is an Offer in terms of Rule 19(2)(b) of the Securities Contracts (Regulation) Rules, 1957, as amended ("SCRR"), read with Regulation 31 of the SEBI ICDR Regulations. The Offer is being made through the Book Building Process in terms of Regulation 6(1) of the SEBI ICDR Regulations, wherein not more than 50% of the Offer shall be available for allocation on a proportionate basis to Qualified Institutional Buyers ("QIBs", and such portion, the "QIB Portion"). Our Company and the Selling Shareholders may, in consultation with the Book Running Lead Managers, allocate up to 60% of the QIB Portion to Anchor Investors on a discretionary basis in accordance with the SEBI ICDR Regulations ("Anchor Investor Portion"), out of which at least one-third shall be available for allocation to domestic Mutual Funds only, subject to valid Bids being received from the domestic Mutual Funds at or above the Anchor Investor Allocation Price. In the event of under-subscription, or non-allocation in the Anchor Investor Portion, the balance Equity Shares shall be added to the Net QIB Portion. Further, 5% of the Net QIB Portion shall be available for allocation on a proportionate basis to Mutual Funds only, and the remainder of the Net QIB Portion shall be available for allocation on a proportionate basis to all QIB Bidders, including Mutual Funds, subject to valid Bids being received at or above the Offer Price. Further, not less than 15% of the Offer shall be available for allocation on a proportionate basis to Non-Institutional Bidders and not less than 35% of the Offer shall be available for allocation to Retail Individual Bidders ("RIBs") in accordance with SEBI ICDR Regulations, subject to valid Bids being received at or above the Offer Price. All potential Bidders, other than Anchor Investors, are required to mandatorily utilise the Application Supported by Blocked Amount ("ASBA") process by providing details of their respective bank account (including UPI ID (defined hereinafter) in case of RIBs) which will be blocked by the SCSBs, to participate in the Offer. Blocked Amount ("ASBA") process by providing details of their respective bank account (including of Fib. (actined including Assaurable of Fib.).

Anchor Investors are not permitted to participate in the Offer through the ASBA Process. For further details, see "Offer Procedure" on page 433

RISK IN RELATION TO OFFER

This being the first public issue of Equity Shares of our Company, there has been no formal market for the Equity Shares. The face value of the Equity Shares is ₹ 10 each. The Floor Price, Cap Price and Offer Price (determined by our Company and Selling Shareholders in consultation with the Book Running Lead Managers and on the basis of the assessment of market demand for the Equity Shares by way of the Book Building Process, as stated under "Basis for Offer Price" on page 118, should not be taken to be indicative of the market price of the Equity Shares after the Equity Shares are listed. No assurance can be given regarding an active or sustained trading in the Equity Shares of our Company, or regarding the price at which the Equity Shares will be traded after listing

#### GENERAL RISK

Investments in equity and equity-related securities involve a degree of risk and investors should not invest any funds in the Offer unless they can afford to take the risk of losing their entire investment. Investors are advised to read the risk factors carefully before taking an investment decision in the Offer. For taking an investment decision, investors must rely on their own examination of our Company and the Offer, including the risks involved. The Equity Shares in the Offer have not been recommended or approved by the Securities and Exchange Board of India ("SEBI"), nor does SEBI guarantee the accuracy or adequacy of the contents of this Draft Red Herring Prospectus. Specific attention of the investors is invited to "Risk Factors" on page 32.

#### OUR COMPANY'S AND SELLING SHAREHOLDERS' ABSOLUTE RESPONSIBILITY

Our Company, having made all reasonable inquiries, accepts responsibility for and confirms that this Draft Red Herring Prospectus contains all information with regard to our Company and the Offer, which is material in the context of the Offer, that the information contained in this Draft Red Herring Prospectus is true and correct in all material aspects and is not misleading in any material respect, that the opinions and intentions expressed herein are honestly held and that there are no other facts, the omission of which makes this Draft Red Herring Prospectus as a whole or any of such information or the expression of any such opinions or intentions misleading in any material respect. The Selling Shareholders accept responsibility for and confirm the statements made by them in this Draft Red Herring Prospectus to the extent of information specifically pertaining to them and their respective portion of the offered shares and assume responsibility that such statements are true and correct in all material respects and not misleading in any material respect. Each selling shareholder, severally and not jointly, does not assume any responsibility for any other statements, including without limitation, any and all of the statements made by or in relation to our Company or its business or any other Selling Shareholders in this Draft Red Herring Prospectus.

The Equity Shares, once offered through the Red Herring Prospectus are proposed to be listed on the Stock Exchanges. Our Company has received 'in-principle' approvals from BSE and NSE for the listing of the Equity Shares pursuant to letters dated [•] and [•], respectively. For the purposes of the Offer, the Designated Stock Exchange shall be [•]. A signed copy of the Red Herring Prospectus and the Prospectus shall be filed with the RoC in accordance with the Companies Act, 2013. For further details of the material contracts and documents available for inspection from the date of the Red Herring Prospectus until the Bid/ Offer Closing Date, see "Material Contracts and Documents for Inspection" on page 488

BOOK RUNNING LEAD MANAGERS		REGISTRAR TO THE OFFER
Emkay <sup>©</sup> Your success is our success	InCred Capital	<b>K</b> FINTECH
EMKAY GLOBAL FINANCIAL SERVICES LIMITED	INCRED CAPITAL WEALTH PORTFOLIO MANAGERS	KFIN TECHNOLOGIES PRIVATE LIMITED
The Ruby, 7th Floor, Senapati Bapat Marg Dadar (West), Mumbai - 400 028 Tel. No.: +91 22 6612 1212 Email: ethos.ipo@emkayglobal.com Investor grievance email: ibg@emkayglobal.com Website: www.emkayglobal.com Contact Person: Deepak Yadav/Pranav Nagar SEBI Registration No.: INM000011229	PRIVATE LIMITED  1203, 12th Floor, B Wing, The Capital, G Block, Bandra Kurla Complex, Bandra East, Mumbai- 400 051  Tel. No.: +91 22 6844 6100  Email: ethos.ipo@incredcapital.com Investor grievance email: customer.grievance@incredcapital.com Website: www.incredsecurities.com Contact Person: Sreesankar R SEBI Registration No.: INM000012865	Selenium, Tower B, Plot No- 31 and 32, Financial District, Nanakramguda, Serilingampally, Hyderabad, Rangareedi 500 032, Telangana Tel: +91 40 6716 2222/ 180034 54001  E-mail: ethosltd@kfintech.com Investor grievance e-mail: einward.ris@kfintech.com Website: www.kfintech.com Contact person: M Murali Krishna SEBI Registration No.: INR000000221
BID/OFFER OPENS ON	[●]*	·
BID/OFFER CLOSES ON	[●]**	

<sup>\*</sup>Our Company and Selling Shareholders may, in consultation with the Book Running Lead Managers, consider participation by Anchor Investors in accordance with the SEBI ICDR Regulations. The Anchor Investor Bid Offer Period shall be one Working Day prior to the Bid/Offer Opening Date.

<sup>\*\*</sup> Our Company and Selling Shareholders may, in consultation with the Book Running Lead Managers, consider closing the Bid/Offer Period for QIBs one Working Day prior to the Bid/ Offer Closing Date in accordance with the SEBI ICDR Regulations.

### TABLE OF CONTENTS

SECTION I: GENERAL INFORMATION	4
DEFINITIONS AND ABBREVIATIONS	4
CERTAIN CONVENTIONS, CURRENCY OF PRESENTATION, USE OF FINANCIAL	
INFORMATION AND MARKET DATA	16
FORWARD-LOOKING STATEMENTS	20
OFFER DOCUMENT SUMMARY	22
SECTION II: RISK FACTORS	32
SECTION III: THE OFFER	64
SUMMARY RESTATED CONSOLIDATED SUMMARY STATEMENTS	66
GENERAL INFORMATION	72
CAPITAL STRUCTURE	
OBJECTS OF THE OFFER	103
BASIS FOR OFFER PRICE	118
STATEMENT OF SPECIAL TAX BENEFITS	121
SECTION IV: ABOUT OUR COMPANY	
INDUSTRY OVERVIEW	
OUR BUSINESS	
KEY REGULATIONS AND POLICIES	
HISTORY AND CERTAIN CORPORATE MATTERS	
OUR SUBSIDIARY AND JOINT VENTURE	
OUR MANAGEMENT	
OUR PROMOTERS AND PROMOTER GROUP	
OUR GROUP COMPANIES	
DIVIDEND POLICY	
SECTION V : FINANCIAL STATEMENTS	
OTHER FINANCIAL INFORMATION	348
CAPITALISATION STATEMENT	351
FINANCIAL INDEBTEDNESS	
MANAGEMENT'S DISCUSSION AND ANALYSIS OF FINANCIAL CONDITION AND RESU	
OF OPERATIONS	355
SECTION VI : LEGAL AND OTHER INFORMATION	
OUTSTANDING LITIGATION AND MATERIAL DEVELOPMENTS	
GOVERNMENT AND OTHER APPROVALS	401
OTHER REGULATORY AND STATUTORY DISCLOSURES	408
SECTION VII OFFER RELATED INFORMATION	
TERMS OF THE OFFER	422
OFFER STRUCTURE	429
OFFER PROCEDURE	433
RESTRICTIONS ON FOREIGN OWNERSHIP OF INDIAN SECURITIES	453
SECTION VIII: DESCRIPTION OF EQUITY SHARES AND TERMS OF THE ARTICLES OF	
ASSOCIATION	455
SECTION IX: OTHER INFORMATION	
MATERIAL CONTRACTS AND DOCUMENTS FOR INSPECTION	
ANNEXURE A	
DECLARATION	491

### SECTION I: GENERAL INFORMATION DEFINITIONS AND ABBREVIATIONS

This Draft Red Herring Prospectus uses certain definitions and abbreviations which, unless the context otherwise implies or requires, or unless otherwise specified, shall have the meaning as assigned below. References to statutes, rules, regulations, guidelines and policies will, unless the context otherwise requires, be deemed to include all amendments, modifications and replacements notified thereto, as of the date of this Draft Red Herring Prospectus, and any reference to a statutory provision shall include any subordinate legislation made from time to time under that provision.

The words and expressions used in this Draft Red Herring Prospectus but not defined herein, shall have, to the extent applicable, the meanings ascribed to such terms under the Companies Act, 2013, Companies Act, 1956, Securities and Exchange Board of India Act, 1992, the Securities and Contracts (Regulations) Act, 1957, Depositories Act, 1996 and the SEBI ICDR Regulations the or the rules and regulations made thereunder.

Notwithstanding the foregoing, terms in "Industry Overview", "Key Regulations and Policies", "Statement of Special Tax Benefits", "Financial Statement", "Basis for Offer Price", "Outstanding Litigation and Material Developments" and "Description of Equity Shares and Terms of Articles of Association", on pages 128, 206, 121, 259, 118, 395 and 455, respectively, will have the meaning ascribed to such terms in those respective sections.

#### **General Terms**

Term	Description
"our Company" or "the Company" or "Company"	Ethos Limited, a company incorporated under the provisions of the Companies Act, 1956, and having its Registered Office at Plot No. 3, Sector-III, Parwanoo Himachal Pradesh -173 220 and Corporate office at Kamla Centre, S.C.O. 88-89, Sector 8-C, Madhya, Chandigarh 160009.
"we", "us" or "our"	Unless the context otherwise indicates or implies, refers to our Company together with our Subsidiary and Joint Venture.
"Selling Shareholders"	The selling shareholders as specified in the Annexure A.

#### Company and Selling Shareholders related terms

Term	Description
Articles of Association or AoA	Articles of association of our Company, as amended.
Audit Committee	The audit committee of our Board, constituted in accordance with the applicable provisions of the Companies Act, 2013 and the SEBI Listing Regulations and as described in "Our Management" on page 225.
Auditors or Statutory Auditors or Independent Auditors	The current statutory auditors of our Company, being S.R. Batliboi & Co. LLP, Chartered Accountants.
Board or Board of Directors	The board of directors of our Company, as described in "Our Management" on page 225.
Company Secretary and Compliance Officer	Company secretary and compliance officer of our Company, namely, Anil Kumar.
Corporate Office	Kamla Centre, S.C.O. 88-89, Sector 8-C, Madhya Marg, Chandigarh 160009
Corporate Promoters	KDDL Limited and Mahen Distribution Limited
Corporate Social Responsibility Committee or CSR Committee	The corporate social responsibility committee of our Board constituted in accordance with the applicable provisions of the Companies Act, 2013 and as described in "Our Management" on page 225.
Director(s)	The directors on the Board of our Company, as appointed from time to time, as described in "Our Management" on page 225.
Equity Shares	Equity shares of our Company bearing face value of ₹10 each.
Ethos ESOP 2013	Employee stock option scheme of our Company approved by shareholders of our Company on March 10, 2014.
Executive Director	Executive director on our Board.
ESOP 2011	Employee stock option scheme of our Company approved by shareholders of our Company on September 15, 2011.
Group Companies	Our group companies as described in "Our Group Companies" on page 254.

Term	Description
Independent Directors	Independent directors on our Board.
Individual Promoter	Yashovardhan Saboo
IPO Committee	The IPO committee of our Board, as described in "Our Management" on page 240.
JV/Joint Venture	Pasadena Retail Private Limited, a joint venture of our Company with Luxury Time Private Limited w.e.f. May 3, 2019.
KDDL Limited	KDDL Limited, a company incorporated under the Companies Act, 1956.
Key Managerial Personnel or KMP	Key managerial personnel of our Company in accordance with Regulation 2(1)(bb) of the SEBI ICDR Regulations including key managerial personnel under Section 2(51) of the Companies Act as described in "Our Management" on page 225.
Memorandum of Association or MoA	Memorandum of association of our Company, as amended, from time to time.
Nomination and Remuneration Committee	The nomination and remuneration committee of our Board, constituted in accordance with the applicable provisions of the Companies Act, 2013 and the SEBI Listing Regulations and as described in "Our Management" on page 225.
Non-Executive Director	Non-Executive director on our Board.
Selling Shareholders	KDDL Limited, Mahen Distribution Limited, Yashovardhan Saboo, Saboo Ventures LLP, Anuradha Saboo, Jai Vardhan Saboo, Anil Khanna, Nagarajan Subramanian, C. Raja Sekhar, Karan Singh Bhandari, Harsh Vardhan Bhuwalka, Anand Vardhan Bhuwalka, Shalini Bhuwalka, Manju Bhuwalka and VBL Innovations Private Limited.
Predecessor Auditor/Previous Auditor	B S R & Co. LLP, Chartered Accountants
Promoters	Yashovardhan Saboo, KDDL Limited and Mahen Distribution Limited
Promoter Group	Individuals and entities constituting the promoter group of our Company in terms of Regulation 2(1)(pp) of the SEBI ICDR Regulations, as described in "Our Promoters and Promoter Group" on page 248.
Registered Office	The registered office of our Company situated at Plot No. 3, Sector- III, Parwanoo Himachal Pradesh -173 220.
Registrar of Companies or RoC	Registrar of Companies, Himachal Pradesh at Chandigarh.
Restated Consolidated Summary Statements	The restated consolidated financial information of our Company, along with our Subsidiary and Joint Venture, comprising of the restated consolidated balance sheet as at six months period ended September 30, 2021, and Financial Years ended March 31, 2021, March 31, 2020 and March 31, 2019, the restated consolidated statement of profit and loss (including other comprehensive income), and restated consolidated statement of cash flows and restated consolidated statement of changes in equity for the six months period ended at September 30, 2021 and Financial Years ended at March 31, 2021, March 31, 2020 and March 31, 2019 together with its notes, annexures and schedules are derived from our audited consolidated financial statements as at and for the six months period ended at September 30, 2021 prepared in accordance with Ind AS 34 and our audited financial statements as at and for the Financial Years ended March 31, 2021, March 31, 2020 and March 31, 2019, prepared in accordance with Ind AS, and restated in accordance with requirements of Section 26 of Part I of Chapter III of Companies Act, SEBI ICDR Regulations and the Guidance Note on "Reports in Company Prospectuses (Revised 2019)" issued by ICAI".
Stakeholders' Relationship Committee	The stakeholders' relationship committee of our Board, constituted in accordance with the applicable provisions of the Companies Act, 2013, and the SEBI Listing Regulations and as described in "Our Management" on page 225.
Subsidiary	Cognition Digital LLP

#### **Offer Related Terms**

Term	Description
Acknowledgement Slip	The slip or document issued by a Designated Intermediary to a Bidder as proof of registration of the Bid cum Application Form.
Allot or Allotment of Allotted	Unless the context otherwise requires, allotment of the Equity Shares pursuant to the Fresh Issue and transfer of the Offered Shares pursuant to the Offer for Sale to the successful Bidders.

Term	Description
Allotment Advice	Note or advice or intimation of Allotment sent to the successful Bidders who have been or are to be Allotted the Equity Shares after the Basis of Allotment has been approved by the Designated Stock Exchange.
Allottee	A successful Bidder to whom the Equity Shares are Allotted.
Anchor Investor	A qualified institutional buyer, applying under the Anchor Investor Portion in accordance with the requirements specified in the SEBI ICDR Regulations and the Red Herring Prospectus who has Bid foran amount of at least ₹1,000 lakhs.
Anchor Investor Allocation Price	Price at which Equity Shares will be allocated to the Anchor Investors in terms of the Red Herring Prospectus and the Prospectus, which will be decided by our Company and the Selling Shareholders in consultation with the BRLMs.
Anchor Investor Application Form	Application form used by an Anchor Investor to make a Bid in the Anchor Investor Portion and which will be considered as an application for Allotment in terms of the requirements specified under the SEBI ICDR Regulations and the Red Herring Prospectus.
Anchor Investor Bid/Offer Period	One Working Day prior to the Bid/ Offer Opening Date, on which Bids by Anchor Investors shall besubmitted and allocation to Anchor Investors shall be completed.
Anchor Investor Offer Price	Final price at which the Equity Shares will be Allotted to Anchor Investors in terms of the Red Herring Prospectus and the Prospectus, which price will be equal to or higher than the Offer Price but not higher than the Cap Price.
	The Anchor Investor Offer Price will be decided by our Company and Selling Shareholders in consultation with the BRLMs.
Anchor Investor Pay-in Date	With respect to Anchor Investor(s), the Anchor Investor Bid/Offer Period, and in the event the Anchor Investor Allocation Price is lower than the Anchor Investor Offer Price, not later than two Working Days after the Bid/Offer Closing Date.
Anchor Investor Portion	Up to 60% of the QIB Portion which may be allocated by our Company and the Selling Shareholders, in consultation with the BRLMs, to Anchor Investors on a discretionary basis in accordance with the SEBI ICDR Regulations.
	One-third of the Anchor Investor Portion shall be reserved for domestic Mutual Funds, subject to valid Bids being received from domestic Mutual Funds at or above the Anchor Investor Allocation Price, in accordance with the SEBI ICDR Regulations.
Application Supported by Blocked Amount or ASBA	Application, whether physical or electronic, used by ASBA Bidders to make a Bid and to authorise an SCSB to block the Bid Amount in the relevant ASBA Account and will include applications made by RIBs using the UPI Mechanism where the Bid Amount will be blocked upon acceptance of the UPI Mandate Request by RIBs using the UPI Mechanism.
ASBA Account	Bank account maintained with an SCSB by an ASBA Bidder, as specified in the ASBA Form submitted by ASBA Bidders for blocking the Bid Amount mentioned in the relevant ASBA Form and includes the account of an RIB which is blocked upon acceptance of a UPI Mandate Request made by the RIB using the UPI Mechanism.
ASBA Bid	A Bid made by an ASBA Bidder.
ASBA Bidders	All Bidders except Anchor Investors.
ASBA Form	Application form, whether physical or electronic, used by ASBA Bidders to submit Bids, which will beconsidered as the application for Allotment in terms of the Red Herring Prospectus and the Prospectus.
Banker(s) to the Offer	Collectively, Escrow Collection Bank(s), Public Offer Account Bank(s), Sponsor Bank(s) and Refund Bank(s), as the case may be.
Basis of Allotment	Basis on which Equity Shares will be Allotted to successful Bidders under the Offer and which is described in "Offer Structure" on page 429.
Bid(s)	Indication to make an offer during the Bid/ Offer Period by an ASBA Bidder pursuant to submission of the ASBA Form, or during the Anchor Investor Bid/Offer Period by an Anchor Investor, pursuant to submission of the Anchor Investor Application Form, to subscribe to or purchase the Equity Shares at aprice within the Price Band, including all revisions and modifications thereto in accordance with the SEBI ICDR Regulations and in terms of the Red Herring Prospectus and the relevant Bid cum Application Form. The term "Bidding" shall be construed accordingly.

Term	Description
Bid Amount	In relation to each Bid, the highest value of Bids indicated in the Bid cum Application Form and, in the case of RIBs Bidding at the Cut off Price, the Cap Price multiplied by the number of Equity Shares Bid for by such Retail Individual Bidder and mentioned in the Bid cum Application Form and payable by the Bidder or blocked in the ASBA Account of the Bidder, as the case may be, upon submission of the Bid.
Bid cum Application Form	The Anchor Investor Application Form or the ASBA Form, as the context requires.
Bid Lot	[●] Equity Shares and in multiples of [●] Equity Shares thereafter.
Bid/ Offer Closing Date	Except in relation to any Bids received from the Anchor Investors, the date after which the Designated Intermediaries will not accept any Bids, which shall be published in [•] editions of [•], an English national daily newspaper and [•] editions of [•], a Hindi national daily newspaper, Hindi also being the regional language of the Himachal Pradesh, where our Registered Office is located, each with wide circulation. Our Company and the Selling Shareholder, in consultation with the BRLMs, consider closing the Bid/Offer Period for QIBs one Working Day prior to the Bid/Offer Closing Date in accordance with the SEBI ICDR Regulations. In case of any revision, the extended Bid/ Offer Closing Date shall also be widely disseminated by notification to the Stock Exchanges and notified on the websites of the BRLMs and at the terminals of the Syndicate Members and communicated to the Designated Intermediaries and the Sponsor Bank, which shall also be notified in an advertisement in the same newspapers in which the Bid/Offer Opening Date was published, as required under the SEBI ICDR Regulations.
Bid/ Offer Opening Date	Except in relation to any Bids received from the Anchor Investors, the date on which the Designated Intermediaries shall start accepting Bids, which shall be published in [•] editions of [•], an English national daily newspaper and [•] editions of the Hindi national daily newspaper, Hindi also being the regional language of Himachal Pradesh, where our registered office is located, each with wide circulation.
Bid/ Offer Period	Except in relation to Anchor Investors, the period between the Bid/ Offer Opening Date and the Bid/ Offer Closing Date, inclusive of both days, during which prospective Bidders can submit their Bids, including any revisions thereof, in accordance with the SEBI ICDR Regulations and the terms of the Red Herring Prospectus. Provided however, that the Bidding shall be kept open for a minimum of three Working Days for all categories of Bidders, other than Anchor Investors.
Bidder	Any prospective investor who makes a Bid pursuant to the terms of the Red Herring Prospectus and the Bid cum Application Form and unless otherwise stated or implied, includes an Anchor Investor.
Bidding Centres	Centres at which the Designated Intermediaries shall accept the ASBA Forms, i.e. Designated Branches for SCSBs, Specified Locations for the Syndicate, Broker Centres for Registered Brokers, Designated RTA Locations for RTAs and Designated CDP Locations for CDPs.
Book Building Process	Book building process, as provided in Part A of Schedule XIII of the SEBI ICDR Regulations, in terms of which the Offer is being made.
"Book Running Lead Managers" or "BRLMs"	Book running lead managers to the Offer, namely, Emkay Global Financial Services Limited and InCred Capital Wealth Portfolio Managers Private Limited.
Broker Centres	Centres notified by the Stock Exchanges where ASBA Bidders can submit the ASBA Forms to a Registered Broker.
	The details of such Broker Centres, along with the names and contact details of the Registered Brokers are available on the respective websites of the Stock Exchanges (www.bseindia.com and <a href="https://www.nseindia.com">www.nseindia.com</a> ).
CAN or Confirmation of Allocation Note	Notice or intimation of allocation of the Equity Shares sent to Anchor Investors, who have been allocated / transferred the Equity Shares, on or after the Anchor Investor Bid/Offer Period.
Cap Price	Higher end of the Price Band, subject to any revisions thereto, above which the Offer Price and the Anchor Investor Offer Price will not be finalised and above which no Bids will be accepted. Provided that Cap Price shall be at least 105% of Floor Price and shall not exceed 120% of Floor Price and shall not exceed 120% of the Floor Price.
Cash Escrow and Sponsor Bank Agreement	Agreement to be entered among our Company and the Selling Shareholders, the BRLMs, the Bankers to the Offer and Registrar to the Offer for, inter alia, collection of the Bid Amounts from Anchor Investors, transfer of funds to the Public Offer Account and where applicable, refunds of the amounts collected from Bidders, on the

Term	Description
	terms and conditions thereof.
Client ID	Client identification number maintained with one of the Depositories in relation to dematerialized account.
Collecting Depository Participant or CDP	A depository participant as defined under the Depositories Act, 1996 registered with SEBI and who is eligible to procure Bids at the Designated CDP Locations in terms of circular no. CIR/CFD/POLICYCELL/11/2015 dated November 10, 2015 issued by SEBI as per the list available onthe websites of the Stock Exchanges, as updated from time to time.
Cut-off Price	Offer Price, finalised by our Company and the Selling Shareholders, in consultation with the BRLMs, which shall be any price within the Price Band Only Retail Individual Bidders Bidding in the Retail Portion are entitled to Bid at the Cut-off Price (as applicable). No other category of Bidders is entitled to Bid at the Cut-off Price.
Demographic Details	The demographic details of the Bidders including the Bidders' address, name of the Bidders' father/husband, investor status, occupation, bank account details and UPI ID, wherever applicable.
Designated Branches	Such branches of the SCSBs which shall collect the ASBA Forms, a list of which is available on the website of SEBI at https://www.sebi.gov.in/sebiweb/other/OtherAction.do?doRecognised=yes or at such other website as may be prescribed by SEBI from time to time.
Designated CDP Locations	Such locations of the CDPs where ASBA Bidders can submit the ASBA Forms.  The details of such Designated CDP Locations, along with names and contact details of the Collecting Depository Participants eligible to accept ASBA Forms are available on the respective websites of the Stock Exchanges (www.bseindia.com and www.nseindia.com), as updated from time to time.
Designated Date	The date on which the Escrow Collection Bank(s) transfer funds from the Escrow Account to the Public Offer Account or the Refund Account, as the case may be, and/or the instructions are issued to the SCSBs (in case of RIBs using the UPI Mechanism, instruction issued through the Sponsor Bank) for the transfer of amounts blocked by the SCSBs in the ASBA Accounts to the Public Offer Account or the Refund Account, as the case may be, in terms of the Red Herring Prospectus and the Prospectus after finalization of the Basis of Allotment in consultation with the Designated Stock Exchange, following which Equity Shares will be Allotted in the Offer.
Designated Intermediary(ies)	In relation to ASBA Forms submitted by RIBs Bidding by authorising an SCSB to block the Bid Amount in the ASBA Account, DesignatedIntermediaries shall mean SCSBs.
	In relation to ASBA Forms submitted by RIBs where the Bid Amount will be blocked upon acceptanceof UPI Mandate Request by such RIB using the UPI Mechanism, Designated Intermediaries shall mean Syndicate, sub-syndicate/agents, Registered Brokers, CDPs, SCSBs and RTAs.
	In relation to ASBA Forms submitted by QIBs (excluding Anchor Investors) and Non-Institutional Bidders, Designated Intermediaries shall mean Syndicate, sub-Syndicate/agents, SCSBs, Registered Brokers, the CDPs and RTAs.
Designated RTA Locations	Such locations of the RTAs where Bidders can submit the ASBA Forms to RTAs.  The details of such Designated RTA Locations, along with names and contact details of the RTAs eligible to accept ASBA Forms are available on the respective websites of the Stock Exchanges (www.bseindia.com and www.nseindia.com).
Designated Stock Exchange	[•]
Draft Red Herring Prospectus or DRHP	This draft red herring prospectus dated January 21, 2022, issued in accordance with the SEBI ICDR Regulations, which does not contain complete particulars of the price at which the Equity Shares will be Allotted and the size of the Offer, including any addenda or corrigenda thereto.
Eligible FPI(s)	FPI(s) from such jurisdictions outside India where it is not unlawful to make an offer/invitation under the Offer and in relation to whom the Bid cum Application Form and the Red Herring Prospectus constitutes an invitation to subscribe to the Equity Shares offered thereby.

Term	Description
Eligible NRI(s)	NRI(s) applying in the Offer on non-repatriation basis, from jurisdictions outside India where it is not unlawful to make an offer or invitation under the Offer and in relation to whom the ASBA Form and the Red Herring Prospectus will constitute an invitation to subscribe to or to purchase the Equity Shares.
Escrow Account	The 'no-lien' and 'non-interest bearing' account(s) to be opened with the Escrow Collection Bank(s) and in whose favour the Bidders (excluding ASBA Bidders) will transfer money through NACH/directcredit/NEFT/RTGS in respect of the Bid Amount when submitting a Bid.
Escrow Collection Bank(s)	The bank(s) which are registered with SEBI as banker(s) to an issue and with whom the EscrowAccount(s) will be opened, in this case being [●].
First or sole Bidder	Bidder whose name shall be mentioned in the Bid cum Application Form or the Revision Form and in case of joint Bids, whose name shall also appear as the first holder of the beneficiary account held in joint names.
Floor Price	The lower end of the Price Band, subject to any revision(s) thereto, at or above which the Offer Price and the Anchor Investor Offer Price will be finalised and below which no Bids will be accepted.
Fresh Issue	Fresh issue of up to [●] Equity Shares aggregating up to ₹ 40,000 lakhs by our Company.  Our Company, in consultation with the Book Running Lead Managers, may consider a further issue of Equity Shares, including by way of a private placement of Equity Shares aggregating up to ₹ 5,000 lakhs at its discretion, prior to the filing of the Red Herring Prospectus with the RoC at Chandigarh ("Pre-IPO Placement"). If the Pre-IPO Placement is completed, the Fresh Issue size will be reduced to the extent of such Pre-IPO Placement, subject to the offer constituting at least [●]% of the post-offer paid-up Equity Share Capital of our Company.
General Information Documentor GID	The General Information Document for investing in public issues prepared and issued in accordancewith the SEBI circular no. SEBI/HO/CFD/DIL1/CIR/P/2020/37 dated March 17, 2020, and the UPI Circulars, as amended from time to time. The General Information Document shall be available on thewebsites of the Stock Exchanges and the BRLMs.
Monitoring Agency	[•]
Monitoring Agency Agreement	Agreement to be entered into between our Company and the Monitoring Agency, as applicable.
Mutual Fund	Mutual funds registered with SEBI under the Securities and Exchange Board of India (Mutual Funds) Regulations, 1996.
Mutual Fund Portion	5% of the Net QIB Portion which shall be available for allocation only to Mutual Funds on aproportionate basis, subject to valid Bids being received at or above the Offer Price.
Net Proceeds	The proceeds of the Fresh Issue less our Company's share of the Offer related expenses. For further details regarding the use of the Net Proceeds and the Offer expenses, see "Objects of the Offer" on page 103.
Net QIB Portion	The QIB Portion less the number of Equity Shares allocated to the Anchor Investors.
Non-Institutional Bidders or NII or NIB	All Bidders that are not QIBs or Retail Individual Bidders who have Bid for Equity Shares for an amount of more than ₹200,000 (but not including NRIs other than Eligible NRIs).
Non-Institutional Portion	Portion of the Offer being not less than 15% of the Offer which shall be available for allocation on a proportionate basis to Non-Institutional Bidders, subject to valid Bids being received at or above the Offer Price.
Non-Resident	Person resident outside India, as defined under FEMA.
NPCI	National Payment Corporation of India
Offer	The initial public offer of Equity Shares comprising of the Fresh Issue and the Offer for Sale.
	Offering of up to [•] Equity Shares of face value of ₹ 10 each Company for cash at a price of ₹ [•] per Equity Share (including a share premium of ₹ [•] per Equity Share) aggregating up to ₹ [•] lakhs comprising of a fresh issue of up to [•] Equity Shares aggregating up to ₹ 40,000 lakhs and an offer for sale of up to 11,08,037 Equity Shares

Term Description		
	aggregating up to ₹ [•] lakhs by the Selling Shareholders.	
Offer Agreement	The agreement dated January 21, 2022 entered into amongst our Company and the Selling Shareholders and the BRLMs, pursuant to which certain arrangements have been agreed to in relation to the Offer.	
Offer Document	Collectively the Draft Red Herring Prospectus, Red Herring Prospectus and Prospectus or any other documents in connection with the Offer.	
Offer for Sale	Offer for Sale of up to 11,08,037 Equity Shares aggregating up to ₹ [•] lakhs, comprising of up to 2,75,000 Equity Shares aggregating up to ₹ [•] lakhs by Yashovardhan Saboo, up to 5,00,000 Equity Shares aggregating up to ₹ [•] lakhs by KDDL Limited, up to 50,000 Equity Shares aggregating up to ₹ [•] lakhs by Mahen Distribution Limited, up to 1,50,000 Equity Shares aggregating up to ₹ [•] lakhs by Saboo Ventures LLP, up to 60,000 Equity Shares aggregating up to ₹ [•] lakhs by Anuradha Saboo, up to 15,000 Equity Shares aggregating up to ₹ [•] lakhs by Jai Vardhan Saboo, up to 10,500 Equity Shares aggregating up to ₹ [•] lakhs by VBL Innovations Private Limited, up to 6,250 Equity Shares aggregating up to ₹ [•] lakhs by Nagarajan Subramanian, up to 19,231 Equity Shares aggregating up to ₹ [•] lakhs by Nagarajan Subramanian, up to 10,556 Equity Shares aggregating up to ₹ [•] lakhs by Karan Singh Bhandari, up to 2,125 Equity Shares aggregating up to ₹ [•] lakhs by Harsh Vardhan Bhuwalka, up to 2,125 Equity Shares aggregating up to ₹ [•] lakhs by Anand Vardhan Bhuwalka and up to 2,125 Equity Shares aggregating up to ₹ [•] lakhs by Shalini Bhuwalka and up to 2,125 Equity Shares aggregating up to ₹ [•] lakhs by Manju Bhuwalka.	
Offer Price	The final price at which Equity Shares will be Allotted to successful ASBA Bidders (except for the Anchor Investors) in terms of the Red Herring Prospectus and the Prospectus. Equity Shares will be Allotted to Anchor Investors at the Anchor Investor Offer Price which will be decided by our Companyand the Selling Shareholders, in consultation with the BRLMs in terms of the Red Herring Prospectus and the Prospectus.  The Offer Price will be decided by our Company and the Selling Shareholders, in consultation with the BRLMs on the Pricing Date in accordance with the Book Building	
Offer Proceeds	Process and the Red HerringProspectus.  The proceeds of the Fresh Issue which shall be available to our Company and the proceeds of the Offer for Sale which shall be available to the Selling Shareholders. For further information about use of the Offer Proceeds, see "Objects of the Offer" on page	
Offered Shares	Up to 11,08,037 Equity Shares comprising of up to 2,75,000 Equity Shares by Yashovardhan Saboo, up to 5,00,000 Equity Shares by KDDL Limited, up to 50,000 Equity Shares by Mahen Distribution Limited, up to 1,50,000 Equity Shares by Saboo Ventures LLP, up to 60,000 Equity Shares by Anuradha Saboo, up to 15,000 Equity Shares by Jai Vardhan Saboo, up to 10,500 Equity Shares by VBL Innovations Private Limited, up to 6,250 Equity Shares by Anil Khanna, up to 19,231 Equity Shares by Nagarajan Subramanian, up to 10,556 Equity Shares by C. Raja Sekhar, up to 3,000 Equity Shares by Karan Singh Bhandari, up to 2,125 Equity Shares by Harsh Vardhan Bhuwalka, up to 2,125 Equity Shares by Shalini Bhuwalka and up to 2,125 Equity Shares aggregating by Manju Bhuwalka	
Pre IPO Placement	Our Company, in consultation with the Book Running Lead Managers, may consider a further issue of Equity Shares, including by way of a private placement of Equity Shares aggregating up to ₹ 5,000 lakhs at its discretion, prior to the filing of the Red Herring Prospectus with the RoC at Chandigarh. If the Pre-IPO Placement is completed, the Fresh Issue size will be reduced to the extent of such Pre-IPO Placement, subject to the offer constituting at least [•]% of the post-offer paid-up Equity Share Capital of our Company.	
Price Band	Price band of a minimum price of ₹[•] per Equity Share (i.e. the Floor Price) and the maximum price of ₹ [•] per Equity Share (i.e. the Cap Price) including any revisions thereof. Cap Price shall be minimum 105% of the Floor Price and shall not exceed 120% of Floor Price.	

Term	Description	
	The Price Band and the minimum Bid Lot for the Offer will be decided by ourCompany and the Selling Shareholders, in consultation with the BRLMs, as per applicable law and will be advertised, at least two Working Days prior to the Bid/Offer Opening Date, in [●] editions of [●], an English national daily newspaper and [●] editions of [●], a Hindi daily newspaper, Hindi also being the regional language of Himachal Pradesh, where our Registered Office is located, each with wide circulation and will be made available to the Stock Exchanges for the purpose of uploading on their respective websites.	
Pricing Date	The date on which our Company and the Selling Shareholders, in consultation with the BRLMs will finalise the Offer Price.	
Prospectus	Prospectus to be filed with the RoC on or after the Pricing Date in accordance with Section 26 of the Companies Act, 2013, and the SEBI ICDR Regulations containing, inter alia, the Offer Price that is determined at the end of the Book Building Process, the size of the Offer and certain other information, including any addenda or corrigenda thereto.	
Public Offer Account	The 'no-lien' and 'non-interest bearing' account to be opened with the Public Offer Account Bank, underSection 40(3) of the Companies Act, 2013 to receive monies from the Escrow Account and ASBA Accounts maintained with the SCSBs on the Designated Date.	
Public Offer Account Bank(s)	A bank which is registered with SEBI as a banker to an issue and with which the Public Offer Account will be opened, in this case being [●].	
QIB Portion	The portion of the Offer (including the Anchor Investor Portion) being not more than 50% of the Offer which shall be available for allocation to QIBs (including Anchor Investors in which allocation shall be on a discretionary basis, as determined by our Company and the Selling Shareholders, in consultation with the BRLMs), subject to valid Bids being received at or above the Offer Price or the Anchor Investor Offer Price, as applicable.	
Qualified Institutional Buyers or QIBs or QIB Bidders	Qualified institutional buyers as defined under Regulation 2(1)(ss) of the SEBI ICDR Regulations.	
Red Herring Prospectus orRHP	Red herring prospectus to be issued in accordance with Section 32 of the Companies Act, 2013 and the provisions of the SEBI ICDR Regulations, which will not have complete particulars of the Offer Price and the size of the Offer, including any addenda or corrigenda thereto. The Red Herring Prospectus will be filed with the RoC at least three Working Days before the Bid/Offer Opening Date and will become the Prospectus upon filing with the RoC on or after the Pricing Date.	
Refund Account(s)	Account to be opened with the Refund Bank(s), from which refunds, if any, of the whole or part of theBid Amount to the Bidders shall be made.	
Refund Bank(s)	Banker(s) to the Offer and with whom the Refund Account will be opened, in this case being $[\bullet]$ .	
Registered Brokers	The stock brokers registered under the Securities and Exchange Board of India (Stock Brokers) Regulations, 1992, as amended with the Stock Exchanges having nationwide terminals, other than the BRLMs and the Syndicate Members and eligible to procure Bids in terms of Circular No. CIR/ CFD/ 14/ 2012 dated October 4, 2012, issued by SEBI.	
Registrar Agreement	The agreement dated January 21, 2022, entered into amongst our Company, the Selling Shareholders and the Registrar to the Offer in relation to the responsibilities and obligations of the Registrar to the Offer pertaining to the Offer.	
"Registrar and Share Transfer Agents" or "RTAs"	Registrar and share transfer agents registered with SEBI and eligible to procure Bids at the Designated RTA Locations as per the list available on the websites of BSE and NSE, and the UPI Circulars.	
"Registrar to the Offer" or "Registrar"	KFin Technologies Private Limited.	
"Retail Individual Bidder(s)" or "RIB(s)"	Individual Bidders, who have Bid for the Equity Shares for an amount not more than ₹200,000 in anyof the bidding options in the Offer (including HUFs applying through their Karta and Eligible NRIs).	
Retail Portion	Portion of the Offer being not less than 35% of the Offer consisting of [●] Equity Shares which shallbe available for allocation to Retail Individual Bidders (subject to valid Bids being received at or abovethe Offer Price).	

Term	Description	
Revision Form	Form used by the Bidders to modify the quantity of the Equity Shares or the Bid Amount in any of their ASBA Form(s) or any previous Revision Form(s), as applicable. QIB Bidders and Non-Institutional Bidders are not allowed to withdraw or lower their Bids (in terms of quantity of Equity Shares or the Bid Amount) at any stage. Retail Individual Bidders bidding in the retail portion can revise their Bids during the Bid/ Offer Period and withdraw their Bids until Bid/Offer Closing Date.	
Self-Certified Syndicate Bank(s) or SCSB(s)	The banks registered with SEBI, which offer the facility of ASBA services, (i) in relation to ASBA, where the Bid Amount will be blocked by authorising an SCSB, a list of which is available on the website of SEBI at https://www.sebi.gov.in/sebiweb/other/OtherAction.do?doRecognisedFpi=yes&intmI d=34 and updated from time to time and at such other websites as may be prescribed by SEBI from time to time, (ii) in relation to RIBs using the UPI Mechanism, a list of which is available on the website of SEBI at https://www.sebi.gov.in/sebiweb/other/OtherAction.do?doRecognisedFpi=yes&intmI d=40 or such other website as may be prescribed by SEBI and updated from time to time.  Applications through UPI in the Offer can be made only through the SCSBs mobile applications (apps)whose name appears on the SEBI website. A list of SCSBs and mobile application, which, are live for applying in public issues using UPI Mechanism is provided as Annexure 'A' to the SEBI circular no. SEBI/HO/CFD/DIL2/CIR/P/2019/85 dated July 26, 2019. The list is available on the	
Share Escrow Agent	website of SEBI at https://www.sebi.gov.in/sebiweb/other/OtherAction.do?doRecognisedFpi=yes&intmI d=43 and updated from time to time and at such other websites as may be prescribed by SEBI from time to time.  Share escrow agent to be appointed pursuant to the Share Escrow Agreement, namely,	
Share Escrow Agreement	[•].  The agreement to be entered into amongst our Company, the Selling Shareholders, and the Share EscrowAgent in connection with the transfer of the Offered Shares by the Selling Shareholders and credit of such Equity Shares to the demat account of the Allottees.	
Specified Locations	Bidding Centres where the Syndicate shall accept ASBA Forms from Bidders.	
Sponsor Bank	[•], being a Banker to the Offer, appointed by our Company to act as a conduit between the Stock Exchanges and NPCI in order to push the mandate collect requests and/or payment instructions of the RIBs using the UPI and carry out other responsibilities, in terms of the UPI Circulars.	
"Syndicate" or "Members of the Syndicate"	Together, the BRLMs and the Syndicate Members.	
Syndicate Agreement	The agreement to be entered into amongst our Company, the Selling Shareholders, the BRLMs and the Syndicate Members, in relation to collection of Bids by the Syndicate.	
Syndicate Members	Intermediaries (other than BRLMs) registered with SEBI who are permitted to carry out activities inrelation to collection of Bids and as an underwriters, namely, [•].	
Technopak	Technopak Advisors Private Limited.	
Technopak Report	Report titled "Industry Report on Premium & Luxury Watch Retail in India", issued dated January 3, 2022, prepared by Technopak Advisors Private Limited.	
Underwriters	[•]	
Underwriting Agreement	The agreement to be entered into amongst our Company, the Selling Shareholders, and the Underwriters on or after the Pricing Date, but prior to filing of the Prospectus with the RoC.	
UPI	Unified payments interface, which is an instant payment mechanism, developed by NPCI.	
UPI Circulars	The SEBI circular no. SEBI/HO/CFD/DIL2/CIR/P/2018/138 dated November 1, 2018, SEBI circular no. SEBI/HO/CFD/DIL2/CIR/P/2019/50 dated April 3, 2019, SEBI circular no. SEBI/HO/CFD/DIL2/CIR/P/2019/76 dated June 28, 2019, SEBI circular no. SEBI/HO/CFD/DIL2/CIR/P/2019/85 dated July 26, 2019, SEBI circular no. SEBI/HO/CFD/DCR2/CIR/P/2019/85 dated November 8, 2019, SEBI circular no. SEBI/HO/CFD/DIL2/CIR/P/2020/50 dated March 30, 2020, SEBI circular no. SEBI/HO/CFD/DIL2/CIR/P/2021/2480/1/M dated March 16, 2021, SEBI circular no. SEBI/HO/CFD/DIL1/CIR/P/2021/47 dated March 31, 2021, SEBI circular no. SEBI/HO/CFD/DIL2/P/CIR/2021/570 dated June 2, 2021 and any subsequent	

Term	Description	
	circulars or notificationsissued by SEBI in this regard.	
UPI ID/ PIN	ID created on the UPI for single-window mobile payment system developed by the NPCI.	
UPI Mandate Request	A request (intimating the RIB by way of a notification on the UPI linked mobile application as disclosedby SCSBs on the website of SEBI and by way of an SMS on directing the RIB to such UPI linked mobileapplication) to the RIB initiated by the Sponsor Bank to authorise blocking of funds on the UPI application equivalent to Bid Amount and subsequent debit of funds in case of Allotment.	
UPI Mechanism	The bidding mechanism that may be used by an RIB in accordance with the UPI Circulars to make an ASBA Bid in the Offer.	
Working Day	All days on which commercial banks in Mumbai are open for business. In respect of announcement of Price Band and Bid/Offer Period, Working Day shall mean all days excluding Saturdays, Sundays, and public holidays, on which commercial banks in Mumbai are open for business. In respect of the time period between the Bid/ Offer Closing Date and the listing of the Equity Shares on the Stock Exchanges, Working Day shall mean all trading days of the Stock Exchanges, excluding Sundays and bank holidays in India, as per circulars issued by SEBI.	
14%CCCPS	14%-cumulative compulsory convertible preference shares of face value ₹ 130 each.	
12%CCCPS	12%-cumulative compulsorily convertible preference shares of face value ₹ 110 each.	
12%COCPS	12% cumulative optionally convertible preference shares of face value ₹ 65 each.	
12%NCRPS	12% non-cumulative redeemable preference shares of face value ₹ 100 each having a term of one year.	

### **Industry Related Terms**

Term	Description	
AR	Augmented Reality	
CAGR	Compound Annual Growth Rate	
СРО	Certified Pre-Owned	
CRM	Customer Relationship Management	
CSR	Corporate Social Responsibility	
CY	Calendar Year	
ERP	Enterprise Resource Planning	
FY	Financial Year	
HNI	High net worth individuals	
IT	Information Technology	
MIS	Management Information Systems	
NGO	Non-Governmental Organizations	
Omnichannel	Multichannel retail approach which provides customers seamless shopping experience across online channel (website) and physical stores.	
PPE	Personal Protective Equipment	
UHNI	Ultra-high net worth individuals	
USD	United States Dollar	
VR	Virtual Reality	
Y-o-Y	Year over year	

#### **Conventional Terms**

Term	Description	
₹/Rs./Rupees/INR	Indian Rupees	
AIFs	Alternative Investment Funds	
BSE	BSE Limited	
Category I AIF	AIFs who are registered as "Category I Alternative Investment Funds" under the SEBI AIF Regulations.	
Category I FPIs	FPIs who are registered as "Category I Foreign Portfolio Investors" under the SEBI FPI Regulations.	

Term	Description	
Category II FPIs	FPIs who are registered as "Category II Foreign Portfolio Investors" under the SEBI FPI Regulations.	
Category II AIF	AIFs who are registered as "Category II Alternative Investment Funds" under the SEBI AIFRegulations.	
Category III AIF	AIFs who are registered as "Category III Alternative Investment Funds" under the SEBI AIFRegulations.	
CDSL	Central Depository Services (India) Limited	
CEO	Chief Executing Officer	
CFO	Chief Financial Officer	
CIN	Corporate Identity Number	
COO	Chief Operating Officer	
Companies Act	Companies Act, 2013, as applicable	
Companies Act, 1956	Companies Act, 1956, along with the relevant rules made thereunder	
Depositories	NSDL and CDSL	
Depositories Act	Depositories Act, 1996	
DIN	Director Identification Number	
DPIIT	Department for Promotion of Industry and Internal Trade, Ministry of Commerce and Industry, Government of India (earlier known as the Department of Industrial Policy and Promotion).	
DP ID	Depository Participant Identification.	
DP/ Depository Participant	Depository participant as defined under the Depositories Act.	
EBITDA	Earnings before interest, taxes, depreciation, and amortisation. EBITDA is calculated restated profitfor the year plus total tax expenses, depreciation and amortisation expense and finance costs.	
EGM	Extraordinary General Meeting	
EPS	Earnings Per Share	
ESOP	Employee stock option scheme	
FCNR	Foreign Currency Non-Resident	
FDI	Foreign direct investment	
FDI Policy	Consolidated Foreign Direct Investment Policy notified by the DPIIT through notification dated October 15, 2020 effective from October 15, 2020.	
FEMA	Foreign Exchange Management Act, 1999, read with rules and regulations thereunder.	
FEMA Non-debt Rules	Foreign Exchange Management (Non-debt Instruments) Rules, 2019.	
Financial Year/ Fiscal/ FY	Unless stated otherwise, the period of 12 months commencing on April 1 of the immediately preceding calendar year and ending on March 31 of that particular year.	
GAAP	Generally accepted accounting principles	
FPI(s)	Foreign portfolio investors as defined under the SEBI FPI Regulations.	
FVCI(s)	Foreign venture capital investors as defined and registered under the SEBI FVCI Regulations.	
GoI or Government or Central Government	Government of India	
GST	Goods and Services Tax	
HUF	Hindu Undivided Family	
ICAI	The Institute of Chartered Accountants of India	
IFRS	International Financial Reporting Standards	
Ind AS/ Indian Accounting Standards	Indian Accounting Standards notified under Section 133 of the Companies Act, 2013 read with the Companies (Indian Accounting Standards) Rules, 2015, as amended.	
India	Republic of India	
IPO	Initial public offering	
IST	Indian Standard Time	
NSE	National Stock Exchange of India Limited	
	1	

Term	Description	
RBI	Reserve Bank of India	
SCRA	Securities Contracts (Regulation) Act, 1956, as amended	
SCRR	Securities Contracts (Regulation) Rules, 1957, as amended	
SEBI ICDR Regulations	Securities and Exchange Board of India (Issue of Capital and Disclosure Requirements) Regulations, 2018, As Amended.	
SEBI Listing Regulation	SEBI (Listing Obligation and Disclosure Requirements) Regulations 2015, as amended.	

## CERTAIN CONVENTIONS, CURRENCY OF PRESENTATION, USE OF FINANCIAL INFORMATION AND MARKET DATA

#### **Certain Conventions**

All references to "India" in this Draft Red Herring Prospectus are to the Republic of India and its territories and possession and all references herein to the "Government", "Indian Government", "GoI", "Central Government" or the "State Government" are to the Government of India, central or state, as applicable.

All references to the "U.S.", "USA" or "United States" are to the United States of America and its territories and possessions.

Unless stated otherwise, all references to page numbers in this Draft Red Herring Prospectus are to the page numbers of this Draft Red Herring Prospectus.

#### **Financial Data**

Unless stated or the context requires otherwise, the financial information in this Draft Red Herring Prospectus is derived from our Restated Consolidated Summary Statements, i.e. the restated consolidated statement of assets and liabilities for six months period ended September 30, 2021 and Financial Years ended at March 31, 2021, March 31, 2020 and March 31, 2019, the restated consolidated statement of profit and loss, the restated consolidated statement of cash flows for six months period ended at September 30, 2021 and financial years ended March 31, 2021, March 31, 2020 and March 31, 2019, together with the statement of significant accounting policies, and other explanatory information which is derived from audited financial statements for the year ended March 31, 2021,2020 and 2019, each, prepared in accordance with Ind AS and our audited financial statement for the six months period ended September 30, 2021 prepared in accordance with Ind AS 34 and restated in accordance with the SEBI ICDR Regulations and the SEBI circular no. SEBI/HO/CFD/DIL/CIR/P/2016/47 dated March 31, 2016, and the Guidance Note on Reports in Company Prospectuses (Revised 2019) issued by the ICAI. Further, our financials for Fiscal 2019 were audited by our Predecessor Auditor. Financial information for September 30, 2021, are not indicative of full year results and are not comparable with annual financial information.

For further information on our Company's financial information, see "Financial Statements" on page 259. Our Company's financial year commences on April 1 and ends on March 31 of the next year. Accordingly, all references to a particular financial year, unless stated otherwise, the period of 12 months commencing on April 1 of the immediately preceding calendar year and ending on March 31 of that particular year. Reference in this Draft Red Herring Prospectus to the terms Fiscal or Fiscal Year or Financial Year is to the period of 12 months commencing on April 1 of the immediately preceding calendar year and ending on March 31 of that particular year, unless otherwise specified.

The degree to which the financial information included in this Draft Red Herring Prospectus will provide meaningful information is entirely dependent on the reader's level of familiarity with Indian accounting policies and practices, Ind AS, the Companies Act and SEBI ICDR Regulations. Any reliance by persons not familiar with the aforementioned policies and laws on the financial disclosures presented in this Draft Red Herring Prospectus should be limited. There are significant differences between Ind AS, Indian GAAP, U.S. GAAP and IFRS. Our Company does not provide a reconciliation of its financial statements with Indian GAAP, IFRS or U.S. GAAP requirements. Our Company has not attempted to explain those differences or quantify their impact on the financial data included in this Draft Red Herring Prospectus and it is urged that you consult your own advisors regarding such differences and their impact on our financial data. For further details in connection with risks involving differences between Ind AS and other accounting principles, see "Risk Factors – Significant differences exist between Ind AS and other accounting principles, such as Indian GAAP, IFRS and U.S. GAAP, which may be material to investors' assessments of our financial condition, result of operations and cash flows" on page 62.

Further, any figures sourced from third-party industry sources may be rounded off to other than two decimal points to conform to their respective sources.

Unless the context otherwise requires or indicates, any percentage or amounts (excluding certain operational metrics), with respect to financial information of our Company, as set forth in "Risk Factors", "Our Business", "Management's Discussion and Analysis of Financial Condition and Results of Operations" on pages 32, 186 and 355, respectively, and elsewhere in this Draft Red Herring Prospectus have been calculated on the basis of figures

derived from the Restated Consolidated Summary Statements.

In this Draft Red Herring Prospectus, any discrepancies in any table between the total and the sums of the amounts listed are due to rounding off. Except as otherwise stated, all figures derived from our Restated Consolidated Summary Statements in decimals have been rounded off to the second decimal and all the percentage figures have been rounded off to two decimal places. Further, any figures sourced from third party industry sources may be rounded off to other than to the second decimal to conform to their respective sources.

Certain non-GAAP measures like net worth, return of net worth, net tangible assets, monetary assets, monetary assets as a percentage of net tangible assets, net asset value per equity share, earnings before interest, taxes, depreciation and amortization (EBITDA) etc. ("Non-GAAP Measures") presented in this Draft Red Herring Prospectus are a supplemental measure of our performance and liquidity that are not required by, or presented in accordance with, Ind AS, IFRS or US GAAP. Further, these Non-GAAP Measures and other operating matrices are not a measurement of our financial performance or liquidity under Ind AS, IFRS or US GAAP and should not be considered in isolation or construed as an alternative to cash flows, profit for the period / year or any other measure of financial performance or as an indicator of our operating performance, liquidity, profitability or cash flows generated by operating, investing or financing activities derived in accordance with Ind AS, IFRS or US GAAP. In addition, these Non-GAAP Measures are not a standardised term, hence a direct comparison of similarly titled Non-GAAP Measures and other operating matrices between companies may not be possible. Other companies may calculate the Non-GAAP Measures and other operating matrices differently from us, limiting its usefulness as a comparative measure. Although the Non-GAAP Measures and other operating matrices are not a measure of performance calculated in accordance with applicable accounting standards, our Company's management believes that it is useful to an investor in evaluating us because it is a widely used measure to evaluate a company's operating performance.

Our Statutory Auditors have provided no assurance on the working capital estimates, projections or any prospective financial information in this Draft Red Herring Prospectus and have performed no service with respect to it, for details please refer to 'Objects of the Offer' on page 103.

#### **Currency and Units of Presentation**

All references to:

- 1. "Rupees" or "INR" or "Rs." or "₹" are to the Indian Rupee, the official currency of Republic of India;
- 2. "USD" or "US\$" or "\$" or "U.S. Dollar" are to the United States Dollar, the official currency of the United States of America;
- 3. "CHF", is to be Swiss Franc, the official currency of Switzerland;
- 4. "GBP", or "£" are to be British Pound Sterling, the official currency of United Kingdom;
- 5. "EUR", or "€" or "Euro" are to be Euro, the official currency of European Union; and
- 6. "SGD" is to be Singapore Dollar, the official currency of Singapore.

Except otherwise specified, our Company has presented certain numerical information in this Draft Red Herring Prospectus in "lakh", "crores" units. One lakh represents 1,00,000, one crore represents 1,00,00,000.

Figures sourced from third-party industry sources may be expressed in denominations other than lakhs or may be rounded off to other than two decimal points in the respective sources, and such figures have been expressed in this Draft Red Herring Prospectus in such denominations or rounded-off to such number of decimal points as provided in such respective sources.

#### Time

All references to time in this Draft Red Herring Prospectus are to Indian Standard Time.

#### **Exchange Rates**

This Draft Red Herring Prospectus contains conversions of certain other currency amounts into Indian Rupees that have been presented solely to comply with the SEBI ICDR Regulations. These conversions should not be construed as a representation that these currency amounts could have been, or can be converted into Indian Rupees, at any particular rate or at all.

The following table sets forth, for the periods indicated, information with respect to the exchange rate between the Indian Rupee and other foreign currencies:

	As at September 30, 2021	As on March 31, 2021	As on March 31, 2020	As on March 31, 2019*
1 USD	74.25	73.50	75.39	69.17
1 CHF#	79.55	77.95	78.57	69.66
1 EUR	86.14	86.10	83.05	83.05
1 GBP	99.86	100.95	93.02	90.48
1 SGD#	54.59	54.50	52.96	51.10

Source: RBI reference rate, www.fbil.org.in and www.xe.com

#### **Industry and Market Data**

Unless stated otherwise, industry and market data used in this Draft Red Herring Prospectus, including in "Our Business" and "Industry Overview" on pages 186 and 128, respectively, has been obtained or derived from the report titled "Industry Report on Premium and Luxury Watch Retail in India" dated January 3, 2022 prepared by Technopak Advisors Private Limited ("Technopak") and publicly available information. The Technopak Report has been commissioned by and paid for by our Company. For further details in relation to risks involving in this regard, see "Risk Factors—Industry information included in this Draft Red Herring Prospectus has been derived from a third party industry report, exclusively commissioned and paid for by us", "Industry Overview" and made disclosures on the basis of the data provided in the same.

Industry publications generally state that the information contained in such publications has been obtained from publicly available documents from various sources believed to be reliable but their accuracy, adequacy and completeness or underlying assumptions are not guaranteed and their reliability cannot be assured. Although we believe the industry and market data used in this Draft Red Herring Prospectus is reliable, The data used in these sources may have been reclassified by us for the purposes of presentation. Data from these sources may also not be comparable.

Such data involves risks, uncertainties and numerous assumptions and is subject to change based on various factors, including those discussed in "Risk Factors" on page 32. Accordingly, investment decisions should not be based solely on such information.

Certain information in the sections entitled "Offer Document Summary", "Industry Overview" and "Our Business" on pages 22, 128 and 186, respectively of this Draft Red Herring Prospectus has been obtained from the report titled "Industry Report on Premium & Luxury Watch Retail in India" dated January 3, 2022 prepared by Technopak Advisors Private Limited which has issued the following disclaimer:

#### Disclaimer by Technopak

- This information package is distributed by Technopak Advisors Private Limited (hereinafter "Technopak") on a strictly private and confidential and on 'need to know' basis exclusively to the intended recipient. Technopak has taken due care and caution and has exercised diligence in preparing this Report basis the information obtained by Technopak from primary and secondary sources which it considers reliable. Other than as may be required for the purposes of the Offer. This information package and the information and projections contained herein may be disclosed, reproduced or used in whole or in part for any purpose or furnished to any other person(s) as well as for inclusion in the DRHP, RHP, Prospectus or any other document in relation to the Offer as may be decided by the Company. The person(s) who is/are in possession of this information package or may come in possession at a later day hereby undertake(s) to observe the restrictions contained herein.
- Only leading players are profiled and benchmarked for the purpose of the Report and does not necessarily cover all types of players.

<sup>\*</sup>Exchange rate as on March 29, 2019 considered as exchange rate is not available for March 30, 2019 being Saturday and March 31, 2019 being a Sunday.

- The information contained herein is of a general nature and is not intended to address the facts and figures of any particular individual or entity. The content provided here treats the subjects covered here in condensed form. It is intended to provide a general guide to the subject matter and should not be relied on as a basis for business decisions. No one should act upon such information without taking appropriate additional professional advice and/or thorough examination of the particular situation. This information package is distributed by Technopak upon the express understanding that no information herein contained has been independently verified. Further, all information has been obtained by Technopak from sources believed by it to be true and reliable and after exercise of due care and diligence by us. Also, no representation or warranty (expressed or implied) is made that such information remains unchanged in any respect as of any date or dates after those stated here in with respect to any matter concerning any statement made in this Information package. Technopak and its directors, employees, agents and consultants shall have no liability (including liability to any person by reason of negligence or negligent misstatement) for any statements, opinions, information or matters (expressed or implied) arising out of, contained in or derived from, or of any omissions from the information package and any liability whatsoever for any direct, indirect, consequential or other loss arising from any use of this information package and/or further communication in relation to this information package.
- All recipients of the information package should make their own independent evaluations and should conduct their own investigation and analysis and should check the accuracy, reliability and completeness of the information and obtain independent and specified advice from appropriate professional adviser, as they deem necessary.

#### FORWARD-LOOKING STATEMENTS

This Draft Red Herring Prospectus contains certain statements which are not statements of historical facts and may be described as "forward-looking statements". These forward-looking statements include statements which can generally be identified by words or phrases such as "aim", "anticipate", "are likely", "believe", "continue", "can", "shall", "could", "expect", "estimate", "intend", "may", "likely" "objective", "plan", "project", "propose", "seek to", "will", "will continue", "will likely", "will pursue" or other words or phrases of similar import.

Similarly, statements that describe our Company's strategies, objectives, plans or goals are also forward-looking statements. All statements regarding our expected financial conditions, results of operations, business plans and prospects are forward-looking statements. These forward-looking statements include statements as to our business strategy, plans, revenue and profitability (including, without limitation, any financial or operating projections or forecasts) and other matters discussed in this Draft Red Herring Prospectus that are not historical facts. However, these are not the exclusive means of identifying forward looking statements.

These forward-looking statements are based on our current plans, estimates and expectations and actual results may differ materially from those suggested by such forward-looking statements. All forward-looking statements are subject to risks, uncertainties, expectations and assumptions about us that could cause actual results to differ materially from those contemplated by the relevant forward-looking statement.

Actual results may differ materially from those suggested by the forward-looking statements due to risks or uncertainties associated with our expectations with respect to, but not limited to, regulatory changes pertaining to the industry in which our Company operates and our ability to respond to them, our ability to successfully implement our strategy, our growth and expansion, technological changes, our exposure to market risks, general economic and political conditions in India and globally which have an impact on our business activities or investments, the monetary and fiscal policies of India, inflation, deflation, unanticipated turbulence in interest rates, foreign exchange rates, equity prices or other rates or prices, the performance of the financial markets in India and globally, changes in laws, regulations, taxes, changes in competition in our industry and incidents of any natural calamities and/or acts of violence. Certain important factors that could cause actual results to differ materially from our Company's expectations include, but are not limited to, the following:

- 1. Our ability to maintain good relationship with our suppliers/vendors;
- 2. The significant impact of the pandemic on the business and operations of our Company;
- 3. Inability to identify customer demand accurately and maintain an optimal level of inventory in our stores;
- 4. Inability to promptly identify and respond to changing customer preferences or evolving trends;
- 5. Inability to effectively manage or expand our retail network and operations or pursue our growth strategy;
- 6. The premises of all our offices, stores and warehouses are leased;
- 7. Dependency on vendors for supply of products
- 8. Loss of one or more third-party brands, or a reduction in demand for their products adversely impacting the business, results of operations, financial condition and cash flows; and
- 9. Inability to obtain, renew or maintain certain statutory and regulatory permits and approvals required to operate our business.

For further discussion of factors that could cause the actual results to differ from our estimates and expectations, see "Risk Factors", "Our Business" and "Management's Discussion and Analysis of Financial Position and Results of Operations" on pages 32, 186 and 355, respectively. By their nature, certain market risk disclosures are only estimates and could be materially different from what actually occurs in the future. As a result, actual gains or losses could materially differ from those that have been estimated.

Forward-looking statements reflect the current views of our Company as of the date of this Draft Red Herring Prospectus and are not a guarantee of future performance. These statements are based on the management's beliefs, assumptions, current plans, estimates and expectations, which in turn are based on currently available information.

Although we believe the assumptions upon which these forward-looking statements are based are reasonable, any of these assumptions could prove to be inaccurate, and the forward-looking statements based on these assumptions could be incorrect.

We cannot assure investors that the expectations reflected in these forward-looking statements will prove to be

correct. Given these uncertainties, investors are cautioned not to place undue reliance on such forward-looking statements and not to regard such statements as a guarantee of future performance.

Neither our Company, our Directors, our Promoters, the Selling Shareholders, the BRLMs, the Syndicate Member nor any of their respective affiliates or advisors have any obligation to update or otherwise revise any statements reflecting circumstances arising after the date hereof or to reflect the occurrence of underlying events, even if the underlying assumptions do not come to fruition. In accordance with the requirements under the SEBI ICDR Regulations, our Company will ensure that investors in India are informed of material developments pertaining to our Company and the Equity Shares from the date of this Draft Red Herring Prospectus until the time of the commencement of listing and trading permission by the Stock Exchanges. The Selling Shareholders shall ensure (through our Company and the BRLMs) that the investors are informed of material developments in relation to statements specifically confirmed or undertaken by the respective Selling Shareholders in this Draft Red Herring Prospectus, the Red Herring Prospectus and the Prospectus until the time of the commencement of listing and trading permission by the Stock Exchanges. Only statements and undertakings which are specifically confirmed or undertaken by the Selling Shareholders, as the case may be, in this Draft Red Herring Prospectus shall be deemed to be statements and undertakings made by such Selling Shareholders.

#### OFFER DOCUMENT SUMMARY

The following is a general summary of certain disclosures included in this Draft Red Herring Prospectus and is neither exhaustive, nor purports to contain a summary of all the disclosures in this Draft Red Herring Prospectus or the Red Herring Prospectus or the Prospectus when filed, or all details relevant to prospective investors. This summary should be read in conjunction with, and is qualified in its entirety by, the more detailed information appearing elsewhere in this Draft Red Herring Prospectus, including "Risk Factors", "The Offer", "Capital Structure", "Objects of the Offer", "Industry Overview", "Our Business", "Financial Statements", "Outstanding Litigation and Material Developments", "Offer Procedure" and "Description of Equity Shares and Terms of Articles of Association" on pages 32, 64, 81, 103, 128, 186, 259, 395, 433, and 455, respectively.

#### Summary of the primary business of our Company

We are India's largest luxury and premium watch retail player (*Source: Technopak Report*) delivering a content-led luxury retail experience to our customers through our online and physical presence. In addition to our chain of 50 physical retail stores in 17 cities in India in a multi store format, we offer an Omnichannel experience to our customers through our website and social media platforms. We have the largest portfolio of premium and luxury watches in India enabling us to retail 50 premium and luxury watch brands like Omega, IWC Schaffhausen, Jaeger LeCoultre, Panerai, Bylgari, H. Moser & Cie, Rado, Longines, Baume & Mercier, Oris SA, Corum, Carl F. Bucherer, Tissot, Raymond Weil, Louis Moinet and Balmain. We enjoy a healthy market share of 20% in the luxury watch retail segment and 13% in the premium and luxury watch retail segment in India (*Source: Technopak Report*). In addition to our premium and luxury watch retail, we also undertake retail of certified pre-owned luxury watches since Fiscal 2019.

#### Summary of the industry in which our Company operates

Watch Market in India was valued at  $\sim$ ₹ 13,500 crores in Fiscal 2020 and is expected to grow at a CAGR of 10.6% to reach  $\sim$  ₹ 22,300 crores by FY 2025, on back of factors like increased discretionary spend on watches category, opening of more organized channels of purchase like MBOs and online marketplaces & vertical specialists, increased penetration of smartwatches in mid to premium category and Omnichannel market organization (Source: Technopak Report).

#### Name of our Promoters

Yashovardhan Saboo, KDDL Limited and Mahen Distribution Limited

#### Offer size

Offer of up to [●] Equity Shares for cash at a price of ₹[●] per Equity Share (including a share premium of ₹[●] per Equity Share) aggregating up to ₹ [●] lakhs, comprising of a Fresh Issue of up to [●] Equity Shares aggregating up to 40,000 lakhs by our Company and an Offer for Sale of up to 11,08,037 Equity Shares aggregating up to ₹[●] lakhs, comprising of up to 2,75,000 Equity Shares aggregating up to ₹[●] lakhs by Yashovardhan Saboo, up to 5,00,000 Equity Shares aggregating up to ₹[●] lakhs by Mahen Distribution Limited, up to 1,50,000 Equity Shares aggregating up to ₹[●] lakhs by Anuradha Saboo, up to 15,000 Equity Shares aggregating up to ₹[●] lakhs by Jai Vardhan Saboo, up to 10,500 Equity Shares aggregating up to ₹[●] lakhs by VBL Innovations Private Limited, up to 6,250 Equity Shares aggregating up to ₹[●] lakhs by Nagarajan Subramanian, up to 10,556 Equity Shares aggregating up to ₹[●] lakhs by C. Raja Sekhar, up to 3,000 Equity Shares aggregating up to ₹[●] lakhs by Karan Singh Bhandari, up to 2,125 Equity Shares aggregating up to ₹[●] lakhs by Anand Vardhan Bhuwalka, up to 2,125 Equity Shares aggregating up to ₹[●] lakhs by Shalini Bhuwalka and up to 2,125 Equity Shares aggregating up to ₹[●] lakhs by Manju Bhuwalka.

Our Company, in consultation with the Book Running Lead Managers, may consider a further issue of Equity Shares, including by way of a private placement of Equity Shares aggregating up to ₹ 5,000 lakhs at its discretion, prior to the filing of the Red Herring Prospectus with the RoC at Chandigarh ("Pre-IPO Placement"). If the Pre-IPO Placement is completed, the Fresh Issue size will be reduced to the extent of such Pre-IPO Placement, subject to the offer constituting at least [•]% of the post-offer paid-up Equity Share Capital of our Company.

#### **Objects of the Offer**

The objects for which the Net Proceeds from the Offer shall be utilized are as follows:

Particulars	Amount^ (₹ in lakhs)
Repayment or pre-payment, in full or in part, of all or certain borrowings availed by our	2,989.09
Company	
Funding working capital requirements of our Company	23,675.22
Financing the establishment of new stores	3,327.28
Financing the upgradation of ERP	198.01
General Corporate Purpose*	[•]
Total	[•]

<sup>^</sup> Includes the proceeds, if any, received pursuant to the Pre-IPO Placement. Upon allotment of Equity Shares issued pursuant to the Pre-IPO Placement, we may utilise the proceeds from such Pre-IPO Placement towards the Objects of the Offer prior to completion of the Offer. If the Pre-IPO Placement is undertaken, the Fresh Issue size will be reduced by the amount raised from the Pre-IPO Placement and the minimum Offer size shall constitute at least [•]% of the post-Offer Equity Share capital of our Company subject to compliance with Rule 19(2)(b) of the SCRR. The proceeds from such Pre-IPO Placement will be accordingly deducted from the Net Proceeds and will not be subject to monitoring of funds by the Monitoring Agency. Details of the Pre-IPO Placement, if undertaken, shall be included in the Red Herring Prospectus.

## Aggregate pre-Offer shareholding of our Promoters and Promoter Group, and Selling Shareholders as a percentage of our pre Offer paid up Equity Capital

(a) The aggregate pre-Offer shareholding of our Promoters and Promoter Group as a percentage of the pre-Offer paid-up Equity Share capital of our Company is set out below:

Name	Number of Equity Shares held	Percentage of the pre-Offer Equity Share Capital
Promoters		
Yashovardhan Saboo <sup>\$</sup>	3,77,383	2.01%
KDDL Limited	1,21,19,588	64.55%
Mahen Distribution Limited	22,93,150	12.21%
Promoter Group		
Rajendra Kumar Saboo <sup>\$</sup>	1	Negligible
Usha Devi Saboo <sup>\$</sup>	1	Negligible
Anuradha Saboo <sup>\$</sup>	67,957	0.36%
Jai Vardhan Saboo	1,07,625	0.57%
Pranav Shankar Saboo <sup>\$</sup>	1	Negligible
Satvika Saboo <sup>\$</sup>	2,001	0.01%
Saboo Ventures LLP	3,90,583	2.08%
Pushpa Manjari Mohatta	1	Negligible
Alok Mohatta	1	Negligible
Narendra Kumar Mohatta	19,734	0.10%
Dream Digital Technology Private Limited	7,885	0.04%
Vardhan Properties and Investment Private Limited	50,000	0.27%
VBL Innovations Private Limited	20,500	0.11%
Saboo Housing Projects LLP	1	Negligible
Total	1,54,56,412	82.32%

\$One share is held as a nominee shareholder on behalf of KDDL Limited.

Note: There are no conversion pending therefore number of shares on fully diluted basis will remain same. For detail please refer to 'Capital Structure' on page 81

(b) The aggregate pre-Offer shareholding of the Selling Shareholders as a percentage of the pre-Offer paidup Equity Share capital of our Company is set out below:

<sup>\*</sup> To be finalised upon determination of the Offer Price and updated in the Prospectus prior to filing with the RoC. The amount utilised for general corporate purposes shall not exceed 25% of the Gross Proceeds from the Fresh Issue.

Name	Number of Equity Shares held	Percentage of the pre-Offer Equity Share Capital
Yashovardhan Saboo	3,77,383	2.01%
KDDL Limited	1,21,19,588	64.55%
Mahen Distribution Limited	22,93,150	12.21%
Jai Vardhan Saboo	1,07,625	0.57%
Anuradha Saboo	67,957	0.36%
Saboo Ventures LLP	3,90,583	2.08%
Anil Khanna	12,822	0.07%
Nagarajan Subramanian	85,203	0.45%
C. Raja Sekhar	23,644	0.13%
Karan Singh Bhandari	4,000	0.02%
Harsh Vardhan Bhuwalka	5,125	0.03%
Anand Vardhan Bhuwalka	5,125	0.03%
Shalini Bhuwalka	5,125	0.03%
Manju Bhuwalka	5,125	0.03%
VBL Innovations Private Limited	20,500	0.11%
Total	1,55,22,955	82.68%

<sup>\*</sup> Note: There are no conversion pending therefore number of shares on fully diluted basis will remain same. For detail please refer to 'Capital Structure' on page 81

#### **Summary of Financial Information**

The details of our Equity Share capital, net worth, revenue, profit after tax, earnings per Equity share, net asset value per Equity Share and total borrowings for six months period ended September 30, 2021, and Financial Years ended March 31, 2021, 2020 and 2019, derived from the Restated Consolidated Summary Statements are as follows:

(₹ in lakhs, except per share data)

Particulars	As at and for six	As at and for the year ended March 31		
	months period ended September 30, 2021	2021	2020	2019
(A) Equity share capital	1,831.76	1,821.28	1,821.28	1,690.17
(B) Net worth^	16,048.78	15,559.69	14,985.11	13,038.76
(C) Revenue from operations	22,331.40	38,657.07	45,784.91	44,352.90
(D) Profit/(loss) for the period/year	375.41	578.53	(133.40)	988.88
(E) Earnings/(loss) per Equity Share (basic)	2.06#	3.18	(0.75)	5.22
Earnings/(loss) per Equity Share (diluted)	2.06#	3.15	(0.75)	5.22
(F) Net asset value per Equity Share^	87.61	85.43	82.28	77.14
(G) Total Borrowings##	5,845.10	5,198.83	7,574.69	7,706.52

<sup>#</sup>not annualised.

### Auditor's qualifications which have not been given effect to in the Restated Consolidated Summary Statements

There are no auditors' qualifications which have not been given effect to in the Restated Consolidated Summary Statements. Other than emphasis of matter as specified below, there are no reservations, qualifications, adverse remarks or matters of emphasis highlighted by the Statutory Auditors in their reports to our audited consolidated financial statements for six months period ended September 30, 2021 and Fiscals 2019, 2020 and 2021:

1) Our Statutory Auditors have drawn attention to a note in the interim consolidated Ind AS financial statements for the six months period ended September 30, 2021, which describes the uncertainties and impact of Covid-19 pandemic on the Group's operations and results as assessed by the management.

<sup>##</sup>Current borrowings+ Non-current borrowings.

<sup>^</sup>For details of the same please refer to "Other Financial Information" on page 348.

- 2) Our Statutory Auditors have drawn attention to a note in the consolidated Ind AS financial statements for the year ended March 31, 2021, which describes the uncertainties and impact of Covid-19 pandemic on the Group's operations and results as assessed by the management.
- 3) Our Statutory Auditors have drawn attention to a note in the consolidated Ind AS financial statements for the year ended March 31, 2020, which describes the uncertainties and impact of Covid-19 pandemic on the Group's operations and results as assessed by the management.

#### Summary table of outstanding litigations

A summary of outstanding litigation proceedings as disclosed in "Outstanding Litigation and Material Developments" on page 395, in terms of the SEBI ICDR Regulations and the materiality policy approved by our Board pursuant to resolution dated December 30, 2021, as of the date of this Draft Red Herring Prospectus is provided below:

#### Litigation against our Company:

(₹ in lakhs)

Nature of Litigation	Number of outstanding cases	Amount involved in such proceedings, to the extent quantifiable
Criminal	Nil	Nil
Material Civil	1	110.22
Action by statutory or regulatory authorities	Nil	Nil
Total	1	110.22

#### Litigation filed by our Company:

(₹ in lakhs)

Nature of Litigation	Number of outstanding cases	Amount involved in such proceedings, to the extent quantifiable	
Criminal	2	45.67	
Material Civil	1	23.84	
Action by statutory or regulatory authorities	Nil	Nil	
Total	3	69.51	

#### Litigation against our Subsidiary:

(₹ in lakhs)

Nature of Litigation	Number of outstanding cases	Amount involved in such proceedings, to the extent quantifiable(
Criminal	Nil	Nil
Material Civil	Nil	Nil
Action by statutory or regulatory authorities	Nil	Nil
Total	Nil	Nil

#### Litigation filed by our Subsidiary:

(₹ <u>in lakhs</u>)

Nature of Litigation	Number of outstanding cases	Amount involved in such proceedings, to the extent quantifiable
Criminal	Nil	Nil
Material Civil	Nil	Nil
Action by statutory or regulatory authorities	Nil	Nil
Total	Nil	Nil

#### Tax proceedings involving our Company:

(₹ in lakhs)

Nature of Litigation	Number of outstanding cases	Amount involved in such proceedings, to the extent quantifiable
Direct Tax	7	328.18
Indirect Tax	6	3,390.01
Total	13	3,718.19

#### Litigation involving Directors:

(₹ in lakhs)

Nature of Litigation	Number of outstanding cases	Amount involved in such proceedings, to the extent quantifiable
Criminal	Nil	Nil
Material Civil	1*	110.22
Action by statutory or regulatory authorities	Nil	Nil
Total	Nil	Nil

<sup>\*</sup>This litigation is filed by Matrix Distributor Private Limited against our Company and the Directors

#### **Litigation involving Promoters**

(₹ in lakhs)

Nature of Litigation	Number of outstanding cases	Amount involved in such proceedings, to the extent quantifiable
Criminal	Nil	Nil
Material Civil	2	190.13
Action by statutory or regulatory authorities	1	3.72
Total	3	193.85

<sup>\*</sup>To the extent quantifiable.

#### Tax proceedings involving our Promoter

(₹ in lakhs)

Nature of Litigation	Number of outstanding cases	Amount involved in such proceedings, to the extent quantifiable
Direct Tax	8	46.97
Indirect Tax	Nil	Nil
Total	8	46.97

Our Group Company is not party to any pending litigation which will have a material impact on our Company.

For further details, see "Outstanding Litigation and Material Developments" on page 395.

#### **Risk factor**

For details of the risks applicable to us, see "Risk Factors" on page 32.

#### **Summary table of Contingent Liabilities**

The following is a summary table of our contingent liabilities as on September 30, 2021 as per Ind AS 37 – Provisions, Contingent Liabilities and Contingent Assets:

(₹ in lakhs)

Particulars	As at September 30, 2021
Income Tax matters	328.18
Value added tax matters	3,330.03
Custom duty matters	12.90
Excise duty matters	47.08

#### **Summary of Related Party Transactions**

The details of related party transactions of our Company for the six months period ended September 30, 2021 and Financial Year ended March 31, 2021, 2020 and 2019, as per Ind AS 24 – Related Party Disclosures derived from Restated Consolidated Summary Statements read with SEBI ICDR Regulations are set forth in the table below:

Summary of Related Party Transactions				(₹ in lakhs)
Details of transaction	For six months period ended September 30, 2021	For the year ended March 31, 2021	For the year ended March 31, 2020	For the year ended March 31, 2019
Joint Venture		<u> </u>		•
Interest Income	1.53	6.44	-	-
Recovery of expenses incurred	10.88	26.49	13.65	-
Investment in subsidiary / JVs	75.00	-	100.00	-
Entities under common contro	ol			<u> </u>
Sale of goods	_	-	-	58.07
Rent Income	0.60	0.60	10.15	15.00
Purchases of stock-in-trade	2.10	59.40	268.41	1,593.39
Advertisement and sales promotion	15.00	22.50	-	24.13
Recovery of expenses	0.60	0.09	8.12	24.97
incurred				
Rent expenses	1.00	-	-	_
Reimbursement of expenses	1.32	_	-	_
Interest Expenses	11.75	61.77	53.05	53.95
Purchase of Property, Plant and Equipment	-	-	-	4.41
Loan taken	275.00	_	200.00	_
Loan repaid	-	685.00	82.00	_
Security Premium received	_	-	9.23	_
Holding Company			7.23	
Sale of goods	_	3.94	4.54	6.70
Advertisement and sales promotion	-	-	5.20	6.00
Recovery of expenses	1.04	2.07	0.62	-
incurred	10.00	20.72	15.83	7.57
Rent expenses	10.99	20.73		7.57
Reimbursement of expenses	0.83	1.01	9.98	184.23
Financial guarantee expenses  Sale of Property, Plant and	14.91 -	28.29	0.45 4.76	0.75 0.21
Purchase of Property, Plant	0.96	-	0.09	41.90
and Equipment			2.051.15	192 97
Security Premium received	-	-	2,051.15	482.87
Equity shares issued  Key Managerial Personnel and	d thoir relatives	-	73.84	17.12
Š		45.88	55.65	12.66
Sale of goods	85.77	43.00		12.00
Purchases of stock-in-trade	64.25	401.77	5.00	242.04
Short term employee benefits	241.34	401.77	238.27	242.94
Legal and professional fees	6.61	0.45	4.29	2.64
Rent expenses	9.55	22.19	21.14	6.93
Directors sitting fees and	17.38	23.23	14.11	33.27
commission Interest Expanses	47.00	75.04	20.70	17.17
Interest Expenses Share application money	47.08 -	75.04 7.50	38.79	17.17
Share application money	-	7.50	-	-
refunded	207.02	271.27	271.00	
Loan taken	387.83	371.27	371.00	-

Summary of Related Party Transactions				
				(₹ in lakhs)
Details of transaction	For six months period ended	For the year ended March 31,	For the year ended March	For the year ended March 31, 2019
	September 30, 2021	2021	31, 2020	Watch 31, 2017
Loan repaid	184.24	196.54	-	70.00
Loan given	5.50	14.35	-	-
Security Premium received	78.37	-	168.82	-
Equity shares issued	7.13	-	14.19	-

#### Details of transactions with subsidiary eliminated on consolidation:

(₹ in lakhs)

Particulars	For six months period ended September 30, 2021	For the year ended March 31, 2021	For the year ended March 31, 2020	For the year ended March 31, 2019
Subsidiary controlled by Com	pany			
Rent Income	6.00	9.00	2.41	Nil
Advertisement and sales	51.79	473.48	802.81	697.57
promotion				
Reimbursement of expenses	60.07	265.95	392.21	460.58
Sale of property plant and	Nil	0.35	0.50	Nil
equipment				

For details on the 'Related Party Transactions', please see 'Other Financial Information' on page 350.

Details of all financing arrangement whereby our Promoters, members of our Promoter Group, our Directors and their relatives have financed the purchase by any other person of securities of the Company other than in the normal course of the business of the financing entity during the period of six months immediately preceding the date of this Draft Red Herring Prospectus.

Our Promoters, members of our Promoter Group, our Directors and their relatives have not financed the purchase by any person of securities of our Company other than in the normal course of the business of the financing entity during the period of six months immediately preceding the date of this Draft Red Herring Prospectus.

Weighted average price at which the specified securities were acquired by Promoters and Selling Shareholders, in the last one year

The weighted average price at which the specified securities were acquired by our Promoters and Selling Shareholders, in the last one year preceding the date of this Draft Red Herring Prospectus is as follows:

Name of the Shareholder	Number of Equity Shares acquired in one year	Weighted Average Price per share (₹)
Promoters		
Mr. Yashovardhan Saboo <sup>\$</sup>	95,955	227.98
KDDL Limited <sup>\$</sup>	7,09,442	377.33
Member of the Promoter Group		
Anuradha Saboo	2,920	550.00
Jai Vardhan Saboo <sup>\$</sup>	92,625	196.96
Saboo Ventures LLP\$	67,849	249.14
VBL Innovations Private Limited\$	500	550.00
Other Selling Shareholders		

Name of the Shareholder	Number of Equity Shares	Weighted Average Price per share (₹)		
	acquired in one year			
Anil Khanna	6,572	130.80		
Nagarajan Subramanian	14,578	181.29		
Anand Vardhan Bhuwalka	125	550.00		
Harsh Vardhan Bhuwalka	125	550.00		
Manju Bhuwalka	125	550.00		
Shalini Bhuwalka	125	550.00		
C. Raja Sekhar	13,076	138.94		

As certified by B K S & Co., Chartered Accountants vide its certificate dated January 21, 2022. \$Also a Selling Shareholder

Details of price at which Equity Shares were acquired in the last three years preceding the date of this Draft Red Herring Prospectus by Promoter, Promoter's Group and Selling Shareholders or shareholders entitled with right to nominate directors or any other rights.

Details	Date of acquisition/ allotment / acquisition	Face Value (₹)	No. of shares acquired/ allotted	Acquisition / Offer price per share (including securities premium) (₹)	Reason for allotment/ transfer (preferential allotment/ bonus etc.)	Total Cost (₹)
Promoters	T .					
Yashovardhan Saboo*	November 14, 2019	10.00	19,231	130.00	Transfer	25,00,030.00
	January 5, 2021	10.00	1,37,066	0.00	Gift from Rajendra Kumar Saboo	0.00
	June 30, 2021	10.00	75,000	200.00	Transfer	1,50,00,000.00
	July 31, 2021	10.00	15,000	120.00	Ethos ESOP 2013	18,00,000
	December 1, 2021	10.00	9,955	550.00	Rights Issue	54,75,250.00
KDDL Limited*	May 4, 2019	10.00	1,71,232	292.00	Preferential allotment	4,99,99,744.00
	May 28, 2019	10.00	1,71,232	292.00	Preferential allotment	4,99,99,744.00
	July 13, 2019	10.00	3,76,712	292.00	Preferential allotment	10,99,99,904.00
	November 25, 2019	10.00	19230	130.00	Preferential allotment	24,99,900.00
	October, 1, 2020	10.00	38500	250.00	Purchase	96,25,000.00
	October, 1, 2020	10.00	100000	250.00	Purchase	2,50,00,000.00
	November 27, 2020	10.00	50000	250.00	Purchase	1,25,00,000.00
	November 27, 2020	10.00	38500	250.00	Purchase	96,25,000.00
	December 1, 2020	10.00	50000	250.00	Purchase	1,25,00,000.00
	June 17, 2021	10.00	2,50,000	200.00	Purchase	5,00,00,000.00
	July 26, 2021	10.00	1,00,000	200.00	Purchase	2,00,00,000.00
	December 1, 2021	10.00	3,59,442	550.00	Rights Issue	19,76,93,100.00
Members of the l	Promoters Gro	up				
Narendra Kumar Mohatta	November 6, 2019	10.00	19,240	130.00	Preferential allotment	25,01,200.00
	December 1, 2021	10.00	494	550.00	Rights Issue	2,71,700.00
Anuradha Saboo*	November 6, 2019	10.00	30,769	130.00	Preferential allotment	39,99,970.00

Details	acquisition/ Value a		No. of shares acquired/ allotted	Acquisition / Offer price per share (including securities premium) (₹)	Reason for allotment/ transfer (preferential allotment/ bonus etc.)	Total Cost (₹)	
	November 14, 2019	110.00	11,539	130.00	Transfer	15,00,070.00	
	December 1, 2021	10.00	2,920	550.00	Rights Issue	16,06,000.00	
Satvika Saboo	December 21, 2021	10.00	2000	Nil	Gift of Shares	Nil	
Jai Vardhan Saboo*	May 4, 2019	10.00	15,000	120.00	Ethos ESOP 2013	18,00,000.00	
	July 2, 2021	10.00	75,000	200.00	Purchase	1,50,00,000.00	
	July 31, 2021	10.00	15,000	120.00	Ethos ESOP 2013	18,00,000.00	
	December 1, 2021	10.00	2,625	550.00	Right Issue	14,43,750.00	
Dream Digital Technology	November 6, 2019	10.00	7,693	130.00	Preferential allotment	10,00,090.00	
Private Limited	December 1, 2021	10.00	192	550.00	Rights Issue	1,05,600.00	
Saboo Ventures	July 26, 2021	10.00	58373	200.00	Purchase	1,16,74,600.00	
LLP*	December 1, 2021	10.00	9526	550.00	Rights Issue	52,39,300.00	
VBL Innovations Private Limited*	November 6, 2019	10.00	20,000	130.00	Preferential allotment	26,00,000.00	
	December 1, 2021	10.00	500	55000	Rights Issue	2,75,000.00	
Selling Sharehold	lers						
Anil Khanna	August 10, 2021	10.00	6,250	120.00	Ethos ESOP 2013	7,50,000.00	
	December 1, 2021	10.00	322	550.00	Rights Issue	1,77,100.00	
Nagarajan Subramanian	November 6, 2019	10.00	19,231	130.00	Preferential allotment	25,00,030.00	
	June 15, 2021	10.00	6,250	120.00	Ethos ESOP 2013	7,50,000.00	
	August 11, 2021	10.00	6,250	120.00	Ethos ESOP 2013	7,50,000.00	
	December 1, 2021	10.00	2,078	550.00	Rights Issue	11,42,900.00	
Harshvardhan Bhuwalka	November 6, 2019	10.00	5,000	130.00	Preferential allotment	6,50,000.00	
	December 1, 2021	10.00	125	550.00	Rights Issue	68,750.00	
Manju Bhuwalka	November 6, 2019	10.00	5,000	130.0	Preferential allotment	6,50,000.00	
	December 1, 2021	10.00	125	550	Rights Issue	68,750.00	
Anand Vardhan Bhuwalka	November 6, 2019	10.00	5,000	130.0	Preferential allotment	6,50,000.00	
	December 1, 2021	10.00	125	550	Rights Issue	68,750.00	
Shalini Bhuwalka	November 6, 2019	10.00	5,000	130.0	Preferential allotment	6,50,000.00	
	December 1, 2021	10.00	125	550	Rights Issue	68,750.00	
C. Raja Sekhar	August 10, 2021		12,500	120.00	Ethos ESOP 2013	15,00,000.00	
	December 1, 2021		576	550.00	Rights Issue	3,16,800.00	

Note: There are no shareholders in our Company who are entitled with right to nominate directors or any other rights \* Also a Selling Shareholder

As certified by B K S & Co., Chartered Accountants pursuant to their certificate dated January 21, 2022

The average cost of acquisition of Equity Shares held by the Promoters and Selling Shareholders is as follows:

S. No.	Name of Selling Shareholder	Number of Equity Shares held pre issue	Average cost of acquisition per Equity Share (in ₹)	
Promoter				
1.	Yashovardhan Saboo	3,77,383	100.95	
2.	KDDL Limited	1,21,19,588	93.51	
3.	Mahen Distribution Limited	22,93,150	36.38	
Promoters Gro	oup			
4.	Jai Vardhan Saboo	1,07,625	186.24	
5.	Anuradha Saboo	67,957	141.36	
6.	Saboo Ventures LLP	3,90,583	180.56	
7.	VBL Innovations Private Limited	20,500	140.24	
Others				
8.	Anil Khanna	12,822	130.80	
9.	Nagarajan Subramanian	85,203	99.09	
10.	C. Raja Sekhar	23,644	121.96	
11.	Karan Singh Bhandari	4,000	28.86	
12.	Harsh Vardhan Bhuwalka	5,125	140.24	
13.	Anand Vardhan Bhuwalka	5,125	140.24	
14.	Shalini Bhuwalka	5,125	140.24	
15.	Manju Bhuwalka	5,125	140.24	

As certified by B K S & Co., Chartered Accountants pursuant to their certificate dated January 21, 2022

#### Size of the Pre-IPO placement and allottees, upon completion of the placement

Our Company, in consultation with the Book Running Lead Managers, may consider a further issue of Equity Shares, including by way of a private placement of Equity Shares aggregating up to  $\stackrel{?}{\sim} 5,000$  lakhs at its discretion, prior to the filing of the Red Herring Prospectus with the RoC at Chandigarh. If the Pre-IPO Placement is completed, the Fresh Issue size will be reduced to the extent of such Pre-IPO Placement, subject to the offer constituting at least  $[\bullet]$ % of the post-offer paid-up Equity Share Capital of our Company.

#### Any issuance of Equity Shares in the last one year for consideration other than cash.

Our Company has not issued any Equity Shares in the last one year from the date of this Draft Red Herring Prospectus, for consideration other than cash. For details, see "Capital Structure" on page 81.

#### Any split/consolidation of Equity Shares in the last one year.

Our Company has not undertaken any split/consolidation of its Equity Shares in the last one year from the date of this Draft Red Herring Prospectus.

#### Exemption from complying with any provisions of securities laws, if any,

Nil

#### SECTION II: RISK FACTORS

An investment in the Equity Shares involves a high degree of risk. You should carefully consider risks described below as well as other information as may be disclosed in this Draft Red Herring Prospectus before making an investment in the Equity Shares. Risks described in this section are those that we consider to be the most significant to our business, results of operations and financial condition as of the date of this Draft Red Herring Prospectus.

In addition, the risks set out in this section may not be exhaustive and additional risks and uncertainties not presently known to us, or which we currently deem to be immaterial, may arise or may become material in the future. If any or a combination of the following risks or other risks that are not currently known or are now deemed immaterial actually occur, our business, prospects, results of operations, cash flows and financial condition could suffer, the trading price of the Equity Shares could decline and you may lose all or part of your investment. Unless specified in the relevant risk factor below, we are not in a position to quantify the financial implication of any of the risks mentioned below. Any potential investor in the Equity Shares should pay particular attention to the fact that we are subject to a regulatory environment in India which may differ significantly from that in other jurisdictions. In making an investment decision, prospective investors must rely on their own examinations of us and the terms of the Offer, including merits and risks involved. Prospective investors should consult their tax, financial and legal advisors about the particular consequences of investing in the Offer. For further details, see "Our Business" on page 186, "Management's Discussion and Analysis of Financial Condition and Results of Operations" on page 355, as well as the other financial and statistical information contained in this Draft Red Herring Prospectus.

To the extent the Covid-19 pandemic adversely affects our business and results of operations, it may also have the effect of heightening many of the other risks described in this section. In making an investment decision, prospective investors must rely on their own examination of us and the terms of the Offer including the merits and risks involved. You should consult your tax, financial and legal advisers about the particular consequences to you of an investment in our Equity Shares.

This Draft Red Herring Prospectus contains forward-looking statements that involve risks and uncertainties. Our actual results may differ materially from those anticipated in these forward-looking statements as a result of certain factors, including the considerations described below and elsewhere in this Draft Red Herring Prospectus. For details, see "Forward-Looking Statements" on page 20.

Unless stated otherwise, industry and market data used in this section has been obtained or derived from publicly available information as well as industry publications, other sources and the report titled "Industry Report on Premium and Luxury Watch Retail in India" dated January 3, 2022, prepared and issued by Technopak Advisors Private Limited (the "Technopak") (which is a paid report and was commissioned by us in connection with the Offer). Unless otherwise indicated, all financial, operational, industry and other related information derived from the Technopak Report and included herein with respect to any particular year refers to such information for the relevant calendar year.

Unless otherwise stated or the context otherwise requires, the financial information used in this section is derived from our Restated Consolidated Summary Statements included in this Draft Red Herring Prospectus on page 259.

#### Internal Risk Factors- Risks Related to Our Business

1. Pandemic like Covid-19 or any future pandemic or any widespread health or other emergency could adversely affect our business, results of operations, financial condition and cash flows.

Our business and operations could be adversely affected by epidemics, including the ongoing Covid-19 pandemic, that affects the markets and communities in which we, our stores, our suppliers and our customers are located.

Since its outbreak in December 2019, the Covid-19 has spread globally, though the vaccines developed have generally reduced infection rates and fatalities. The Covid-19 pandemic and any future pandemic or widespread public emergency could have, repercussions across regional and global economies and financial markets. The outbreak of Covid-19 in many countries and regions, including India, has significantly and adversely impacted economic activity and has contributed to significant volatility and negative pressure in financial markets. The outbreak of Covid-19 has caused a prolonged global economic crisis, recession or depression, despite monetary and fiscal interventions by governments and

central banks globally. We started to feel the impact of Covid-19, towards end of the last quarter of the Fiscal 2020. During the period of lockdown all stores and offices were completely shut down and no operations were permitted. Impact of the Covid-19 was most severe for our stores located in the malls i.e. stores located at Ludhiana, Chandigarh, New Delhi, Noida, Gurugram, Jaipur, Lucknow, Guwahati, Bhopal, Indore, Ahmedabad, Pune, Mumbai, Thane, Bengaluru, Chennai, Hyderabad, Nagpur and Kolkata due to closure of malls.

Supply of our traded products mainly luxury watches was significantly impacted in the period April – September 2020 owing to the global lockdown and the drastic cut back in the production in most watch factories in Switzerland and worldwide. All our products are carried by air transport from abroad to India. During the year 2020, Covid-19 lockdown, we experienced delays due to transport bottlenecks.

From March 2021 onwards, due to a "second wave" of increases in the number of daily Covid-19 cases, several state governments in India re-imposed lockdowns, curfews and other restrictions to curb the spread of the virus. This "second wave" and its associated lockdowns have affected us in terms of reducing our sales, revenues and store expansion plans, as well as disrupting our supply chains. We have monitored and are monitoring the situation closely and are operating our activities with the required workforce as permitted by governmental authorities. As a result of the detection of new mutated strains and subsequent waves of Covid-19 infections in several states in India as well as throughout various parts of the world, it is anticipated that we may be subject to further reinstatements of lockdown protocols or other restrictions, which may adversely affect our business and operations.

Some of the stores, except for the stores situated in malls, started operations in the month of May 2020 with restricted operations. The lock down has since been extended periodically in varying degrees by state governments and local administrations. The lockdown was lifted in various regions, regulated with limited and progressive relaxations being granted for movement of goods and people in other places and calibrated re-opening of businesses and offices. Similarly, we resumed our business activities on a gradual basis in line with the prevailing guidelines issued by the governmental authorities at that time.

There remains significant uncertainty regarding the duration and long-term impact of the Covid-19 pandemic, as well as possible future responses by the Government of India, which makes it difficult for us to predict with certainty the impact that the Covid-19 pandemic will have on our business, results of operations, financial condition and cash flows in the future.

However, the Covid-19 pandemic has affected and may continue to affect our business, financial condition, results of operations and cash flows in a number of ways such as:

- government measures related to the Covid-19 pandemic including night curfews to limit their time outside of their homes, thereby affecting customer demand for our products, resulting in a significant decrease in the number of customers that visit our physical stores to purchase our products, as well as a reduction in revenue from operations; our revenue from operations decreased from ₹ 45,784.91 lakhs for the Financial Year 2020 to ₹ 38,657.07 lakhs for the Financial Year 2021;
- our stores, were not operating during the lockdowns, or were operating under the applicable restrictions, which included modifying our operations and adjusting our services;

Our Company has made detailed assessment of its liquidity position and the recoverability of carrying value of its assets comprising property, plant and equipment, intangible assets, right of use assets, investments, inventory and trade receivables. Based on current indicators of future economic conditions, the Company expects to recover the carrying amount of these assets. The auditor reports on our consolidated financial statements for the six months period ended September 30, 2021 and year ended March 31, 2021 and March 31, 2020 included emphasis of matter relating potential impact of Covid-19 pandemic on the operations and financial statements of our Company. For details of the same please refer to 'Risk Factor- Our Statutory Auditor has included certain qualification and emphasis of matters in Restated Consolidated Summary Statements." on page 45.

Further, as much as Covid-19 adversely affects our business and results of operations, it may also have the effect of exacerbating many other risks described in this "Risk Factors" section. See also

"Management's Discussions and Analysis of Financial Condition and Results of Operations – The impact of Covid-19 on our results of operations and financial condition" on page 355.

# 2. We do not have definitive agreements for supply of products or fixed terms of trade with majority of our suppliers. Failure to successfully leverage our supplier relationships and network could adversely affect us.

We are able to offer our customers a wide variety of premium and luxury watches due to our strong relationships with watch brands, from whom we procure the watches. Our business growth depends on our ability to attract and retain our suppliers. Further, we are dependent on a wide catchment of watch brands for our operations. Purchases from our top five suppliers constituted 66.58.%, 63.35%, 68.00%, 72.35% of our revenue from operations in the six months period ended September 30, 2021, Fiscals 2021, 2020 and 2019 respectively. In absence of definitive agreements terms of trade are decided on purchase order basis. Many of our suppliers work with us on a non-exclusive basis and may engage with other retailers that compete with us. As is standard in the watch industry, we have not entered into definitive agreements with our suppliers, our suppliers may terminate their relationships with us at a short notice due to various reasons including insufficient capacity due to existing orders by other retailers or internal brand strategies to reorganise their retail network. Therefore, we may face delays and added costs as a result of the time and management effort might be required to get enough supply of the products and build relationships with other leading premium and luxury watch brands.

Since, brand owners control distribution through strict, selective distribution arrangements, which are limited by geography, point of sales are typically granted on a store-by-store basis and contain a wide range of requirements on how their products are to be displayed, how they can be sold. Owners of luxury watch brands closely monitor and actively manage such requirements, including product presentation and customer experience. In addition, the owners of luxury watch brands take proactive measures to preserve the exclusivity and rarity value of luxury watches and seek to avoid excess stock in the market. For additional information regarding, our suppliers please refer to "*Our Business*" on page 186. Any failure, by us to meet the specific requirements prescribed by the owners of luxury watch brands, despite communication from brands to correct such failure may lead to a termination of our supply arrangements with such brands on a short notice.

Also, the success of our operations and our supplier relationships depends significantly on satisfactory performance by our suppliers and their fulfilment of their obligations. If any of our suppliers fails for any reason to deliver the products or provide necessary post sale services in a timely manner or at all, it may affect our ability to manage our inventory levels, which in turn, may result in unavailability of products thereby adversely affecting our customer shopping experience and our reputation.

Our business is dependent on our ability to source products from our suppliers. We compete with other watch stores and retailers for access to suppliers that provide it with the necessary quality and quantity of merchandise to operate our business, and our operations depends on our ability to maintain good relationships with our suppliers. Any deterioration in our relationship with our suppliers and the level of support we receive from our suppliers may impact our business operations. Our reputation and brand image may be impaired if we or our brands fail to maintain high ethical, social or we or our suppliers become subject to other negative events or adverse publicity. Any of these events could have a material adverse effect on our business, financial condition and results of operations. Any deterioration in our relationship with any one or more suppliers could impair our ability to source products from our suppliers or to negotiate competitive business terms, which would adversely affect our business and financials. Consequently, the relationship with owners of luxury watch brands is crucial to our success. The luxury brand owners may decide to terminate supply to us for various reasons. If we lose any significant supplier or owner of such brands to fail to supply us their watches in desired models or quantities, our business, financial condition and results of operations will be materially adversely affected.

Also, in case our relationship with particular brand supplier is effected and we are unable procure such brands, it may impact us as brand conscious/loyal customers may not be able to get the relevant product from us.

While we intend to continue to enter into new supplier relationships, we may not be able to identify or conclude appropriate or viable arrangements in a timely manner or at all. Further, there can be no assurance that our relationships with new suppliers in the future will necessarily contribute to a better

experience for our customers or to our profitability. If we fail to successfully leverage our existing and new relationships with suppliers, our business and financial performance could be adversely affected.

3. Our business partly depends on the continued success and reputation of our third-party brands globally, and any negative impact on these brands, or a failure by us or owners of these brands to protect them, as well as other intellectual property rights and proprietary information, may adversely affect our business, results of operations, financial condition and cash flows.

Our success is directly related to the success of the watch brands we are selling, including their reputation, financial condition, marketing strategies, product development as well as overall quality and success of their operations amongst competitors. We have no control over the management or operations of such brands. As a result, a variety of factors, affecting these brands that are beyond our control, could have a material adverse effect on our business. These factors include negative publicity with respect to these brands and loss of reputation due to quality complaints globally, initiation of legal proceedings, operational failures and regulatory investigations, which adversely impact these brands.

Further, we may be expected to protect their intellectual property rights and other proprietary information while dealing with their products. However, our efforts to protect this intellectual property and other proprietary information may prove to be inadequate and, as a result, the value of these brands as well as our own brands could be harmed. For instance, we may not be able to detect or prevent these brands from trademark or other infringements, and it is possible that other proprietary information, such as proposed pricing or product launch information, could be leaked by our employees, suppliers, and other third-parties. If any of these were to occur and the brand image of these third-party offerings were harmed as a result, our competitive position in the luxury watch retail industry in India and our ability to grow our business could be negatively impacted, which would adversely affect our business, results of operations and financial condition. In addition, owners of these watch brands could deem any unauthorized use by us of their respective brands, their intellectual property rights or any action adversely affecting goodwill of their business, whether intentional or not, to be a breach of the terms of our agreement/understanding and seek to terminate our relationship, which would have a material adverse effect on our business, results of operations and financial condition.

Any damage to these third-party brands, whether attributable to us or otherwise, could adversely impact the trust placed in the particular brand and our reputation and cause existing customers, suppliers to withdraw their business and reconsider doing business with us. Further, negative publicity may result in increased regulation and legislative scrutiny of industry practices as well as increased litigation, which may further increase our costs of doing business and adversely affect our profitability.

4. We are dependent on watch brands for the manufacturing of all the products we sell. Any disruptions at such third-party manufacturing facilities, or failure of such third-parties to adhere to the relevant quality standards may have a negative effect on our reputation, business and financial condition.

We are dependent on our suppliers for the procurement of all our products. Any unscheduled, unplanned or prolonged disruption of operations at our supplier's manufacturing facilities, including on account of technical failure of equipment, performance below expected levels of output or efficiency, obsolescence, non-availability of adequate labour or disagreements with workforce, lock-outs, earthquakes and other natural disasters, industrial accidents, any significant social, political or economic disturbances or infectious disease outbreaks, could affect our suppliers' ability to meet our requirements, and could consequently affect our operations. We are also exposed to the risk of our suppliers failing to adhere to the industry standards which in turn could adversely affect our sales and revenues.

Any delay or failure on the part of our suppliers to deliver the products in a timely manner or any litigation involving these suppliers may cause a material adverse effect on our business, profitability and reputation.

We may also be unable to replace these suppliers at short notice, or at all. Also, see "We do not have definitive agreements for supply of products or fixed terms of trade with majority of our suppliers. Failure to successfully leverage our supplier relationships and network could adversely affect us." on page 34.

5. Our inability to identify customer demand accurately and maintain an optimal level of inventory in our stores may impact our operations adversely.

The success of our business depends upon our ability to anticipate and forecast customer demand and trends. Our inability in our forecast could result in either surplus stock, which we may not be able to sell in a timely manner, or at all, or under stocking, which could affect our ability to meet customer demand. An optimal level of inventory is important to our business as it allows us to respond to customer demand effectively and to maintain a full range of products at our stores.

As a retail business, our operations are dependent on our ability to manage our inventory effectively. Our success depends on our ability to predict and respond to changing consumer tastes and to translate market trends into saleable offerings. We may not be able to continue to market products that are attractive to customers and it may not successfully meet consumer demands in the future. We may not be able to obtain the products that we order from our suppliers in a timely manner, or at all. In case we are unable to source inventory that responds to consumer demand, the volume of obsolete and slow-moving inventory may increase. In case, we fail to sell the inventory we purchase, we may be required to write down our inventory. Conversely, if consumer demand is higher than expected, insufficient inventory levels could result in unfilled customer orders, loss of revenue and an unfavourable impact on customer relationships.

Details of our inventory and holding period in last three Financial Years and six months period ended September 30, 2021 is as follows:

Particular	March 31, 2019 (₹ in lakhs)	Holdi ng Levels (Days	March 31, 2020 (₹ in lakhs)	Holding Levels (Days)	March 31, 2021 (₹ in lakhs)	Holding Levels (Days)	Septembe r 30, 2021 (₹ in lakhs)	Holdi ng Levels (Days
Current asset	t							
Inventories	20,556.94	169	21,859.01	174	19,777.12	187	21,151.81	173

Inventory based on historical data, regardless of any historical patterns or the quality of the underlying data, are inherently uncertain, and unforeseen changes in consumer tastes or external events could result in material inaccuracy of our forecast and predictions. Volatility and uncertainty related to macroeconomic factors make it more difficult for the us to forecast customer demand. Any failure on our part to properly anticipate consumer demand and properly manage inventory could have a material adverse effect on our business and operations.

We estimate our monthly sales for every Financial Year prior to the beginning of the year including the estimated growth rate of every store, festive periods and other factors. Further this is reviewed at the end of every quarter during the fiscal year. Monthly inventory is monitored based on actual sales and other relevant factors. We typically introduce new styles coinciding with the launch program of the respective brands. Since we need to maintain stock inventory for a wide range of products in different categories, we keep a core inventory in each of our stores while other models are based on the specific trends and forecast of each store. Orders are placed every month for replenishment. If a particular style is not selling well in certain stores, we may undertake cross shipment of such styles to stores where it is selling faster. The slow-moving styles are monitored and additional incentives may be offered to minimise inventory build-up. Special promotions and incentives may be offered for sales of slow-moving products as required, from time to time. Although there are checks to avoid under-stocking and over-stocking, our estimates and forecasts may not always be accurate. If we over-stock inventory, our capital requirements will increase and we will incur additional financing costs. If we under-stock inventory, our ability to meet customer demand and our operating results may be adversely affected. Any material mismatch between our forecast and actual sales could lead to potential excess inventory or out-of-stock situations, either of which could have an adverse effect on our business, financial condition and results of operation. Stock of inventory may also be impacted by disruptions faced in the transportation of our products or adverse developments affecting our warehouses and the inventory stocked therein.

6. We have been subject to various litigation, regulatory and other proceedings and same are pending at various level of adjudication.

There are outstanding legal proceedings involving us, our Directors and our Promoter – KDDL Limited These proceedings are pending at different levels of adjudication before various judicial authorities, from which further liability may arise. The amounts involved in these proceedings have been summarized to the extent ascertainable and quantifiable. For further details, see "Outstanding Litigation and Material Developments" on page 395.

A summary of outstanding legal proceedings involving our Company and our Promoters is as follows:

### Litigation against our Company:

( ₹ in lakhs)

Nature of Litigation	Number of outstanding cases	Amount involved in such proceedings, to the extent quantifiable
Criminal	Nil	Nil
Material Civil	1	110.22
Action by statutory or regulatory authorities	Nil	Nil
Total	1	110.22

### Litigation filed by our Company:

( ₹ in lakhs)

Nature of Litigation	Number of outstanding cases	Amount involved in such proceedings, to the extent quantifiable
Criminal	2	45.67
Material Civil	1	23.84
Action by statutory or regulatory authorities	Nil	Nil
Total	3	69.51

#### Tax proceedings involving our Company:

( ₹ in lakhs)

Nature of Litigation	Number of outstanding cases	Amount involved in such proceedings, to the extent quantifiable
Direct Tax	7	328.18
Indirect Tax	6	3,390.01
Total	13	3,718.19

### Litigation against our Subsidiary:

(₹ in lakhs)

		( ,
Nature of Litigation	Number of outstanding cases	Amount involved in such
		proceedings, to the extent
		quantifiable
Criminal	Nil	Nil
Material Civil	Nil	Nil
Action by statutory or regulatory	Nil	Nil
authorities		
Total	Nil	Nil

### Litigation filed by our Subsidiary:

(₹ in lakhs)

Nature of Litigation	Number of outstanding cases	Amount involved in such proceedings, to the extent quantifiable
Criminal	Nil	Nil
Material Civil	Nil	Nil
Action by statutory or regulatory authorities	Nil	Nil
Total	Nil	Nil

#### Litigation involving Directors:

(₹ in lakhs)

Nature of Litigation	Number of outstanding cases	Amount involved in such proceedings, to the extent quantifiable
Criminal	Nil	Nil
Material Civil	1*	110.22
Action by statutory or regulatory authorities	Nil	Nil
Total	Nil	Nil

<sup>\*</sup> This litigation is filed by Matrix Distributor Private Limited against our Company and the Directors

#### Litigation involving Promoters

( ₹ in lakhs)

Nature of Litigation	Number of outstanding cases	Amount involved in such proceedings, to the extent quantifiable*
Criminal		Nil
Material Civil	2	190.13
Action by statutory or regulatory authorities	1	3.72
Total	3	193.85

<sup>\*</sup> To the extent quantifiable.

#### Tax proceedings involving our Promoters

( ₹ in lakhs)

Nature of Litigation	Number of outstanding cases	Amount involved in such proceedings, to the extent quantifiable*
Direct Tax	8	46.97
Indirect Tax	Nil	Nil
Total	8	46.97

<sup>\*</sup> To the extent quantifiable.

For further details of the outstanding legal proceedings, see "Outstanding Litigation and Material Developments" on page 395.

Our Promoter i.e. KDDL Limited, has been subject to proceeding by SEBI in the past, on account of the delayed disclosure of 24 days, required to be made under regulation 7(3) of the SEBI (Substantial Acquisition of Shares and Takeovers) Regulations, 1997 ("1997 Takeover Code") which was settled by SEBI vide its settlement order dated January 4, 2017, on remission of ₹ 2,31,750/- towards the settlement by KDDL Limited.

Also, SEBI, vide order dated April 15, 2014, initiated adjudication proceedings against Rajendra Kumar Saboo, a member of our Promoter Group and then director of KDDL Limited to inquire into and adjudge under Section 15A(b) of SEBI Act, the violation of the provisions of Regulation 3(3),3(4) and 3(5) of the 1997 Takeover Code, alleged to have been committed by the Rajendra Kumar Saboo in the matter of KDDL Limited during the year 2010. As per the notice issued by SEBI, it was averred that the shareholding of Rajendra Kumar Saboo, increased from 9.98% to 17.52% (increase by 7.54%) in KDDL Limited during the period April 2010 to June 2010 and that Rajendra Kumar Saboo failed to submit a report under regulation 3(4) of the 1997 Takeover Code. SEBI vide its order dated allowed the consent application of Rajendra Kumar Saboo on remission of ₹8,96,750 by him.

It is possible that such proceedings may be initiated in the future consequent to any lapse by the company, any adverse decision in such proceedings may affect our Company.

We cannot assure you that any of these proceedings will be decided in favour of our Company, Directors or Promoter – KDDL Limited, or that no further liability will arise out of these proceedings. Such proceedings could, however, divert management time and attention, and consume financial resources in

their defence or prosecution. Further, an adverse outcome in any of these proceedings may affect our reputation, standing and future business, and could have an adverse effect on our business, prospects, financial condition and results of operations.

#### 7. Our business and its sales are significantly concentrated among certain stores.

Our sales for the six months period ended September 30, 2021 are concentrated in certain Tier I cities in India in a relatively small number of stores. Our top three stores are located at Delhi and Bengaluru. Stores at Chanakyapuri, Select City Walk in Delhi and UB City Bengaluru stores contributed to 13.56%, 13.37% and 6.78% of our revenues from operations. If sales in these stores are affected, or if any of these locations are affected it may impact our results of operations.

#### 8. Inability to protect our intellectual property rights may adversely affect our business.

Presently, we do not own the "ETHOS" and "SUMMIT" brands / trademarks as the same are owned by KDDL Limited. Our Company and KDDL Limited have entered into an agreement for sale dated January 1, 2022, for the transfer and assignment of the aforesaid brand names, trademarks, trade names logos and all related rights in our name for an amount of ₹ 3,900.00 lakhs. Out of ₹ 3,900.00 lakhs, one third of the payment is required to be paid by our Company on or before March 31, 2022, one third of the payment will be made by our Company to KDDL Limited, when trademark "Ethos" is transferred and registered in our favour and remaining amount is to be paid when trade mark "Summit" is transferred and registered in our favour. Our Company and KDDL Limited have obtained the necessary approvals for the proposed transaction in their extraordinary general meetings held on January 18, 2022. In case of any delay in transferring the same in our Company's name, we may not be able to prevent infringement of the said trademarks and a passing off action may not provide sufficient protection until such time that this registration is transferred and registered in our name. We believe that there may be other companies or suppliers which operate in the unorganized segment using our tradename or brand names. Although there have not been such incidents in the past, any such activities may harm the reputation of our brand and sales of our products, which could in turn adversely affect our financial performance. We rely on protections available under Indian law, which may not be adequate to prevent unauthorized use of our intellectual property by third parties. Notwithstanding the precautions we take to protect our intellectual property rights, it is possible that third parties may copy or otherwise infringe on our rights, which may have an adverse effect on our business, results of operations, cash flows and financial condition.

Further, while we take care to ensure that we comply with the intellectual property rights of others, we cannot determine with certainty whether we are infringing any existing third-party intellectual property rights. Any claims of intellectual property infringement from third parties, regardless of merit or resolution of such claims, could force us to incur significant costs in responding to, defending and resolving such claims, and may divert the efforts and attention of our management and technical personnel away from our business. The risk of being subject to intellectual property infringement claims will increase as we continue to expand our operations and product offerings. As a result of such infringement claims, we could be required to pay third party infringement claims, alter our technologies, obtain licenses or cease some portions of our operations. The occurrence of any of the foregoing could result in unexpected expenses. In addition, if we are required to alter our technologies or cease production of affected items, our revenue could be adversely affected.

# 9. If we are unable to effectively manage or expand our retail network and operations or pursue our growth strategy, our stores may not achieve our expected level of profitability which may adversely affect our business prospects, financial condition and results of operations.

We sell a significant part of our products through our network of stores. As a part of our growth strategy, we plan to further expand our store network in India. For further information, see "Objects of the Offer" on page 103.

Expansion into new geographic regions, including different states in India, subjects us to various challenges, including those relating to our lack of familiarity with the culture, legal regulations and economic conditions of these new regions, language barriers, difficulties in staffing and managing such operations, and the lack of brand recognition and reputation in such regions. The risks involved in entering new geographic markets and expanding operations, may be higher than expected, and we may face competition in such markets. By expanding into new geographical regions, we could be subject to

additional risks associated with establishing and conducting operations, including: our ability to position our new stores to successfully establish a foothold in new markets and to execute our business strategy in new markets; the demand of our products in such new markets; our ability to get suitable properties at commercially viable prices; our ability to successfully integrate the new stores with our existing operations and achieve related synergies; our ability to introduce an optimal mix of merchandise which successfully meets local customer preferences at attractive prices; our ability to negotiate and obtain favourable terms from our suppliers; the effectiveness of our marketing campaigns; our ability to hire, train and retain skilled personnel; the competition that we face from incumbent and new retailers in the region; and exposure to expropriation or other government actions; political, economic and social instability. We will also be required to obtain certain approvals to carry on business in new locations and there can be no assurance that we will be successful in obtaining such approvals. For details of material approvals required to carry on business, see "Government and Other Approvals" on page 401. Further, we expect our expansion plans to place significant demand on our managerial, operational and financial resources, and our expanded operations will require further training and management of our employees and the induction and training of new employees. In addition, as we enter new markets, we face competition from both organised and unorganised luxury watch retailers.

We have closed and/or relocated 13 stores due to commercial considerations in the last three fiscals. If any of our stores do not achieve our expected level of profitability within our expected timeframe, or at all, our expansion plans and our results of operations, financial condition and profitability may be materially and adversely affected and we may decide to close some of these stores. An inability to effectively manage our expanded operations or pursue our growth strategy may lead to operational and financial inefficiencies, which could have a material adverse effect on our business prospects, financial condition and results of operations.

Closure of any store may cause loss to us in respect of the cost incurred in setting up of store, incurring additional cost for transport of the inventory to another store, loss due to misappropriation in such transportation and setting of stores at other places.

## 10. The growth of online retailers may create pricing pressures, increase competition, and adversely affect our business, results of operations and financial condition.

We carry out sales through our stores and have been strengthening our alternate channels including website. The introduction and growth of e-tailing has made online shopping a material part of our business and growth strategy, and we believe the increasing presence of e-tailers and e-commerce platforms in India will have a significant impact on our business going forward. For instance, e-tailers that exclusively have only an online presence and no physical presence, may be able to price their products lower by leveraging on their asset light model, while introducing newer products and maintaining quality control. Further, the presence of e-commerce platforms has increased competition with other retail brands. If e-tailing continues to increase, it is possible that footfalls in our stores could decrease, especially in light of the Covid-19 pandemic and continuing lockdown and curfew orders in various regions in India, unless we are able to adapt our business model to account for this change in consumer preference.

It is also possible that the negotiating leverage of e-commerce platforms with respect to our contracts with them could increase as their businesses grow, which means we may have to pay higher fees for their services or may have difficulty extending or renewing our agreements with them on commercially acceptable terms, or at all, in the future, especially if we fail to sufficiently develop and strengthen our own channels of online shopping or find alternative means to serve the increasing number of customers who prefer shopping on alternate channels such as mobile applications.

### 11. Any security breach or any failure in our IT system or IT system of our suppliers, failure to detect fraud on our part, may affect our operation and increase our operational costs, and cause losses.

Our suppliers are located internationally and our stores are located in different parts of India, due to which we rely heavily on information technology networks and systems, emails etc., to manage our supplies, sales, inventory management, distribution, invoicing etc. Our IT systems are critical to our ability to manage our retail operations, warehouses, supply chain management and e-commerce sales to maximize efficiencies and optimize costs. Our main IT platforms include Navision – our ERP system to control inventory and replenishment, and other software applications which are designed to provide

capabilities to address customer centric activities in the areas of customer relationship management, promotion management, inventory management, sales execution and warehouse management.

We use IT system to record, process and summarise financial information and to comply with regulatory, legal and tax requirements. Our IT systems and our supplier's IT systems are vulnerable to security breaches, including unauthorised access, computer viruses or other malicious code and other cyberattacks that could have a security impact. We and our suppliers may not be able to anticipate such security breaches, cyber-attacks which may lead to theft or manipulation of confidential and proprietary information or loss of access to, or destruction of, data on our IT systems. As a large retailer, we are subject to attacks on our IT systems. Our operations are also subject to additional risks and uncertainties associated with the internet, including changes in required technology interfaces, website downtime and other technical failures, security breaches and consumer privacy concerns. We may be subject to related litigation and financial losses that are either not insured against or not fully covered through our insurance policies. We may also be subject to regulatory actions, particularly as a result of the increasing regulatory focus on promoting the protection of customer/client information and the integrity of information technology systems. We have been subject to 1 (one) cyber fraud in the year 2020. For details of the cyber fraud against us please refer to 'Litigation by our Company-Outstanding criminal proceedings' page 396. etc. We may be required to invest heavily to protect ourselves against such vulnerabilities, and result in significant losses, reputational harm and competitive disadvantage. While we are taking steps to update our IT system, we cannot guarantee that such frauds will not happen in future.

Further, if we do not allocate and effectively manage the resources necessary to build and sustain the proper IT infrastructure, we could be subject to transaction errors, processing inefficiencies, customer service disruptions and, in some instances, loss of customers. Challenges relating to the building of new IT structures can also subject us to certain errors, inefficiencies, disruptions and, in some instances, loss of customers. Our IT systems may also be vulnerable to a variety of interruptions due to events beyond our control, including, but not limited to, natural disasters, terrorist attacks, telecommunications failures, computer viruses, hackers and other security issues. Although we have security initiatives and disaster recovery plans in place to mitigate its risk to these vulnerabilities, such measures may not have been effectively implemented or may not be adequate to ensure that its operations are not disrupted.

We may also be subjected to domestic and international laws relating to the collection, use, retention, security, disclosure and/or transfer of personally identifiable information ("PI") and sensitive personal data or information ("SPDI") with respect to our users and employees. For example, as part of our operations, we are required to comply with the Information Technology Act, 2000, the Information Technology (Reasonable Security Practices & Procedure and Sensitive Personal Data or Information), Rules 2011 and other ancillary rules, which provide for civil and criminal liability including paying compensation by way of damages (which may not be subject to any specific limits) to the affected persons, penalties and imprisonment for various cyber related offences, including fines and damages for unauthorised disclosure or transfer of confidential information and failure to protect sensitive personal data or information.

### 12. Our inability to maintain a consistently high-quality experience for our customers across our sales channels could adversely affect our business and results of operations.

In addition to our in-store experience, we also interact with customers across numerous sales channels, including through our website, and social media channels including instagram, facebook, linkedin and youtube. Our customers also use computers, tablets, mobile phones and other devices to compare products and prices, determine product availability and, with respect to some of our products, complete purchases online. We need to compete by offering a consistent, convenient and high-quality shopping experience for our customers across our sales channels, including by investing in, providing and maintaining consistent high-quality customer service through well-trained and skilled personnel as well as digital tools that have the right features and are reliable and easy to use. Our failure to deliver a consistently high-quality shopping experience through our personnel or otherwise develop or improve successful customer-facing technology in a timely manner to maintain a consistent high-quality experience for our customers, our ability to compete could be adversely affected, which could have a material adverse effect on our business, financial condition and results of operations.

Unlike our competitors or online sellers, we may not be able to offer different schemes, incentives or discounts to our customers due to our arrangement with suppliers, absence of such incentive, discounts or schemes may affect our sales.

## 13. Our credit rating has been downgraded in the past. Any future down grading in the credit rating can make it difficult for us to raise finance for our requirements.

Crisil Ratings Limited ("Crisil") vide its credit rating rational dated December 28, 2016, downgraded the credit rating of our Company's for bank loans to 'CRISIL BBB-/FA-/Stable/CRISIL A3', from 'CRISIL BBB/Stable/CRISIL A3+,' and downgraded short term ratings to CRISIL A3 from CRISIL A3+' rating of on account of constrained risk profile due to the adverse impact of government regulations, resulting in lower operating efficiency, weaker cash accrual, and average debt protection metrics. The operating margin has been weaker in first half of the year 2017, due to adverse tax regulations, demonetisation etc. To mitigate the regulatory impact and the resultant price competition, our Company offered steeper discounts which lead to erosion of the earnings before interest, tax, depreciation, and amortisation margin. Cash accrual, return on capital, debt protection matrix and interest coverage ratio etc. were adversely affected.

The abovementioned ratings were thereafter withdrawn by Crisil, during the year 2018, vide letter dated December 13, 2018. Crisil reaffirmed and withdrew the ratings for banking facilities on our Company's request and fixed deposit ratings were kept on notice of withdrawal for a period of three years.

We cannot assure you that such downgrades will not occur in the future. Any such downgrade in the future may impact our capacity to raise funds.

### 14. We have incurred losses in Fiscal 2020. In the event we incur net loss in the future, our business and financial condition may be adversely affected.

We reported restated loss for the year amounting to ₹ 133.40 lakhs in Fiscal 2020 as per our Restated Consolidated Summary Statements. Our losses in Fiscal 2020 were primarily on account of outbreak of Covid-19 pandemic in different countries during the last quarter of Fiscal 2020, which affected our logistics along with our ability to deliver to our customers and realize revenue. Our operating costs and other expenses may be greater than we anticipate, and our investments to make our business and our operations more efficient may not be successful. Increases in our costs, expenses and investments may reduce our margins and materially adversely affect our business, financial condition and results of operations. Our failure to generate profits may adversely affect the market price of our Equity Shares, restrict our ability to pay dividends and impair our ability to raise capital and expand our business.

# 15. The premises of all our stores and warehouses are leased. If we fail to renew these leases on competitive terms or if we are unable to manage our lease rental costs, our results of operations would be materially and adversely affected.

As our stores are operated on properties that are either leased or obtained on a leave and license basis, we are exposed to the market conditions of the retail rental market. Further, our registered office, corporate office and warehouses are also on lease and leave-and-license basis. We generally enter into lease agreements with initial terms of 11 month to 9 years, and certain of these agreements have lock-in periods preventing our Company and/or the lessors from terminating the agreement within a stipulated period, without forfeiting the security deposit provided. While we have renewal options for certain of our leases, we typically need to renegotiate the terms of renewal with the lessor, who may insist on a significant modification to the terms and conditions of the lease agreement.

The rent under our current store lease agreements is generally payable in one of three ways: (i) monthly fixed rent; or (ii) revenue share or (iii) minimum guarantee or revenue share whichever is higher. We may be also required to share maintenance charges or other charges in terms of the lease or license agreements. In addition to increases in rent resulting from fluctuations in annual sales revenue, certain of our lease agreements include provisions specifying fixed increases in rental payments over the respective terms of the lease agreements. While these provisions have been negotiated and are specified in the lease agreement, they will increase our costs of operation and therefore may materially and adversely affect our results of operation if we are not able to consistently increase sales per store for the subsequent years. Our cash outflow on account of the lease is as follows:

( ₹ In lakhs)

Particular	Six months period ended at September 30, 2021	Fiscal 2021	Fiscal 2020	Fiscal 2019
Payment of principal portion of lease liabilities	(205.24)	(474.52)	(2,094.82)	(1,359.85)
Interest paid on lease liabilities	(496.08)	(1,056.90)	(1,072.25)	(846.56)

If we are unable to renew leases for our store sites on acceptable terms or at all, we will have to close or relocate the other locations, which would eliminate the sales that those stores would have contributed to our revenues during the period of closure, and could subject us to construction, renovation and other costs and risks.

As part of our store roll out process, we enter into letters of intent or term sheets and submit deposits to the relevant owners of the properties where a new store will be located once we have identified a site to develop. The letters of intent or term sheets are typically followed by a definitive lease agreement in the form of a lease deed or leave and license agreement being entered into between the parties within a specified time period or they terminate unless extended. We may be delayed or be unable to enter a definitive lease agreement with respect to a specific site for various reasons, some of which are beyond our control, which may result in us not being able to recover deposits placed with relevant owners. Further, in the event such letters of intent lapse or are terminated, we may have to identify alternate store locations for which we expend significant time and resources. In addition, lease agreements are required to be duly registered and adequately stamped under Indian law and if one of our lease agreements is not duly registered and adequately stamped, we may face challenges in enforcing them and they may be inadmissible as evidence in a court in India subject to penalties along with the requisite stamp duty prescribed under applicable Indian law being paid.

# 16. We depend on the services of our key personnel to manage our business, and the departure of such personnel, or the failure to recruit and retain additional qualified personnel, could adversely affect our business.

We are dependent on a number of key personnel, including our Promoters and our senior management, and the loss of or our inability to attract or retain such persons could adversely affect our business, results of operations and financial condition. We are dependent on Managing Director Yashovardhan Saboo, who has a vast experience in luxury retail business, our CEO – Pranav Shankar Saboo who has built strong brand relationships and architectured the digital business platform, our Directors, senior management and other KMPs for setting our strategic business direction and managing our business. Our ability to meet continued success and future business challenges depends on our ability to attract, recruit and retain experienced, talented and skilled professionals. Customer experience is an essential element in the success of our business i.e. luxury watches where lot of our customers prefer face to face interaction and have established personal relationships with our sales team. Competition for suitable individuals or changes in labour laws could require us to incur higher labour costs. Our inability to recruit or train a sufficient number of experienced personnel or our inability to manage the attrition levels in different employee categories may have an adverse effect on our Company's financial results and business prospects.

Our success also depends on our ability to attract, motivate and retain skilled IT, marketing, and other personnel, as well as other staff who are able to provide good services to our customers. Our multichannel approach to service our customer and our emphasis on relationship-building with our customers and delivering a consistent high-quality customer experience, our employees must have technical and commercial expertise and the ability to build relationships. Competition for key personnel in the retail industry is intense, and our future success will also depend on our ability to attract and retain talented and knowledgeable personnel, particularly personnel with experience in the luxury watch business.

We cannot assure you that our Company would be able to retain our key employees and loss of such employees could cause disruption in our operations and may result in significant costs being incurred in attracting and training personnel with the requisite level of knowledge and skill, which could have a material adverse effect on our business, financial condition and results of operations.

#### 17. Our business is susceptible to shortage of the products due to pilferage, damages and theft.

Our business and the industry we operate in are vulnerable to shortage of products. While we have implemented measures to avoid such stock shortage at our stores, these measures may not be entirely effective against shortages at our stores and warehouses. Shortage may occur through a combination of pilferage by employee, damage and obsolescence. The retail industry also typically encounters some inventory loss on account of employee theft, shoplifting, supplier fraud, credit card fraud and general administrative error. Our business operations also involve a majority of cash transactions. Although we have not experienced any significant incidents in the past, we remain susceptible to such losses.

An increase in product shortage at our existing and future stores or our warehouses may force us to install additional security and surveillance equipment, which will increase our operational costs and may have an adverse impact on our profitability. Further, although we have cash management procedures and controls in place, there are inherent risks in cash management including, theft and robbery, employee fraud and the risks involved in transferring cash from our stores to banks. Finally, there have been few instances of employee dishonesty in the past and we cannot assure you that we will be able to completely prevent such incidents in the future.

Additionally, in case of losses due to theft, fire, breakage or damage caused by other casualties, there can be no assurance that we will be able to recover from our insurer the full amount of any such loss in a timely manner, or at all. In addition, if we file claims under an insurance policy it could lead to increases in the insurance premiums payable by us or the termination of coverage under the relevant policy.

#### 18. We may experience theft of products or misappropriation of funds from our stores.

We are exposed to risk of theft of products and mis-appropriation of funds from our stores which may increase our costs. Products may also be misappropriated during transportation. If a hold-up, burglary or other theft incident takes a violent turn, we may also suffer reputational damage and our customers may become less inclined to visit our stores, which could have an adverse effect on our business and prospects. In addition, we may from time to time experience misappropriation of funds from our stores or at other levels of our business, including by our employees. Although we have controls in place with respect to prevention/detection of any theft or misappropriation, however there can be no assurance that we will not experience any theft, fraud or misappropriation in future. Any of these risks could have a material adverse effect on our business, financial condition and results of operations. There has past instance of theft by the employee in our Company. For details regarding cyber fraud against our Company and theft of watches by the employee, please refer to 'Criminal Litigation by our Company' under 'Outstanding Litigation and Material Developments' on page 396.

#### 19. We face foreign exchange risks that could adversely affect our results of operations and cash flows.

We have foreign currency payables for supply of the products, and are therefore, exposed to foreign exchange risk between the Indian Rupee and CHF (Swiss Franc) and other foreign currencies. Any significant fluctuation in the value of the Indian Rupee against such currencies, may adversely affect our results of operations. Any appreciation of foreign currencies against the Indian Rupee may result in reduction of our margins and consequently have an adverse effect on business and result of operations.

Our outstanding payables in foreign currency, are as follows:

Currency	Value in Foreign Currency lakhs (A)	Exchange Rate (B)	( ₹ in lakhs) (A*B)
CHF	21.28	79.43	1,690.36
EUR	2.47	85.87	212.34
GBP	0.14	99.91	14.24
SGD	3.56	54.62	194.39
USD	3.01	74.19	223.31
	Total		2,334.64

We have not entered into any hedging arrangements for our foreign exchange transactions. Accordingly, we are affected by fluctuations in exchange rates among the CHF, Indian Rupee and other foreign

currencies. We have suffered losses on account of foreign exchange in the past. As for six months period ended September 30, 2021 and Financial Year ended March 31, 2021, March 31, 2021, March 31, 2020 and March 31, 2019 our foreign exchanges losses (net) due to foreign exchange fluctuation were ₹ 39.63 lakhs, ₹ 30.57 lakhs, ₹ 167.01 lakhs and ₹ 134.61 lakhs, respectively. We cannot assure you that we will not continue to suffer such losses in the future or any hedging measures we take will enable us to avoid the effect of any adverse fluctuations in the value of the Indian Rupee against the other foreign currencies.

# 20. Any variation in the utilisation of the Net Proceeds from the Fresh Issue as disclosed in this Draft Red Herring Prospectus shall be subject to certain compliance requirements, including prior shareholders' approval.

We propose to utilize the Net Proceeds to for repayment of existing debt, working capital requirement and meeting capital expenditure to open new stores and upgradation of enterprise resource planning software. For further details of the proposed objects of the Offer, please see the section entitled "Objects of the Offer" on page 103. We cannot currently determine with any certainty if we would require the Net Proceeds to meet any other expenditure or fund any exigencies arising out of competitive environment, business conditions, economic conditions or other factors beyond our control. In accordance with the Companies Act, 2013 and the SEBI ICDR Regulations, we cannot undertake any variation in the utilisation of the Net Proceeds from the Fresh Issue as disclosed in this Draft Red Herring Prospectus without obtaining the shareholders' approval through a special resolution. In the event of any such circumstances that require us to undertake variation in the disclosed utilisation of the Net Proceeds, we may not be able to obtain the approval from shareholders of our Company in a timely manner, or at all. Any delay or inability in obtaining such shareholders' approval may adversely affect our business or operations.

Further, our Promoters or person acting in concert if applicable, would be required to provide an exit opportunity to the shareholders who do not agree with our proposal to modify the objects of the Fresh Issue, at a price and manner as prescribed by the SEBI. Additionally, the requirement on Promoters or controlling shareholders to provide an exit opportunity to such dissenting shareholders may deter the Promoters or controlling shareholders from agreeing to the variation of the proposed utilisation of the Net Proceeds, even if such variation is in the interest of our Company.

Further, we cannot assure you that the Promoters or the controlling shareholders of our Company will have adequate resources at their disposal at all times to enable them to provide an exit opportunity. In light of these factors, we may not be able to undertake variation of objects of the Offer to use any unutilized proceeds of the Fresh Issue, if any, even if such variation is in the interest of our Company. This may restrict our Company's ability to respond to any change in our business or financial condition by re-deploying the unutilized portion of proceeds from Fresh Issue, if any, which may adversely affect our business and results of operations.

#### 21. Our Statutory Auditor has included certain emphasis of matters in audited financials of our Company.

Our Statutory Auditor has included emphasis of matters in audited financials of our Company for six months period ended September 2021, the Fiscal 2021, Fiscal 2020, in relation to assessments made by us on our operations and results, for the aforesaid financial periods on account of Covid-19. No modification has been made in respect of the same in Restated Consolidated Summary Statements. Our Company has made detailed assessment of its liquidity position and the recoverability of carrying value of its assets comprising property, plant and equipment, intangible assets, right of use assets, investments, inventory and trade receivables. Based on current indicators of future economic conditions, our Company expects to recover the carrying amount of these assets.

## 22. Certain of our Directors and Key Managerial Personnel are interested in our Company's performance in addition to their remuneration and reimbursement of expenses.

Certain of our Directors (including our Promoters) and Key Managerial Personnel are interested in our Company, in addition to the regular remuneration or benefits and reimbursement of expenses, to the extent of their shareholding or the shareholding of their relatives in our Company, to the extent of deposit placed by them under section 73 of Companies Act 2013 and unsecured loans granted to such employees. For further information, see "Our Promoters and Promoter Group – Interests of our Promoters" on page

251. There can be no assurance that our Promoters and our Key Managerial Personnel will exercise their rights as shareholders to the benefit and best interest of our Company. For further details, see "Capital Structure" on page 81.

### 23. Any increase in regulatory duties payments including the customs/import duties may affect our business.

Our business is import driven business. Any increase in import duties i.e. customs duties or any other charges in respect of the imported products or GST may impact pricing of the products and competitiveness of our products. Effective rate of import duties including GST on luxury watches is around 41%. Any further increase in the duties may affect our business.

Luxury watch business has been subject to higher tax rates. Any further increase in rates of these duties will make products uncompetitive against the unorganised sector which does not pay taxes on the imports. Any growth in unorganised may impact players like us which is acting in organised sector.

#### 24. Any delay in RoC filings may expose us to penalties from the regulators.

As a Company we are required to file various forms with RoC in under the provision of the Companies Act, 2013, including but not limited to form CHG-1 in respect of the security created by our Company for the financing facilities availed by it. There have been an instance in the past where such forms have been re-filed with delay. We cannot assure you that such delays will not occur in future. Any delay in filing necessary forms with RoC may expose our Company to fines and penalties from RoC.

#### 25. Our ability to raise foreign capital may be constrained by Indian law.

Foreign investments into Indian companies are regulated by the Government of India and the RBI. Under the consolidated foreign direct investment policy (effective from October 15, 2020) ("FDI Policy"), the Government of India has specific prescribed requirements and conditionalities with respect to the level of foreign investment permitted in certain business sectors both without prior regulatory approval (the "Automatic Route") and with prior regulatory approval (the "Approval Route").

Our Company is involved in multi brand retail sector which falls under the Approval Route, or where foreign investment is subject to sectoral conditionalities i.e foreign investment is allowed up to 51% with prior government approval. This may restrict our ability to raise capital in the future or in the ability of foreign investors to purchase Equity Shares of our Company.

Under foreign exchange regulations currently in force in India, transfer of shares between non-residents and resident are freely permitted (subject to certain exceptions), if they comply with the valuation and reporting requirements specified by the RBI. If a transfer of shares is not in compliance with such requirements and fall under any of the exceptions specified by the RBI, then the RBI's prior approval is required. Additionally, shareholders who seek to convert Rupee proceeds from a sale of shares in India into foreign currency and repatriate that foreign currency from India require a no-objection or a tax clearance certificate from the Indian income tax authorities.

We cannot assure you that any required approval from the RBI or any other governmental agency can be obtained on any particular terms, or at all. In terms of Press Note 3 of 2020, dated April 17, 2020, issued by the Department for Promotion of Industry and Internal Trade ("**DPIIT**"), the foreign direct investment policy has been recently amended to state that all investments under the foreign direct investment route by entities of a country which shares a land border with India or where the beneficial owner of an investment into India is situated in or is a citizen of any such country will require prior approval of the Government of India.

Further, in the event of transfer of ownership of any existing or future foreign direct investment in an entity in India, directly or indirectly, resulting in the beneficial ownership falling within the aforesaid restriction or purview, such subsequent change in the beneficial ownership will also require approval of the GoI. Furthermore, on April 22, 2020, the Ministry of Finance, GoI has also made similar amendment to the FEMA Non-debt Rules. While the term "beneficial owner" is defined under the Prevention of

Money-Laundering (Maintenance of Records) Rules, 2005 and the General Financial Rules, 2017, neither the foreign direct investment policy nor the FEMA Non-debt Rules provide a definition of the term "beneficial owner". The interpretation of "beneficial owner" and enforcement of this regulatory change involves certain uncertainties, which may have an adverse effect on our ability to raise foreign capital. Further, there is uncertainty regarding the timeline within which the said approval from the GoI may be obtained, if at all.

26. We are required to obtain, renew or maintain certain statutory and regulatory permits and approvals required to operate our business, and if we fail to do so in a timely manner or at all, or these requirements are made more stringent, we may be unable to fully or partially operate our business and our results of operations may be adversely affected.

Our operations are subject to government regulation concerning retail and we are required to obtain and maintain several statutory and regulatory permits and approvals under central, state and local government rules for operating our business generally, including tax registrations, shops and establishment registration and trade license. For further information on approvals relating to our business and operations, see "Government and other Approvals" on page 401. Some of these approvals are yet to be obtained, pending or are in the process of making an application for obtaining its renewal. For further information on pending approvals, see "Government and Other Approvals" on page 401. Further, while we have applied for some of these approvals, we cannot assure that such approvals will be issued or granted to us in a timely manner, or at all. If we do not receive such approvals or are not able to renew the approvals in a timely manner, our business and operations may be adversely affected.

The approvals required by us are subject to numerous conditions including *inter alia* minimum fire safety measures in the store premises, requirement of application for renewal at least a month prior to the expiry of existing licenses, maintenance of inspection books, installation of CCTV etc. for each store under the shops and establishment legislations of the relevant state. We cannot assure you that these would not be suspended or revoked in the event of accidental non-compliance or alleged non-compliance with any terms or conditions thereof, or pursuant to any regulatory action. If there is any failure by us, through a failure of our employees, Directors or Promoters, to comply with the applicable regulations or if the regulations governing our business are amended, we may incur increased costs, be subject to penalties, have our approvals and permits revoked or suffer a disruption in our operations, any of which could adversely affect our business.

Further we are also required to obtain product specific license in case of smart watches. In the past we have obtained approval of the same as when required for specific products. We cannot assure that in future we will obtain all the licenses in applicable time and same may lead to penal action against us by the regulators.

27. Our business is subject to seasonality. Lower revenues in the certain period of any Fiscal may adversely affect our business, financial condition, results of operations and prospects.

We are impacted by seasonal variations in sales volumes, which may cause our revenues to vary significantly between different quarters in a Fiscal. Typically, we see an increase in our business before Diwali and during festive season sales. Therefore, our results of operations and cash flows across quarters in a Fiscal may not be comparable and any such comparisons may not be meaningful or may not be indicative of our annual financial results or our results in any future quarters or periods.

#### 28. We have obtained moratorium on our financial facilities.

The Reserve Bank of India vide its circular dated March 27, 2020 permitted the lenders to allow a moratorium for three months of equated monthly instalments, falling due between March 01, 2020 and May 31, 2020 (later extended by an additional three months up to August 31, 2020) for various categories of loans. We have availed the permitted moratorium for some of our borrowings. Our Company has paid all its due equated monthly instalment within the extended moratorium period. Considering the present uncertainty due to Covid-19 and various variants, we cannot assure you that we will not require such moratorium or rescheduling of loans in future. In case we are unable to avail such moratorium or rescheduling of the loans on a reasonable terms, same may constrain our cash flows and impact our operations.

# 29. Our Company has secured loans which are repayable on demand and have other restrictive conditions. Any demand from lenders for repayment of such secured loans or any breach in any restrictive conditions may adversely affect our cash flows.

As of January 13, 2021, our Company has secured loans amounting to ₹ 2,745.85 lakhs (primarily cash credit facilities) and may in the future continue to avail secured borrowings (banks and financial institution), which may be recalled at any time, with or without the existence of an event of default, on short or no notice. Such recalls on borrowed amounts may be contingent upon happening of an event beyond our control and there can be no assurance that we will be able to persuade our lender to give us extensions or to refrain from exercising such recalls, which may adversely affect our results of operations and cash flows. For further details, see "Financial Indebtedness" on page 352. Also, we have obtained deposit from our members under Section 73 of the Companies Act, 2013 and unsecured loans, any default in payment of such deposits or loan may expose us to regulatory and financial risk.

Further, we are bound by the other restrictive covenants under the financing arrangements including requirement of permission for any change in alteration of capital, undertaking any new business, entering into borrowing arrangements with other lenders. This may limit our ability to pursue our business and limit our flexibility in planning for, or reacting to, changes in our business or industry

## 30. We operate in a competitive market and any increase in competition may adversely affect our business and financial condition.

Our Company faces competition from other luxury watch retailers both organised and unorganised, and potential entrants to the luxury watch retail industry that may adversely affect our competitive position and our profitability.

We expect competition could increase with new entrants coming into luxury watch retail industry, who may have more flexibility in responding to changing business and economic conditions, and existing players consolidating their positions. Some of our competitors may have access to significantly greater resources, including the ability to spend more on advertising and marketing and hence the ability to compete more effectively.

Some of our competitors may have greater financial resources or a more experienced management team than us. Like us, they may also benefit from greater economies of scale and operating efficiencies. Competitors may, whether through consolidation or growth, present more credible integrated or lower cost solutions than we do, which may have a negative effect on our sales. Further, our competitors may set up stores in the vicinity of our existing stores and may offer their products at lower prices, resulting in a decrease of sales of our products. We cannot assure you that we can continue to compete effectively with our competitors. Our failure to compete effectively, including any delay in responding to changes in the industry and market, together with increased spending on advertising, may affect the competitiveness of our products, which may result in a decline in our revenues and profitability.

### 31. We have entered into, and may continue to enter into, related party transactions which may not always enable us to achieve the most favourable terms.

We have entered into transactions with related parties in the past and from, time to time, we may enter into related party transactions in the future. These transactions include payment to key managerial person, lease liabilities, purchase & sales of goods. For further information relating to our related party transactions, please refer to "Offer Document Summary – Summary of Related Party Transactions" on page 22. While we believe that all such transactions have been conducted on an arm's length basis, we cannot assure you that we might have obtained more favourable terms had such transactions been entered into with unrelated parties. Further, it is likely that we may enter into additional related party transactions in the future. Such future related party transactions may potentially involve conflicts of interest.

Although all related party transactions that we may enter into post-listing, will be subject to board or Shareholder's approval, as necessary under the Companies Act, 2013, as amended and the SEBI Listing Regulations, we cannot assure you that such transactions in the future, individually or in the aggregate, will not have an adverse effect on our financial condition and results of operations.

For further information on our related party transactions, see "Offer Document Summary – Summary of Related Party Transactions" on page 22.

### We may be unable to grow our business in new location, which may adversely affect our business prospects and results of operations.

We continue to target growth opportunities and believe that opening of new stores provide significant growth opportunities. We intend to expand our store network to increase market penetration in newer locations in India.

However, if our strategic plans do not deliver the desired results, then the expansion of our store network may be hampered. Further, consumers are typically price conscious and we may be unable to compete effectively with the products of local competitors, particularly smaller unorganised retailers. In addition, general disposable income levels of consumers may not continue to rise as anticipated by us, which may result in actual sales in such markets varying significantly from anticipated business projections from these markets and areas. If we are unable to grow our business in these markets effectively, our business prospects, results of operations and financial condition may be adversely affected.

# 33. We are exposed to increased risk of privacy and security breaches in light of evolving laws in respect of the privacy laws.

In December 2019, the Government of India published the Personal Data Protection Bill, 2019 ("PDP Bill"), which provides a framework for protection of personal data and use of non-personal data and seeks to, among others, lay down norms for cross border transfer of personal data, define the scope of the definition of personal data and non-personal data, establishment of data protection authority and ensure the accountability of entities processing personal data. Adoption of the PDP Bill will lead to potential additional compliance requirements in relation to obtaining consents, putting in place privacy policies and aligning data collection practices which comply with the 'privacy by design' principle, data protection impact assessments, registration requirements for a significant data fiduciary, reporting requirements for data breaches, data localization requirements etc. Further, in September 2019, the Ministry of Electronics & Information Technology constituted a committee of subject matter experts to deliberate on issues related to non-personal data and to suggest suitable recommendations for its regulation. Further, on December 16, 2021, the Joint Parliamentary Committee ("JPC") report on the PDP Bill was tabled in both Houses of Parliament. The report recommended modifications to the existing bill, together with corrections and improvements, and proposed substantive changes in the PDP Bill along with the draft of the Data Protection Bill, 2021 ("DP Bill"). To ensure better privacy, the DP Bill will also be dealing with non-personal data. Complying with the PDP Bill, other laws, regulations, or other obligations relating to privacy, data protection, data localization or security requirements may cause us to incur substantial operational costs or require us to modify our data handling practices. Non-compliance could result in proceedings against us by governmental entities or others, could result in substantial fines or other liability, and may otherwise adversely impact our business, financial condition and operating results. For further details, see "Key Regulations and Policies" beginning on page 206.

The use of electronic payment methods and collection of other personal information exposes us to an increased risk of privacy and security breaches as well as other risks. Although we use secure private networks to transmit confidential information, third parties may have the technology or know-how to breach the security of the customer information transmitted in connection with credit and debit card sales, and our security measures and those of technology suppliers may not effectively prohibit others from obtaining improper access to this information. If a person is able to circumvent our security measures or otherwise gain access to the confidential information that we collect, they may be able to destroy or steal valuable information or otherwise disrupt our operations. We may become subject to claims for purportedly fraudulent transactions arising out of the actual or alleged theft of credit or debit card information or other confidential information, and we may also be subject to lawsuits or other proceedings relating to these types of incidents. Any such claim or proceeding could cause us to incur significant unplanned expenses, which could have an adverse impact on our financial condition, results of operations and cash flows. Further, adverse publicity resulting from these allegations could significantly harm our reputation and may have a material adverse effect on us and our stores.

Moreover, we receive and process certain personal, financial and other information about our customers and employees when we accept credit cards for payment. While we do not store customers' credit and

debit card payment information, the use and handling of this information is regulated by evolving and increasingly demanding laws and regulations in India. If our security and information systems are compromised as a result of data corruption or loss, cyberattack or a network security incident or our employees, or suppliers fail to comply with these laws and regulations, and this information is obtained by unauthorized persons or used inappropriately, it could subject us to litigation and government enforcement actions, damage our reputation, cause us to incur substantial costs, liabilities and penalties and/or result in a loss of customer confidence, any and all of which could adversely affect our business, financial condition and results of operations.

34. Our business is manpower intensive and subject to high attrition. Our business may be adversely affected by work stoppages, increased salary demands by our employees, or increase in minimum wages across various states, and if we are unable to engage new employees at commercially attractive terms.

Our operations are manpower intensive and we are dependent on our store managers and sales personnel for a significant portion of our operations. As of December 31, 2021, we had 410 permanent employees, of which 272 were engaged at our stores. The success of our operations depends on availability of and maintaining good relationship with our workforce. Shortage of skilled personnel or disruptions caused by disagreements with employees could have an adverse effect on our business and results of operations. While we have not experienced any disruptions in our business operations due to disputes or other problems with our work force in the past, there can be no assurance that we will not experience any such disruption in the future. Such disruptions may affect our business and results of operations and may also divert the management's attention and result in increased costs.

Our success also depends on our ability to attract, hire, train and retain skilled sales personnel. In the retail industry, the level and quality of sales personnel and customer service are key competitive factors and an inability to recruit, train and retain suitably qualified and skilled sales personnel could adversely impact our reputation, business prospects and results of operations. As we expand our network, we will need experienced manpower that has knowledge of the local market and the luxury watch industry to operate our stores. We have faced increasing competition for management and skilled personnel with significant knowledge and experience in the luxury retail sector in India. The attrition rate for our employees for Fiscal 2019, 2020 and 2021, is as provided below.

Functions	FY 19-20	FY 20-21	FY 21-22
Back End Staff	24%	23%	19%
Back End Middle and Senior Management	19%	22%	17%
Front End Staff	36%	23%	19%
Front End Middle and Senior Management	9%	17%	15%

There can be no assurance that attrition rates for our employees, particularly our sales personnel, will not increase. A significant increase in our employee attrition rate could also result in decreased operational efficiencies and productivity, loss of market knowledge and customer relationships, and an increase in recruitment and training costs, thereby materially and adversely affecting our business, results of operations and financial condition. We cannot assure you that we will be able to find or hire personnel with the necessary experience or expertise to operate our stores in our existing markets or new markets that we are entering into. In the event that we are unable to hire people with the necessary knowledge or the necessary expertise, our business may be severely disrupted, financial condition and results of operations may be adversely affected.

35. We do not have insurance policies to cover all possible events, and our current insurance policies may be insufficient to cover all future costs and losses the incurrence or magnitude of which are unforeseen or unpredictable and could result in an adverse effect on our business operations and results of operations.

We could face liabilities or otherwise suffer losses should any unforeseen incident such as fire, flood, and accidents affect our stores and warehouses or in the regions/areas where our stores and warehouses are located. Although we maintain insurance coverage such as fire policy, burglary policy etc. for the stocks, assets and computers of the stores and other offices (including corporate office), fire policy for the warehouse and Corporate Office, special contingency policy for the stores, marine inland policy, machinery breakdown policy for diesel generator sets, compressors and solar panels, Director & officers

policy, contractor policy and insurance for our employees, there are possible losses, which we may not have insured against or covered or wherein the insurance cover in relation to the same may not be adequate. We may face losses in the absence of insurance and even in cases in which any such loss may be insured, we may not be able to recover the entire claim from insurance companies. Any damage suffered by us in excess of such limited coverage amounts, or in respect of uninsured events, not covered by such insurance policies will have to be borne by us. As of September 30, 2021, insurance coverage excluding building was ₹ 39,898.81 lakhs which is 148.86% of the insured assets.

While we believe that we have obtained insurance against losses which are most likely to occur in our line of business, there may be certain losses which may not be covered by our Company, which we have not ascertained as on date. Further, while there has been no past instance of inadequate insurance coverage for any loss, we cannot assure that we will continue to accurately ascertain and maintain adequate insurance for losses that may be incurred in the future. For further information on the insurance policies availed by us, see "Our Business – Insurance" on page 204.

#### 36. Our Company may not be able to pay dividends in the future.

Our Company has not declared and paid dividends in the past. Any dividends to be declared and paid in the future are required to be recommended by our Company's Board of Directors and approved by our shareholders, at their discretion, subject to the provisions of the Articles of Association and applicable law, including the Companies Act. Our Company's ability to pay dividends in the future will depend upon our future results of operations, financial condition, cash flows, sufficient profitability, working capital requirements and capital expenditure requirements. We cannot assure you that we will generate sufficient revenues to cover our operating expenses and, as such, pay dividends to our Company's shareholders in future.

## 37. We depend on third-parties for our transportation needs. Any disruptions may adversely affect our operations, business and financial condition.

We do not have any dedicated in-house transportation facility, though sometimes our employees transport the products. However, we mainly rely on third party transportation and other logistic facilities for transportation of products from our warehouses to various stores. For this purpose, we have hired services of courier company. Our reliance on such third party logistics providers may increase as we expand our retail operations and our warehouses.

Further, the value of our goods carried by such third-party transporter is typically much higher than the consideration paid for transportation, due to which it may be difficult for us to recover compensation for damaged, delayed or lost goods. In the past, there have been minor instances wherein the products have been damaged and we have claimed transit insurance. However, insurance companies may not process all our claims as per our expectations. We cannot guarantee that there will not be such instances in the future. Also, transit insurance may not be sufficient to cover all types of losses in future.

Our operations and profitability are dependent upon the availability of transportation and other logistics facilities in a time and cost efficient manner. Accordingly, our business is vulnerable to increased transportation costs including as a result of increase in fuel costs, transportation strikes, delays, damage or losses of goods in transit and disruption of transportation services because of weather related problems, strikes, lock-outs, accidents, inadequacies in road infrastructure or other events.

Although we have not experienced any disruptions in the past, any prolonged disruption or unavailability of such facilities in a timely manner could result in delays or non-supply or may require us to look for alternative sources which may be cost inefficient, thereby adversely affecting our operations, profitability, reputation and market position.

#### 38. If we are unable to raise additional capital, our business prospects could be adversely affected.

We will continue to incur significant expenditure in maintaining and growing our existing store and warehouse network. We cannot assure you that we will have sufficient capital resources for our current operations or any future expansion plans that we may have. Our ability to arrange financing, raise funds and the costs of capital of such financing are dependent on several factors, including our credit ratings, general economic and capital market conditions, credit availability from banks, investor confidence, the

continued success of our operations and regulatory framework that allows us to raise capital ICRA Limited vide its letter dated December 8, 2021, has reaffirmed the credit rating of ICRA BBB+(Positive) by ICRA Limited for fund-based - cash credit/ term loans facilities and MA- (Stable); Reaffirmed for fixed deposits. Our credit rating reflects, amongst other things, the rating agency's opinion of our financial strength, operating performance, strategic position, and ability to meet our obligations. Our inability to obtain such credit rating in future in a timely manner or any non-availability of credit ratings, or poor ratings, or any downgrade in our ratings may increase borrowing costs in the future and constrain our access to capital and lending markets and, as a result, could adversely affect our business and results of operations, and the price of our Equity Shares. In addition, non-availability of credit ratings could increase the possibility of additional terms and conditions being added to any new or replacement financing arrangements. If we decide to meet our capital requirements through debt financing, we may be subject to certain restrictive covenants. If we are unable to raise adequate capital in a timely manner and on acceptable terms, or at all, our business, results of operations, cash flows and financial condition could be adversely affected.

# 39. If we are unable to establish and maintain an effective system of internal controls and compliances our business and reputation could be adversely affected.

We manage regulatory compliance by monitoring and evaluating our internal controls and ensuring that we are in compliance with all relevant statutory and regulatory requirements. However, it is not possible that, the deficiencies in our internal controls and compliances may not arise in future, and we might not be able to rectify or mitigate any such deficiencies in a timely manner. This may subject us to regulatory action, including monetary penalties, which may adversely affect our business and reputation.

## 40. We have certain contingent liabilities as per Ind AS 37 as disclosed in our financial statements, which if materialize, may adversely affect our financial condition.

As of September 30, 2021, our contingent liabilities as per IndAS 37, as disclosed in the Restated Consolidated Summary Statements, were as follows:

(₹ in lakhs)

Particulars	As at September 30, 2021
Income Tax matters	328.18
Value added matters	3,330.03
Custom duty matters	12.90
Excise duty matters	47.08

# 41. Industry information included in this Draft Red Herring Prospectus has been derived from a third party industry report, exclusively commissioned and paid for by us. There can be no assurance that such third party statistical, financial and other industry information is either complete or accurate.

We have used the report titled "Industry Report Premium and Luxury Watch Retail in India" dated January 3, 2022 prepared by Technopak Advisors Private Limited appointed by our Company on October 22, 2021, and exclusively commissioned by our Company for purposes of inclusion of such information in the Offer Document at an agreed fees to be paid by our Company. This report is subject to various limitations and based upon certain assumptions that are subjective in nature. Although we believe that the data may be considered to be reliable, the accuracy, completeness and underlying assumptions are not guaranteed and dependability cannot be assured. Given the scope and extent of the Technopak Report, disclosures are limited to certain excerpts and the Technopak Report has not been reproduced in its entirety in this Draft Red Herring Prospectus. There are no parts, data or information (which may be relevant for the proposed Offer), that has been left out or changed in any manner. The report is a paid report, and is subject to various limitations and based upon certain assumptions that are subjective in nature. While we have taken reasonable care in the reproduction of the information, the information has not been prepared or independently verified by us, or the BRLMs or any of our or its respective affiliates or advisors and, therefore, we make no representation or warranty, express or implied, as to the accuracy or completeness of such facts and statistics. Further, there is no assurance that such information is stated or compiled on the same basis or with the same degree of accuracy as may be the case elsewhere. In addition, statements from third parties that involve estimates are subject to change, and actual amounts may differ materially from those included in this Draft Red Herring Prospectus. Also see, "Certain Conventions, Presentation of Financial, Industry and Market Data – Industry and Market Data" on page 16.

### 42. We will not receive any proceeds from the Offer for Sale. The Selling Shareholders will receive the net proceeds from the Offer for Sale.

The Offer includes an offer for sale of up to 11,08,037 Equity Shares by the Selling Shareholders. The entire proceeds from the Offer for Sale will be paid to the Selling Shareholders in proportion to their respective portions of the Offered Shares transferred pursuant to the Offer for Sale, and our Company will not receive any such proceeds.

#### 43. We have issued Equity Shares in the last 12 months at prices that may be lower than the Offer Price.

We have issued and allotted Equity Shares in the 12 months preceding the date of this Draft Red Herring Prospectus at a price which may be lower than the Offer Price. The prices at which Equity Shares were issued by us in the past 12 months should not be taken to be indicative of the Price Band, Offer Price or the trading price of our Equity Shares after listing. Further, we may, in the future, issue Equity Shares, including under employee stock option plan schemes, if any, at prices that may be lower than the Offer Price, subject to compliance with applicable laws. Grants of any stock options may result in a change to our statement of profit and loss and reduce, to that extent, our reported profits in future periods. Any issuances of Equity Shares by us, including through the exercise of employee stock options pursuant to employee stock option plan schemes that we may implement in the future, may dilute your shareholding in us, thereby adversely affecting the trading price of the Equity Shares and our ability to raise capital through any issuance of new securities. For details, see "Capital Structure" on page 81.

### 44. Our Managing Director, Yashovardhan Saboo is on the Board of Directors of our Joint Venture i.e. Pasadena Retail Private Limited, whose business is similar to ours.

Our Managing Director, Yashovardhan Saboo is also a director on the board of directors of Pasadena Retail Private Limited, which is engaged in similar lines of business as that of our Company. Though, as on date we do not foresee any conflict as on date as Pasadena Retail Private Limited is engaged in business of selling luxury watches of the brands other than the brands which are being sold by our Company, however, we cannot assure that any conflict will not arise in the future. Our Promoter i.e. Mahen Distribution Limited is also engaged in the business of distribution of watches. These entities may provide comparable services, expand their presence, solicit our employees or acquire interests in competing ventures in the locations or industry segments in which we operate. Conflicts of interest may occur in the future between our business and the business of such entities which could adversely affect our business, financial condition, results of operations and cash flows.

#### **External Risk Factors**

#### Risk Relating to India

### 45. Our business may be adversely affected by changes in general macroeconomic and demographic factors in India.

In Fiscals 2019, 2020, 2021 and six months period ended September 2021, we generated interest income under the effective interest rate method from Fixed Deposits, Security deposits at amortised cost and others amounting to ₹ 96.84 lakhs, ₹ 113.93 lakhs, ₹ 110.34 lakhs, and ₹ 106.71 lakhs, respectively, that represented 5.88%, 57.37%, 13.63% and 21.36% of our profit before tax in such periods, respectively of our profit before tax in such periods, respectively. Our business results are therefore dependent on a number of general macroeconomic and demographic factors in India which are beyond our control. In particular, our revenue and profitability are strongly correlated to consumer discretionary spending, which is influenced by general economic conditions, unemployment levels, the availability of discretionary income and consumer confidence, particularly in the cities and communities where our stores are located. Recessionary economic cycles, a protracted economic slowdown, a worsening economy, increased unemployment, increased food prices, increased energy prices, or other industry-wide cost pressures could also affect consumer behaviour and spending for luxury watches and lead to a decline in our interest income, sales and earnings. In particular, the outbreak of the Covid-19 pandemic

has led to an economic downturn and a decrease in consumer discretionary spending in India and globally. In addition, increases in petrol, diesel, natural gas, electricity and other energy costs, and increases in borrowing costs with rising interest rates, could also result in our customers having lower disposable income. Any significant decrease in our customer footfalls as a result of these or other factors could negatively impact our financial performance.

Demographic factors, such as population concentrations in key metropolitan areas and cities where our stores are located, could also impact our brand awareness and customer footfalls in our stores. The retail industry may also be affected by industry-specific developments, such as changes in trends relating to growing infrastructure spending and investment in retail space that result from changes in national, regional and local economic conditions. In addition, the government has imposed and is expected to continue to impose the heightened restrictive measures in relation to sanitization of spaces and other related areas following the Covid-19 pandemic, and retailers are likely to incur higher operating costs to ensure compliance with any such measures in the future. Any adverse developments in relation to the retail industry in India as a result of these or other factors could also adversely impact our future growth prospects.

Unfavourable changes in the above factors or in other business and economic conditions affecting our customers could increase our costs, reduce customer footfalls in some or all of our stores or impose pricing pressures, any of which could lower our profit margins and have a material adverse effect on our business, results of operations and financial condition.

#### 46. Financial instability in other countries may cause increased volatility in Indian financial markets.

The Indian market and the Indian economy are influenced by economic and market conditions in other countries, including conditions in the United States, Europe and certain emerging economies in Asia. Financial turmoil in Asia, Russia and elsewhere in the world in recent years has adversely affected the Indian economy. Any worldwide financial instability may cause increased volatility in the Indian financial markets and, directly or indirectly, adversely affect the Indian economy and financial sector and us. Although economic conditions vary across markets, loss of investor confidence in one emerging economy may cause increased volatility across other economies, including India. Financial instability in other parts of the world could have a global influence and thereby negatively affect the Indian economy. Financial disruptions could materially and adversely affect our business, prospects, financial condition, results of operations and cash flows. Further, economic developments globally can have a significant impact on our principal markets. Concerns related to a trade war between large economies may lead to increased risk aversion and volatility in global capital markets and consequently have an impact on the Indian economy. Following the United Kingdom's exit from the European Union ("Brexit"), there remains significant uncertainty around the terms of their future relationship with the European Union and, more generally, as to the impact of Brexit on the general economic conditions in the United Kingdom and the European Union and any consequential impact on global financial markets. For example, Brexit could give rise to increased volatility in foreign exchange rate movements and the value of equity and debt investments. In addition, China is one of India's major trading partners and there are rising concerns of a possible slowdown in the Chinese economy as well as a strained relationship with India, which could have an adverse impact on the trade relations between the two countries. In response to such developments, legislators and financial regulators in the United States and other jurisdictions, including India, implemented a number of policy measures designed to add stability to the financial markets. However, the overall long-term effect of these and other legislative and regulatory efforts on the global financial markets is uncertain, and they may not have the intended stabilizing effects. Any significant financial disruption could have a material adverse effect on our business, financial condition and results of operation. These developments, or the perception that any of them could occur, have had and may continue to have a material adverse effect on global economic conditions and the stability of global financial markets, and may significantly reduce global market liquidity, restrict the ability of key market participants to operate in certain financial markets or restrict our access to capital. This could have a material adverse effect on our business, financial condition and results of operations and reduce the price of the Equity Shares.

47. The occurrence of natural or man-made disasters or outbreak of global pandemics, such as the Covid19 pandemic, could adversely affect our results of operations, cash flows and financial condition.
Hostilities, terrorist attacks, civil unrest and other acts of violence could adversely affect the financial markets and our business.

The occurrence of natural disasters, including cyclones, storms, floods, earthquakes, tsunamis, tornadoes, fires, explosions, pandemics and man-made disasters, including acts of terrorism and military actions, could adversely affect our results of operations, cash flows or financial condition. Terrorist attacks and other acts of violence or war in India or globally may adversely affect the Indian securities markets. In addition, any deterioration in international relations, especially between India and its neighbouring countries, may result in investor concern regarding regional stability which could adversely affect the price of the Equity Shares. In addition, India has witnessed local civil disturbances in recent years and it is possible that future civil unrest as well as other adverse social, economic or political events in India could have an adverse effect on our business. Such incidents could also create a greater perception that investment in Indian companies involves a higher degree of risk and could have an adverse effect on our business and the market price of the Equity Shares.

### 48. Political, economic or other factors that are beyond our control may have an adverse effect on our business and results of operations.

The Indian economy and its securities markets are influenced by economic developments and volatility in securities markets in other countries. Investors' reactions to developments in one country may have adverse effects on the market price of securities of companies located elsewhere, including India. Adverse economic developments, such as rising fiscal or trade deficit, in other emerging market countries may also affect investor confidence and cause increased volatility in Indian securities markets and indirectly affect the Indian economy in general. Any of these factors could depress economic activity and restrict our access to capital, which could have an adverse effect on our business, financial condition and results of operations and reduce the price of our Equity Shares. Any financial disruption could have an adverse effect on our business, future financial performance, shareholders' equity and the price of our Equity Shares.

We are dependent on domestic, regional and global economic and market conditions. Our performance, growth and market price of our Equity Shares are and will be dependent to a large extent on the health of the economy in which we operate. There have been periods of slowdown in the economic growth of India. Demand for our products may be adversely affected by an economic downturn in domestic, regional and global economies. Economic growth in the countries in which we operate is affected by various factors including domestic consumption and savings, balance of trade movements, namely export demand and movements in key imports, global economic uncertainty and liquidity crisis, volatility in exchange currency rates, and annual rainfall which affects agricultural production.

Consequently, any future slowdown in the Indian economy could harm our business, results of operations and financial condition. Also, a change in the government or a change in the economic and deregulation policies could adversely affect economic conditions prevalent in the areas in which we operate in general and our business in particular and high rates of inflation in India could increase our costs without proportionately increasing our revenues, and as such decrease our operating margins.

### 49. Changing laws, rules and regulations and legal uncertainties, including any adverse application of corporate and tax laws, may adversely affect our business, prospects and results of operations.

The regulatory environment in which we operate is subject to changes as may be notified by the government and other regulatory authorities. For instance, the Taxation Laws (Amendment) Act, 2019, prescribed certain changes to the income tax rate applicable to companies in India. As per the said legislation, companies can henceforth voluntarily opt in favour of a concessional tax regime (subject to no other special benefits/exemptions being claimed), which reduces the rate of income tax payable to 22% subject to compliance with prescribed conditions, from the erstwhile 25% or 30% depending upon the total turnover or gross receipt in the relevant period. Any such future amendments may affect our other benefits such as exemption for income earned by way of dividend from investments in other domestic companies and units of mutual funds, exemption for interest received in respect of and long-term capital gains tax on equity shares if withdrawn by the statute in the future, and the same may no longer be available to us. Any adverse order passed by the appellate authorities/ tribunals/courts would have an effect on our profitability.

In addition, we are subject to tax related inquiries and claims. We may be particularly affected by claims from tax authorities on account of income tax assessment, service tax and GST that combines taxes and levies by the central and state governments into one unified rate of interest with effect from July 1, 2017.

Further, the Government of India will soon present the budget for Fiscal 2023 and may introduce various amendments to taxation laws in India. There is no certainty on the impact such amendments will impact our business and operations or on the industry in which we operate. In addition, unfavourable changes in or interpretations of existing, or the promulgation of new laws, rules and regulations including foreign investment laws governing our business, operations and group structure could result in us being deemed to be in contravention of such laws or may require us to apply for additional approvals. We may incur increased costs relating to compliance with such new requirements, which may also require management time and other resources, and any failure to comply may adversely affect our business, results of operations and prospects. Uncertainty in the applicability, interpretation or implementation of any amendment to, or change in, governing law, regulation or policy, including by reason of an absence, or a limited body, of administrative or judicial precedent may be time consuming as well as costly for us to resolve and may affect the viability of our current business or restrict our ability to grow our business in the future.

We cannot predict whether any new tax laws or regulations impacting our services will be enacted, what the nature and impact of the specific terms of any such laws or regulations will be or whether, if at all, any laws or regulations would have an adverse effect on our business.

#### 50. A downgrade in ratings of India, may affect the trading price of the Equity Shares.

Our borrowing costs and our access to the debt capital markets depend significantly on the credit ratings of India. Any further adverse revisions to India's credit ratings for domestic and international debt by international rating agencies may adversely impact our ability to raise additional financing and the interest rates and other commercial terms at which such financing is available, including raising any overseas additional financing. A downgrading of India's credit ratings may occur, for example, upon a change of government tax or fiscal policy, which are outside our control. This could have an adverse effect on our ability to fund our growth on favourable terms and consequently adversely affect our business and financial performance and the price of the Equity Shares.

### 51. Current economic conditions may adversely affect our business, results of operations and financial condition.

The global economy is currently undergoing a period of unprecedented volatility, and the future economic environment may continue to be less favourable than that of recent years. We are exposed to many different companies, under our various sale and co-branding, as well as other similar arrangements, any of which may be or become unstable in the current economic environment, and any such events could adversely affect our business, financial condition and results of operations.

### 52. If the rate of Indian price inflation increases, our business and results of operations may be adversely affected.

Inflation rates in India have been volatile in recent years, and such volatility may continue. In recent years, India has experienced consistently high inflation, which has increased the price of, among other things, our rent and personnel cost. If this trend continues, we may be unable to accurately estimate or control our costs of production and purchase, which could have an adverse effect on our business and results of operations. High fluctuations in inflation rates may make it more difficult for us to accurately estimate or control our costs. Any increase in inflation in India can increase our expenses, which we may not be able to adequately pass on to our clients, whether entirely or in part, and may adversely affect our business and financial condition. If we are unable to increase our revenues sufficiently to offset our increased costs due to inflation, it could have an adverse effect on our business, prospects, financial condition, results of operations and cash flows. Further, the Government of India has previously initiated economic measures to combat high inflation rates, and it is unclear whether these measures will remain in effect. We cannot assure you that Indian inflation levels will not worsen in the future.

### 53. Our operations may involve certain transactions in or with countries or persons that are subject to U.S. and other sanctions.

U.S. law generally prohibits U.S. persons from directly or indirectly investing or otherwise doing business in or with certain countries that are the subject of comprehensive sanctions and with certain persons or businesses that have been specially designated by the Office of Foreign Assets Control ('OFAC') or other U.S. government agencies. Other governments and international or regional organizations also administer similar economic sanctions. Although we believe we have compliance systems in place that are sufficient to block prohibited transactions, there can be no assurance that we will be able to fully monitor all of our transactions for any potential violation. We may enter into transactions with suppliers or logistics providers who may be doing business with countries to which certain OFAC-administered and other sanctions apply. There can be no assurance that we will be able to fully monitor all of our transactions for any potential violation. If it is determined that transactions in which we participate violate U.S. or other sanctions, we could be subject to U.S. or other penalties, and our reputation and future business prospects in the United States or with U.S. persons, or in other jurisdictions, could be adversely affected. We rely on our staff to be up-to-date and aware of the latest sanctions in place. Further, investors in the Equity Shares could incur reputational or other risks as the result of our customers' dealings in or with countries or with persons that are the subject of U.S. sanctions.

#### Risks Related to the Offer

### 54. The Offer Price of the Equity Shares may not be indicative of the market price of the Equity Shares after the Offer.

The Offer Price of the Equity Shares has been determined by our Company and Selling Shareholders in consultation with the BRLMs, and through the Book Building Process. This price is based on numerous factors, as described under "Basis for Offer Price" beginning on page 118 and may not be indicative of the market price for the Equity Shares after the Offer. The market price of the Equity Shares could be subject to significant fluctuations after the Offer, and may decline below the Offer Price. In addition, the stock market often experiences price and volume fluctuations that are unrelated or disproportionate to the operating performance of a particular company. These broad market fluctuations and industry factors may materially reduce the market price of the Equity Shares, regardless of our Company's performance. As a result of these factors, we cannot assure you that investors will be able to resell their Equity Shares at or above the Offer Price.

### 55. The trading volume and market price of the Equity Shares may be volatile following the Offer.

The market price of the Equity Shares may fluctuate as a result of, among other things, the following factors, some of which are beyond our control:

- quarterly variations in our results of operations;
- results of operations that vary from the expectations of securities analysts and investors;
- results of operations that vary from those of our competitors;
   changes in expectations as to our future financial performance, including financial estimates by research analysts and investors;
- a change in research analysts' recommendations;
- announcements by us or our competitors of significant acquisitions, strategic alliances, joint operations or capital commitments;
- announcements by third parties or governmental entities of significant claims or proceedings against us;
- new laws and governmental regulations applicable to our industry;
- additions or departures of key management personnel;
- changes in exchange rates;
- fluctuations in stock market prices and volume; and
- general economic and stock market conditions.

Changes in relation to any of the factors listed above could adversely affect the price of the Equity Shares.

56. Our funding requirements and the proposed deployment of Net Proceeds have not been appraised by any bank or financial institution or any other independent agency and our management will have broad discretion over the use of the Net Proceeds.

We intend to utilise the Net Proceeds of the Offer as set forth in "Objects of the Offer" beginning on page 103. The funding requirements mentioned as a part of the objects of the Offer are based on internal management estimates in view of past expenditure, and have not been appraised by any bank or financial institution. This is based on current conditions and is subject to change in light of changes in external circumstances, costs, other financial conditions or business strategies.

Various risks and uncertainties, including those set forth in this section, may limit or delay our efforts to use the Net Proceeds to achieve profitable growth in our business. For example, our organic growth and expansion plans could be delayed due to failure to receive regulatory approvals, technical difficulties, human resource, technological or other resource constraints, or for other unforeseen reasons, events or circumstances. We may also use funds for future businesses which may have risks significantly different from what we currently face or may expect. Further, we may not be able to attract personnel with sufficient skills or sufficiently train our personnel to manage our expansion plans. Accordingly, use of the Net Proceeds for other purposes identified by our management may not result in actual growth of our business, increased profitability or an increase in the value of our business and your investment.

# 57. The Equity Shares have never been publicly traded and the Offer may not result in an active or liquid market for the Equity Shares. Further, the price of the Equity Shares may be volatile, and the investors may be unable to resell the Equity Shares at or above the Offer Price, or at all.

Prior to the Offer, there has been no public market for the Equity Shares, and an active trading market on the stock exchanges may not develop or be sustained after the Offer. Listing and quotation does not guarantee that a market for the Equity Shares will develop, or if developed, the liquidity of such market for the Equity Shares. The market price of the Equity Shares may be subject to significant fluctuations in response to, among other factors, variations in our operating results, market conditions specific to the industry we operate in, developments relating to India and volatility in the Stock Exchanges and securities markets elsewhere in the world.

#### 58. Investors may be subject to Indian taxes arising out of capital gains on the sale of the Equity Shares.

Under the current Indian tax laws and regulations, capital gains arising from the sale of equity shares in an Indian company are generally taxable in India. The securities transaction tax ("STT") is levied both at the time of sale and acquisition of equity shares (unless exempted under a prescribed notification), and the STT is collected by an Indian stock exchange on which equity shares are sold. Any capital gain realized on the sale of listed equity shares on a Stock Exchange held for more than 12 months immediately preceding the date of transfer will be subject to long term capital gains in India at the specified rates depending on certain factors, such as whether the sale is undertaken on or off the Stock Exchanges, the quantum of gains and any available treaty relief. Accordingly, you may be subject to payment of long term capital gains tax in India, in addition to payment of STT, on the sale of any Equity Shares held for more than 12 months immediately preceding the date of transfer.

Further, any capital gains realized on the sale of listed equity shares held for a period of 12 months or less immediately preceding the date of transfer will be subject to short term capital gains tax in India. Capital gains arising from the sale of the Equity Shares will not be chargeable to tax in India in cases where relief from such taxation in India is provided under a treaty between India and the country of which the seller is resident and the seller is entitled to avail benefits thereunder, subject to certain conditions. Generally, Indian tax treaties do not limit India's ability to impose tax on capital gains. As a result, residents of other countries may be liable for tax in India as well as in their own jurisdiction on a gain upon the sale of the Equity Shares.

Similarly, any business income realized from the transfer of Equity Shares held as trading assets is taxable at the applicable tax rates subject to any treaty relief, if applicable, to a non-resident seller. Additionally, in terms of the Finance Act, 2018, which has been notified on March 29, 2018, with effect from April 1, 2018, the tax payable by an assessee on the capital gains arising from transfer of long term capital asset (introduced as section 112A of the Income-Tax Act, 1961) shall be calculated on such long-term capital gains at the rate of 10%, where the long-term capital gains exceed ₹100,000, subject to certain exceptions in case of resident individuals and HUF.

Further, the Finance Act, 2019 has made various amendments in the taxation laws and has also clarified that, in the absence of a specific provision under an agreement, the liability to pay stamp duty in case of sale of securities through stock exchanges will be on the buyer, while in other cases of transfer for consideration through a depository, the onus will be on the transferor. The stamp duty for transfer of securities other than debentures, on a delivery basis is specified at 0.015% and on a non -delivery basis is specified at 0.003% of the consideration amount. These amendments have come into effect from July 1, 2020.

## 59. Certain of our existing shareholders or future shareholders together may be able to exert substantial voting control over us, which may limit your ability to influence corporate matters.

As on date of this Draft Red Herring Prospectus, our Promoters and members of our Promoter Group shareholders beneficially owned an aggregate of 82.32% of our outstanding Equity Share capital. Our Promoters will continue to exercise control over our Company post listing and such shareholding may limit your ability to influence corporate matters that require shareholder approval. The Promoters and members of the Promoter Group may be able to exercise considerable influence over any matters requiring shareholder approval, including the election of directors, approval of lending and investment policies and the approval of corporate transactions, such as a merger or other sale of our Company or our assets or further fund-raising transactions.

### 60. There is no assurance that our Equity Shares will be listed on BSE and NSE in a timely manner or at all.

In accordance with Indian law and practice, permission for listing and trading of our Equity Shares will not be granted until after certain actions have been completed in relation to this Offer and until Allotment of Equity Shares pursuant to this Offer.

In accordance with current regulations and circulars issued by SEBI, our Equity Shares are required to be listed on the BSE and NSE within such time as mandated under UPI Circulars, subject to any change in the prescribed timeline in this regard. However, we cannot assure you that the trading in our Equity Shares will commence in a timely manner or at all. Any failure or delay in obtaining final listing and trading approvals may restrict your ability to dispose of your Equity Shares.

## 61. Investors will not be able to sell immediately on an Indian Stock Exchange any of the Equity Shares they purchase in the Offer.

The Equity Shares will be listed on the Stock Exchanges. Pursuant to applicable Indian laws, certain actions must be completed before the Equity Shares can be listed and trading in the Equity Shares may commence. Investors' book entry, or 'demat' accounts with depository participants in India, are expected to be credited with the Equity Shares within one working day of the date on which the Basis of Allotment is approved by the Stock Exchanges.

The Allotment of Equity Shares in this Offer and the credit of such Equity Shares to the applicant's demat account with depository participant could take approximately six Working Days from the Bid Closing Date and trading in the Equity Shares upon receipt of final listing and trading approvals from the Stock Exchanges is expected to commence within six Working Days of the Bid Closing Date. There could be a failure or delay in listing of the Equity Shares on the Stock Exchanges. Any failure or delay in obtaining the approval or otherwise any delay in commencing trading in the Equity Shares would restrict investors' ability to dispose of their Equity Shares. There can be no assurance that the Equity Shares will be credited to investors' demat accounts, or that trading in the Equity Shares will commence, within the time periods specified in this risk factor. We could also be required to pay interest at the applicable rates if allotment is not made, refund orders are not dispatched or demat credits are not made to investors within the prescribed time periods.

# 62. Any future issuance of Equity Shares, or convertible securities or other equity linked instruments by us may dilute your shareholding and sale of Equity Shares by the Promoters may adversely affect the trading price of the Equity Shares.

We may be required to finance our growth through future equity offerings. Any future equity issuances by us, including a primary offering of Equity Shares, convertible securities or securities linked to Equity

Shares including through exercise of employee stock options, may lead to the dilution of investors shareholdings in our Company.

Any future equity issuances by us or sales of our Equity Shares by the Promoters may adversely affect the trading price of the Equity Shares, which may lead to other adverse consequences including difficulty in raising capital through offering of our Equity Shares or incurring additional debt. In addition, any perception by investors that such issuances or sales might occur may also affect the market price of our Equity Shares. There can be no assurance that we will not issue Equity Shares, convertible securities or securities linked to Equity Shares or that our shareholders will not dispose of, pledge or encumber their Equity Shares in the future.

# 63. QIBs and Non-Institutional Investors are not permitted to withdraw or lower their Bids (in terms of quantity of Equity Shares or the Bid Amount) at any stage after the submission of their Bid, and Retail Individual Investors are not permitted to withdraw their Bids after closure of the Bid/ Issue Closing Date.

Pursuant to the SEBI ICDR Regulations, QIBs and Non-Institutional Investors are required to pay the Bid Amount on submission of the Bid and are not permitted to withdraw or lower their Bids (in terms of quantity of Equity Shares or the Bid Amount) at any stage after submitting a Bid. Retail Individual Investors can revise their Bids during the Bid/ Offer Period and withdraw their Bids until the Bid/ Offer Closing Date. While we are required to complete all necessary formalities for listing and commencement of trading of the Equity Shares on all Stock Exchanges where such Equity Shares are proposed to be listed, including Allotment, within six Working Days from the Bid/ Offer Closing Date or such other period as may be prescribed by the SEBI, events affecting the investors' decision to invest in the Equity Shares, including adverse changes in international or national monetary policy, financial, political or economic conditions, our business, results of operations, cash flows or financial condition may arise between the date of submission of the Bid and Allotment. We may complete the Allotment of the Equity Shares even if such events occur, and such events may limit the Investors' ability to sell the Equity Shares Allotted pursuant to the Offer or cause the trading price of the Equity Shares to decline on listing.

### 64. Investors may have difficulty enforcing foreign judgments against us or our management.

Our Company is a limited liability company incorporated under the laws of India. The majority of our directors and executive officers are residents of India. A substantial portion of our assets and the assets of our Directors and executive officers' resident in India are located in India. As a result, it may be difficult for investors to effect service of process upon us or such persons outside India or to enforce judgments obtained against us or such parties outside India.

Recognition and enforcement of foreign judgments is provided for under Section 13 of the Code of Civil Procedure, 1908 ("CPC"), on a statutory basis. Section 13 of the CPC provides that foreign judgments shall be conclusive regarding any matter directly adjudicated upon, except: (i) where the judgment has not been pronounced by a court of competent jurisdiction; (ii) where the judgment has not been given on the merits of the case; (iii) where it appears on the face of the proceedings that the judgment is founded on an incorrect view of international law or a refusal to recognize the law of India in cases to which such law is applicable; (iv) where the proceedings in which the judgment was obtained were opposed to natural justice; (v) where the judgment has been obtained by fraud; and (vi) where the judgment sustains a claim founded on a breach of any law then in force in India. Under the CPC, a court in India shall, upon the production of any document purporting to be a certified copy of a foreign judgment, presume that the judgment was pronounced by a court of competent jurisdiction, unless the contrary appears on record. However, under the CPC, such presumption may be displaced by proving that the court did not have jurisdiction.

India is not a party to any international treaty in relation to the recognition or enforcement of foreign judgments. Section 44A of the CPC provides that where a foreign judgment has been rendered by a superior court, within the meaning of that Section, in any country or territory outside of India which the GoI has by notification declared to be in a reciprocating territory, it may be enforced in India by proceedings in execution as if the judgment had been rendered by the relevant court in India. However, Section 44A of the CPC is applicable only to monetary decrees not being of the same nature as amounts payable in respect of taxes, other charges of a like nature or of a fine or other penalties. Some jurisdictions

including the United Kingdom, United Arab Emirates, Singapore and Hong Kong have been declared by the GoI to be reciprocating countries for the purposes of Section 44A of the CPC.

The United States and India do not currently have a treaty providing for reciprocal recognition and enforcement of judgments, other than arbitration awards, in civil and commercial matters. Therefore, a final judgment for the payment of money rendered by any federal or state court in the United States on civil liability, whether or not predicated solely upon the federal securities laws of the United States, would not be enforceable in India. However, the party in whose favour such final judgment is rendered may bring a new suit in a competent court in India based on a final judgment that has been obtained in the United States. The suit must be brought in India within three years from the date of the judgment in the same manner as any other suit filed to enforce a civil liability in India.

Further, there may be considerable delays in the disposal of suits by Indian courts. It is unlikely that a court in India would award damages on the same basis as a foreign court if an action were brought in India. Furthermore, it is unlikely that an Indian court would enforce a foreign judgment if that court were of the view that the amount of damages awarded was excessive or inconsistent with public policy or Indian law. It is uncertain as to whether an Indian court would enforce foreign judgments that would contravene or violate Indian law. However, a party seeking to enforce a foreign judgment in India is required to obtain approval from the RBI under the FEMA to execute such a judgment or to repatriate any amount recovered.

## 65. Under Indian law, foreign investors are subject to investment restrictions that limit our ability to attract foreign investors, which may adversely affect the trading price of the Equity Shares.

Foreign investment in multi brand retailing is also restricted and in future we may face attracting foreign investment in our Company. Under foreign exchange regulations currently in force in India, transfer of shares between non-residents and residents are freely permitted (subject to certain restrictions), if they comply with the pricing guidelines and reporting requirements specified by the RBI. If the transfer of shares, which are sought to be transferred, is not in compliance with such pricing guidelines or reporting requirements or falls under any of the exceptions referred to above, then a prior regulatory approval will be required. Additionally, shareholders who seek to convert Rupee proceeds from a sale of shares in India into foreign currency and repatriate that foreign currency from India require a no-objection or a tax clearance certificate from the Indian income tax authorities. We cannot assure investors that any required approval from the RBI or any other governmental agency can be obtained on any particular terms or at all. For further information, see "Restrictions on Foreign Ownership of Indian Securities" on page 453.

### 66. A third party could be prevented from acquiring control of our Company because of anti-takeover provisions under Indian law.

There are provisions in Indian law that may delay, deter or prevent a future takeover or change in control of our Company, even if a change in control would result in the purchase of your Equity Shares at a premium to the market price or would otherwise be beneficial to you. Such provisions may discourage or prevent certain types of transactions involving actual or threatened change in control of our Company. Under the SEBI Takeover Regulations, an acquirer has been defined as any person who, directly or indirectly, acquires or agrees to acquire shares or voting rights or control over a company, whether individually or acting in concert with others. Although these provisions have been formulated to ensure that interests of shareholders are protected, these provisions may also discourage a third party from attempting to take control of our Company. Consequently, even if a potential takeover of our Company would result in the purchase of the Equity Shares at a premium to their market price or would otherwise be beneficial to our stakeholders, it is possible that such a takeover would not be attempted or consummated because of the SEBI Takeover Regulations.

### 67. Investors may be restricted in their ability to exercise pre-emptive rights under Indian law and thereby may suffer future dilution of their ownership position.

Under the Companies Act, a company having share capital and incorporated in India must offer its holders of equity shares pre-emptive rights to subscribe and pay for a proportionate number of shares to maintain their existing ownership percentages before the issuance of any new equity shares, unless the pre-emptive rights have been waived by adoption of a special resolution by holders of three-fourths of the equity shares voting on such resolution.

However, if the law of the jurisdiction the investors are in, does not permit them to exercise their preemptive rights without our Company filing an offering document or registration statement with the applicable authority in such jurisdiction, the investors will be unable to exercise their pre-emptive rights unless our Company makes such a filing. If we elect not to file a registration statement, the new securities may be issued to a custodian, who may sell the securities for the investor's benefit. The value such custodian receives on the sale of such securities and the related transaction costs cannot be predicted. In addition, to the extent that the investors are unable to exercise pre-emptive rights granted in respect of the Equity Shares held by them, their proportional interest in our Company would be reduced.

#### 68. The requirements of being a publicly listed company may strain our resources.

While our Promoter is a listed entity and our affairs have been subjected to a limited level of scrutiny that are associated with us being subsidiary of the listed company. However, as a listed company, our affairs will be subject to a higher level of scrutiny and we will incur significant legal, accounting, corporate governance and other expenses that we did not incur as an unlisted company. We will be subject to the SEBI Listing Regulations, which will require us to file audited annual and unaudited quarterly reports with respect to our business and financial condition. If we experience any delays, we may fail to satisfy our reporting obligations and/or we may not be able to readily determine and accordingly report any changes in our results of operations as promptly as other listed companies.

Further, as a publicly listed company, we will need to maintain and improve the effectiveness of our disclosure controls and procedures and internal control over financial reporting, including keeping adequate records of daily transactions. In order to maintain and improve the effectiveness of our disclosure controls and procedures and internal control over financial reporting, significant resources and management attention will be required. As a result, our management's attention may be diverted from our business concerns, which may adversely affect our business, prospects, results of operations and financial condition. In addition, we may need to hire additional legal and accounting staff with appropriate experience and technical accounting knowledge, but we cannot assure you that we will be able to do so in a timely and efficient manner.

### 69. Compliance with provisions of Foreign Account Tax Compliance Act may affect payments on the Equity Shares.

The U.S. "Foreign Account Tax Compliance Act" (or "FATCA") imposes a new reporting regime and potentially, imposes a 30% withholding tax on certain "foreign pass thru payments" made by certain non-U.S. financial institutions (including intermediaries).

If payments on the Equity Shares are made by such non-U.S. financial institutions (including intermediaries), this withholding may be imposed on such payments if made to any non-U.S. financial institution (including an intermediary) that is not otherwise exempt from FATCA or other holders who do not provide sufficient identifying information to the payer, to the extent such payments are considered "foreign pass thru payments". Under current guidance, the term "foreign pass thru payment" is not defined and it is therefore not clear whether and to what extent payments on the Equity Shares would be considered "foreign pass thru payments". The United States has entered into intergovernmental agreements with many jurisdictions (including India) that modify the FATCA withholding regime described above. It is not yet clear how the intergovernmental agreements between the United States and these jurisdictions will address "foreign pass thru payments" and whether such agreements will require us or other financial institutions to withhold or report on payments on the Equity Shares to the extent they are treated as "foreign pass thru payments". Prospective investors should consult their tax advisors regarding the consequences of FATCA, or any intergovernmental agreement or non-U.S. legislation implementing FATCA, to their investment in Equity Shares.

# 70. Significant differences exist between Ind AS and other accounting principles, such as Indian GAAP, U.S. GAAP and IFRS which investors may be more familiar with and may consider material to their assessment of our financial condition.

Our Restated Consolidated Summary Statements for Fiscals 2019, 2020 and 2021 and six months period ended September 2021, have derived from consolidated audited financial statements prepared in accordance with Ind AS or Ind AS 34 as applicable and restated in accordance with ICDR and Guidance

note. Ind AS differs in certain significant respects from Indian GAAP, IFRS, U.S. GAAP and other accounting principles with which prospective investors may be familiar in other countries. If our Restated Consolidated Summary Statements were to be prepared in accordance with such other accounting principles, our results of operations, cash flows and financial position may be substantially different. Prospective investors should review the accounting policies applied in the preparation of our financial statements, and consult their own professional advisers for an understanding of the differences between these accounting principles and those with which they may be more familiar. Any reliance by persons not familiar with Indian accounting practices on the financial disclosures presented in this Draft Red Herring Prospectus should be limited accordingly.

# 71. Rights of shareholders of companies under Indian law may be more limited than under the laws of other jurisdictions.

Our Articles of Association, composition of our Board, Indian laws governing our corporate affairs, the validity of corporate procedures, directors' fiduciary duties, responsibilities and liabilities, and shareholders' rights may differ from those that would apply to a company in another jurisdiction. shareholders' rights under Indian law may not be as extensive and widespread as shareholders' rights under the laws of other countries or jurisdictions. Investors may face challenges in asserting their rights as shareholder in an Indian company than as shareholders of an entity in another jurisdiction.

#### **SECTION III: THE OFFER**

The following table sets forth details of the Offer:

<b>Equity Shares Offered</b>	
Offer of Equity Shares	[●] Equity Shares, aggregating to ₹ [●] lakhs
of which:	
Fresh Issue <sup>(1)*</sup>	[●] Equity Shares aggregating to ₹ 40,000 lakhs
Offer for Sale <sup>(2)</sup>	Up to 11,08,037 Equity Shares aggregating up to ₹[•] lakhs
The Offer of which consists of:	
QIB Portion	Not more than [●] Equity Shares aggregating up to ₹[●] lakhs
of which:	
(i) Anchor Investor Portion <sup>(3)</sup>	[•] Equity Shares
(ii) Net QIB Portion (assuming the Anchor Investor Portion is fullysubscribed)	[•] Equity Shares
of which:	
(iii) Mutual Fund Portion	[•] Equity Shares
(iv) Balance for all QIBs including Mutual Funds	[•] Equity Shares
Non-Institutional Portion <sup>(4)</sup>	Not less than [●] Equity Shares aggregating up to ₹[●] lakhs
Retail Portion <sup>(5)</sup>	Not less than [●] Equity Shares aggregating up to ₹[●] lakhs
Pre and post-Offer Equity Shares	
Equity Shares outstanding prior to the Offer	1,87,75,500 Equity Shares
Equity Shares outstanding after the Offer	[●] Equity Shares
Use of Net Proceeds	Please refer to 'Objects of the Offer' on page 103.

<sup>\*</sup>Our Company, in consultation with the BRLMs, may consider a Pre-IPO Placement. If the Pre-IPO Placement is completed, the Fresh Issue will be reduced to the extent of such Pre-IPO Placement, subject to the Offer constituting at least [•]% of the post-Offer paid up Equity Share capital of our Company.

(2) The Selling Shareholders have agreed for the Offer for Sale as follows:

S. No.	Name of the Shareholder	Number of Equity Shares offered in the Offer for Sale	Date of the consent letter to participate in the Offer for Sale	Date of corporate action / board resolution / power of attorney
1	Yashovardhan Saboo	Up to 2,75,000	December 22, 2021	-
2	KDDL Limited	Up to 5,00,000	December 22, 2021	December 21, 2021
3	Mahen Distribution Limited	Up to 50,000	December 22, 2021	December 22, 2021
4	Saboo Ventures LLP	Up to 1,50,000	December 22, 2021	December 22, 2021
5	Anuradha Saboo	Up to 60,000	December 22, 2021	-
6	Jai Vardhan Saboo	Up to 15,000	December 22,2021	December 31, 2021
7	VBL Innovations Private Limited	Up to 10,500	December 22,2021	December 29, 2021
8	Anil Khanna	Up to 6,250	December 7, 2021	January 7, 2022
9	Nagarajan Subramanian	Up to 19,231	December 22, 2021	January 6, 2022
10	C. Raja Sekhar	Up to 10,556	December 18,2021	January 6, 2022
11	Karan Singh Bhandari	Up to 3,000	December 22,2021	January 7, 2022
12	Harsh Vardhan Bhuwalka	Up to 2,125	December 22, 2021	January 7, 2022
13	Anand Vardhan	Up to 2,125	December 22,2021	January 7, 2022

<sup>(1)</sup> The Offer has been authorized by a resolution of our Board of Directors at their meeting held on December 1, 2021. Further, our Board has taken on record the consent of the Selling Shareholders for participation in the Offer for Sale on December 30, 2021 and the fresh issue has been authorised by a special resolution of our shareholders dated January 18, 2022.

S. No.	Name of the Shareholder	Number of Equity Shares offered in the Offer for Sale	Date of the consent letter to participate in the Offer for Sale	Date of corporate action / board resolution / power of attorney
	Bhuwalka			
14	Shalini Bhuwalka	Up to 2,125	December 22,2021	January 7, 2022
15	Manju Bhuwalka	Up to 2,125	December 22,2021	January 7, 2022
	Total	Up to <b>11,08,037</b>		

Each of the Selling Shareholders has severally and not jointly confirmed that their respective Offered Shares have been held by them for a period of at least one year prior to the date of filing of this Draft Red Herring Prospectus with SEBI or have resulted from a bonus issue on Equity Shares held for a period of at least one year prior to the date of filing of this Draft Red Herring Prospectus, and are eligible for being offered for sale in the Offer, in terms of Regulation 8 of the SEBI ICDR Regulations.

- Our Company and the Selling Shareholders, in consultation with the BRLMs, may allocate up to 60% of the QIB Portion to Anchor Investors on a discretionary basis. One-third of the Anchor Investor Portion shall be reserved for domestic Mutual Funds, subject to valid Bids being received from domestic Mutual Funds at or above the Anchor Investor Allocation Price. In the event of under-subscription in the Anchor Investor Portion, the remaining Equity Shares shall be added to the Net QIB Portion. For details, see "Offer Procedure" on page 433.
- (4) Subject to valid Bids being received at or above the Offer Price, under-subscription, if any, in the Non-Institutional Portion or the Retail Portion, would be allowed to be met with spill over from any other category or combination of categories of Bidders at the discretion of our Company and the Selling Shareholders, in consultation with the BRLMs and the Designated Stock Exchange. Under-subscription, if any, in the Net QIB Portion would not be allowed to be met with spill-over from other categories or a combination of categories. In the event of undersubscription in the Offer, subject to receiving minimum subscription for 90% of the Fresh Issue and compliance with Rule 19(2)(b) of the Securities Contracts (Regulation) Rules, 1957, Equity Shares will be Allotted first towards the Fresh Issue from the valid bid followed by Allotment of Equity Shares offered by Selling Shareholders proportion of Equity Shares offered by them in the Offer for Sale. In case our Company fails to get minimum subscription of 90%, we shall refund the application monies, as applicable, within 4 days of the Bid Closing Date.
- Allocation to all categories, except the Anchor Investor Portion and the Retail Portion, shall be made on a proportionate basis subject to valid Bids received at or above the Offer Price, as applicable. The allocation to each Retail Individual Bidder shall not be less than the minimum Bid Lot, subject to availability of Equity Shares in the Retail Portion and the remaining available Equity Shares, if any, shall be allocated on a proportionate basis. Allocation to Anchor Investors shall be on a discretionary basis in accordance with the SEBI ICDR Regulations. For further details, see "Offer Procedure" on page 433. For details of the terms of the Offer, see "Terms of the Offer" on page 422.

#### SUMMARY RESTATED CONSOLIDATED SUMMARY STATEMENTS

The following tables set forth the summary financial information derived from the Restated Consolidated Summary Statements for the six months period ended September 30, 2021, and years ended March 31, 2021, March 31, 2020 and March 31, 2019. The summary financial information presented below should be read in conjunction with "Financial Statements" and "Management's Discussion and Analysis of Financial Condition and Results of Operations" on pages 259 and 355.

[The remainder of this page has intentionally been left blank]

### SUMMARY STATEMENT OF ASSETS AND LIABILITIES

(₹ In lakhs)

(₹ In la				(₹ In lakhs)
Particulars	As at September 30, 2021	As at March 31, 2021	As at March 31, 2020	As at March 31, 2019
ASSETS				
Non-current assets				
Property, plant and equipment	3,102.07	3,068.32	3,059.35	2,121.77
Capital work-in-progress	315.16	375.73	69.88	440.02
Intangible assets	64.16	64.48	80.94	57.45
Right-of-use assets	7,673.71	7,928.32	9,340.92	6,790.50
Intangible assets under development	-	5.61	5.61	38.21
Investment in joint venture	148.07	80.07	66.57	-
Financial assets				
- Loans	11.86	9.79	4.80	7.23
- Other financial assets	1,144.94	889.10	836.04	1,017.04
Non-current tax assets (net)	147.30	147.43	144.63	123.24
Deferred tax assets (net)	936.85	866.25	806.98	818.82
Other non-current assets	120.48	116.49	214.72	298.13
Total non-current assets	13,664.60	13,551.59	14,630.44	11,712.41
Current assets				
Inventories	21,151.81	19,777.12	21,859.01	20,556.94
Financial assets				
- Trade receivables	618.13	1,218.04	938.32	891.61
- Cash and cash equivalents	3,193.51	1,830.83	983.60	756.76
- Other bank balances	724.31	220.47	109.99	120.97
- Loans	36.09	18.13	14.19	11.61
- Other financial assets	570.72	1,011.70	1,278.58	680.81
Other current assets	1,665.71	1,576.50	2,381.52	2,161.45
Total current assets	27,960.28	25,652.79	27,565.21	25,180.15
Total assets	41,624.88	39,204.38	42,195.65	36,892.56
EQUITY AND LIABILITIES				
Equity				
Equity share capital	1,831.76	1,821.28	1,821.28	1,690.17
Other equity	14,218.69	13,740.08	13,165.50	11,350.26
Equity attributable to owners of the Company	16,050.45	15,561.36	14,986.78	13,040.43
Non-controlling interest	0.00	0.00	0.00	0.00
Total equity	16,050.45	15,561.36	14,986.78	13,040.43
Liabilities				
Non-current liabilities				
Financial liabilities				
- Borrowings	2,365.19	1,708.22	1,575.94	1,620.46
- Lease liabilities	6,831.13	6,888.66	7,963.38	5,295.40
- Other financial liabilities	52.81	90.00	94.52	48.86
Provisions	147.58	157.09	130.04	110.23
Total non-current liabilities	9,396.71	8,843.97	9,763.88	7,074.95
Current liabilities				
Financial liabilities				
- Borrowings	3,479.91	3,490.61	5,998.75	6,086.06
- Lease liabilities	2,118.71	1,913.60	1,890.74	1,903.13
-Trade payables				
-total outstanding dues of micro enterprises and small enterprises	52.96	0.72	1.93	-

### SUMMARY STATEMENT OF ASSETS AND LIABILITIES

(₹ In<u>lakhs)</u>

				( t In tentils)
Particulars	As at September 30, 2021	As at March 31, 2021	As at March 31, 2020	As at March 31, 2019
-total outstanding dues of creditors other than micro enterprises and small enterprises	8,239.31	7,198.63	7,241.34	6,761.05
- Other financial liabilities	897.63	971.03	979.03	929.69
Other current liabilities	1,023.62	916.91	1,057.84	654.29
Provisions	305.15	249.45	237.36	135.53
Current tax liabilities (net)	60.43	58.10	38.00	307.43
Total current liabilities	16,177.72	14,799.05	17,444.99	16,777.18
Total liabilities	25,574.43	23,643.02	27,208.87	23,852.13
Total equity and liabilities	41,624.88	39,204.38	42,195.65	36,892.56

### SUMMARY STATEMENT OF PROFIT AND LOSS

(₹ *In lakhs except restated earning per equity shares*)

(₹ In lakhs except restated earning per equi				
Particulars	Six months period ended September 30, 2021	Year ended March 31, 2021	Year ended March 31, 2020	Year ended March 31, 2019
Revenue from operations	22,331.40	38,657.07	45,784.91	44,352.90
Other income	754.60	1,657.16	315.65	156.73
Total Income (I)	23,086.00	40,314.23	46,100.56	44,509.63
Expenses				
Purchase of stock-in-trade	17,547.53	26,084.91	34,205.38	34,988.34
Changes in inventory of stock-in-trade	(1,374.69)	2,081.89	(1,302.07)	(3,453.65)
Employee benefits expense	1,928.78	2,920.31	3,317.02	3,312.52
Finance costs	760.34	1,698.21	1,962.89	1,611.95
Depreciation and amortization expense	1,440.67	3,135.91	3,278.90	2,566.21
Other expenses	2,276.82	3,596.77	4,406.44	3,836.47
Total expenses (II)	22,579.45	39,518.00	45,868.56	42,861.84
Restated profit before share of joint venture and tax (III= I-II)	506.55	796.23	232.00	1,647.79
Share of Profit/(Loss) of joint venture (net of income tax) (IV)	(7.00)	13.50	(33.43)	-
Restated Profit before tax (V= III-IV)	499.55	809.73	198.57	1,647.79
Tax expense, comprising:				
- Current tax	193.83	289.43	319.41	983.68
- Deferred tax (credit)/charge	(69.69)	(58.23)	12.56	(324.77)
Total tax expense (VI)	124.14	231.20	331.97	658.91
Restated Profit/(loss) for the period / year (VII = V-VI)	375.41	578.53	(133.40)	988.88
Other comprehensive income				
Items that will not be reclassified to profit or loss				
- Re-measurement of loss on defined benefit plans	(3.53)	(4.99)	(2.85)	(29.76)
- Income tax relating to items that will not be re- classified to profit and loss	0.91	1.04	0.72	10.40
Restated other comprehensive (loss) for the period / year	(2.62)	(3.95)	(2.13)	(19.36)
Restated total comprehensive Income/(loss) for the period / year	372.79	574.58	(135.53)	969.52
Restated earnings/(loss) per Equity Share [nominal value of ₹ 10 (previous period/year ₹ 10)]				
Basic (₹)	2.06*	3.18	(0.75)	5.22
Diluted (₹)	2.06*	3.15	(0.75)	5.22
*not annualised for the six months period ended September 30, 2021				

### SUMMARY STATEMENT OF CASH FLOWS

(₹ In lakhs)

(₹ In				
PARTICULARS	Six months	Year ended	Year ended	Year ended
	period ended	March 31,	March 31,	March 31,
	September 30, 2021	2021	2020	2019
A. OPERATING ACTIVITIES	2021			
Restated Profit before tax	499.55	809.73	198.57	1,647.79
Adjustments to reconcile profit before tax to	477.55	007.73	170.57	1,047.77
net cash flows:				
Depreciation and amortization expense	1,440.67	3,135.91	3,278.90	2,566.21
Property, plant and equipment written off and loss	15.31	34.60	91.38	-
on sale of property, plant & equipment				
Profit on disposals of property, plant and	-	(5.31)	-	-
equipment	554.55	1 500 05	1.0.62.00	1 (11 05
Interest expense	754.57	1,689.95	1,962.89	1,611.95
Interest income	(106.71)	(110.34)	(113.93)	(96.84)
Provisions/liabilities no longer required written back	(82.46)	(75.64)	(110.59)	(58.87)
Share of loss/(profit) of joint venture	7.00	(13.50)	33.43	
Share options lapsed	(9.41)	(13.30)	(18.11)	(7.81)
Unrealized foreign exchange (gain) / loss	(25.44)	(55.00)	68.67	(22.76)
Rent waiver on lease liabilities	(531.15)	(1,402.22)	-	-
Gain on termination of lease contracts	(1.09)	(60.79)	(83.88)	-
Allowance for bad and doubtful debts	(33.19)	(2.90)	105.38	-
Allowance for bad and doubtful advances	-	22.85	-	-
Advances / deposits / Bad debts written off	45.66	51.76	63.50	38.41
Cash generated from operations before	1,973.31	4,019.10	5,476.21	5,678.08
working capital changes				
Movements in working capital: (Increase)/decrease in inventories	(1 274 60)	2,081.89	(1.202.07)	(2.452.65)
(Increase) in loans	(1,374.69) (20.03)	(8.93)	(1,302.07) (0.15)	(3,453.65) (12.89)
(Increase)/decrease in other financial assets	272.47	190.49	(347.07)	(511.21)
(Increase)/decrease in other assets	(105.59)	808.79	(477.07)	(81.60)
(Increase)/decrease in trade receivables	606.94	(315.19)	(152.10)	(245.99)
Increase in provisions	42.66	34.15	118.79	71.06
Increase/(decrease) in trade payables	1,178.66	21.26	426.32	(880.71)
(Decrease)/Increase in other financial liabilities	(62.92)	(125.14)	64.33	409.89
(Decrease)/Increase in other current liabilities	126.76	(87.47)	501.35	(348.90)
Cash flow from operations	2,637.57	6,618.95	4,308.55	624.08
Income tax paid (net)	(191.37)	(272.13)	(610.23)	(739.72)
Net cash flow from /(used in) operating	2,446.20	6,346.82	3,698.32	(115.64)
activities (A)				
B. INVESTING ACTIVITIES  Acquisition of property, plant and equipment	(377.75)	(959.51)	(1,426.43)	(1,298.09)
(including intangible assets, capital work in	(377.73)	(939.31)	(1,420.43)	(1,296.09)
progress, intangible assets under development				
and capital advances)				
Proceeds from sale of property, plant and	12.67	15.00	78.61	0.65
equipment				
Payment towards purchase of investments	(75.01)	-	(100.00)	-
Investment in bank deposits (having original	(509.84)	(74.70)	(24.80)	94.06
maturity of more than three months)				
Interest received	26.69	15.53	16.52	13.14
Net cash (used in) investing activities (B)	(923.24)	(1,003.68)	(1,456.10)	(1,190.24)
C. FINANCING ACTIVITIES	105.70		2 100 00	2.017.00
Proceeds from issue of Equity Share capital (including premium)	125.70	-	2,100.00	2,917.98
Proceeds from non-current borrowings	1,265.85	1,145.89	602.17	384.10
Repayment of non-current borrowings	(252.69)	(848.75)	(784.85)	(213.32)
Proceeds from current borrowings having maturity period more than 3 months	56.82	218.30	237.11	73.99
maturity period more than 3 months				

### SUMMARY STATEMENT OF CASH FLOWS

(₹ In lakhs)

D. D. D. C. L. D. C.	<u> </u>			(< In takns)
PARTICULARS	Six months	Year ended	Year ended	Year ended
	period ended	March 31,	March 31,	March 31,
	September 30,	2021	2020	2019
	2021			
Repayment of current borrowing having maturity	(160.08)	(212.60)	(97.40)	(64.26)
period more than 3 months				
Proceeds from/repayments of current borrowings	(263.64)	(2,678.70)	(88.86)	1,195.73
(net)				
Payment of principal portion of lease liabilities	(205.24)	(474.52)	(2,094.82)	(1,359.85)
Interest paid on lease liabilities	(496.08)	(1,056.90)	(1,072.25)	(846.56)
Interest paid - others	(230.92)	(588.63)	(816.48)	(754.08)
Net cash flow from / (used in) financing	(160.28)	(4,495.91)	(2,015.38)	1,333.73
activities (C)				
NET INCREASE IN CASH AND CASH	1,362.68	847.23	226.84	27.85
EQUIVALENTS (A+B+C)				
Cash and cash equivalents at the beginning of	1,830.83	983.60	756.76	728.91
the period / year	·			
Cash and cash equivalents at the end of the	3,193.51	1,830.83	983.60	756.76
period / year				

#### **GENERAL INFORMATION**

Our Company was incorporated as a public company on November 5, 2007, as 'Kamla Retail Limited' under the Companies Act, 1956, pursuant to a certificate of incorporation dated November 5, 2007, issued by the Assistant Registrar of Companies, Punjab, Himachal Pradesh, and Chandigarh. Our Company was granted certificate for commencement of business on November 16, 2007, by the Assistant Registrar of Companies, Punjab, Himachal Pradesh, and Chandigarh. Subsequently, pursuant to a special resolution passed by our shareholders on March 2, 2012, the name of our Company was changed to 'Ethos Limited', and a fresh certificate of incorporation dated March 5, 2012, was issued by the Registrar of Companies, Himachal Pradesh.

For details, see "History and Certain Corporate Matters" on page 216.

#### **Registered Office**

Plot No. 3, Sector – III Parwanoo – 173 220 Himachal Pradesh

#### **Corporate Office**

Kamla Centre S.C.O. 88-89 Sector 8-C, Madhya Marg Chandigarh – 160 009

#### **Corporate Identity and Registration Number**

Corporate Identity Number: U52300HP2007PLC030800

Registration Number: 030800

#### Address of the RoC

Registrar of Companies, Himachal Pradesh 1<sup>st</sup> Floor, Corporate Bhawan Plot No. 4-B, Sector 27-B Chandigarh – 160 019

#### **Board of Directors**

As of the date of this Draft Red Herring Prospectus, the composition of our Board is as disclosed below:

Name	Designation	DIN	Address
Yashovardhan Saboo	Managing Director	00012158	House No. 1, Sector 5, Chandigarh – 160 008
Anil Khanna	Independent Director	00012232	House No. 515, Sector 36-B, Chandigarh –
			160 036
Nagarajan Subramanian	Independent Director	02406548	2 <sup>nd</sup> Floor, Sanskriti 8, Dongersi Road,
			Walkeshwar, Mumbai, Maharashtra – 400 006
Neelima Tripathi	Independent Director	07588695	19, Central Lane, Bengali Market, New Delhi
			- 110 001
Sundeep Kumar	Independent Director	02750717	A-176A, Sushant Lok Phase – I, Gurgaon,
			Haryana – 122 001
Dilpreet Singh	Independent Director	03042448	House No. 1347, Chakarpur, D.L.F. Phase – 4,
			Block – B, Gurgaon, Haryana – 122 002
Mohaimin Altaf	Independent Director	08080751	4D, Sagar Apartment, Tilak Marg, New Delhi
			- 110 001
Manoj Gupta	Executive Director	08700786	House No. 6072, Modern Housing Complex,
			Manimajra, Chandigarh – 160 101
Patrik Paul Hoffmann	Non-Independent Director	09208027	Rue Abraham – Robert 62A, 2300 LA, Chaux-
			de-Fomds, Switzerland

For further details of our Board, see "Our Management" beginning on page 225.

#### **Company Secretary and Compliance Officer**

Anil Kumar is the Compliance Officer and the Company Secretary of our Company. His contact details are as follows:

#### **Anil Kumar**

House No. 2241 Sector 66 Mohali, Punjab 160 059

**Telephone**: + (91) 9780687553

E-mail: anil.dhiman@ethoswatches.com

#### **Investor Grievances**

Investors can contact our Company Secretary and Compliance Officer, the Book Running Lead Managers or the Registrar to the Offer in case of any pre-Offer or post-Offer related problems, such as non-receipt of letters of Allottment, non-credit of Allotted Equity Shares in the respective beneficiary account, non-receipt of refund orders or non-receipt of funds by electronic mode, etc.

All Offer related grievances, other than that of Anchor Investors, may be addressed to the Registrar to the Offer with a copy to the relevant Designated Intermediary to whom the Bid cum Application Form was submitted. The Bidder should give full details such as name of the sole or first Bidder, Bid cum Application Form number, Bidder's DP ID, Client ID, UPI ID, PAN, date of submission of the Bid cum Application Form, address of the Bidder, number of Equity Shares applied for, the name and address of the Designated Intermediary where the Bid cum Application Form was submitted by the Bidder and ASBA Account number (for Bidders other than RIBs using the UPI Mechanism) in which the amount equivalent to the Bid Amount was blocked or the UPI ID in case of RIBs using the UPI Mechanism.

Further, the Bidder shall also enclose a copy of the Acknowledgment Slip or provide the acknowledgment number received from the Designated Intermediaries in addition to the information mentioned hereinabove. All grievances relating to Bids submitted through Registered Brokers may be addressed to the Stock Exchanges with a copy to the Registrar to the Offer. The Registrar to the Offer shall obtain the required information from the SCSBs for addressing any clarifications or grievances of ASBA Bidders.

All Offer-related grievances of the Anchor Investors may be addressed to the Registrar, giving full details such as the name of the sole or first Bidder, Anchor Investor Application Form number, Bidders' DP ID, Client ID, PAN, date of the Anchor Investor Application Form, address of the Bidder, number of the Equity Shares applied for, Bid Amount paid on submission of the Anchor Investor Application Form and the name and address of the Book Running Lead Managers where the Anchor Investor Application Form was submitted by the Anchor Investor.

# **Book Running Lead Managers**

## **Emkay Global Financial Services Limited**

The Ruby, 7th Floor, Senapati Bapat Marg Dadar (West), Mumbai – 400 028

Maharashtra, India

**Telephone**: +91 22 66121212 **E-mail**: ethos.ipo@emkayglobal.com **Website**: www.emkayglobal.com

Investor Grievance ID: ibg@emkayglobal.com Contact Person: Deepak Yadav/ Pranav Nagar SEBI Registration No.: INM000011229

## InCred Capital Wealth Portfolio Managers Private Limited

1203, 12th Floor, B Wing, The Capital, Bandra Kurla Complex, Bandra East,

Mumbai 400 051

**Telephone**: +91 22 6844 6100 **E-mail**: ethos.ipo@incredcapital.com **Website**: www.incredsecurities.com

Investor Grievance ID: customer.grievance@incredcapital.com

Contact Person: Sreesankar R

**SEBI Registration No.**: INM000012865

# Inter-se allocation of responsibilities among the Book Running Lead Managers

The following table sets forth the inter-se allocation of responsibilities for various activities among the Book Running Lead Managers:

S. No.	Activities	Responsibility	Coordinator
1.	Due diligence of the Company including its operations/management/business plans/legal etc. Drafting and design of this Draft Red Herring Prospectus, the Red Herring Prospectus, Prospectus, abridged prospectus and application form. The Lead	Emkay & InCred	Emkay
	Managers shall ensure compliance with stipulated requirements and completion of prescribed formalities with the Stock Exchanges, RoC and SEBI including finalization of Prospectus and RoC filing		
2.	Capital structuring with the relative components and formalities such as type of instruments, size of issue, allocation between primary and secondary, etc.	Emkay & InCred	Emkay
3.	Assisting, Reviewing and approval of all statutory advertisement	Emkay & InCred	Emkay
4.	Reviewing and approval of all publicity material other than statutory advertisement as mentioned above including corporate advertising, brochure, etc. and filing of media compliance report	Emkay & InCred	Emkay
5.	Appointment of intermediaries - Registrar to the Offer, advertising agency, Banker(s) to the Offer, Sponsor Bank, printer and other intermediaries, including coordination of all agreements to be entered into with such intermediaries	Emkay & InCred	Emkay
6.	Preparation of road show presentation and frequently asked questions	Emkay & InCred	InCred
7.	International institutional marketing of the Offer, which will cover, inter alia: Marketing strategy; Finalizing the list and division of investors for one-to-one meetings; and Finalizing road show and investor meeting schedule	Emkay & InCred	Emkay
8.	Domestic institutional marketing of the Offer, which will cover, inter alia: Marketing strategy; Finalizing the list and division of investors for one-to-one meetings; and Finalizing road show and investor meeting schedule	Emkay & InCred	InCred
9.	Non-institutional marketing of the Offer, which will cover, inter alia, Finalising media, marketing and public relations strategy including list of frequently asked questions at retail road shows; Finalising centres for holding conferences for brokers, etc.; Follow-up on distribution of publicity and Offer material including application form, the Prospectus and deciding on the quantum of the Offer material; and Finalising collection centres	Emkay & InCred	InCred
10.	Retail marketing of the Offer, which will cover, inter alia, Finalising media, marketing and public relations strategy including list of frequently asked questions at retail road shows; Finalising centres for holding conferences for brokers, etc.; Follow-up on distribution of publicity and Offer material including application form, the Prospectus and deciding on the quantum of the Offer material; and Finalising collection centres	Emkay & InCred	Emkay

S. No.	Activities	Responsibility	Coordinator
11.	Coordination with Stock Exchanges for book building software, bidding terminals, mock trading, payment of 1% security deposit, anchor coordination, anchor CAN and intimation of anchor allocation	Emkay & InCred	InCred
12.	Managing the book and finalization of pricing in consultation with the Company and Selling Shareholder	Emkay & InCred	InCred
13.	Post bidding activities including management of escrow accounts, coordinate non- institutional allocation, coordination with Registrar, SCSBs, Sponsor Banks and other Bankers to the Offer, intimation of allocation and dispatch of refund to Bidders, etc. Other post-Offer activities, which shall involve essential follow-up with Bankers to the Offer and SCSBs to get quick estimates of collection and advising Company about the closure of the Offer, based on correct figures, finalisation of the basis of allotment or weeding out of multiple applications, listing of instruments, dispatch of certificates or demat credit and refunds, payment of STT on behalf of the Selling Shareholders and coordination with various agencies connected with the post-Offer activity such as Registrar to the Offer, Bankers to the Offer, Sponsor Bank, SCSBs including responsibility for underwriting arrangements, as applicable.  Coordinating with Stock Exchanges and SEBI for submission of all post-Offer reports including the final post-Offer report to SEBI, release of 1% security deposit post closure of the Offer	Emkay & InCred	InCred

# **Legal Counsel to the Offer**

## Link Legal

Aiwan-e-Ghalib Complex Mata Sundri Lane New Delhi – 110 002

**Telephone**: +91 11 4651 1000 **E-mail**: project.emerge@linklegal.in

# **Legal Counsel to KDDL Limited**

# Crawford Bayley & Co. Advocates & Solicitors

State Bank Buildings N.G. N. Vaidya Marg Fort, Mumbai 400 023 Maharashtra, India

# **Statutory Auditor to our Company**

# S.R. Batliboi & Co. LLP, Chartered Accountants

4<sup>th</sup> Floor, Office 405, World Mark-2 Asset No. 8, IGI Airport Hospitality District

Aerocity, New Delhi – 110 037

**Email**: sbrc@srb.in **Telephone**: 011-46819500

Firm registration number: 301003E/E300005

Peer review number: 13326

#### **Changes in Statutory Auditors**

Particulars	Date of change	Reason for change
S.R. Batliboi & Co. LLP, Chartered Accountants  4 <sup>th</sup> Floor, Office 405, World Mark-2 Asset No. 8, IGI Airport Hospitality District Aerocity, New Delhi – 110 037  Email: sbrc@srb.in Telephone: 011-46819500 Firm registration number: 301003E/E300005 Peer review number: 13326	September 2, 2019	Appointment as Statutory Auditor
BSR & Co. LLP, Chartered Accountants Building No. 10, 8 <sup>th</sup> Floor, Tower-B DLF Cyber City, Phase – II Gurgaon, Haryana – 122 002 Email: gmahajan@bsraffiliates.com Telephone: +91 124 719 1000 Firm registration number: 101248/W-100022 Peer review number: 011748	June 30, 2019	Cessation as statutory auditor due to retirement.

# Registrar to the Offer

# Kfin Technologies Private Limited

Selenium, Tower B, Plot No- 31 and 32, Financial District, Nanakramguda, Serilingampally, Hyderabad, Rangareedi,

Telangana, India

**Telephone**: +91 40 6716 2222/ 1800 309 4001

**E-mail**: ethosltd@kfintech.com **Website**: www.kfintech.com

Investor Grievance ID: einward.ris@kfintech.com

**Contact Person**: M Murali Krishna **SEBI Registration No.**: INR000000221

## **Syndicate Members**

 $[\bullet]$ 

**Public Offer Bank** 

 $[\bullet]$ 

**Refund Bank** 

[ullet]

**Sponsor Bank** 

[•]

Banker(s) to our Company

IDBI Bank

S.C.O.-72-73, Sector-17 B, Chandigarh

Telephone: +91 172 5059730 Email: Nikunj.bharti@idbi.co.in

Bank of Maharashtra

45/47 Janamangal M S Marg Fort

Mumbai 400001

Telephone: +91 22-22677852 Email: bom2@mahabank.co.in **HDFC Bank Limited** 

S.C.O. -74-75, Sector 8C, Chandigarh, 160018

**Telephone**: +91 9888333363 **Email:** sanketk.sharma@hdfcbank.com

Jammu & Kashmir Bank Limited
Phase 2, Sector 54 Mohali

**Telephone:** + 91 9796400133 **Email:** mohali@jkbmail.com

#### **Designated Intermediaries**

#### **Self-Certified Syndicate Banks**

The list of **SCSBs** notified by **SEBI** for the **ASBA** process available http://www.sebi.gov.in/sebiweb/other/OtherAction.do?doRecognised=yes, or at such other website as may be prescribed by SEBI from time to time. A list of the Designated SCSB Branches with which an ASBA Bidder (other than a RIB using the UPI Mechanism), not Bidding through Syndicate/Sub Syndicate or through a Registered Broker, RTA or CDP may submit the Bid cum Application Forms, is available at https://www.sebi.gov.in/sebiweb/other/OtherAction.do?doRecognisedFpi=yes&intmId=34, or at such other websites as may be prescribed by SEBI from time to time.

## SCSBs and mobile applications enabled for UPI Mechanism

In accordance with SEBI Circular No. SEBI/HO/CFD/DIL2/CIR/P/2019/76 dated June 28, 2019 and SEBI Circular No. SEBI/HO/CFD/DIL2/CIR/P/2019/85 dated July 26, 2019, RIBs Bidding using the UPI Mechanism may apply through the SCSBs and mobile applications whose names appears on the website of the SEBI (https://www.sebi.gov.in/sebiweb/other/OtherAction.do?doRecognisedFpi=yes&intmId=40) and (https://www.sebi.gov.in/sebiweb/other/OtherAction.do?doRecognisedFpi=yes&intmId=43) respectively, as updated from time to time.

## **Syndicate SCSB Branches**

In relation to Bids (other than Bids by Anchor Investor and RIBs) submitted under the ASBA process to a member of the Syndicate, the list of branches of the SCSBs at the Specified Locations named by the respective SCSBs to receive deposits of Bid cum Application Forms from the members of the Syndicate is available on the website of the SEBI (https://www.sebi.gov.in/sebiweb/other/OtherAction.do?doRecognisedFpi=yes&intmId=35) and updated from time to time or any other website prescribed by SEBI from time to time. For more information on such branches collecting Bid cum Application Forms from the Syndicate at Specified Locations, see the website of the SEBI https://www.sebi.gov.in/sebiweb/other/OtherAction.do?doRecognisedFpi=yes&intmId=35 as updated from time to time or any other website prescribed by SEBI from time to time.

# **Registered Brokers**

Bidders can submit ASBA Forms in the Offer using the stock broker network of the stock exchange, i.e. through the Registered Brokers at the Broker Centres. The list of the Registered Brokers, including details such as postal address, telephone number and e-mail address, is provided on the websites of the Stock Exchanges at https://www.bseindia.com/ and https://www.nseindia.com, as updated from time to time.

#### **RTAs**

The list of the RTAs eligible to accept ASBA Forms at the Designated RTA Locations, including details such as address, telephone number and e-mail address, is provided on the websites of the Stock Exchanges at <a href="https://www.bseindia.com/Static/Markets/PublicIssues/RtaDp.aspx">https://www.bseindia.com/Static/Markets/PublicIssues/RtaDp.aspx</a> and <a href="https://www.nseindia.com/products/consent/equities/ipos/asba-procedures.htm">https://www.nseindia.com/products/consent/equities/ipos/asba-procedures.htm</a>, as updated from time to time.

#### **Collecting Depository Participants**

The list of the CDPs eligible to accept ASBA Forms at the Designated CDP Locations, including details such as name and contact details, is provided on the website of the Stock Exchanges at http://www.bseindia.com/Static/Markets/PublicIssues/RtaDp.aspx and http://www.nseindia.com/products/content/equities/ipos/asba\_procedures.htm, as updated from time to time.

## **Expert to the Offer**

Except as stated below, our Company has not obtained any expert opinions:

Our Company has received written consent dated January 21, 2022, from S.R. Batliboi & Co. LLP, Chartered Accountants, to include their name as required under section 26 (1) of the Companies Act, 2013 read with SEBI ICDR Regulations, in this Draft Red Herring Prospectus, and as an "expert" as defined under section 2(38) of the

Companies Act to the extent and in their capacity as our Statutory Auditor, and in respect of their (i) examination report, dated January 19, 2022 on our Restated Consolidated Summary Statements; and (ii) their report dated January 19, 2022 on the Statement of Special Tax Benefits in this Draft Red Herring Prospectus and such consent has not been withdrawn as on the date of this Draft Red Herring Prospectus.

However, the term "expert" shall not be construed to mean an "expert" as defined under the U.S. Securities Act.

Our Company has received written consent dated January 21, 2022 from Predecessor Auditor i.e. B S R & Co. LLP, Chartered Accountants, to include their name as required under section 26 (1) of the Companies Act, 2013 read with SEBI ICDR Regulations, in this Draft Red Herring Prospectus, and as an "expert" as defined under section 2(38) of the Companies Act to the extent and in their capacity as our Predecessor Auditor, and in respect of their (i) examination report, dated January 19, 2022 on our Restated Consolidated Summary Statements for Financial Year, 2018-19; and (ii) their report dated January 19, 2022 on and such consent has not been withdrawn as on the date of this Draft Red Herring Prospectus

Our Company has received written consent dated January 15, 2022 B K S & Co., Chartered Accountants to include their name this Draft Red Herring Prospectus, and as an "expert" as defined under section 2(38) of the Companies Act to the extent and in their capacity as independent chartered accountant and such consent has not been withdrawn as on the date of this Draft Red Herring Prospectus.

However, the term "expert" shall not be construed to mean an "expert" as defined under the U.S. Securities Act.

## **Monitoring Agency**

In terms of Regulation 41 of the SEBI ICDR Regulations, our Company will appoint a monitoring agency for monitoring the utilisation of the Net Proceeds. Our Audit Committee and the monitoring agency will monitor the utilisation of the Net Proceeds and submit the report required under Regulation 41(2) of the SEBI ICDR Regulations.

#### **Appraising Entity**

None of the Objects of the Offer for which the Net Proceeds will be utilized have been appraised by any agency.

#### **Credit Rating**

As this is an offer of Equity Shares, there is no credit rating for the Offer.

# **IPO Grading**

No credit rating agency registered with the SEBI has been appointed in respect of obtaining grading for the Offer.

#### **Debenture Trustees**

As this is an offer of Equity Shares, no debenture trustee has been appointed for the Offer.

#### **Green Shoe Option**

No green shoe option is contemplated under the Offer.

# Filing of the Offer Documents

A copy of this Draft Red Herring Prospectus has been filed through the SEBI Intermediary Portal at https://sipotal.sebi.gov.in, in accordance with SEBI circular bearing reference SEBI/HO/CFD/DIL1/CIR/P/2018/011 dated January 19, 2018 and has been emailed to SEBI at cfddil@sebi.gov.in, in accordance with the instructions issued by the SEBI on March 27, 2020, in relation to "Easing of Operational Procedure –Division of Issues and Listing – CFD."

A copy of the Red Herring Prospectus, along with the material documents and contracts required to be filed, will be filed with the RoC in accordance with Section 32 of the Companies Act and a copy of the Prospectus required

to be filed under Section 26 of the Companies Act, will be filed with the RoC situated at Registrar of Companies, Himachal Pradesh, and through the electronic portal at http://www.mca.gov.in/mcafoportal/loginvalidateuser.do.

#### **Book Building Process**

Book building, in the context of the Offer, refers to the process of collection of Bids from investors on the basis of the Red Herring Prospectus and the Bid cum Application Forms (and the Revision Forms) within the Price Band, which will be decided by our Company and Selling Shareholders, as per applicable law in consultation with the Book Running Lead Managers, and will be advertised in [•] editions of the [•] English national daily newspaper, [•], editions of the [•] Hindi daily newspaper (Hindi also being the regional language of Himachal Pradesh where our Registered Office is located), each with wide circulation, at least two Working Days prior to the Bid/Offer Opening Date and shall be made available to the Stock Exchanges for the purpose of uploading on their respective websites. The Offer Price shall be determined by our Company in consultation with the Book Running Lead Managers after the Bid/Offer Closing Date. For further details, see "Offer Procedure" on page 433.

All Bidders, other than Anchor Investors, shall participate in the Offer mandatorily through the ASBA by providing the details of their respective bank accounts in which the corresponding Bid Amount will be blocked by the SCSBs and Sponsor Bank, as the case may be. Anchor Investors are not permitted to participate in the Offer through the ASBA process. Retail Individual Investors may participate through the ASBA process by either (a) providing the details of their respective ASBA Account in which the corresponding Bid Amount will be blocked by the SCSBs or, (b) through the UPI Mechanism.

In accordance with the SEBI ICDR Regulations, QIBs Bidding in the Net QIB Portion and Non-Institutional Bidders bidding in the Non-Institutional Portion are not allowed to withdraw or lower the size of their Bid(s) (in terms of the quantity of the Equity Shares or the Bid Amount) at any stage. Retail Individual Investors (subject to the Bid Amount being up to ₹ 2,00,000) can revise their Bids during the Bid/ Offer Period and withdraw their Bids until the Bid/ Offer Closing Date. Further, Anchor Investors cannot withdraw their Bids after the Anchor Investor Bidding Date. Further, allocation to QIBs in the Net QIB Portion will be on a proportionate basis and allocation to Anchor Investors in the Anchor Investor Portion will be on a discretionary basis.

The Book Building Process under the SEBI ICDR Regulations and the Bidding Process are subject to change from time to time and Bidders are advised to make their own judgment about investment through this process prior to submitting a Bid in the Offer.

Bidders should note that the Offer is also subject to obtaining (i) final approval of the RoC after the Prospectus is filed with the RoC; and (ii) final listing and trading approvals from the Stock Exchanges, which our Company shall apply for after Allotment within six Working Days of the Bid/Offer Closing Date or such other time period as prescribed under applicable law.

For further details on the method and procedure for Bidding, see "Offer Structure" and "Offer Procedure" on pages 429 and 433, respectively.

## Illustration of Book Building Process and Price Discovery Process

For an illustration of the Book Building Process and the price discovery process, see "Terms of the Offer" and "Offer Procedure" on pages 422 and 433, respectively.

## **Underwriting Agreement**

After the determination of the Offer Price and allocation of Equity Shares, but prior to the filing of the Prospectus with the RoC, our Company and the Selling Shareholders will enter into an Underwriting Agreement with the Underwriters for the Equity Shares proposed to be offered through the Offer. It is proposed that pursuant to the terms of the Underwriting Agreement, the obligations of the Underwriters will be several and will be subject to certain conditions to closing, specified therein.

The Underwriting Agreement is dated [●]. The Underwriters have indicated their intention to underwrite the following number of Equity Shares:

(This portion has been intentionally left blank and will be completed before filing the Prospectus with the RoC)

N. II.	T 1' 4' 1 6T '4	A 4 TI 1 44
Name, address, telephone number and e-	Indicative number of Equity	Amount Underwritten
mail address of the Underwriters	Shares to be underwritten	(₹ in lakhs)
[•]	[•]	[•]

The above-mentioned is indicative underwriting and will be finalised after determination of Offer Price and actual allocation in accordance with provisions of the SEBI ICDR Regulations.

In the opinion of our Board (based on representations made to our Company by the Underwriters), the resources of the Underwriters are sufficient to enable them to discharge their respective underwriting obligations in full. The Underwriters are registered with SEBI under Section 12(1) of the SEBI Act or registered as brokers with the Stock Exchange(s). Our Board, at its meeting held on [●], has accepted and entered into the Underwriting Agreement mentioned above on behalf of our Company.

Allocation among the Underwriters may not necessarily be in proportion to their underwriting commitment set forth in the table above.

Notwithstanding the above table, the Underwriters shall be severally responsible for ensuring payment with respect to the Equity Shares allocated to investors respectively procured by them in accordance with the Underwriting Agreement. In the event of any default in payment, the respective Underwriter, in addition to other obligations defined in the Underwriting Agreement, will also be required to procure subscribers for or subscribe to the Equity Shares to the extent of the defaulted amount in accordance with the Underwriting Agreement.

The Underwriting Agreement has not been executed as on the date of this Draft Red Herring Prospectus and will be executed after determination of the Offer Price and allocation of Equity Shares, but prior to filing the Prospectus with the RoC. The extent of underwriting obligations and the Bids to be underwritten in the Offer shall be as per the Underwriting Agreement.

#### **CAPITAL STRUCTURE**

Our Company's share capital, as of the date of this Draft Red Herring Prospectus, is disclosed below.

		Aggregate value at face	Aggregate value at Offer
		value of the Shares (₹)	price (₹)
1.	AUTHORIZED SHARE CAPITAL <sup>(1)*</sup>		
	3,07,00,000 Equity Shares of ₹ 10 each	30,70,00,000	
	5,76,924 14% CCCPS	7,50,00,120	
	12,00,000 12% CCCPS	13,20,00,000	
	10,00,000 12%-NCRPS	10,00,00,000	
	Total	61,40,00,120	
_			1
2.	ISSUED, SUBSCRIBED AND PAID-UP SHARE		
	CAPITAL BEFORE THE OFFER <sup>(2)</sup>		
	1,87,75,500 Equity Shares of ₹ 10 each	18,77,55,000	
	Total	18,77,55,000	
			1
3.	OFFER IN TERMS OF THIS DRAFT RED		
	HERRING PROSPECTUS		
	Offer up to [●] Equity Shares aggregating up to ₹ [●] lakhs of which	[•]	[•]
	Fresh Issue up to [●] Equity Shares	[•]	Up to 400,00,00,000
	Offer for Sale of up to 11,08,037 Equity Shares	Up to 1,10,80,370	[•]
	, , , , , , , , , , , , , , , , , , , ,	• , , ,	
4.	ISSUED, SUBSCRIBED AND PAID-UP SHARE CAPITAL AFTER THIS OFFER		
	[•] Equity Shares of ₹ 10 each	[•]	[•]
5.	SECURITIES PREMIUM ACCOUNT		1
	Before the Offer (₹ in lakhs)	13.0	63.86
	After the Offer		•]
	The the one		<u>*1</u>

<sup>\*</sup>Due to the issues in the technical functionality of the RoC, Himachal Pradesh, the authorised capital of our Company is being reflected as ₹ 45,70,00,120 (Rupees forty five crores seventy lakhs and one hundred and twenty only) on Ministry of Corporate Affairs' website, we understand that rectification of the same is in progress and correct authorised share capital of ₹ 61,40,00,120 (Rupees sixty one crores forty lakhs one hundred and twenty only) of our Company which will be reflected on MCA portal in due course

# **Notes to Capital Structure**

## 1. Share Capital History of our Company

# (a) History of Equity Share Capital of our Company:

Date of allotment of Equity Shares	Number of Equity Shares allotted	Face value per Equity Share (₹)	Issue price per Equity Share (₹)	Reason for/Nature of allotment	Nature of consideration	Cumulative number of Equity Shares	Cumulative paid-up Equity Share capital (₹)
November 5, 2007	10,00,000	10.00	10.00	Initial subscription to the MOA <sup>(1)</sup>	Cash	10,00,000	1,00,00,000.00
July 30, 2008	5,00,000	10.00	10.00	Preferential Allotment <sup>(2)</sup>	Cash	15,00,000	1,50,00,000.00
October 30,	40,04,085	10.00	10.00	Allotment of	Cash	55,04,085	5,50,40,850.00

<sup>(1)</sup> For details in relation to the changes in the authorized share capital of our Company, see "History and Certain Corporate Matters – Amendments to the Memorandum of Association in the last 10 years" on page 216.

<sup>(2)</sup> Our Company, in consultation with the BRLMs, may consider a Pre-IPO Placement. If the Pre-IPO Placement is undertaken, the Fresh Issue will be reduced to the extent of such Pre-IPO Placement, subject to the Offer constituting at least [•]% of the post-Offer paid-up Equity Share capital of our Company

Date of allotment of Equity Shares	Number of Equity Shares allotted	Face value per Equity Share (₹)	Issue price per Equity Share (₹)	Reason for/Nature of allotment	Nature of consideration	Cumulative number of Equity Shares	Cumulative paid-up Equity Share capital (₹)
2008				Equity Shares pursuant to scheme of arrangement between KDDL Limited and Ethos Limited <sup>(3)</sup>		60,92,321	
February 14, 2009	5,88,236	10.00	85.00	Allotment of Equity Shares on conversion of zero-coupon convertible warrants at a premium of ₹ 75/- each in the ratio of 1:2 <sup>(4)</sup>	Allotment of Equity Shares on conversion of zero-coupon convertible warrants at a premium of ₹ 75/- each in the		6,09,23,210.00
March 16, 2009	7,51,875	10.00	66.50	Preferential Allotment <sup>(5)</sup>	Cash	68,44,196	6,84,41,960.00
July 9, 2009	50,000	10.00	22.50	Preferential Allotment <sup>(6)</sup>	Cash	68,94,196	6,89,41,960.00
March 13, 2010	5,910	10.00	22.50	Preferential Allotment <sup>(7)</sup>	Cash	69,00,106	6,90,01,060.00
March 29, 2010	17,00,000	10.00	10.00	Preferential Allotment <sup>(8)</sup>	Cash	86,00,106	8,60,01,060.00
August 12, 2010	9,55,567	10.00	73.50	Preferential Allotment <sup>(9)</sup>	Cash	95,55,673	9,55,56,730.00
June 29, 2011	13,83,333	10.00	10.00	Allotment of Equity Shares pursuant to the order dated November 2, 2010, and order dated March 3, 2011, by Hon'ble High Court of Delhi approving scheme of arrangement to amalgamate Mahen Boutique Limited with our Company <sup>(10)</sup>	Consideration other than cash	1,09,39,006	10,93,90,060.00
February 08, 2012	5,54,635	10.00	100.00	Allotment under rights issue <sup>(11)</sup>	Cash	1,14,93,641 1,15,03,641	11,49,36,410.00
August 25, 2014	10,000	10.00	100.00	Allotment pursuant to ESOP under ESOP 2011 <sup>(12)</sup>	Allotment Cash pursuant to ESOP under		11,50,36,410.00
August 28, 2014	8,500	10.00	100.00	Allotment pursuant to ESOP under ESOP 2011 <sup>(13)</sup>	Cash	1,15,12,141	11,51,21,410.00
December 16, 2014	19,230	10.00	65.00	Allotment pursuant to	Cash	1,15,31,371	11,53,13,710.00

Date of allotment of Equity Shares	Number of Equity Shares allotted	Face value per Equity Share (₹)	Issue price per Equity Share	Reason for/Nature of allotment	for/Nature of consideration allotment		Cumulative paid-up Equity Share capital (₹)
				conversion of 12%COCPS <sup>(14)</sup>			
July 29, 2015	2,79,720	10.00	143.00	Preferential Allotment <sup>(15)</sup>	Cash	1,18,11,091	11,81,10,910.00
October 7, 2015	56,000	10.00	100.00	Allotment pursuant to exercise of ESOP under ESOP 2011 <sup>(16)</sup>		1,18,67,091	11,86,70,910.00
November 6, 2015	2,79,720	10.00	143.00	Preferential Allotment <sup>(17)</sup>		1,21,46,811	12,14,68,110.00
February 17, 2016	2,09,990	10.00	143.00	Preferential Allotment <sup>(18)</sup>	Cash	1,23,56,801	12,35,68,010.00
May 3, 2016	2,79,720	10.00	143.00	Preferential Allotment <sup>(19)</sup>	Cash	1,26,36,521	12,63,65,210.00
December 7, 2016	3,54,609	10.00	141.00	Preferential Allotment <sup>(20)</sup>	Cash	1,29,91,130	12,99,11,300.00
March 31, 2017	2,12,765	10.00	141.00	Preferential Allotment <sup>(21)</sup>			13,20,38,950.00
August 1, 2017	2,95,463	10.00	110.00	Allotment pursuant to conversion of 12% CCCPS <sup>(22)</sup>	pursuant to conversion of		1,34,99,358.00
September 8, 2017	4,40,910	10.00	110.00	Allotment pursuant to conversion of 12% CCCPS <sup>(23)</sup>	Cash	1,39,40,268	13,94,02,680.00
September 22, 2017	4,96,453	10.00	141.00	Preferential Allotment <sup>(24)</sup>	Cash	1,44,36,721	14,43,67,210.00
December 4, 2017	3,63,637	10.00	110.00	Allotment pursuant to conversion of 12% CCCPS <sup>(25)</sup>	Cash	1,48,00,358	14,80,03,580.00
February 5, 2018	21,250	10.00	120.00	Allotment pursuant to Ethos ESOP 2013 <sup>(26)</sup>	Cash	1,48,21,608	14,82,16,080.00
March 29, 2018	10,86,956	10.00	138.00	Preferential Allotment <sup>(27)</sup>	Cash	1,59,08,564	15,90,85,640.00
July 24, 2018	8, 21,917	10.00	292.00	Preferential Allotment <sup>(28)</sup>	Cash	1,67,30,481	16,73,04,810.00
January 3, 2019	1,71,232	10.00	292.00	Preferential Allotment <sup>(29)</sup>			16,90,17,130.00
May 4, 2019	15,000	10.00	120.00	Allotment Cash pursuant to Ethos ESOP 2013 <sup>(30)</sup>		1,69,16,713	16,91,67,130.00
May 4, 2019	1,71,232	10.00	292.00	Preferential Allotment <sup>(31)</sup>	Cash	1,70,87,945	17,08,79,450.00
May 28, 2019	1,71,232	10.00	292.00	Preferential Allotment <sup>(32)</sup>	Cash	1,72,59,177	17,25,91,770.00

Date of allotment of Equity Shares	Number of Equity Shares allotted	Face value per Equity Share (₹)	Issue price per Equity Share (₹)	Reason Nature of consideration allotment		Cumulative number of Equity Shares	Cumulative paid-up Equity Share capital (₹)
July 13, 2019	3,76,712	10.00	292.00	Allotment of Equity shares pursuant to conversion of CCCPS <sup>(33)</sup>	Cash	1,76,35,889	17,63,58,890.00
November 6, 2019	2,32,395	10.00	130.00	Allotment of Equity Shares pursuant to conversion of 14%CCCPS <sup>(34)</sup>	Allotment of Cash Equity Shares pursuant to conversion of		17,86,82,840.00
November 14, 2019	2,38,463	10.00	130.00	Allotment pursuant to conversion of 14%CCCPS <sup>(35)</sup>	Allotment Cash pursuant to conversion of		18,10,67,470.00
November 24, 2019	19,230	10.00	130.00	Allotment pursuant to conversion of 14%CCCPS <sup>(36)</sup>	Allotment Cash pursuant to conversion of		18,12,59,770.00
December 17, 2019	86,835	10.00	130.00	Allotment pursuant to conversion of 14% CCCPS <sup>(37)</sup>	Cash	1,82,12,812	18,21,28,120.00
July 31, 2021	36, 250	10.00	120.00	Allotment pursuant to Ethos ESOP 2013 <sup>(38)</sup>	Allotment Cash pursuant to Ethos ESOP		18,24,90,620.00
August 10, 2021	32,250	10.00	120.00	Allotment Cash pursuant to Ethos ESOP 2013 <sup>(39)</sup>		1,82,81,312	18,28,13,120.00
August 17, 2021	36, 250	10.00	120.00	Allotment Cash pursuant to Ethos ESOP 2013 <sup>(40)</sup>		1,83,17,562	18,31,75,620.00
December 1, 2021	4,57,938	10.00	550.00	Right Issue <sup>(41)</sup>	Cash	1,87,75,500	18,77,55,000.00

- (1) Allotment of 10,00,000 Equity Shares to 7 subscribers i.e. KDDL Limited (9,99,994 Equity Shares), Rajendra Kumar Saboo (1 Equity Share), Yashovardhan Saboo (1 Equity Share), Usha Devi Saboo (1 Equity Share), Anuradha Saboo (1 Equity Share), Pranav Shankar Saboo (1 Equity Share), Satvika Saboo (1 Equity Share).
- (2) Allotment of 5,00,000 Equity Shares to KDDL Limited.
- (3) Allotment of 40,04,085 Equity Shares to KDDL Limited.
- (4) Allotment of 5,88,236 Equity Shares to Y. Satish.
- (5) Allotment of 7,51,875 Equity Shares to Y. Satish.
- (6) Allotment of 50,000 Equity Shares 3 allottees i.e.C Raja Sekhar (10,000 Equity Shares), P. Rajendran (13,334 Equity Shares) and Nagarajan Subramanian (26,666 Equity Shares).
- (7) Allotment of 5,910 Equity Shares to Karan Singh Bhandari.
- (8) Allotment of 17,00,000 Equity Shares to Mahen Distribution Ltd.
- (9) Allotment of 9,55,567 Equity Shares to Velocity Real Estate Private Limited.
- Allotment of 13,83,333 Equity Shares to KDDL Limited. For details relating to the amalgamation scheme, see "History and Certain Corporate Matters-Details regarding Material Acquisition or Divestment of Mergers, Amalgamations and revaluation of Assets, if any, in Last Ten years Scheme of amalgamation and merger between Mahen Boutiques Ltd. and Kamla Retail Limited.
- Allotment of 5,54,635 Equity Shares to 5 allottees i. e. Mahen Distribution Limited (5,51,010 Equity Shares), C. Raja Sekhar (556 Equity Shares), P. Rajendran (741 Equity Shares), N. Subramanian (2000 Equity Shares) and Karan Singh Bhandari (328 Equity Shares).
- Allotment of 10,000 Equity Shares to 7 allotees i. e. C. Raja Sekhar (2,500 Equity Shares), Manoj Gupta (2000 Equity Shares), Varun Gupta (1,250 Equity Shares), Parikshit Somani (1,125 Equity Shares), Sandeep Dutta (1,125 Equity Shares), Juhi Chaturvedi (1,125 Equity Shares) and Rishabh Saxena (875 Equity Shares).
- Allotment of 8,500 Equity Shares to 6 allotees i.e. P.Rajendran (2,500 Equity Shares), Sunil Mathew (1500 Equity

- Shares), Asif Nagariya (1,125 Equity Shares), Varundeep (1,125 Equity Shares), A. Victor Solomon (1,000 Equity Shares), Hinesh Kishor Kotecha (875 Equity Shares).
- (14) Allotment of 19,230 Equity Shares to Randeep Singh Arneja by way of conversion of 12% COCPS.
- (15) Allotment of 2,79,720 Equity Shares to KDDL Limited
- Allotment of 56,000 shares to 14 allotees i.e. C. Raja Sekhar (7,500 Equity Shares), P.Rajendran (7,500 Equity Shares), Manoj Gupta(6,000 Equity Shares), Asif Nagariya (4,500 Equity Shares), Sunil Mathew(4,500 Equity Shares), A. Victor Solomon (3,500 Equity Shares), Juhi Chaturvedi (3,375 Equity Shares), Sandeep Dutta (3,375 Equity Shares), Varundeep (3,375 Equity Shares), Parikshit Somani (3,375 Equity Shares), Hinesh Kishor Kotecha (2,625 Equity Shares), Rishabh Saxena (2,625 Equity Shares), B. Venkata Krishnan(2,500 Equity Shares) and Varun Gupta (1,250 Equity Shares).
- (17) Allotment of 2,79,720 Equity Shares to KDDL Limited
- (18) Allotment of 2,09,990 Equity Shares to 2 allotees i.e. KDDL Limited (2,09,790 Equity Shares) and C. Raja Sekhar (200 Equity Shares).
- (19) Allotment of 2,79,720 Equity Shares to KDDL Limited.
- (20) Allotment of 3,54,609 Equity Shares to KDDL Limited.
- (21) Allotment of 2,12,765 Equity Shares to KDDL Limited.
- Allotment of 2,95,463 Equity Shares to 7 allotees i.e. Nishi Kaul (36,365 Equity Shares), H.N Kaul HUF (27,275 Equity Shares), Sanjay Kaul HUF (27,275 Equity Shares), Mehak Finpro (India) Private Limited (90,910 Equity Shares), Nagarajan Subramanian (22,728 Equity Shares), Rajendra Kumar Saboo (45,458 Equity Shares), and Yashovardhan Saboo (45,455 Equity Shares) by way of conversion of 12%CCCPS of ₹ 110 each.
- (23) Allotment of 4,40,810 Equity Shares to 7 allotees i.e. KDDL Limited (1,36,363 Equity Shares), Rajendra Kumar Saboo (45,455 Equity Shares), Yashovardhan Saboo(45,445 Equity Shares), Anuradha Saboo (22,728 Equity Shares), Ganga Properties Private Limited (1,00,000 Equity Shares), Subhash Chander Kohli (10 Equity Shares) and Ritu Prashant Khemka (90,909 Equity Shares) pursuant to conversion of 12%CCCPS of ₹ 110 each.
- (24) Allotment of 4,96,453 Equity Shares to KDDL Limited.
- Allotment of 3,63,637 Equity Shares to 2 allotees i.e. Saboo Ventures LLP (90,909 Equity Shares) and Pulkit Sekhsaria (2,72,728 Equity Shares).
- (26) Allotment of 21,250 Equity Shares 2 allottees to Yashovardhan Saboo (15,000 Equity Shares) and Anil Khanna (6,250 Equity Shares) pursuant to Ethos ESOP 2013.
- (27) Allotment of 10,86,956 Equity Shares to KDDL Limited.
- (28) Allotment of 8,21,917 Equity Shares to 3 allottees i.e. Siddharth Iyer (4,79,452 Equity Shares), Rahul Kayan (2,39,726 Equity Shares), Global Media Ventures India Private Limited (1,02,739 Equity Shares).
- (29) Allotment of 1,71,232 Equity Shares to KDDL Limited.
- (30) Allotment of Allotment of 15,000 Equity Shares to Jai Vardhan Sahoo.
- (31) Allotment of 1,71,232 Equity Shares to KDDL Limited.
- (32) Allotment of 1,71,232 Equity Shares to KDDL Limited.
- (33) Allotment of 3,76,212 Equity Shares to KDDL Limited.
- Allotment of 2,32,395 Equity Shares to 11 allottees i.e. Nikhil Vora (77,000 Equity Shares), VBL Innovations Private Limited (20,000 Equity Shares), Narendra Kumar Mohatta (19,240 Equity Shares), Nagarajan Subramanian (19,231 Equity Shares), Harsh Vardhan Bhuwalka (5,000 Equity Shares), Anand Vardhan Bhuwalka (5,000 Equity Shares), Manju Bhuwalka (5,000 Equity Shares), Shalini Bhuwalka (5,000 Equity Shares), Dream Digital Technology Private Limited (7,693 Equity Shares), Anuradha Saboo (30,769 Equity Shares), Rajendra Kumar Saboo (38,462 Equity Shares) pursuant to conversion of 14%CCCPS of ₹ 130 each.
- (35) Allotment of 2,38,463 Equity Shares to 4 allotees i.e. Sixth Sense India Opportunities-I (2,00,000 Equity Shares), Yashovardhan Saboo (19,231 Equity Shares), Anuradha Saboo (11,539 Equity Shares), Rajendra Kumar Saboo (7,693 Equity Shares) pursuant to conversion of 14%CCCPS of ₹ 130 each.
- (36) Allotment of 19,230 Equity Shares to KDDL Limited pursuant to conversion of 14%CCCPS of ₹ 130 each.
- (37) Allotment of 86,835 Equity Shares to 2 allotees i.e. Nikhil Vora (38,462 Equity Shares) and Sixth Sense India Opportunities-I (48,373 Equity Shares) pursuant to conversion of 14%CCCPS of ₹ 130 each.
- Allotment of 36,250 Equity Shares to 3 allottees i. e. Yashovardhan Saboo (15,000 Equity Shares), Jai Vardhan Saboo (15,000 Equity Shares) and Nagarajan Subramanian (6,250 Equity Shares).
- (39) Allotment of 32,250 Equity Shares to 4 allottees i. e. Anil Khanna (6,250 Equity Shares), Manoj Gupta (10,000 Equity Shares), Sayed Mohammed Zaki (3,500 Equity Shares) and C. Raja Sekhar (12, 500 Equity Shares).
- (40) Allotment of 36,250 Equity Shares to 9 allottees i. e. Nagarajan Subramanian (6,250 Equity Shares), Juhi Chaturvedi (6,500 Equity Shares), Sandeep Dutta (2,500 Equity Shares), Sparsh Arun (3,500 Equity Shares), Parikshit Somani (2,000 Equity Shares), Hinesh Kotecha (5,000 Equity Shares), Darpan Bagai (3,500 Equity Shares), B. Venkata Krishnan (4,500 Equity Shares) and Parkash Chander Sharma (2,500 Equity Shares).
- (41) Allotment of 4,57,938 Equity Shares to 34 allottees i.e. KDDL Limited (3,59,442 Equity Shares), Yashovardhan Saboo (9,955 Equity Shares), Anuradha Saboo (2,920 Equity Shares), Jai Vardhan Saboo(2,625 Equity Shares), Saboo Ventures LLP (9,526 Equity Shares), Dream Digital Technology Private Limited (192 Equity Shares), VBL Innovations Private Limited (500 Equity Shares), H V Bhuwalka (125 Equity Shares), A V Bhuwalka (125 Equity Shares), Manju Bhuwalka (125 Equity Shares), Shalini Bhuwalka (125 Equity Shares), Alchemy Capital Management (P) Ltd. (12,500 Equity Shares), Nikhil Vora (1,939 Equity Shares), Hiren Ved and Tejal Ved (1,563 Equity Shares), C. Raja Sekhar (576 Equity Shares), P. Rajendran, (352 Equity Shares), Hinesh Kotecha (125 Equity Shares), Sparsh Arun (88 Equity Shares), Sudeep Budhiraja (499 Equity Shares), Shashi Bhushan Budhiraja (323 Equity Shares), Global Media Ventures India Private Limited (2,568 Equity Shares), Siddharth Iyer (12,317 Equity Shares), Manoj Gupta (250 Equity Shares), Juhi Chaturvedi (163 Equity Shares), Neha Sanghvi and Lashit Sanghvi

(3,211 Equity Shares), Anil Khanna (322 Equity Shares), Parikshit Somani (51 Equity Shares), Narendra Kumar Mohatta and Pushpa Manjari Mohatta (494 Equity Shares), Mukul Mahavir Agrawal (23,145 Equity Shares), Nagarajan Subramanian (2,078 Equity Shares), Hachi Advisors LLP (625 Equity Shares), Lalita Kayan (5,993 Equity Shares), Mehul Patel (642 Equity Shares) and Team India Managers Limited (2,454 Equity Shares).

# **Preference Share Capital**

The history of the Preference Share capital of our Company is set forth in the table below:

Date of allotment	Number of Preference Shares allotted	Face value per Preferenc e Share (₹)	Issue price per Preferenc e Share (₹)	Nature of conside ration	Reason for allotment	Cumulative number of Preference Shares	Cumulative paid – up Preference Share capital (₹)
12% redeema	ible preference s	hares (cumul	ative with one	e year term)	of face value ₹100	each	•
August 24, 2016	3,00,000	100	100	Cash	Preferential Allotment <sup>(1)</sup>	3,00,000	3,00,00,000
August 23, 2017	(3,00,000)*	100	100	Cash	Redemption of 12% redeemable preference shares (cumulative with one year term) (2)	0	0
12% cumulat	tive optionally co	onvertible pre	ference share	s of face va	lue ₹ 65 each (12%	COCPS)	
December 16, 2009	69,228	65	65	Cash	Preferential Allotment <sup>(3)</sup>	69,228	44,99,820
December 16, 2014	(49,998)*	65	65	Cash	(Redemption of 12% COCPS) (4)	19,230	12,49,950
December 16, 2014	(19,230)*	10	65	Cash	Conversion of 12% COCPS <sup>(5)</sup>	0	0
12%-cumula	tive compulsoril	y convertible	preference sh	ares of fac	e value ₹ 110 each	(12%CCCPS)	
July 27, 2012	2,95,463	110	110	Cash	Preferential Allotment <sup>(6)</sup>	2,95,463	3,25,00,930
August 3, 2012	3,50,001	110	110	Cash	Preferential Allotment <sup>(7)</sup>	6,45,464	7,10,01,040
September 11, 2012	90,909	110	110	Cash	Preferential Allotment <sup>(8)</sup>	7,36,373	8,10,01,030
October 17, 2012	90,909	110	110	Cash	Preferential Allotment <sup>(9)</sup>	8,27,282	9,10,01,020
November 26, 2012	2,72,728	110	110	Cash	Preferential Allotment <sup>(10)</sup>	11,00,010	12,10,01,100
August 1, 2017	(2,95, 463)*	10	110	Cash	Conversion of 12% CCCPS <sup>(11)</sup>	8,04,547	8,85,00,170
September 8, 2017	(4,40,910)*	10	110	Cash	Conversion of 12% CCCPS <sup>(12)</sup>	3,63,637	4,00,00,070
December 4, 2017	(3,63,637)*	10	110	Cash	Conversion of 12%CCCPS <sup>(13)</sup>	0	0
14%-cumula	tive compulsory	convertible pi	reference sha	res of face 1	value ₹ 130 each (1-	4%CCCPS)	
November 07, 2014	2,32,395	130	130	Cash	Preferential Allotment <sup>(14)</sup>	2,32,395	3,02,11,350
November 15, 2014	2,38,463	130	130	Cash	Preferential Allotment <sup>(15)</sup>	4,70,858	6,12,11,540
November 24, 2014	19,230	130	130	Cash	Preferential Allotment <sup>(16)</sup>	4,90,088	6,37,11,440

Date of allotment	Number of Preference Shares allotted	Face value per Preferenc e Share (₹)	Issue price per Preferenc e Share (₹)	Nature of conside ration	Reason for allotment	Cumulative number of Preference Shares	Cumulative paid – up Preference Share capital (₹)
December 18, 2014	86,835	130	130	Cash	Preferential Allotment <sup>(17)</sup>	5,76,923	7,49,99,990
November 6, 2019	(2,32,395)*	10	130	Cash	Conversion of 14% CCCPS <sup>(18)</sup>	3,44,528	4,47,88,640
November 14, 2019	(2,38,463)*	10	130	Cash	Conversion of 14% CCCPS <sup>(19)</sup>	1,06,065	1,37,88,450
November 25, 2019	(19,230)*	10	130	Cash	Conversion of 14% CCCPS <sup>(20)</sup>	86,835	1,12,88,550
December 17, 2019	(86,835)*	10	130	Cash	Conversion of 14% CCCPS <sup>(21)</sup>	0	0

<sup>\*</sup> For details of conversion and redemption of the preference shares into Equity Shares, please refer to 'History of Equity Share Capital of Our Company' under 'Capital Structure' on page 81.

- (1) Allotment of 3,00,000 12% redeemable preference shares (cumulative with 1 year term) to KDDL Limited.
- (2) Redemption of 3,00,000 12% redeemable preference shares (cumulative with 1 year term) by KDDL Limited.
- (3) Allotment of 69,228 12%COCPS to 3 allotees i.e. Randeep Singh Arneja (38,460 preference shares), Hemant K. Arora (15,384 preference shares) and Indra Arora (15, 384 preference shares).
- (4) Redemption of 12%COCPS by 3 allotees i.e Hemant Kumar (15,384 preference shares), Indra Arora (15,384 preference shares) and Randeep Singh Arneja (19,230 preference shares).
- (5) 19,230 12%COCPS held by Randeep Singh Arneja were converted to 19,230 Equity Shares.
- (6) Allotment of 2,95,463 12%CCCPS to 7 allotees i.e. Suman Kumar Kawatra and Vinita Kawatra (45,455 preference shares), Nishi Kaul and Sanjay Kaul (36,365 preference shares), HN Kaul HUF (27,275 preference shares), Sanjay Kaul HUF (27,275 preference shares), Perfect Homfin Private Limited (45,455 preference shares), Mehak Finpro (1) Private Limited (90,910 preference shares), Nagarajan Subramanian and Gita Nagarajan (22,728 preference shares).
- (7) Allotment of 3,50,001 12%CCCPS to 5 allotees i. e. KDDL Limited (1,36,363 preference shares), Rajendra Kumar Saboo (45,455 preference shares), Yashovardhan Saboo (45,455 preference shares), Anuradha Saboo (22,728 preference shares), Ganga Properties Private Limited (1,00,000 preference shares)
- (8) Allotment of 90,909 12%CCCPS to Walnut Partners LLP.
- (9) Allotment of 90,909 12%CCCPS to Walnut Partners LLP.
- (10) Allotment of 2,72,728 12%CCCPS to Pulkit Sekharia.
- (11) 2,95,463 12%CCCPS held by Nishi Kaul (36,365 preference shares), H.N Kaul (27,275 preference shares), Sanjay Kaul (27,275 preference shares), Mehak Finpro (India) Private Limited (90,910 preference shares), Nagarajan Subramanian (22,728 preference shares), Rajendra Kumar Saboo (45,455 preference shares) and Yashovardhan Saboo (45,455 preference shares) were converted to Equity Shares.
- (12) 4,40,910 12% CCCPS were held by KDDL Limited (1,36,363 preference shares), Rajendra Kumar Saboo (45,455 preference shares), Yashovardhan Saboo (45,445 preference shares), Anuradha Saboo (22,728 preference shares), Ganga Properties Private Limited (1,00,000 preference shares), Subhash Chander Kohli (10 preference shares), Ritu Prashant Khemka (90,909 preference shares) were converted to Equity Shares.
- (13) 3,63,637 12%CCCPS held by Saboo Ventures LLP (90,909 preference shares) and Pulkit Sekhsaria (2,72,728 preference shares) were converted to Equity Shares.
- Allotment of 2,32,395 14%CCCPS to 10 allotees namely Nikhil Vora (77,000 preference shares), VBL Innovations Private Limited (20,000 preference shares), Narendra Kumar Mohatta and Pushpa Manjari Mohatta (19,240 preference shares), Nagarajan Subramanian and Gita Subramanian (19,231 preference shares), Harsh Vardhan Bhulwalka (5,000 preference shares), Anand Vardhan Bhulwalka (5,000 preference shares), Shalini Bhulwalka (5,000 preference shares), Dream Digital Technology Limited (38,462 preference shares) and Rajendra Kumar Saboo (7,693 preference shares).
- Allotment of 2,38,463 14%CCCPS to 4 allotees i.e. Sixth Sense India Opportunities-1 (2,00,000 preference shares), Yashovardhan Saboo (19,231 preference shares), Anuradha Saboo (11,539 preference shares) and Rajinder Kumar Saboo (7,693 preference shares)
- (16) Allotment of 14%CCCPS 19,230 shares to KDDL Limited.
- (17) Allotment of 86,835 14%CCCPS to 2 allottees i.e. Nikhil Vora (38,462 preference shares) and Sixth Sense India opportunities 1(48,373 preference shares).
- 2,32,395 14%CCCPS held by Nikhil Vora (77,000 preference shares), VBL Innovations Private Limited (20,000 preference shares), Narendra Kumar Mohatta (19,240 preference shares), Nagarajan Subramanian (19,231 preference shares), Harsh Vardhan Bhuwalka (5,000 preference shares), Anand Vardhan Bhulwalka (5,000 preference shares), Shalini Bhulwalka (5,000 preference shares), Dream Digital Technology Private Limited (7,693 preference shares), Anuradha Saboo (30,769 preference shares)

- and Rajendra Kumar Saboo (38,462 preference shares) were converted to Equity Shares.
- (19) 2,38,463 14%CCCPS held by Sixth Sense India Opportunities-I (2,00,000 preference shares), Yashovardhan Saboo (19,231 preference shares), Anuradha Saboo (11,539 preference shares) and Rajendra Kumar Saboo (7,693 preference shares) were converted to Equity Shares.
- (20) 19,230 14%CCCPS held by KDDL Limited were converted to Equity Shares.
- 86,835 14%CCCPS held by Nikhil Vora (38,462 preference shares) and Sixth Sense India Opportunities-I (48,373 preference shares) were converted to Equity Shares.

## 2. Equity shares issued pursuant to scheme of arrangement

Our Company has not allotted any Equity Shares pursuant to any scheme approved under Sections 391 to 394 of the Companies Act, 1956 or Sections 230 to 234 of the Companies Act, 2013, except for 40,04,085 Equity Shares to KDDL Limited which were allotted pursuant to scheme of arrangement of between KDDL Limited and Ethos Limited (formerly Kamla Retail Limited) and 13,83,333 Equity Shares which were allotted to KDDL Limited pursuant to the scheme of amalgamation approved by the Hon'ble High Court of Himachal Pradesh and New Delhi between Kamla Retail Limited (now known as Ethos Limited) and Mahen Boutiques Limited.

Date of allotment	No. of Equity Shares allotted	Face value per Equity Share (₹)	Issue price per Equity Share (₹)	Allottees
October 30, 2008	40,04,085	10.00	10	KDDL Limited
June 29, 2011	13,83,333	10.00	10	KDDL Limited

## 3. Issue of Equity Shares for consideration other than cash or out of our revaluation reserves

Except as disclosed under "Notes to Capital Structure – Share Capital History of the Company", our Company has not issued any Equity Shares for consideration other than cash. Also, our Company has not issued any Equity Shares out of revaluation reserves.

## 4. Issuance of Equity Shares in last one year which may be lower than the Offer Price.

**Except** as disclosed below, our Company has not issued any Equity Shares in the last one year immediately preceding the date of this Draft Red Herring Prospectus at a price which may be lower than the Offer Price:

Date of allotment	No. of Equity Shares allotted	Face value (₹)	Offer Price (₹)	Reason / Nature of allotment	Form of Consideration
July 31, 2021	36, 250	10.00	120.00	Allotment pursuant to Ethos ESOP 2013 <sup>(1)</sup>	Cash
August 10, 2021	32,250	10.00	120.00	Allotment pursuant to Ethos ESOP 2013 <sup>(2)</sup>	Cash
August 17, 2021	36, 250	10.00	120.00	Allotment pursuant to Ethos ESOP 2013 <sup>(3)</sup>	Cash
December 1, 2021	4,57,938	10.00	550.00	Right Issue <sup>(4)</sup>	Cash

<sup>(1)</sup> Allotment of 36,250 Equity Shares to 3 allottees i. e. Yashovardhan Saboo (15,000 Equity Shares), Jai Vardhan Saboo (15,000 Equity Shares) and Nagarajan Subramanian (6,250 Equity Shares).

<sup>(2)</sup> Allotment of 32,250 Equity Shares to 4 allottees i. e. Anil Khanna (6,250 Equity Shares), Manoj Gupta (10,000 Equity Shares), Sayed Mohammed Zaki (3,500 Equity Shares) and C. Raja Sekhar (12, 500 Equity Shares).

<sup>(3)</sup> Allotment of 36,250 Equity Shares to 9 allottees i. e. Nagarajan Subramanian (6,250 Equity Shares), Juhi Chaturvedi (6,500 Equity Shares), Sandeep Dutta (2,500 Equity Shares), Sparsh Arun (3,500 Equity Shares), Parikshit Somani (2,000 Equity Shares), Hinesh Kotecha (5,000 Equity Shares), Darpan Bagai (3,500 Equity Shares), B. Venkata Krishnan (4,500 Equity Shares) and Parkash Chander Sharma (2,500 Equity Shares).

<sup>(4)</sup> Allotment of 4,57,938 Equity Shares to i.e. KDDL Limited (3,59,442 Equity Shares), Yashovardhan Saboo (9,955 Equity Shares), Anuradha Saboo (2,920 Equity Shares), Jai Vardhan Saboo(2,625 Equity Shares), Saboo Ventures LLP (9,526 Equity Shares), Dream Digital Technology Private Limited (192 Equity Shares), VBL Innovations Private Limited (500 Equity Shares), HV Bhuwalka (125 Equity Shares), AV Bhuwalka (125 Equity Shares), Manju Bhuwalka (125 Equity Shares), Shalini Bhuwalka (125 Equity Shares), Alchemy Capital Management (P) Ltd. (12,500 Equity Shares), Nikhil Vora (1,939 Equity Shares), Hiren Ved and Tejal Ved (1,563 Equity Shares), C. Raja Sekhar (576 Equity Shares), P. Rajendran, (352 Equity Shares), Hinesh Kotecha (125 Equity Shares), Sparsh Arun

(88 Equity Shares), Sudeep Budhiraja (499 Equity Shares), Shashi Bhushan Budhiraja (323 Equity Shares), Global Media Ventures India Private Limited (2,568 Equity Shares), Siddharth Iyer (12317 Equity Shares), Manoj Gupta (250 Equity Shares), Juhi Chaturvedi (163 Equity Shares), Neha Sanghvi and Lashit Sanghvi (3211 Equity Shares), Anil Khanna (322 Equity Shares), Parikshit Somani (51 Equity Shares), Narendra Kumar Mohatta and Pushpa Manjari Mohatta (494 Equity Shares), Mukul Mahavir Agrawal (23145 Equity Shares), Nagarajan Subramanian (2,078 Equity Shares), Hachi Advisors LLP (625 Equity Shares), Lalita Kayan (5,993 Equity Shares), Mehul Patel (642 Equity Shares) and Team India Managers Limited (2,454 Equity Shares).

## 5. Convertible Securities Issued by our Company

Except as disclosed in the preference share capital history our Company has not issued any other convertible securities.

# 6. History of the Equity Share Capital held by our Promoters, members of Promoter Group in our Company:

As on the date of this Draft Red Herring Prospectus, our Promoters hold 1,47,90,121 Equity Shares, constituting 78.77% of the issued, subscribed and paid-up Equity Share capital of our Company. The details regarding our Promoters' shareholding are set forth.

# (a) Build-up of our Promoters' shareholding in our Company

Set forth below is the build-up of the shareholding of our Promoters since incorporation of our Company

Name of Promoter	Nature of transactio n	Natur e of Consi derati on	Date of Allotment/ Transfer/T ransmissio n	No. of Equity Shares	Face value of Equit y Share (₹)	Offer Price/ Trans fer Price per Equit y Share (₹)	Percentag e of the pre-offer capital (%) on a fully diluted basis	Percenta ge of the Post- Offer capital
KDDL Limited	Initial Subscription to MoA	Cash	November 5, 2007	9,99,994	10.00	10.00	5.33	[•]
	Preferential Allotment		July 30, 2008	5,00,000	10.00	10.00	2.66	[•]
	Allotment pursuant to scheme of arrangement		October 30, 2008	40,04,08	10.00	10.00	21.33	[•]
	Allotment pursuant to the scheme of amalgamati on	Consid eration other than cash	June 29, 2011	13,83,33	10.00	10.00	7.37	[•]
	Preferential Allotment	Cash	July 29, 2015	2,79,720	10.00	143.00	1.49	[•]
	Preferential Allotment	Cash	November 6, 2015	2,79,720	10.00	143.00	1.49	[•]
	Preferential Allotment	Cash	February 17, 2016	2,09,790	10.00	143.00	1.12	[•]
	Preferential Allotment		May 3, 2016	2,79,720	10.00	143.00	1.49	[•]
	Preferential Allotment		December 7, 2016	3,54,609	10.00	141.00	1.89	[•]
	Preferential Cas Allotment		March 31, 2017	2,12,765	10.00	141.00	1.13	[•]
	Preferential Allotment	Cash	September 8, 2017	1,36,363	10.00	110.00	0.73	[•]

Name of Promoter	Nature of transactio n	Natur e of Consi derati on	Date of Allotment/ Transfer/T ransmissio n	No. of Equity Shares	Face value of Equit y Share (₹)	Offer Price/ Trans fer Price per Equit y Share	Percentag e of the pre-offer capital (%) on a fully diluted basis	Percenta ge of the Post- Offer capital
	Preferential	Cash	September	4,96,453	10.00	<b>(₹)</b> 141.00	2.64	[•]
	Allotment		22, 2017					
	Preferential Allotment	Cash	March 29, 2018	10,86,95 6	10.00	138.00	5.79	[•]
	Preferential	Cash	January 3,	1,71,232	10.00	292.00	0.91	[•]
	Allotment		2019					
	Preferential Allotment	Cash	May 4, 2019	1,71,232	10.00	292.00	0.91	[●]
	Preferential	Cash	May 28,	1,71,232	10.00	292.00	0.91	[•]
	Allotment		2019					
	Preferential Allotment	Cash	July 13, 2019	3,76,712	10.00	292.00	2.01	[•]
	Allotment pursuant to conversion of	Cash	November 24, 2019	19,230	10.00	130.00	0.10	[•]
	14%CCCPS Transfer of	Cash	October 1,	38,500	10.00	250.00	0.21	[•]
	shares by Nikhil Vora	Casii	2020	38,300	10.00	230.00	0.21	[♥]
	Transfer of shares by Sixth Sense India Opportuniti es – I	Cash	October 1, 2020	1,00,000	10.00	250.00	0.53	[●]
	Transfer of shares by Sixth Sense India Opportuniti es – I	Cash	November 27, 2020	50000	10	250.00	0.27	[•]
	Transfer of shares by Nikhil Vora	Cash	November 27, 2020	38,500	10	250.00	0.21	[•]
	Transfer of shares by Sixth Sense India Opportuniti es – I	Cash	December 1, 2020	50,000	10	250.00	0.27	[•]
	Transfer of shares by Sixth Sense India Opportuniti es – I	Cash	June 17, 2021	2,50,000	10	200.00	1.33	[•]
	Transfer of shares by Sixth Sense India Opportuniti es – I	Cash	July 26, 2021	1,00,000	10	200.00	0.53	[•]

Name of Promoter	Nature of transactio n	Natur e of Consi derati on	Date of Allotment/ Transfer/T ransmissio n	No. of Equity Shares	Face value of Equit y	Offer Price/ Trans fer Price	Percentag e of the pre-offer capital (%) on a	Percenta ge of the Post- Offer capital
					Share (₹)	per Equit y	fully diluted basis	
						Share (₹)		
	Allotment pursuant to right issue	Cash	December 1, 2021	3,59,442	10	550.00	1.91	[•]
	Total Share	holding		1,21,19,58			64.55	[•]
Mahen Distribution	Further Issue	Cash	March 29, 2010	17, 00, 000	10.00	10.00	9.05	[•]
	Preferential Allotment	Cash	February 8, 2012	5,51,010	10.00	100.00	2.93	[•]
	Transfer from C. Raja Sekhar	Cash	August 25, 2014	2,500	190.00	190.00	0.01	[•]
	Transfer from Manoj Gupta	Cash	August 25, 2014	2,000	190.00	190.00	0.01	[•]
	Transfer from Varun Gupta	Cash	August 25, 2014	1,250	190.00	190.00	0.01	[•]
	Transfer from Parikshit Somani	Cash	August 25, 2014	1,125	190.00	190.00	0.01	[•]
	Transfer from Sandeep Dutta	Cash	August 25, 2014	1,125	190.00	190.00	0.01	[•]
	Transfer from Juhi Chaturvedi	Cash	August 25, 2014	1,125	190.00	190.00	0.01	[•]
	Transfer from Rishabh Saxena	Cash	August 25, 2014	875	190.00	190.00	Negligible	[•]
	Transfer from P.Rajendran	Cash	August 28, 2014	2,500	190.00	190.00	0.01	[•]
	Transfer from Sunil Mathew	Cash	August 28, 2014	1,500	190.00	190.00	0.01	[•]
	Transfer from Asif Nagariya	Cash	August 28, 2014	1,500	190.00	190.00	0.01	[•]
	Transfer from Varundeep	Cash	August 28, 2014	1,125	190.00	190.00	0.01	[•]
	Transfer from A. Victor Solomon	Cash	August 28, 2014	1,000	190.00	190.00	0.01	[•]
	Transfer from Hinesh Kishor Kotecha	Cash	August 28, 2014	875	190.00	190.00	Negligible	[•]

Name of Promoter	Nature of transactio n	Natur e of Consi derati on	Date of Allotment/ Transfer/T ransmissio n	No. of Equity Shares	Face value of Equit y Share (₹)	Offer Price/ Trans fer Price per Equit y Share (₹)	Percentag e of the pre-offer capital (%) on a fully diluted basis	Percenta ge of the Post- Offer capital
	Transfer of shares to Shashi Bhushan Budhiraja	Cash	March 21, 2015	(16,130)	155.00	155.00	(0.09)	
	Transfer of shares to Manorama Budhiraja	Cash	March 21, 2015	(3,230)	155.00	155.00	(0.02)	
	Transfer of shares to Sudeep Budhiraja	Cash	March 21, 2015	(13,000)	155.00	155.00	(0.07)	
	Transfer from C. Raja Sekhar		October 19, 2015	7,500	229.00	229.00	0.04	[•]
	Transfer from P. Rajendran	Cash	October 19, 2015	7,500	229.00	229.00	0.04	[•]
	Transfer from Manoj Gupta	Cash	October 19, 2015	6,000	229.00	229.00	0.03	[•]
	Transfer from Asif Nagariya	Cash	October 19, 2015	4,500	229.00	229.00	0.02	[•]
	Transfer from Sunil Mathew	Cash	October 19, 2015	4,500	229.00	229.00	0.02	[•]
	Transfer from A. Victor Solomon	Cash	October 19, 2015	3,500	229.00	229.00	0.02	[•]
	Transfer from Juhi Chaturvedi	Cash	October 19, 2015	3,375	229.00	229.00	0.02	[•]
	Transfer from Sandeep Dutta	Cash	October 19, 2015	3,375	229.00	229.00	0.02	[•]
	Transfer from Varundeep	Cash	October 19, 2015	3,375	229.00	229.00	0.02	[•]
	Transfer C from Parikshit Somani		October 19, 2015	3,375	229.00	229.00	0.02	[•]
	Transfer Cas from Hinesh Kishore Kotecha		October 19, 2015	2,625	229.00	229.00	0.01	[•]
	Transfer from Rishabh Saxena		October 19, 2015	2,625	229.00	229.00	0.01	[•]

Name of Promoter	Nature of transactio n	Natur e of Consi derati on	Date of Allotment/ Transfer/T ransmissio n	No. of Equity Shares	Face value of Equit y Share (₹)	Offer Price/ Trans fer Price per Equit y Share (₹)	Percentag e of the pre-offer capital (%) on a fully diluted basis	Percenta ge of the Post- Offer capital
	Transfer from B. Venkata Kotecha	Cash	October 19, 2015	2,500	229.00	229.00	0.01	[•]
	Transfer from Varun Gupta Total Shareho		October 19, 2015	1,250	229.00	229.00	0.01	[•]
				22,93,15 0			12.21	[●]
Yashovard han Saboo	Initial Subscription to MoA	Cash	November 5, 2007	1	10.00	10.00	Negligible	[•]
	Transfer from Randeep Singh Arneja	Cash	March 25, 2015	19,230	100.00	100.00	0.10	[•]
	Transfer from Perfect Homfin Private Limited	Cash	October 19, 2015	45,455	158.50	158.50	0.24	[•]
	Allotment pursuant to conversion of 12%CCCPS	Cash	September 8, 2017	45,445	10.00	110.00	0.24	[•]
	Allotment pursuant to Ethos ESOP 2013	Cash	February 5, 2018	15,000	10.00	120. 00	0.08	[•]
	Allotment pursuant to conversion of 14%CCCPS	Cash	November 14, 2019	19,231	10.00	130.00	0.10	[•]
	Gift of shares by Rajendra Kumar Saboo	Cash	January 5, 2021	1,37,066	Nil	Nil	0.73	[•]
	Transfer of shares by Sixth Sense India Opportuniti es – I	Cash	June 30, 2021	75,000	200.00	200.00	0.40	[•]
	Allotment pursuant to Ethos ESOP 2013	Cash	July 31, 2021	15,000	10.00	120.00	0.08	[•]

Name of Promoter	Nature of transactio n	Natur e of Consi derati on	Date of Allotment/ Transfer/T ransmissio n	No. of Equity Shares	Face value of Equit y Share (₹)	Offer Price/ Trans fer Price per Equit y Share (₹)	Percentag e of the pre-offer capital (%) on a fully diluted basis	Percenta ge of the Post- Offer capital
	Allotment pursuant to Ethos Rights Issue – 2021	Cash	December 1, 2021	9,955	10.00	550.00	0.05	[•]
	Transfer of Equity Shares to Satvika Saboo	Cash	December 21, 2021	(2000)	0.00	0.00	(0.01)	[•]
	Transfer of Cash Equity Shares to Malvika Saboo		December 21, 2021	(2,000)	0.00	0.00	(0.01)	[•]
	Total Share	holding		3,77,383			2.01	[•]

- (b) All the Equity Shares held by our Promoters were fully paid-up on the respective dates of acquisition of such Equity Shares.
- (c) As on the date of this Draft Red Herring Prospectus, none of Equity Shares in the Company are pledged.
- (d) Shareholding of our Promoters, Promoter Group and Directors of the Promoter's in our Company as on date of filing Draft Red Herring Prospectus

Sr. No.	Name of the Shareholder	Pre	-Offer	Post-Offer											
		No. of Equity Shares	% of total Shareholding on a fully diluted basis	No. of Equity Shares	% of total Shareholding										
	Promoters														
Promoter	Promoters  1 KDDI Limited 1.21.19.588 64.55 []														
1.	KDDL Limited	1,21,19,588	64.55	[•]	[•]										
2.	Mahen Distribution	22,93,150	12.21	[•]	[•]										
3.	Yashovardhan Saboo*	3,77,383	2.01	[•]	[•]										
Promoter	rs Group														
1.	Rajendra Kumar Saboo	1	Negligible	[•]	[•]										
2.	Usha Devi Saboo	1	Negligible	[•]	[•]										
3.	Anuradha Saboo	67,957	0.36	[•]	[•]										
4.	Jai Vardhan Saboo	1,07,625	0.57	[•]	[•]										
5.	Pranav Shankar Saboo	1	Negligible	[•]	[•]										
6.	Satvika Saboo	2,001	0.01	[•]	[•]										
7.	Saboo Ventures LLP	3,90,583	2.08	[•]	[•]										
8.	Pushpa Manjari Mohatta	1	0.00	[•]	[•]										
9.	Alok Mohatta	1	Negligible	[•]	[•]										
10.	Narendra Kumar Mohatta	19,734	0.10	[•]	[•]										
11.	Dream Digital Technology Private Limited	7,885	0.04	[•]	[•]										
12.	Vardhan Properties and Investment Private Limited	50,000	0.27	[•]	[•]										
13.	VBL Innovations Private Limited	20,500	0.11	[•]	[•]										
14.	Saboo Housing Projects LLP	1	Negligible	[•]	[•]										

Directors of Promoter												
1	Anil Khanna#	12,822	0.07	[•]	[•]							
2	C Raja Sekhar <sup>^</sup>	23,644	0.13	[•]	[•]							
Total		1,54,92,878	82.52	[•]	[•]							

<sup>\*</sup>Yashovardhan Saboo is a director in our Company and is also a director in KDDL Limited and Mahen Distribution Limited, our Promoters.

#### 7. Details of Promoter's contribution and lock in:

- (i) Pursuant to Regulations 14 and 16 of the SEBI ICDR Regulations, an aggregate of 20% of the fully diluted post-Offer Equity Share capital of our Company held by our Promoters shall be considered as minimum promoter's contribution and locked-in for a locked-in for a period of eighteen months ("Minimum Promoter Contribution") as minimum promoters' contribution from the date of Allotment, and the Promoter's shareholding in excess of 20% of the fully diluted post-Offer Equity Share capital shall be locked in for a period of six months from the date of Allotment.
- (ii) The details of the Equity Shares held by our Promoters, which shall be locked-in for a period of eighteen months as minimum Promoter's contribution from the date of Allotment are set out in the following table:

Name of Promot er	Number of Equity Shares locked-in	Date of allotm ent of Equit y Share s and when made fully paid- up	Nature of transa ction	Face Value per Equity Share (₹)	Offer/ Acquisition price per Equity Share (₹)	Percentag e of the Pre-Offer paid-up capital (%)	Percentage of the post- Offer paid- up capital	Date up to which Equity Shares are subject to lock- in
[•]	[●]	[•]	[•]	[•]	[•]	[•]	[•]	[•]

- (iii) Our Promoter has agreed not to sell, transfer, charge, pledge or otherwise encumber in any manner, the Minimum Promoter's Contribution and Offered Shares from the date of filing this Draft Red Herring Prospectus, until the expiry of the lock-in specified above, or for such other time as required under SEBI ICDR Regulations, except as may be permitted, in accordance with the SEBI ICDR Regulations.
- (iv) Our Company undertakes that the Equity Shares that are being locked-in are not and will not be, ineligible for computation of Minimum Promoter's Contribution in terms of Regulation 15 of the SEBI ICDR Regulations. In this connection, we confirm the following:
  - (a) The Equity Shares offered for Promoters' contribution have not been acquired in the last three years (a) for consideration other than cash and revaluation of assets or capitalisation of intangible assets; or (b) have resulted from bonus issue by utilisation of revaluation reserves or unrealised profits of our Company or resulted from bonus issue against Equity Shares which are otherwise ineligible for computation of Promoters' contribution;
  - (b) The Promoters' contribution does not include any Equity Shares acquired during the preceding one year and at a price lower than the price at which the Equity Shares are being offered to the public in the Offer;
  - (c) Our Company has not been formed by the conversion of a partnership firm into a company or a limited liability partnership into a company and hence, no Equity Shares have been issued in the one year immediately preceding the date of this Draft Red Herring Prospectus pursuant to conversion from a partnership firm;
  - (d) The Equity Shares held by our Promoters and offered for Promoters' contribution are not subject

<sup>#</sup>Anil Khanna is a director in our Company, and is also a director in KDDL Limited our, Promoter.

<sup>^</sup> C Raja Sekhar is a director in Mahen Distribution Limited.

to any pledge or encumbrance;

(e) All the Equity Shares of our Company held by our Promoters and Selling Shareholders except Nagarajan Subramanian, who is holding 28,666 Equity Shares in physical form. The Equity Shares held by Nagarajan Subramanian in physical form are not offered in Offer for Sale. Further, Saboo Housing Projects LLP, Satvika Saboo, Usha Devi Saboo, Pranav Shankar Saboo, Pushpa Manjari Mohtaa, Alok Mohtta members of the Promoter's Group, have one share each in physical form.

Other requirements in respect of lock-in:

- (i) In addition to 20% of the fully diluted post-Offer shareholding of our Company held by our Promoters and locked in for eighteen months as specified above, the entire pre-Offer Equity Share capital of our Company, (other than the Equity Shares with respect to the Offer for Sale) and any unsubscribed portion of the Offer for Sale by the Selling Shareholder(s) will be locked-in for a period of six months from the date of Allotment.
- (ii) The Equity Shares held by our Promoters, which will be locked-in may be transferred to and among the members of our Promoter Group or to any new Promoter, subject to continuation of the lock-in in the hands of the transferees for the remaining period and compliance with the SEBI Takeover Regulations, as applicable.
- (iii) Pursuant to Regulation 21(a) of the SEBI ICDR Regulations, the Equity Shares held by our Promoters, which are locked-in for a period of eighteen months from the date of Allotment may be pledged only with scheduled commercial banks, public financial institutions, Systemically Important NBFC or housing finance companies as collateral security for loans granted by such banks, public financial institutions, Systemically Important NBFC or housing finance companies, provided that such loans have been granted by such bank or institution for the purpose of financing one or more of the objects of the Offer and pledge of the Equity Shares is a term of sanction of such loans.
- (iv) Pursuant to Regulation 21(b) of the SEBI ICDR Regulations, the Equity Shares held by our Promoters which are locked-in for a period of six months from the date of Allotment may be pledged only with scheduled commercial banks, public financial institutions, Systemically Important NBFC or housing finance companies as collateral security for loans granted by such banks or public financial institutions, provided that such pledge of the Equity Shares is one of the terms of the sanction of such loans.
- (v) The Equity Shares held by any person other than our Promoters and locked-in for a period of six months from the date of Allotment in the Offer may be transferred to any other person holding the Equity Shares which are locked-in, subject to continuation of the lock-in in the hands of transferees for the remaining period and compliance with the SEBI Takeover Regulations.

Lock-in of the Equity Shares to be allotted, if any, to the Anchor Investors

50% of the Equity Shares allotted to Anchor Investors Portion shall be locked-in for a period of 30 days from the date of Allotment and remaining Equity Shares allotted to Anchor Investor shall remain locked-in for a period of 90 days.

Recording on non-transferability of Equity Shares locked-in

As required under Regulation 20 of the SEBI ICDR Regulations, our Company shall ensure that the details of the Equity Shares locked-in are recorded by the relevant Depository.

# 8. Shareholding Pattern of our Company

The table below presents the shareholding pattern of our Company as on the date of filing of this Draft Red Herring Prospectus:

Categ ory (I)	Categor y of sharehol der (II)	Nos. Of sharehol ders (III)	No. of fully paid-up Equity Shares held (IV)	No. of Part ly paid up Equi ty Shar es held (V)	No. of shares underly ing Deposit ory Receipt s (VI)	Total nos. shares held (VII) = (IV)+(V )+ (VI)	Sharehol ding as a % of total no. of shares (calculate d as per SCRR, 1957) (VIII) As a % of (A+B+C2	Number of Voting Rights held in each class of securities (IX)  No of Voting (XIV) Rights  Total as a % of (A+B+ C)  Numbe r if Voting Right		No of Voting (XIV) Rights  Total  Numbe r if Voting Voting C		No of Voting (XIV) Rights  Total  Numbe r if Voting Voting C		No of Voting (XIV) Rights  Total  Numbe r if Voting Voting C		held in each class of securities (IX)  Share Under ng Outst ding conver ble securities (XIV) Rights  No of Voting (XIV) Rights  Total as a % of (A+B+ S) (XIV) Rights  Numbe r if Voting (VA)  Voting Converbed (VA)  Total (VA)  Total (VA)  (VA)  (VA)		Sharehold ing, as a % assuming full conversion of convertible securities (as a percentage of diluted share capital) (XI)= (VII)+(X) As a % of	Loc sh	mber of ked in tares XII)  As a % of total Shar es held (b)	Sh ple othe encu	mber of hares edged or erwise umber ed (III)  As a % of total Shar es held (b)	Number of Equity Shares held in dematerial ized form (XIV)*
												(A+B+C2											
(A)	Promoter & Promoter Group	19	1,54,56, 412	1	-	1,54,56, 412	82.32	1,54,56, 412	1,54,56, 412	82.32	ı	1,54,56,41	-	-	-	-	1,54,56,40 6						
(B)	Public	229	33,19,08 8	-	-	33,19,08 8	17.68	33,19,08 8	33,19,08 8	17.68	-	33,19,088	-	-	-	-	22,95,217						
(C)	Non- Promoter -Non Public	-	-	-	-	-	-	-	-	-	-	-	-	-	-	-	-						

Categ ory (I)	Categor y of sharehol der (II)	Nos. Of sharehol ders (III)	No. of fully paid-up Equity Shares held (IV)	No. of Part ly paid up Equi ty Shar es held (V)	No. of shares underly ing Deposit ory Receipt s (VI)	Total nos. shares held (VII) = (IV)+(V )+ (VI)	Sharehol ding as a % of total no. of shares (calculate d as per SCRR, 1957) (VIII) As a % of (A+B+C2	held		ss of	No. of Shares Underlyi ng Outstan ding converti ble securitie s (includin g Warrant s) (X)	Sharehold ing, as a % assuming full conversio n of convertible e securities (as a percentage of diluted share capital) (XI)= (VII)+(X) As a % of (A+B+C2)	Loc	Mber of ked in lares XII)  As a % of total Shar es held (b)	Sh ple othe encu	mber of lares dged or erwise limber ed (III)  As a % of total Shar es held (b)	Number of Equity Shares held in dematerial ized form (XIV)*
(C1)	Shares underlyi ng DRs	-	-	-	-	-	-	-	-	-	-	-	-	-	1	-	-
(C2)	Shares held by Employe e Trusts	-	-	-	-	-	-	-	-	-	-	-	-	-	-	-	-
	Total	248	1,87,75, 500	-	-	1,87,75, 500	100	1,87,75, 500	1,87,75, 500	100	-	1,87,75,50 0	-	-		-	1,77,51,62 3

<sup>\*</sup> Saboo Housing Projects LLP, Satvika Saboo, Usha Devi Saboo, Pranav Shankar Saboo, Pushpa Manjari Mohtaa, Alok Mohtta members of the Promoter's Group, have one share each in physical form.

# 9. Details of Major Shareholders of our Company

(a) Set forth below is a list of Shareholders holding 1% or more of the paid-up Equity Share capital of our Company as on the date of filing of this Draft Red Herring Prospectus:

Sr. No.	Name of Shareholder	Pre-Offer				
		Number of Equity Shares on a fully diluted basis	% of paid -up Equity Share capital	% of paid- up Equity Share capital on a fully diluted basis		
1.	KDDL Limited	1,21,19,588	64.55%	64.55%		
2.	Mahen Distribution Limited	22,93,150	12.21%	12.21%		
3.	Mukul Mahavir Agrawal	9,24,121	4.92%	4.92%		
4.	Alchemy Capital Management Pvt Ltd	5,12,500	2.73%	2.73%		
5.	Siddharth Iyer	4,91,769	2.62%	2.62%		
6.	Saboo Ventures LLP	3,90,583	2.08%	2.08%		
7.	Yashovardhan Saboo	3,77,383	2.01%	2.01%		
8.	Pulkit Sekhsaria	2,72,728	1.45%	1.45%		
9.	Rahul Kayan	2,39,726	1.28%	1.28%		
	Total	1,76,21,548	93.85%	93.85%		

(b) Set forth below is a list of Shareholders holding 1% or more of the paid-up Equity Share capital of our Company, of 10 (ten) days prior to the date of filing of this Draft Red Herring Prospectus:

Sr.	Name of Shareholder	Pre-Offer					
No.		Number of Equity	% of paid -up	% of paid- up			
		Shares on a fully	Equity	Equity Share			
		diluted basis	Share capital	capital on a fully			
				diluted basis			
1.	KDDL Limited	1,21,19,588	64.55%	64.55%			
2.	Mahen Distribution Limited	22,93,150	12.21%	12.21%			
3.	Mukul Mahavir Agrawal	9,24,121	4.92%	4.92%			
4.	Alchemy Capital Management	5,12,500	2.73%	2.73%			
	Pvt Ltd						
5.	Siddharth Iyer	4,91,769	2.62%	2.62%			
6.	Saboo Ventures LLP	3,90,583	2.08%	2.08%			
7.	Yashovardhan Saboo	3,77,383	2.01%	2.01%			
8.	Pulkit Sekhsaria	2,72,728	1.45%	1.45%			
9.	Rahul Kayan	2,39,726	1.28%	1.28%			
	Total	1,76,21,548	93.85%	93.85%			

(c) Set forth below is a list of Shareholders holding 1% or more of the paid-up Equity Share capital of our Company, as of one year prior to the date of this Draft Red Herring Prospectus:

Sr. No.	Name of Shareholder	Pre-Offer				
		Number of Equity Shares on a fully diluted basis	% of paid -up Equity Share capital	% of paid- up Equity Share capital on a fully diluted basis		
1.	KDDL Limited	1,14,10,146	62.65%	62.65%		
2.	Mahen Distribution Limited	22,93,150	12.59%	12.59%		
3.	Mukul Mahavir Agrawal	9,00,976	4.95%	4.95%		
4.	Alchemy Capital Management Pvt Ltd	5,00,000	2.75%	2.75%		

Sr. No.	Name of Shareholder		Pre-Offer	
		Number of Equity Shares on a fully	% of paid -up Equity	% of paid- up Equity
		diluted basis	Share capital	Share capital on a
				fully diluted basis
5.	Siddharth Iyer	4,79,452	2.63%	2.63%
6.	Saboo Ventures LLP	3,22,734	1.77%	1.77%
7.	Sixth Sense India	5,58,373	3.07%	3.07%
	Opportunities - 1			
8.	Pulkit Sekhsaria	2,72,728	1.50%	1.50%
9.	Rahul Kayan	2,39,726	1.32%	1.32%
	Total	1,69,77,285	93.22%	93.22%

(d) Set forth below is a list of Shareholders holding 1% or more of the paid-up Equity Share capital of our Company, as of two years prior to the date of this Draft Red Herring Prospectus:

Sr. No.	Name of Shareholder		Pre-Offer		
		Number of Equity Shares on a fully diluted basis	% of paid -up Equity Share capital	% of paid- up Equity Share capital on a fully diluted basis	
1.	KDDL Limited	1,11,33,146	61.13%	61.13%	
2.	Mahen Distribution Limited	22,93,150	12.59%	12.59%	
3.	Mukul Mahavir 9,00,976 Agrawal		4.95%	4.95%	
4.	Alchemy Capital Management Pvt Ltd			2.75%	
5.	Siddharth Iyer	4,79,452	2.63%	2.63%	
6.	Saboo Ventures LLP	3,22,734	1.77%	1.77%	
7.	Sixth Sense India Opportunities - 1	7,58,373	4.16%	4.16%	
8.	Pulkit Sekhsaria	2,72,728	1.50%	1.50%	
9.	Rahul Kayan	2,39,726	1.32%	1.32%	
	Total	1,69,00,285	92.79%	92.79%	

10. Other than Yashovardhan Saboo and Manoj Gupta, Anil Khanna, Nagarajan Subramanian, Pranav Shankar Saboo and Anil Kumar none of our Directors or Key Management Personnel or Senior Management Personnel hold Equity Shares of our Company. For further details, see "Our Management - Shareholding of Directors in our Company" and "Our Management - Shareholding of Key Managerial Personnel and Senior Management Personnel" on page 230 and 246.

## 11. Employee Stock Option Scheme

#### Ethos ESOP 2013

Our Company, pursuant to the resolution passed by our Board in its meeting dated February 6, 2014 and Shareholders in its meeting dated March 10, 2014, adopted the Ethos ESOP 2013. The total number of options available under Ethos ESOP 2013 were 3,50,000. The said scheme has expired on August 16, 2021 and no options under the said scheme are outstanding as on the date of this Draft Red Herring Prospectus.

The details of the options granted and Equity Shares issued under Ethos ESOP 2013 scheme in last three Financial Years, as certified by B K S & Co., Chartered Accountants, through a certificate dated January 21, 2022, are as follows:

Particulars	Details of options granted	Number of Equity Shares	Price Range(in₹)
Fiscal 2019:	2,67,500	-	120.00
Fiscal 2020	2,67,500	-	120.00
First quarter		15,000	120.00
Fiscal 2021	2,67,500	-	-
Fiscal 2022	2,67,500	-	-
Second quarter		1,04,750	120.00
Aggregate		1,19,750	

Further, no employee stock option scheme is in existence as on date of this Draft Red Herring Prospectus

12. Our Promoter Group, director of the Promoters, our Directors and their relatives have not purchased or sold any Equity Shares during a period of six months preceding the date of filing this Draft Red Herring Prospectus except as disclosed below:

Transferor	Transferee	Date	Number of Securities	Price Per Security
Anil Kumar	Saahil Khanna	October 27, 2021	1	10
Yashovardhan Saboo	Satvika Saboo	December 21, 2021	2,000	Nil
Yashovardhan Saboo	Malvika Saboo	December 21, 2021	2,000	Nil

- As on the date of this Draft Red Herring Prospectus, the BRLMs and their respective associates (as defined under the SEBI Merchant Bankers Regulations) do not hold any Equity Shares in our Company.
- 14. Our Company has no outstanding warrants, options or rights to convert compulsorily convertible preference shares, debentures, loans or other instruments convertible into the Equity Shares as on the date of this Draft Red Herring Prospectus.
- 15. Except for the allotment of Equity Shares pursuant to the Offer, our Company presently does not intend or propose to alter the capital structure for a period of six months from the Bid / Offer Opening Date, by way of split or consolidation of the denomination of Equity Shares or further issue of Equity Shares (including issue of securities convertible into or exchangeable, directly or indirectly for Equity Shares) whether on a preferential basis or issue of bonus or rights or further public issue of specified securities or qualified institutions placement or otherwise. However, if our Company enters into acquisitions, joint ventures or other arrangements, our Company may, subject to necessary approvals, consider raising additional capital to fund such activity or use Equity Shares as currency for acquisitions or participation in such joint ventures.
  - 16. Except for the Pre-IPO Placement, our Company presently does not intend or propose to alter the capital structure for a period of six months from the Bid/Offer Opening Date, by way of split or consolidation of the denomination of Equity Shares, or further issue of Equity Shares (including issue of securities convertible into or exchangeable for, directly or indirectly into Equity Shares), whether on a preferential basis or by issue of bonus or rights or further public issue of Equity Shares.
- Our Company shall ensure that transactions in Equity Shares by our Promoters and our Promoter Group during the period between the date of filing of this Draft Red Herring Prospectus or the date of registering the Red Herring Prospectus with the RoC, as the case may be, and the date of closure of the Offer shall be reported to the Stock Exchanges within 24 hours of the transaction.
- 18. Our Company has 248 Shareholders as of the date of filing of this Draft Red Herring Prospectus.
- 19. Except to the extent of participation in the Offer for Sale by the Promoters, Directors and certain members

of the Promoter Group and certain Senior Management Personnel as disclosed in this Draft Red Herring Prospectus, none of the other members of the Promoter Group, Directors, Promoters, Key Managerial Personnel or Senior Management Personnel will participate in the Offer.

- **20.** All Equity Shares are fully paid up and there are no partly paid-up Equity Shares as on the date of this Draft Red Herring Prospectus.
- 21. Our Company, the Directors, the Selling Shareholder(s) and the BRLMs have not entered into any buy-back arrangement or any other similar arrangement for purchase of Equity Shares from any person.
- 22. There have been no financing arrangements whereby our Promoters, members of the Promoter Group, our Directors and their relatives have financed the purchase of any securities of our Company, by any other person during a period of six months immediately preceding the date of this Draft Red Herring Prospectus.
- 23. No person including the Selling Shareholders, connected with the Offer, including but not limited to, the BRLMs, the Syndicate Members, our Company, our Subsidiary, the Directors, the Promoters or the members of our Promoter Group and Group Companies, shall offer or make payment of any incentive, whether direct or indirect, in any manner, whether in cash or kind or otherwise, to any Bidder for making a Bid, except for fees or commission for services rendered in relation to the Offer.
- 24. There shall be only one denomination of the Equity Shares, unless otherwise permitted by law.
- 25. All Equity Shares issued and transferred pursuant to the Offer shall be fully paid-up at the time of Allotment and there are no partly paid-up Equity Shares as on the date of this Draft Red Herring Prospectus.

#### **OBJECTS OF THE OFFER**

The present Offer comprises of the Fresh Issue of [•] Equity Shares, aggregating up to ₹40,000 lakhs by our Company and an Offer for Sale of up to 11,08,037 Equity Shares, aggregating up to ₹ [•] lakhs by the Selling Shareholders.

#### Offer for Sale

Each of the Selling Shareholders will be entitled to the proceeds of the Offer for Sale after deducting its portion of the Offer related expenses and relevant taxes thereon. Our Company will not receive any proceeds from the Offer for Sale and the proceeds received from the Offer for Sale will not form part of the Net Proceeds. Other than the listing fees for the Offer, which will be borne by our Company, and the fees and expenses of the legal counsel and the chartered accountants to the Selling Shareholders, which will be borne by the Selling Shareholders, all other cost, fees and expenses in respect of the Offer will be shared amongst our Company and the Selling Shareholders on a pro-rata basis, in proportion to the Equity Shares issued and allotted by our Company in the Fresh Issue and the Offered Shares sold by the Selling Shareholders in the Offer for Sale, upon successful completion of the Offer.

#### Fresh Issue

Requirement of funds:

We propose to utilise the Net Proceeds towards funding the following objects:

- 1. Repayment or pre-payment, in full or in part, of all or certain borrowings availed by our Company;
- 2. Funding working capital requirements of our Company; and
- 3. Financing the capital expenditure for (i) establishing new stores and renovation of certain existing stores and (ii) upgradation of enterprise resource planning software
- 4. General corporate purpose

(collectively, referred to herein as the "Objects").

The objects clause in the Memorandum of Association, enable us (i). to undertake our existing business activities; and (ii) to undertake the activities proposed to be funded from the Net Proceeds. Further, our Company expects to receive the benefits of listing of the Equity Shares, including to enhance our visibility and our brand image among our existing and potential customers and creation of a public market for our Equity Shares in India.

#### **Net Proceeds**

The details of the proceeds from the Fresh Issue are summarised in the following table:

Particulars	Amount (₹ in lakhs)
Gross Proceeds of the Fresh Issue^	Up to 40,000
(Less) Offer related expenses in relation to the Fresh Issue#	[•]
Net Proceeds*	[•]

\*Includes the proceeds, if any, received pursuant to the Pre-IPO Placement. Upon allotment of Equity Shares issued pursuant to the Pre-IPO Placement, we may utilise the proceeds from such Pre-IPO Placement towards the Objects of the Offer prior to completion of the Offer. If the Pre-IPO Placement is undertaken, the Fresh Issue size will be reduced by the amount raised from the Pre-IPO Placement and the minimum Offer size shall constitute at least [•]% of the post-Offer paid-up Equity Share capital of our Company subject to compliance with Rule 19(2)(b) of the SCRR. The proceeds from such Pre-IPO Placement will be accordingly deducted from the Net Proceeds and will not be subject to monitoring of funds by the Monitoring Agency. Details of the Pre-IPO Placement, if undertaken, shall be included in the Red Herring Prospectus.

#All costs, fees and expenses relating to the Offer (other than the listing fees and the fees and expenses of the legal counsel and chartered accountants to the Selling Shareholders) shall be shared amongst our Company and the Selling Shareholders as set out above

#### **Utilisation of Net Proceeds**

The Net Proceeds are proposed to be utilised in accordance with the details provided in the following table:

Particulars	Amount (₹ in lakhs)
Repayment or pre-payment, in full or in part, of all or certain borrowings availed by our Company	2,989.09
Funding working capital requirements of our Company	23,675.22
Financing the establishment of new stores and renovation of the certain existing stores	3,327.28
Financing the upgradation of ERP	198.01
General corporate purpose*	[•]
Total	[•]

<sup>\*</sup>To be finalised upon determination of the Offer Price and updated in the Prospectus prior to filing with the RoC. The amount utilised for general corporate purposes shall not exceed 25% of the Gross Proceeds from the Fresh Issue.

#### Proposed Schedule of Implementation and Deployment of Net Proceeds

The following table sets forth the schedule of the expected deployment of the Net Proceeds:

(₹ in lakhs)

Particulars	Total - estimated cost	Amount to be funded from the Net Proceeds	Estimated deployment of Net Proceeds in Fiscal 2022	Estimated deployment of Net Proceeds in Fiscal 2023	Estimated deployment of Net Proceeds in Fiscal 2024
Repayment or pre-payment, in full or in part, of all or certain borrowings availed by our Company	2,989.09	2,989.09	1	2,989.09	-
Funding working capital requirements of our Company	23,675.22	23,675.22	1,753.11	11,712.29	10,209.82
Financing the establishment of new stores and renovation of existing stores	3,327.28	3,327.28	-	2,906.12	421.16
Financing the upgradation of ERP	198.01	198.01	-	198.01	-
General Corporate purpose*	[•]	[•]	[•]	[•]	[•]
Total	[•]	[•]	[•]	[•]	[•]

<sup>\*</sup>To be finalised upon determination of the Offer Price and updated in the Prospectus prior to filing with the RoC. The amount utilised for general corporate purposes shall not exceed 25% of the Gross Proceeds from the Fresh Issue.

#### Means of Finance and deployment of Net Proceeds

The fund requirements for all objects are proposed to be entirely funded from the Net Proceeds. Accordingly, we confirm that there is no requirement for us to make firm arrangements of finance under Regulation 7(1)(e) of the SEBI ICDR Regulations through verifiable means towards 75% of the stated means of finance.

The deployment of funds indicated above is based on management estimates, current circumstances of our business, current and valid quotations from suppliers, prevailing market conditions, which are subject to change, and other commercial and technical factors. The deployment of funds described herein has not been appraised by any bank or

<sup>\*</sup> To be determined upon finalisation of the Offer Price and updated in the Prospectus prior to filing with the RoC.

financial institution or any other independent agency. We may have to revise our funding requirements and deployment from time to time on account of various factors, such as financial and market conditions, competition, business and strategy and interest/exchange rate fluctuations and other external factors, which may not be within the control of our management. This may entail rescheduling the proposed utilisation of the Net Proceeds and changing the allocation of funds from its planned allocation at the discretion of our management, subject to compliance with applicable law. For further details, see "Risk Factors—Our funding requirements and the proposed deployment of Net Proceeds have not been appraised by any bank or financial institution or any other independent agency and our management will have broad discretion over the use of the Net Proceeds" on page 57.

In the event the Net Proceeds are not completely utilised for the objects stated above by the end of Fiscal 2024, such amounts will be utilised (in part or full) in subsequent periods, as determined by our Company, in accordance with applicable law.

# **Details of the Objects of the Offer**

## 1. Repayment or pre-payment, in full or in part, of all or certain borrowings availed by our Company

Our Company has entered into various financing arrangements from time to time, with various lenders. The financing arrangements availed by our Company include inter alia term loans and working capital facilities. For further details, see "*Financial Indebtedness*" on page 352.

As at September 30, 2021, our total outstanding non-current borrowings including current maturities of longterm borrowings and our current borrowings amounted to ₹ 5,814.10 lakhs, on a consolidated basis. Our Company proposes to utilize an estimated amount of ₹ 2,989.09 lakhs from the Net Proceeds towards full or partial repayment or pre-payment of certain borrowings availed by our Company. Given the nature of these borrowings and the terms of repayment or prepayment, the aggregate outstanding amounts under these borrowings may vary from time to time and our Company may, in accordance with the relevant repayment schedule, repay or refinance some of their existing borrowings prior to Allotment or avail of additional credit facilities. If at the time of allotment, any of the below-mentioned loans are repaid in part or full or refinanced or if any additional credit facilities are availed or drawn down or if the limits under the working capital borrowings are increased, then our Company may utilise the Net Proceeds for part or full prepayment / repayment of any such refinanced facilities or repayment of any additional facilities obtained by our Company. However, the aggregate amount to be utilised from the Net Proceeds towards prepayment or repayment of borrowings (including refinanced or additional facilities availed, if any), in part or full, would not exceed ₹ 2,989.09 lakhs. We believe that such repayment/pre-payment will help reduce our outstanding indebtedness and debt servicing costs and enable utilisation of our accruals for further investment in our business growth and expansion. Additionally, we believe that the leverage capacity of our Company will improve our ability to raise further resources in the future to fund our potential business development opportunities and plans to grow and expand our business.

For the list of the borrowings availed by our Company, which are proposed to be fully or partially repaid or pre-paid from the Net Proceeds, please refer to the table below and for details of the outstanding borrowings of our Company as of September 30, 2021.

(₹ in lakhs)

S. No.	Name of the Lender	Nature of borrowin g	Purpose	Amount Sanctione d	Amount Outstandin g as at September 30, 2021	Repayme nt Date / Schedule	Interes t rate%	Prepayment penalty
1	IDBI	Cash	Workin	2,210.00	612.91	Repayable	10.50	Nil
	Bank	Credit	g			on	% per	
	Limited	facilities	Capital			demand	annum	
2	IDBI	Working	Workin	330.00	330.00	Tenor -	8.80%	Nil
	Bank	Capital	g			March 31,	per	
	Limited	Term	Capital			2022 to	annum	
		Loan				March 31,		
		under				2025		
		Guarantee						

S. No.	Name of the Lender	Nature of borrowin g	Purpose	Amount Sanctione d	Amount Outstandin g as at September 30, 2021	Repayme nt Date / Schedule	Interes t rate%	Prepayment penalty
		Emergenc y Credit Line (GECL) 2.0 scheme.						
3	Bank of Maharas htra	Cash Credit facilities	Workin g Capital	2,000.00	562.76	Repayable on demand	11.00 % per annum	Nil
4	Bank of Maharas htra	Working Capital Term Loan under Guarantee Emergenc y Credit Line (GECL) 2.0 scheme.	Workin g Capital	389.00	389.00	Tenor – April 30, 2022 to April 30, 2026	7.50% per annum	Nil
5	Jammu and Kashmir Bank	Cash Credit facilities	Workin g Capital	890.00	418.42	Repayable on demand	8.35% per annum	Nil
6	Jammu and Kashmir Bank	Working Capital Term Loan under Guarantee Emergenc y Credit Line (GECL) 2.0 scheme.	Workin g Capital	176.00	176.00	Tenor - March 31, 2022 to March 31, 2025.	8.20% per annum	Nil
7	Dhansar Capital Limited	Unsecured Loan	Workin g Capital	500.00	500.00	1 Year	12% per annum	Nil
	Total			6,495.00	2,989.09	1		

**Note:** In accordance with Clause 9(A)(2)(b) of Part A of Schedule VI of the SEBI ICDR Regulations which requires a certificate from the statutory auditor certifying the utilization of loan for the purpose availed, the Company has obtained the requisite certificate.

(vi) Other commercial considerations including, among others, the amount of the loan outstanding and the remaining tenor of the loan.

Some of our financing facilities provide for the levy of prepayment penalties. Given the nature of these borrowings and the terms of prepayment, the aggregate outstanding loan amounts may vary from time to time. In the event that there are any prepayment penalties required to be paid under the terms of the relevant financing agreements, such prepayment penalties shall be paid by our Company out of the Net Proceeds.

## 2. Funding working capital requirements of our Company

We fund a majority of our working capital requirements in the ordinary course of business from borrowing and internal accruals. As of September 30, 2021, the aggregate amount sanctioned by the banks, Intercorporate deposit, deposit from Shareholders to our Company under the fund based working capital facilities amounted to ₹ 12,801.21 lakhs. For details of the working capital facilities availed by us, see "Financial Indebtedness" on page 352.

We are engaged in the business of operating operates a chain of luxury watch boutiques. As a part of our business we are required to buy watches, pay lease rent for the stores we are operating in. With the expansion of business in both product segment and geographical segment (increase in new store), requires more inventory for the stores. All these factors may result in increase in the quantum of working capital requirements.

## Basis of estimation of incremental working capital requirement

The estimates of the working capital requirements for the Financial Years ending on March 31, 2022, March 31, 2023, and March 31, 2024\_have been prepared based on the management estimates of future financial performance. The projection has been prepared using a set of assumptions that include assumptions about future events and management's actions that are not necessarily expected to occur. On the basis of existing and estimated working capital requirement of our Company on standalone basis, and assumptions for such working capital requirements, our Board pursuant through its resolution dated January 19, 2022 has approved the projected working capital requirements for Financial Years 2022, 2023 and 2024 and the proposed funding of such working capital requirements as set forth below:

Particular	March 31, 2019 (₹ in lakhs)	Holding Levels (Days)	March 31, 2020 (₹ in lakhs)	Holding Levels (Days)	March 31, 2021 (₹ in lakhs)	Holding Levels (Days)	September 30, 2021 (₹ in lakhs)	Holding Levels (Days)
Current asse	t							
Inventories	20,556.94	169	21,859.01	174	19,777.12	187	21,151.81	173
Financial Assets								
Trade receivables	891.61	7	938.32	7	1,218.04	12	618.13	5
Cash and cash equivalents	756.76	6	983.60	8	1,830.83	17	3,193.51	26
Other bank balance	120.97	1	109.99	1	220.47	2	724.31	6
Loans	11.61	-	14.19	-	18.13	-	36.09	-
Other Financial Assets	680.81	6	1,278.58	10	1,011.70	10	570.72	5
Other Current Assets	2,161.45	18	2,381.52	19	1,576.50	15	1,665.71	14
Total Current asset (A)	25,180.15	207.00	27,565.21	219	25,652.79	243	27,960.28	229
Current liabilities								
Financial Lia		50	5,000,75	40	2 400 61	22	2 470 01	20
Borrowings	6,086.06	50	5,998.75	48	3,490.61	33	3,479.91	28
Lease Liabilities	1,903.13	56	1,890.74	58	1,913.60	68	2,118.71	17
Trade payables	6,761.05	56	7,243.27	58	7,199.35	68	8,292.27	68

Particular	March 31, 2019 (₹ in lakhs)	Holding Levels (Days)	March 31, 2020 (₹ in lakhs)	Holding Levels (Days)	March 31, 2021 (₹ in lakhs)	Holding Levels (Days)	September 30, 2021 (₹ in lakhs)	Holding Levels (Days)
-Other financial liabilities	929.69	8	979.03	8	971.03	9	897.63	7
Other Current Liabilities	654.29	5	1,057.84	8	916.91	9	1,023.62	8
Provision	135.53	1	237.36	2	249.45	2	305.15	2
Current tax liabilities	307.43	-	38.00	-	58.10	1	60.43	1
Total Current liabilities (B)	16,777.18	176	17,444.99	182	14,799.05	190	16,177.72	131
Working Capital Gap (A) – (B)	8,402.97	31	10,120.22	37	10,853.74	53	11,782.56	98
Internal Accruals	8,402.97		10,120.22		10,853.74		11,782.56	
Short Term Borrowings	-		-		-		-	
Total	8,402.97		10,120.22		10,853.74		11,782.56	
Total	8,402.97		10,120.22		10,853.74		11,782.56	

## **Expected working capital requirements**

On the basis of our existing working capital requirements and estimated working capital requirements, our Board pursuant to its resolution dated January 19, 2022, has approved the projected working capital requirements for Financial Year 2022, Financial Year 2023 and Financial Year 2024, together with the assumptions and justifications for holding levels, and the proposed funding of such working capital requirements, as set forth below:

(Rs. in lakhs)

S.	Particulars	As at March 31,	As at March 31, 2023	As at March 31, 2024
No.		2022 [Estimated]	[Estimated]	[Estimated]
A	Current Assets			
1	Inventories	26,241.58	34,062.33	46,587.39
2	Trade receivables	926.17	1,651.51	2,541.13
3	Cash and cash equivalents	2,315.43	2,477.26	3,388.17
4	Other bank balance	617.45	825.75	1,129.39
5	Loans	154.36	206.44	282.35
6	Other financial assets	771.81	1,032.19	1,411.74
7	Other current assets	2,161.07	2,477.26	2,823.48
	Total Current Assets (A)	33,187.87	42,732.74	58,163.65
II	Current Liabilities			

S. No.	Particulars	As at March 31, 2022 [Estimated]	As at March 31, 2023 [Estimated]	As at March 31, 2024 [Estimated]
		5,402.68		
1	Trade Payables	9,261.73	12,386.30	16,940.87
2	Other financial liabilities	1,080.54	1,032.19	1,129.39
3	Other current liabilities	926.17	1,032.19	1,411.74
4	Provisions	308.72	412.88	564.70
5	Current tax provisions	154.36	103.22	141.17
	Total Current Liabilities (B)	17,134.20	14,966.78	20,187.87
III	Working Capital Requirement (C=A-B)	16,053.67	27,765.96	37,975.78
IV	Funding Pattern			
1	Short Term Borrowings (D)	-	-	-
2	Internal Accruals/Equity (E)^	14,300.56	14,300.56	14,300.56
	Net Working Capital Requirement (G = C-D-E)	1,753.11*	13,465.40 *	23,675.22*
	Amount proposed to be utilised from Issue Proceeds#	1,753.11*	12,478.49	9,526.65

<sup>\*</sup>Cumulative working capital requirements

Accordingly, we propose to utilise ₹ 9,526.65 lakhs, ₹ 12,478.49 lakhs and ₹ 1,753.11 lakhs from the Net Proceeds to fund working capital requirements of our Company in Financial Year 2024, Financial Year 2023 and Financial Year 2022, respectively.

## Assumptions for our estimated working capital requirement

Particulars	Number of days						
	For the period ended March 31, 2019 (actual)	For the period ended March 31, 2020(actual	For the period ended March 31, 2021(actu al)	For the period ended September 30, 2021	March 31, 2022 (Projecte d)	March 31, 2023 (Projecte d)	March 31, 2024 (Projec ted)
Current asset							
Inventories	169	174	187	173	170	165	165
Trade receivables	7	7	12	5	6	8	9
Cash and cash equivalents	6	8	17	26	15	12	12
Other bank balance	1	1	2	6	4	4	4
Loans	0	0	0	0	1	1	1

<sup>#</sup> Yearly working capital requirements

<sup>^</sup> the value of internal accrual as mentioned above is inclusive of Right issue proceed of ₹2,518 lakhs.

Particulars	Number of days						
	For the period ended March 31, 2019 (actual)	For the period ended March 31, 2020(actual	For the period ended March 31, 2021(actu al)	For the period ended September 30, 2021	March 31, 2022 (Projecte d)	March 31, 2023 (Projecte d)	March 31, 2024 (Projec ted)
Other Financial Assets	6	10	10	5	5	5	5
Other Current Assets	18	19	15	14	14	12	10
Current Liabilities							
Borrowings	50	48	33	28	35	-	-
Lease Liabilities	56	58	68	17	-	-	-
Trade payables	56	58	68	68	68	60	60
-Other financial liabilities	8	8	9	7	8	5	4
Other Current Liabilities	5	8	9	8	6	5	5
Provision	1	2	2	2	2	2	2
Current Tax liabilities	0	0	1	1	1	1	1

The table below sets forth the key assumptions for our working capital projections:

S. No.	Particulars	Assumption and Justification
Current	Assets	
1	Inventories	Increase in inventory on account of sales growth in luxury and high luxury segments. Company have focusing on higher growth on luxury and high luxury segment. The said changes will increase the value of inventory.
2	Trade receivables	The value of trade receivables will increase in line with the increase in business
3	Cash and cash equivalents	The balance of cash and cash equivalent are maintained at a minimum level to have the efficient running of business in day to day operations
4	Other bank balance	The balance of other bank balances are maintained at a minimum level to have the efficient running of business in day to day operations
5	Loans	The Balance at a minimum level to have the efficient running of business in day to day operations. This includes the advance to employee for business expenses.
6	Other financial assets	The value of other financial Asset will increase in line with the increase in business as there will be increase in input credit for GST with an increase in Inventory
7.	Other current assets	The value of other current assets will increase in line with the increase in business
Current	Liabilities	
1	Borrowings	Borrowing except the public deposit and vehicle loan will be repaid as a part of Object. The other will be repaid as an when they became due.
2	Trade Payables	Value of trade payables will increase in line with the increase in business.
3	Other financial liabilities	Value of other financial liabilities will increase in line with the increase in business.
4	Other current liabilities	Value of other current liabilities will increase in line with the increase in business
5	Provisions	Value of provision will increase in line with the increase in business.
6	Current tax liabilities	Current tax liabilities are maintained at same level

# 3. Financing the capital expenditure for establishing (i) new stores and renovation of existing stores (ii) upgradation of ERP

### (i) Establishment of new stores and renovation of existing stores

Our Company is currently operating 50 stores in 17 different cities in India. As a part of our strategy, we plan to expand our operation by establishing more stores in different cities, over Fiscal 2023 and Fiscal 2024 and utilize the Net Proceeds from the Offer for this purpose. Our total store area, as on the date of this Draft Red Herring Prospectus, is approximately 46,200 sq. ft. We plan to add 13 new stores to our portfolio and renovation of 6 existing stores. Our Company intends to utilise the Net Proceeds of the Issue during the Fiscal 2022, Fiscal 2023 and Fiscal 2024 towards this object, the Company intends to deploy an amount aggregating to ₹ 3,327.28 lakhs.

Number of stores that we propose to set in various cities are as follows:

S. No.	Number of stores	Location
1	4	Ahmedabad
2	1	Gurugram
3	2	Indore
4	1	Mumbai
5	2	New Delhi
6	3	Pune
Total	13	

Number of our existing stores that we propose to renovate in various cities are as follows:

S. No.	Number of stores	Location
1	2	Bengaluru
2	2	Mumbai
3	1	New Delhi
4	1	Noida
Total	6	

Capital expenditure towards the establishment of new stores/renovation of existing stores, has been estimated at an average area of 1,275 sq. ft. per store. The details of the estimated capital expenditure to be incurred towards setting up new stores has been set forth below in "Methodology for Computation of Cost Estimates."

The premises for the new stores will be taken on lease or on the basis of leave and licence agreements.

The expenditure at the time of establishing a new store comprises of the following:

Costs	
Capital expenditure for fit-out costs	Furniture, gypsum ceiling, painting, fittings, interiors & civil finishing
	Modular fixtures, fittings & signage
	Air conditioning and ventilation (equipment, fitting, piping and ducting, as applicable)
	Office equipment (including computer systems, close circuit cameras, etc.)
	Electrical cabling, wiring & light fittings

Costs	
	Generators and other items
	Other miscellaneous costs, which include design fees & transportation
Security deposit costs	We propose to establish the New Stores on leased premises, for which we will be required to pay a security deposit to the landlord, as part of the rental and lease arrangement for each store premises

The size of our stores varies across regions and is dependent on various factors such as availability of suitable locations, addressable market, lease rentals and competition within a given region or across regions.

The table below sets forth the total estimated cost for setting-up of such new stores:

Store Location	New / Renovation	Proposed Number of stores	Capital expenditure for fit-out costs per store* (A) (₹ in lakhs)	Security deposit costs per store(B) (₹ in lakhs)	Total (A+B)(₹ in lakhs)
Ahmedabad	New Store	4	463.62	174.52	638.14
Gurugram	New Store	1	1,083.62	216.00	1,299.62
Indore	New Store	2	135.02	32.95	167.97
Mumbai	New Store	1	94.36	48.00	142.36
New Delhi	New Store	2	453.87	146.13	600.00
Pune	New Store	3	421.16	27.40	448.56
Bengaluru	Renovation	2	289.11	-	289.11
Mumbai	Renovation	2	189.91	-	189.91
New Delhi	Renovation	1	162.71	-	162.71
Noida	Renovation	1	33.90	-	33.90
Total		19	3,327.28	645.01	3,972.28

<sup>\*</sup>including GST

# **Methodology for Computation of Cost Estimates**

The details of the capital expenditure towards setting up a 13 new store and renovation of 6 existing stores of an average area of 1,275 sq. ft. have been set forth in the table below. These cost estimates have been made on the basis of quotation from vendor and the management's past experience of setting up similar-sized stores.

(₹ in lakhs)

Sr. No.	Name of the supplier providing quotation	Particulars	Cost	Quotation Date
1	Inderjeet Bros. Projects Private Limited	<ul> <li>Design</li> <li>Civil</li> <li>Lights</li> <li>Furniture</li> <li>Other (VM, Visuals, IT, Transportation etc.)</li> </ul>	3,563.92	December 30, 2021
2	DCA Contractor LLP	<ul><li>Design</li><li>Civil</li><li>Lights</li><li>Furniture</li></ul>	3,327.28	December 30, 2021

Sr. No.	Name of the supplier providing quotation	Particulars	Cost	<b>Quotation Date</b>
		Other (VM, Visuals, IT, Transportation)		

### (ii) Upgradation of ERP

We intend to utilise approximately ₹ 198.01 lakhs towards the upgradation of ERP in our stores. The table below sets forth the break-up of the total estimated costs in the upgradation of ERP is as follows;

(₹ in lakhs)

S. No.	Particular	Cost
1	Software	138.01
2	Implementation Services	60.00
	Total	198.01

### Methodology for upgradation of ERP

The details of the capital expenditure towards upgradation of ERP are based on the quotation received from 1 vendor.

(₹ in lakhs)

S. No.	Particular	Cost
1	Acxiome	198.01

The above quotation was obtained on December 22, 2021 and is valid for one month, however we believe that we will be able to get similar quotation if the said quotation expires

### 4. General corporate purposes

Our Company proposes to deploy the balance Net Proceeds, aggregating to ₹[•] lakhs, towards general corporate purposes, subject to such amount not exceeding 25% of the Gross Proceeds from the Fresh Issue, in compliance with the SEBI ICDR Regulations. The general corporate purposes for which our Company proposes to utilise Net Proceeds include investments in subsidiary of our Company, other capital expenditure requirements including for refurbishment, working capital requirements, meeting exigencies and expenses incurred by our Company in the ordinary course of business, as may be applicable. The quantum of utilisation of funds towards each of the above purposes will be determined by our Board, based on the amount actually available under this head and the business requirements of our Company, from time to time.

In addition to the above, our Company may utilise the Net Proceeds towards other purposes relating to our business which are considered expedient and as approved periodically by our Board, subject to compliance with necessary provisions of the Companies Act and in accordance with the stated objectives and our business. Our Company's management shall have flexibility in utilising any surplus amounts.

### **Interim use of Net Proceeds**

We, in accordance with the policies formulated by our Board from time to time, will have the flexibility to deploy the Net Proceeds. Pending utilisation of the Net Proceeds for the purposes described above, our Company will temporarily invest the Net Proceeds in deposits only in one or more scheduled commercial banks included in the Second Schedule of the RBI, as amended, as may be approved by our Board or a duly constituted committee thereof.

In accordance with the Companies Act, 2013, we confirm that we shall not use the Net Proceeds for buying, trading or otherwise dealing in shares of any other listed company or for any investment in the equity markets.

### **Bridge Financing Facilities**

We have not raised any bridge loans from any bank or financial institution as on the date of this Draft Red Herring Prospectus, which are proposed to be repaid from the Net Proceeds.

### Offer Expenses

The total Offer related expenses are estimated to be approximately ₹ [●] lakhs. The Offer related expenses consist of listing fees, underwriting fees, selling commission and brokerage, fees payable to the BRLMs, legal counsels, Registrar to the Offer, Escrow Collection Bank, Public Offer Account Bank, Refund Bank including processing fee to the SCSBs for processing ASBA Forms submitted by ASBA Bidders procured by the Syndicate and submitted to SCSBs, brokerage and selling commission payable to Registered Brokers, RTAs and CDPs, printing and stationery expenses, advertising and marketing expenses and all other incidental expenses for listing the Equity Shares on the Stock Exchanges.

Except for listing fees of the Offer, which will be borne by our Company, all cost, fees and expenses (including all applicable taxes) in respect of the Offer will be shared amongst our Company and the Selling Shareholders on a pro-rata basis, in proportion to the Equity Shares issued and allotted by our Company in the Fresh Issue and the Offered Shares sold by the Selling Shareholders in the Offer for Sale, upon successful completion of the Offer in accordance with the requirement under Section 28(3) of the Companies Act. The break-up for the estimated Offer expenses are as follows:

Activity	Estimated expenses (₹ in lakh) <sup>(1)</sup>	As a % of total estimated Offer related expenses <sup>(1)</sup>	As a % of Offer size <sup>(1)</sup>
Fees payable to the BRLMs including underwriting commission, brokerage and selling commission, as applicable	[•]	[•]	[•]
Commission/processing fee for SCSBs, Sponsor Bank and Bankers to the Offer. Brokerage and selling commission and bidding charges for Members of the Syndicate, Registered Brokers, RTAs and CDPs (2)(3)(4)(5)(6)	[•]	[•]	[•]
Fees payable to Registrar to the Offer	[•]	[•]	[•]
Fees payable to the other advisors to the Offer	[•]	[•]	[•]
Others  i) Listing fees, SEBI BSE & NSE processing fees, book building software fees and other regulatory expenses;  ii) Printing and distribution of stationery;  iii) Advertising and marketing expenses. Fees payable to legal counsels  iv) Miscellaneous.	[•]	[•]	[•]
Total estimated Offer expenses	[•]	[•]	[•]

<sup>(1)</sup> Amounts will be finalised and incorporated in the Prospectus on the determination of the Offer Price.

<sup>(2)</sup> Selling commission payable to the SCSBs on the portion of Retail Individual Bidders, and Non-Institutional Bidders which are directly procured by the SCSBs, would be as follows:

Portion for Retail Individual Bidders*	[●]% of the Amount Allotted (plus applicable taxes)
Portion for Non-Institutional Bidders*	[●]% of the Amount Allotted (plus applicable taxes)

<sup>\*</sup>Amount Allotted is the product of the number of Equity Shares Allotted and the Offer Price.

No additional bidding charges shall be payable by the Company and Selling Shareholders to the SCSBs on the applications directly procured by them

Processing fees payable to the SCSBs on the portion for Retail Individual Bidder and Non-Institutional Bidders which are procured by the members of the Syndicate/sub-Syndicate/Registered Broker/RTAs/CDPs and submitted to SCSB for blocking would be as follows:

Portion for Retail Individual Bidders*	₹ [•] per valid application (plus applicable taxes)
Portion for Non-Institutional Bidders*	₹ [•] per valid application (plus applicable taxes)

<sup>\*</sup> For each valid application

(4) Selling commission on the portion for Retail Individual Bidders (using the UPI mechanism) and Non-Institutional Bidders which are procured by Syndicate Member (including their sub Syndicate Members), RTAs and CDPs or for using 3-in-1 type accounts linked online trading, demat and bank account provided by some of the brokers which are members of Syndicate (including their Sub-Syndicate Members) would be as follows:

Portion for Retail Individual Bidders*	[•]% of the Amount Allotted (plus applicable taxes)
Portion for Non-Institutional Bidders*	[•]% of the Amount Allotted (plus applicable taxes)

<sup>\*</sup>Amount Allotted is the product of the number of Equity Shares Allotted and the Offer Price.

(5) Selling commission on the portion for Retail Individual Bidders and Non-Institutional Bidders which are procured by the Registered Brokers, RTAs/CDPs would be as follows:

Portion for Retail Individual Bidders*	[•]% of the Amount Allotted (plus applicable taxes)
Portion for Non-Institutional Bidders*	[•]% of the Amount Allotted (plus applicable taxes)

<sup>\*</sup> Based on valid applications.

(6) The processing fees for application made by Retail Individual Bidders using the UPI Mechanism would be as follows:

Payable to Members of the Syndicate including their sub-Syndicate Members)/RTAs/CDPs	₹[•] per valid application (plus applicable taxes)
Sponsor Bank	₹ [•] The Sponsor Bank shall be responsible for making payments to the third parties such as remitter bank, NPCI and such other parties as required in connection with the performance of its duties under the SEBI circulars, the Syndicate Agreement and other applicable laws.

<sup>\*</sup> Amount of selling commission payable to Registered Brokers, RTAs/CDPs shall be determined on the basis of applications which have been considered eligible for the purpose of Allotment. In order to determine to which RTAs/CDPs the commission is payable to, the terminal from which the bid has been uploaded will be taken into account.

The processing fees for applications made by Retail Individual Bidders using the UPI Mechanism may be released to the remitter banks (SCSBs) only after such banks provide a written confirmation on compliance with SEBI Circular No: SEBI/HO/CFD/DIL2/P/CIR/2021/570 dated June 2, 2021, read with SEBI Circular No: SEBI/HO/CFD/DIL2/CIR/P/2021/2480/1/M dated March 16, 2021.

## **Appraising Entity**

None of the Objects for which the Net Proceeds will be utilised have been appraised by any agency, including any bank or finance institutions.

## **Monitoring Agency**

In terms of Regulation 41 of the SEBI ICDR Regulations, our Company will appoint a monitoring agency for monitoring the utilisation of the Net Proceeds. Our Audit Committee and the monitoring agency will monitor the utilisation of the Net Proceeds and submit the report required under Regulation 41(2) of the SEBI ICDR Regulations.

Our Company will disclose the utilisation of the Net Proceeds, including interim use, under a separate head in our balance sheet for such financial years as required under applicable law, specifying the purposes for which the Net Proceeds have been utilised. Our Company will also, in its balance sheet for the applicable financial years, provide details, if any, in relation to all such Net Proceeds that have not been utilised, if any.

Pursuant to the SEBI Listing Regulations, our Company shall, on a quarterly basis, disclose to the Audit Committee the uses and applications of the Net Proceeds. The Audit Committee will make recommendations to our Board for further action, if appropriate. On an annual basis, our Company shall prepare a statement of funds utilised for purposes other than those stated in this Draft Red Herring Prospectus and place it before the Audit Committee and make other disclosures as may be required until such time as the Net Proceeds remain unutilised. Such disclosure shall be made only until such time that all the Net Proceeds have been utilised in full. The statement shall be certified by the statutory auditor of our Company. Furthermore, in accordance with the SEBI Listing Regulations, our Company shall furnish to the Stock Exchanges, on a quarterly basis, a statement indicating (a) deviations, if any, in the actual utilisation of the proceeds of the Fresh Issue from the Objects; and (b) details of category wise variations in the actual utilisation of the proceeds of the Fresh Issue from the Objects. This information will also be published in newspapers simultaneously with the interim or annual financial results and explanation for such variation (if any) will be included in our Director's report, after placing the same before the Audit Committee.

### Variation in Objects

In accordance with the Companies Act, 2013, our Company shall not vary the objects of the Offer without being authorised to do so by our Shareholders by way of a special resolution through a postal ballot. In addition, the notice issued to our Shareholders in relation to the passing of such special resolution ("Postal Ballot Notice") shall specify the prescribed details as required under the Companies Act, 2013 and applicable rules. The Postal Ballot Notice shall simultaneously be published in the newspapers, one in English and one in Hindi, the regional language of the jurisdiction where our Registered Office is located. In accordance with the Companies Act, 2013, our Promoters will be required to provide an exit opportunity to the Shareholders who do not agree to such proposal to vary the objects, subject to the provisions of the Companies Act, 2013 and in accordance with such terms and conditions, including in respect of pricing of the Equity Shares, in accordance with our Articles of Association, the Companies Act, 2013 and the SEBI ICDR Regulations.

### **Other Confirmations**

Except to the extent of the proceeds received pursuant to the Offer for Sale, no part of the Net Proceeds will be paid by our Company as consideration to our Promoters, Promoter Group, our Directors, our Key Management Personnel or our Group Company. Except in the normal course of business and in compliance with applicable law, there are no existing or anticipated transactions in relation to utilisation of Net Proceeds with our Promoters, Promoter Group, our Directors, our Key Management Personnel or our Group Company.

Further, pursuant to the Offer, the Net Proceeds received by our Company shall only be utilised for objects identified by our Company and for general corporate purposes and none of our Promoters, Promoter Group, Group Companies of our Company, as applicable, shall receive a part of or whole Net Proceeds directly or indirectly.

### **BASIS FOR OFFER PRICE**

The Offer Price will be determined by our Company and Selling Shareholders, in consultation with the BRLMs, on the basis of assessment of market demand for the Equity Shares offered through the Book Building Process and on the basis of quantitative and qualitative factors as described below.

The face value of the Equity Shares is ₹ 10 each and the Offer Price is [•] times the face value at the lower end of the Price Band and [•] times the face value at the higher end of the Price Band. Cap Price shall be minimum 105% of the Floor Price and shall not exceed 120% of the Floor Price. Bidders should read the below mentioned information along with "Our Business", "Risk Factors", "Financial Statements" and "Management's Discussion and Analysis of Financial Condition and Results of Operations" on pages 186, 32, 259 and 355, respectively, to have an informed view before making an investment decision.

### **Qualitative Factors**

We believe that some of the qualitative factors which form the basis for computing the Offer Price are as follows:

- 1. Largest luxury watch Omnichannel retail player of India;
- 2. We are the preferred destination for luxury and high luxury watches in India
- 3. Access to large luxury customer base;
- 4. Strategically located stores;
- 5. Strong and long-standing relationships with luxury watch brands and;
- 6. Leadership position in an attractive luxury watch market
- 7. Early mover advantage in certified pre-owned business
- 8. Founder-led company supported by a professional management team

For further details, see "Our Business – Competitive Strengths" on page 188.

### **Quantitative Factors**

Certain information presented below, relating to our Company, is derived from the Restated Consolidated Summary Statements. For further details, see "Financial Statements" on page 259.

Some of the quantitative factors which may form the basis for computing the Offer Price are as follows:

### 1. Basic and Diluted Earnings Per Share ("EPS") at face value of ₹ 10, as adjusted for changes in capital:

Fiscal	Basic EPS (in ₹)	Diluted EPS (In ₹)	Weight
2018-19	5.22	5.22	1
2019-20	(0.75)	(0.75)	2
2020-21	3.18	3.15	3
Weighted Average	2.21	2.20	
Six months period ended	2.06	2.06	-
September 30, 2021*			

<sup>\*</sup>Not Annualised

#### Notes:

- 1. Restated Basic and Diluted earnings / (loss) per Equity Share: Basic and diluted earnings per Equity Share are computed in accordance with Indian Accounting Standard 33 notified by under the Companies (Indian Accounting Standards) Rules of 2015 (as amended). Anti-dilutive shares are not considered in calculation for diluted EPS.
- 2. Weighted average is aggregate of year-wise weighted EPS divided by the aggregate of weights i.e. {(EPS x Weight) for each year/period} / {Total of weights}.

## 2. Price/Earning ("P/E") ratio in relation to Price Band of ₹ [•] to ₹ [•] per Equity Share:

Particulars	P/E at the Floor Price (no. of times)	P/E at the Cap Price (no. of times)
Based on Basic EPS for Financial Year 2021	[•]	[•]
Based on Diluted EPS for Financial Year 2021	[•]	[•]

## 3. Industry P/E ratio

There are no listed companies in India that engage in a business similar to that of our Company. Accordingly, it is not possible to provide an industry comparison in relation to our Company.

## 4. Return on Net Worth ("RoNW")

### On a consolidated basis:

Fiscal	RoNW(%)	Weight
2018-19	7.58%	1
2019-20	(0.89)%	2
2020-21	3.72%	3
Weighted Average*	2.83%	
Six months period ended September 30,	2.34%	
2021#		

<sup>\*</sup> Weighted average means weighted average return on net worth derived from Restated Consolidated Summary Statements based on weights assigned for the respective year ends.

# not annualised

Notes:

### 5. Net Asset Value ("NAV") per Equity Share:

Fiscal/Period ended	NAV(in ₹)
As on March 31, 2021	85.43
As on September 30, 2021	87.61
After the Completion of Offer	
(a) At Floor price	[•]

<sup>1)</sup> Restated Net worth = Net worth is the aggregate value of the paid-up share capital and all reserves created out of the profits, securities premium account, Deemed capital contribution, compulsory convertible cumulative preference shares, share application money pending allotment, shares options outstanding and debit or credit balance of profit and loss account, after deducting the aggregate value of the accumulated losses, deferred expenditure and miscellaneous expenditure not written off, as per the Restated Consolidated Summary Statements, but does not include reserves created out of revaluation of assets, foreign currency translation reserve, capital reserve, write-back of depreciation and amalgamation. Return to be considered as profit or loss attributable to 'owners of the parent' and net worth should be considered as attributable to 'owners of the parent'

<sup>2)</sup> Return on net worth = Restated profit/(loss) attributable to equity shareholders of the parent divided by total equity attributable to equity holders of the parent.

<sup>3)</sup> Weighted average is aggregate of year-wise weighted RoNW divided by the aggregate of weights i.e. {(RoNW x Weight for each year} / {Total of weights}

(b) At Cap price	[•]
Offer Price	[•]

Note: Net assets value per equity share (₹):Net assets at the end of the year/period divided by weighted average number of equity share outstanding during the year/period.

### 6. Comparison of Accounting Ratios with Listed Industry Peers

There are no listed companies in India that engage in a business similar to that of our Company. Accordingly, it is not possible to provide an industry comparison in relation to our Company.

### 7. The Offer Price is [•] times the face value of the Equity Shares

The Offer Price is [●] times of the face value of the Equity Shares. The Offer Price of ₹ [●] has been determined by our Company and Selling Shareholders, in consultation with the BRLMs, on the basis of assessment of market demand from investors for Equity Shares through the Book Building Process and is justified in view of the above qualitative and quantitative parameters.

Investors should read the above mentioned information along with "Risk Factors", "Our Business", "Management's Discussion and Analysis of Financial Condition and Results of Operations" and "Other Financial Information" on pages 32, 186, 355 and 348 respectively, to have a more informed view.

The trading price of Equity Shares could decline due to factors mentioned in "Risk Factors" on page 32 and you may lose all or part of your investments.

# STATEMENT OF SPECIAL TAX BENEFITS AVAILABLE TO THE COMPANY AND ITS SHAREHOLDERS UNDER THE APPLICABLE LAWS IN INDIA

The Board of Directors Ethos Limited Kamla Centre SCO: 88-89, Sector 8-C, Chandigarh, 160009 India

Dear Sirs,

# Statement of Special Tax Benefits available to Ethos Limited ("the Company") and its shareholders under the Indian tax laws

- 1. We hereby confirm that the enclosed Annexures, prepared by Ethos Limited ('the Company') provides the special tax benefits available to the Company and its shareholders as stated in Annexure 1 and 2, under the provisions of the Income-tax Act, 1961 ('the Act') as amended by the Finance Act, 2021 read with the Income-tax Rules, 1962, i.e. applicable for the Financial Year 2021-22 relevant to the assessment year 2022-23, the Central Goods and Services Tax Act, 2017, the Integrated Goods and Services Tax Act, 2017, relevant State Goods and Services Tax Act (SGST) read with rules, circulars, and notifications ("GST law"), the Customs Act, 1962, the Customs Tariff Act, 1975 ("Customs law") and Foreign Trade Policy 2015-2020 ("FTP") as amended by the Finance Act 2021, i.e., applicable for the Financial Year 2021-22, presently in force in India (together referred to as 'the Tax Laws'). Several of these benefits are dependent on the Company or its shareholders fulfilling the conditions prescribed under the relevant provisions of the Tax Laws. Hence, the ability of the Company and / or its shareholders to derive the special tax benefits is dependent upon their fulfilling such conditions which, based on business imperatives the Company faces in the future, the Company or its shareholders may or may not choose to fulfil.
- 2. The benefits discussed in the enclosed Annexures cover only special tax benefits available to the Company and to the shareholders of the Company and do not cover any general tax benefits available to the Company and to the shareholders of the Company.
- 3. The benefits discussed in the enclosed Annexures are not exhaustive and the preparation of the contents stated in the Annexures is the responsibility of the Company's management. We are informed that this statement is only intended to provide general information to the investors and is neither designed nor intended to be a substitute for professional tax advice. In view of the individual nature of the tax consequences and the changing Tax Laws, each investor is advised to consult his or her tax consultant with respect to the specific tax implications arising out of their participation in the proposed initial public offer of the equity shares of the Company ("Offer").
- 4. We do not express any opinion or provide any assurance as to whether:
  - the Company or its shareholders will obtain/continue to obtain these special tax benefits in future;
  - the conditions prescribed for availing the special tax benefits have been / would be met with; or
  - the revenue authorities/courts will concur with the views expressed herein.

We assume no obligation to update the Annexures on any events subsequent to this date, which may have a material effect on the discussions herein.

5. The contents of the enclosed Annexures are based on information, explanations and representations obtained from the Company and on the basis of our understanding of the business activities and operations of the Company.

6. This statement is prepared solely in connection with the offering and is not to be used, referred to or distributed for any other purpose.

## For S.R. BATLIBOI & Co. LLP

Chartered Accountants

ICAI Firm registration number: 301003E/E300005

per Anil Gupta

Partner

Membership No.: 87921

UDIN: 22087921AAAAAF5173

Place: New Delhi Date: January 19, 2022

# ANNEXURE 1 TO THE STATEMENT OF SPECIAL TAX BENEFITS AVAILABLE TO ETHOS LIMITED ('THE COMPANY') AND ITS SHAREHOLDERS

# STATEMENT OF SPECIAL DIRECT TAX BENEFITS AVAILABLE TO THE COMPANY AND ITS SHAREHOLDERS

- I. Under the Income Tax Act, 1961 (herein after referred to as 'the Act'), applicable for the Financial Year ('FY') 2021-22 relevant to Assessment Year ('AY') 2022-23
  - 1. Special tax benefits available to the Company under the Act
  - A. Lower corporate tax rate under Section 115BAA of the Act

A new Section 115BAA had been inserted by the Taxation Laws (Amendment) Act, 2019 ("the Amendment Act, 2019") w.e.f. FY 2019-20 granting an option to domestic companies to compute corporate tax at a reduced rate of 25.17% (22% plus surcharge of 10% and cess of 4%), provided such companies do not avail specified exemptions/ incentives.

The Amendment Act, 2019 further provided that domestic companies availing such option will not be required to pay Minimum Alternate Tax ("MAT") under Section 115JB. The CBDT had further issued Circular 29/2019 dated October 02, 2019 clarifying that since the MAT provisions under Section 115JB itself would not apply where a domestic company exercises option of lower tax rate under Section 115BAA, MAT credit would not be available.

The Company has opted for the beneficial tax rate under Section 115BAA of the Act from FY 2019-20 onwards. As the Company has opted for the beneficial tax rate introduced by the ordinance, they are not eligible to avail the exemptions/ incentives as specified under Section 115BAA of the Act. Further, the option once exercised by the Company cannot be subsequently withdrawn for the same or any other FY.

- B. Deductions from Gross Total Income
  - Section 80JJAA: Deduction in respect of employment of new employees

Subject to fulfilment of prescribed conditions, the Company is entitled to claim deduction, under the provisions of Section 80JJAA of the Act, of an amount equal to thirty per cent of additional employee cost (relating to specified category of employees) incurred in the course of business in the previous year, for three assessment years including the assessment year relevant to the previous year in which such employment is provided.

The deduction u/s 80JJAA of the Act shall be applicable even if the Company avails the benefits of the special rate u/s 115BAA of the Act

• Section 80M of the Act: Deduction in respect of inter-corporate dividends

A new Section 80M had been inserted by the Finance Act, 2020 w.e.f. FY 2020-21 providing for deduction from gross total income of a domestic company, of an amount equal to dividends received by such company from another domestic company or a foreign company or a business trust as does not exceed the amount of dividend distributed by it on or before one month prior to the date of filing its tax return as prescribed under Section 139(1) of the Act.

Where the Company receives any such dividend during a FY and also, distributes dividend to its shareholders before the aforesaid date, as may be relevant to the said FY, it shall be entitled to the deduction under Section 80M of the Act. The deduction u/s 80M of the Act shall be applicable for the Company availing the benefits of the special rate u/s 115BAA of the Act.

### 2. Special tax benefits available to the Shareholders

# A. <u>Higher cost of acquisition benefit in relation to long term capital asset being shares of a Company referred to in section 112A of the Act</u>

A new section 55(2)(ac) of the Act has been inserted to provide grandfathering of gains on the specified assets (as defined w/s 112A of the Act) acquired prior to 1 February 2018. The Cost of acquisition would be higher of:-

- a) Cost of acquisition and
- b) Lower of
  - Fair market value\* of such shares
  - Full value of consideration received or accruing as result of transfer of capital asset

### \*'fair market value' means,—

In a case where the capital asset is an equity share in a company which is not listed on a recognised stock exchange as on the 31st day of January, 2018 but listed on such exchange on the date of transfer, an amount which bears to the cost of acquisition the same proportion as Cost Inflation Index for the financial year 2017-18 bears to the Cost Inflation Index for the first year in which the asset was held by the assessee or for the year beginning on the first day of April, 2001, whichever is later.

### B. Tax on capital gains

- As per the provisions of section 111A of the Act, short term capital gain arising from transfer of equity shares in the Company through a recognized stock exchange and subject to STT shall be taxable at a concessional rate of 15% (plus applicable surcharge and cess if any).
- In respect of non-resident shareholders, the tax rates and the consequent taxation shall be further subject to benefits, if any, available under the applicable DTAA between India and the country in which the non-resident has fiscal domicile.

## C. No interest on deferment of advance tax instalment with respect to dividend income

The Finance Act 2020 amended the manner of taxation of dividend income by abolishing dividend distribution tax and restoring classical system of dividend taxation (i.e. taxation of dividend income in the hands of the shareholders). Considering the nature of income, it is not possible for taxpayer to accurately determine the advance tax liability on dividend income and therefore, the proviso to Section 234C(1) of the Act provides that no interest shall be levied under Section 234C of the Act, if the shortfall in payment of advance tax instalment is on account of underestimation or failure to estimate dividend. The amendment was introduced by Finance Act 2021 and is applicable from 1 April 2021.

### D. Other benefits

As regards the shareholders that are Mutual Funds, under section 10(23D) of the Act, any income earned by a Mutual Fund registered under the Securities and Exchange Board of India Act, 1992, or a Mutual Fund set up by a public sector bank or a public financial institution, or a Mutual Fund authorised by the Reserve Bank of India would be exempt from income-tax, subject to such conditions as the Central Government may by notification in the Official Gazette specify in this behalf.

#### **NOTES:**

- 1. The above statement of possible special tax benefits sets out the provisions of Tax Laws in a summary manner only and is not a complete analysis or listing of all potential tax consequences of the purchase, ownership and disposal of shares.
- 2. The above statement covers only certain special tax benefits under the Act, read with the relevant rules, circulars and notifications and does not cover any benefit under any other law in force in India. This statement also does not discuss any tax consequences, in the country outside India, of an investment in the shares of an Indian company. The above are based on the existing provisions of the tax laws and its interpretations, which are subject to change or modification by subsequent legislative, regulatory, administrative or judicial decisions. Any such change, which could also be retrospective, could have an effect on the validity of the above.
- 3. The above statement of possible special tax benefits is as per the current direct tax laws relevant for the assessment year 2022-23. Several of these benefits are dependent on the Company or its shareholders fulfilling the conditions prescribed under the relevant provisions of the Tax Laws.
- 4. In respect of non-residents, the tax rates and consequent taxation mentioned above will be further subject to any benefits available under the relevant Double Taxation Avoidance Agreement, if any, entered into between India and the country in which the non-resident has fiscal domicile.
- 5. This statement is intended only to provide general information to the investors and is neither designed nor intended to be a substitute for professional tax advice. In view of the individual nature of tax consequences, each investor is advised to consult his or her tax advisor with respect to specific tax consequences of his/her investment in the shares of the Company.
- 6. No assurance is given that the revenue authorities/courts will concur with the views expressed herein. The views are based on the existing provisions of law and its interpretation, which are subject to changes from time to time. We do not assume responsibility to update the views consequent to such changes.

# ANNEXURE 2 TO THE STATEMENT OF POSSIBLE SPECIAL TAX BENEFITS AVAILABLE TO ETHOS LIMITED ("THE COMPANY") AND ITS SHAREHOLDERS

# STATEMENT OF SPECIAL INDIRECT TAX BENEFITS AVAILABLE TO THE COMPANY AND ITS SHAREHOLDERS

I. Under the Central Goods and Services Tax Act, 2017 / the Integrated Goods and Services Tax Act, 2017 / relevant State Goods and Services Tax Act (SGST) read with rules, circulars, and notifications ("GST law"), the Customs Act, 1962 and the Customs Tariff Act, 1975 ("Customs law") and Foreign Trade Policy 2015-20 (FTP) (herein collectively referred as "indirect tax laws")

### 1. Special tax benefits available to the Company

A. Authorized Economic Operator (AEO) is a programme under the aegis of the World Customs Organization (WCO) SAFE Framework of Standards to secure and enhance international supply chain security and facilitate movement of legitimate goods across international borders.

The Indian customs AEO programme is administered by the Central Board of Indirect taxes and Customs ("CBIC"). India AEO programme is a voluntary programme that applies to all business entities participating in the global supply chain.

AEO seeks to provide tangible benefits in the form of faster Customs clearances and simplified Customs procedures (*inter-alia* including deferred payment of customs duty) to the Operators who offer a high degree of security guarantees in respect of their role in the supply chain.

Since the Company is engaged in regular import transactions, therefore, it is eligible to obtain AEO status. The AEO status and benefits are provided subject to prescribed conditions.

- B. GST law provides for refund of accumulated input tax credit arising on account of exports without payment of tax i.e. under Letter of Undertaking (LUT).
- C. The Company is eligible to avail the benefits provided under Manufacturing and Other Operations in a Warehouse (MOOWR). The scheme allows the importers to import the raw materials & capital goods and deposit them in a private warehouse, by way of filing a bill of entry for warehousing without payment of duties of customs and IGST. The benefits under the scheme is available to a trader or any other person who is removing the goods 'as such' subject to payment of applicable interest for warehousing goods beyond a specified time limit. Accordingly, the company may explore the option of MOOWR applicable to it and avail the benefit of tax deferment.

### 2. Special tax benefits available to the Shareholders of the Company

There are no special tax benefits available to the shareholders for investing in the shares of the Company.

### Notes:

- 1. The above statement of special tax benefits is based on the best understanding of Company's business landscape and tax benefits available to the Company and its shareholders under the current tax laws presently in force in India.
- 2. This statement is only intended to provide general information to the investors and is neither designed nor intended to be a substitute for professional tax advice. In view of the individual nature of the tax

consequences, the changing tax laws, each investor is advised to consult his or her own tax consultant with respect to the specific tax implications arising out of their participation in the issue.

- 3. This statement does not discuss any tax consequences in the country outside India of an investment in the Shares. The subscribers of the Shares in the country other than India are urged to consult their own professional advisers regarding possible indirect-tax consequences that apply to them.
- 4. The above statement covers only above-mentioned tax laws benefits and does not cover any income tax law benefits or benefit under any other law.
- 5. No assurance is given that the revenue authorities/courts will concur with the views expressed herein. Our views are based on the existing provisions of law and its interpretations, which are subject to changes from time to time. We do not assume responsibility to update the views consequent to such change.

# SECTION IV: ABOUT OUR COMPANY INDUSTRY OVERVIEW

Unless otherwise indicated, industry and market data used in this section has been derived from industry publications, in particular, the report titled "Premium and Luxury Watch Retail in India" dated January 3, 2022 (the "Technopak Report"), prepared and issued by Technopak Advisors Private Limited ("Technopak") appointed on October 22, 2021 exclusively commissioned and paid for by our Company in connection with the Offer. The data may have been reclassified by us for the purposes of presentation. Industry sources and publications generally state that the information contained therein has been obtained from sources generally believed to be reliable, but that their accuracy, completeness and underlying assumptions are not guaranteed and their reliability cannot be assured. Industry sources and publications are also prepared based on information as of specific dates and may no longer be current or reflect current trends. Industry sources and publications may also base their information on estimates, projections, forecasts and assumptions that may prove to be incorrect. Accordingly, investors must rely on their independent examination of, and should not place undue reliance on, or base their investment decision solely on this information. The recipient should not construe any of the contents in this report as advice relating to business, financial, legal, taxation or investment matters and are advised to consult their own business, financial, legal, taxation, and other advisors concerning the transaction. While preparing its report, Technopak has also sourced information from publicly available sources, including our Company's historical financial statements available publicly. However, financial information relating to our Company presented in other sections of this Draft Red Herring Prospectus has been derived from Restated Consolidated Summary Statements. Accordingly, the financial information of our Company in this section is not comparable with restated financial information presented elsewhere in this Draft Red Herring Prospectus.

### **Section 1: Overview of the Indian Economy**

### **India GDP and GDP Growth**

## India is the world's 6th largest economy and expected to be in top 3 global economies by FY 2050

Currently, India ranks sixth in the world in terms of nominal gross domestic product ("GDP") and is the third largest economy in the world in terms of purchasing power parity ("PPP"). India is estimated to be among the top three global economies in terms of nominal GDP by FY 2050.

Exhibit 1.	GDP	Ranking a	of Kev	Global Eco	nomies	(CY 2020)
Lamon 1.	ODI	1 COULDING C	J 11 11 V	Olobal Lco	nomics	01 20201

Country	Rank	% Share (World GDP, at current prices)	Rank PPP	% Share (World GDP, PPP)
United States	1	24.7%	2	15.8%
China	2	17.4%	1	18.3%
Japan	3	5.9%	4	3.9%
Germany	4	4.5%	5	3.3%
United Kingdom	5	3.2%	9	2.3%
India	6	3.1%	3	6.7%
France	7	3.1%	8	2.3%
Italy	8	2.2%	10	1.8%

Canada	9	1.9%	14	1.3%
Korea, Republic	10	1.9%	13	1.7%

Note: \*- Available for 2019

Source: World Bank Data, RBI, Technopak Analysis

### India expected to fare better than developed economies and recover to a high growth path in coming years

India's real gross domestic product ("GDP") has sustained an average growth between 6% and 7% since FY 1991. India has been the fastest-growing G20 economy since FY 2015, with annual growth rate hovering around 7%. India's economy grew at ~7% in FY 2019. The real growth rate declined to 4% in FY 2020 and witnessed a de-growth of 7.3% in FY 2021 due to the outbreak of Covid-19 pandemic which led to the imposition of lockdowns towards the last quarter of FY 2020 and a major part of the first quarter of FY 2021 causing a contraction in the economy.

The impact of Covid-19 has caused several large economies to shrink. It is being estimated that India's GDP is expected to resume its pre-Covid growth momentum by FY 2022.

India witnessed a lower-case load in the 3<sup>rd</sup> quarter along with economic recovery which continued till the mid of 4<sup>th</sup> quarter of FY 2021. However, early March 2021 saw a tremendous rise in the number of Covid -19 cases in India in the form of the 2<sup>nd</sup> Wave of Covid. Daily new cases had risen to more than 0.2 million at the start of April 2021, and it increased to more than 0.3 million towards end of April 2021. Many state governments imposed long curfews to curb the growing number of cases & prevent the already collapsing healthcare system from further stress. Maharashtra has been one of the states where the rise in cases seen was enormous. Other states like Uttar Pradesh, New Delhi, Punjab, Tamil Nadu, Haryana, Karnataka and Gujarat also saw an unprecedented rise. In a departure from the intervention of the central government to impose a nationwide lockdown to mitigate the Wave 1 surge, it was left to the respective state governments (provinces) to impose local restriction. These interventions ranged from selective restrictions to total restrictions through curfews (as in the case of Delhi, Maharashtra that imposed weekly & then total lockdown on all kinds of movements and activities) depending on Covid-19 severity. These measures helped the central and the state governments to subdue the second wave of Covid-19 and there have been signs of economic recovery as the lockdown imposed during the second wave was lifted by the end of June 2021. As on 15th December 2021, the daily cases had significantly reduced to ~7,975 per day equivalent to 98.1% reduction in the number of cases since the peak of the second wave. Active cases have declined to ~78,000 from a maximum load of 37 lakhs at the peak of the second wave.

Ramping up vaccinations of the citizens was another intervention that the government started to implement by revising its earlier approach from "produced in India vaccines" to "source more available vaccines from other nations". India launched its vaccination drive on 16 January. This was already underway albeit at a slower pace and with conditions. As on 15<sup>th</sup> December 2021, over 823 Mn. Indian citizens have at least received the 1<sup>st</sup> dose and over 530 Mn. Indian citizens have been fully vaccinated.

The second wave of Covid-19 brought about new challenges that the Indian government was ready to face. By imposing partial/complete lockdown in areas which were greatly affected, Indian government was able to bring to its peak within a month of the sudden outbreak.

At the start of FY 2022, projections of Indian government, of the IMF and other organizations projected India's GDP to resume its pre-Covid growth momentum in FY 2022. This was in the backdrop of India witnessing a lower-case load in the 3<sup>rd</sup> quarter of FY 2021 and the economic recovery that ensued in the 3<sup>rd</sup> and 4<sup>th</sup> quarter of FY 2021. The 2<sup>nd</sup> wave led to a further reduction in sentiment & economic activity. But due to high virulence, the 2<sup>nd</sup> wave rose and decreased with an equal speed, hence effectively lasting 2 months. As of November 2021, all states had lifted their lockdowns and have eased most of the restrictions placed since the second wave.

Exhibit 2: Real GDP growth rate of Key Global Economies (CY 2018 – CY 2021P)

Country	GDP Growth Rate - 2018 (in %)	GDP Growth Rate - 2019 (in %)	GDP Growth Rate - 2020 (in	GDP Growth Rate - 2021P (in %)
	2010 (m /v)	2017 (111 70)	%)	20211 (111 /0)
United States	3.0%	2.2%	-3.5%	5.1%
China	6.8%	6.0%	2.3%	8.1%
Japan	0.6%	0.3%	-5.8%	3.1%
Germany	1.1%	1.1%	-4.6%	3.5%
United Kingdom	1.3%	1.4%	-10.0%	4.5%
India*	6.1%	4.2%	-7.3%	9.5%
France	1.9%	1.8%	-7.9%	5.5%
Italy	0.9%	0.4%	-8.9%	3.0%
Brazil	1.8%	1.4%	-4.1%	3.6%
Canada	2.4%	1.9%	-5.3%	3.6%

Source: World Bank data, WEO April 2021 by IMF; Data of India is based on Financial Year (April-March) basis.

2021P: Predicted numbers for 2021

# Consumption Growth, Demographic Profile, Increase in Per Capita Income & Distribution of Merchandise Consumer Spending

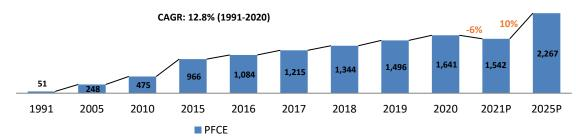
### High share of domestic consumption in Private Final Consumption Expenditure (PFCE)

India's share of domestic consumption, measured as private final consumption expenditure, in its GDP was ~60.5% in FY 2020. This private consumption expenditure includes final consumption expenditures of Households and Non-profit institutions serving Households, and comprises both goods (food, lifestyle, home, pharmacy etc.) and services (food services, education, healthcare etc.). In comparison China's domestic consumption share to GDP in 2020 was 39.24%. High share of private consumption to GDP has the advantage of insulating India from volatility in the global economy. It also implies that sustainable economic growth directly translates into sustained consumer demand for goods and services. India's domestic consumption has grown at a CAGR of 11.1% between FY 2014 and FY 2019, compared to 4.3% and 8.2% in the United States and China, respectively.

However, with the outbreak of Covid-19, there has been a depression in demand with an estimated loss of revenue worth US\$ 117 Bn in merchandise retail in FY 2021. With the economic environment becoming uncertain, not only have the consumers become more thoughtful about their consumption but also more conscious of their savings and investments. The consumption priorities are also being driven by the health and safety concerns and the other behavioral changes adopted because of the pandemic. While the discretionary categories like apparel and lifestyle were severely impacted by the pandemic, need based categories like food and pharma have witnessed growth in the last year.

Exhibit 7: India's Private Final Consumption Expenditure (In US\$ Bn)

<sup>\*</sup> Secondary sources and Technopak Analysis



Source: Technopak Analysis, RBI Data; Year indicates FY

The annual growth rate for FY 1991-2005 was  $\sim$ 12% and this increased to  $\sim$ 14% for FY 2020. While consumption will suffer a setback in the short term, it is expected to reach to  $\sim$ US\$ 2.27 Tn by FY 2025.

The drop in consumption is mainly because of consumer sentiment being weak due to both health and economic reasons. Structurally, with all the other variables remaining the same, the quantum of consumption should not take long to revive. However, the losses suffered during Covid-19 manifested itself as loss of momentum of growth. The loss in momentum and current fall should recover bringing the economy back to FY 2019 levels in FY 2022.

In FY 2019, PFCE accounted for ~59% of GDP. This is much higher than that in China (~39%) and comparable to that of the US (~68%).

Exhibit 8:	Total Pr	ivate Fin	al Consu	mption	Expend	liture (Cı	urrent I	Prices US	S \$ Bn)					
Country	CY 2010	CY 2011	CY 2012	CY 201 3	CY 2014	CY 2015	CY 201 6	CY 2017	CY 201 8	CY 201 9	CY 2020	CY 2021P	Contrib ution to GDP (2020)	CAG R 2015- 2020
U.S.	10,26 0	10,69 9	11,047	11,3 63	11,8 47	12,263	12,6 93	13,23 9	13,9 93	14,4 28	14,04 7	14,34 7	64.8%	2.8%
China	2,090	2,637	3,019	3,42 9	3,84 5	4,178	4,34 4	4,745	5,35 3	5,60 5	5,611	6,347	38.2%	6.1%
German y	1,872	2,036	1,937	2,03 6	2,07 5	1,778	1,82 9	1,918	2,06 8	2,01 8	1,951	1,924	49.6%	1.9%
India*	411**	447**	749	863	966	1,084	1,21 5	1,344	1,50 5	1,64 1	1,542	1,718	57.5%	7.3%
France	1,463	1,573	1,469	1,53 6	1,54 9	1,318	1,34 1	1,397	1,50 3	1,46 3	1,398	1,394	48.8%	1.2%
Italy	1,296	1,401	1,279	1,30 4	1,30 9	1,116	1,12 8	1,179	1,25 8	1,20 2	1,093	1,108	54.8%	-0.4%
Brazil	1,330	1,577	1,514	1,52 6	1,54 6	1,153	1,15 4	1,331	1,23 9	1,21 6	906	1,230	56.4%	-4.7%
Indonesi a	424	495	518	519	509	495	539	582	594	648	624	723	48.5%	4.7%

Thailan d	178	196	212	221	214	206	207	223	248	271	265	259	50.2%	5.2%
Malaysi	123	143	156	167	177	163	165	177	206	218	205	226	19.0%	4.7%

Source: World Bank, RBI, Technopak Research & Analysis

2020P: The projections have been arrived at by considering impact of Covid-19

2018

2019

1US\$ = INR 75

## Per Capita Income Growth

## Exhibit 9: India's GDP Per Capita (₹) (Current Prices)



2021P

2022P

2023P

2024P

2025P

Year indicates CY Source: IMF projections

-10.00%

Note: Numbers for 2021-2025 are Provisional

2017

2016

The per capita income of India has been showing an increasing trend since 2015; growing at a healthy CAGR of approximately 10%, the per capita income reached ₹1,48,726 in CY 2019. Given the impact of Covid-19, it decreased to ₹1,40,740 in CY 2020. However, it is expected to bounce back to ₹1,52,936 in the subsequent year and continue its growth journey at a CAGR of 10.5%.

4.53%

## Increasing number of Tax paying individuals

As the per capita income of Indian population increased, the number of individuals falling under the tax bracket has also increased. As of FY 2019, about 84.5 Mn. Individuals paid their taxes, a CAGR of ~10% over 5 years.

The number of individuals filing Income Tax returns has also increased with 63.3 Mn ITRs filed in FY 2019, a CAGR of ~14% over 5 years.

Exhibit 10: Number of Taxpayers in India (In Mn.)

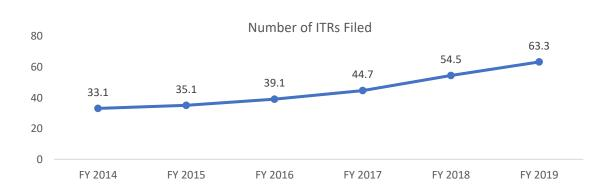
<sup>\*</sup> For India, CY 2020P means FY 2021P (Data for India is for Financial Year)

<sup>\*\*</sup> For CY 2010 & CY 2011, base year was 2004-05



Source: Income Tax India

Exhibit 9: Number of ITRs filed in India (In Mn.)



Source: Income Tax India

### Growth in Luxury products in other countries with Per Capita Income Growth

Gross National Income, i.e Per capita income, has a direct corelation with the overall luxury market in key economies. In the United States, as the GNI per capita increased from USD 48,990 in 2010 to USD 56,740 in 2015, the overall Luxury market in the United States also grew from USD 46 Bn. to USD 90.4 Bn. Similarly, when China's GNI per capita increased from USD 4,340 in 2010 to USD 7,940 in 2015, the Luxury market size increased from USD 9.2 Bn. to USD 20.5 Bn.

Asia will continue to lead as the primary driver of global growth for luxury. Generating meaningful traction in China will be critical to perform as the US and Europe continue to suffer from financial uncertainty.

The Gross National Income of India is expected to follow the same trajectory as China. As the per capita income of India would increase, the Luxury market is expected to follow the same trajectory as the Chinese Luxury market, making India a key contributor in Global Luxury market.

Exhibit 11: Comparison of GNI per capita and Luxury Market for key economies

Country	Luxury	GNI Per	Luxury	GNI Per	Luxury	GNI Per
	Market Size in 2010	Capita in 2010	Market Size in 2015	Capita in 2015	Market Size in 2020	Capita in 2020

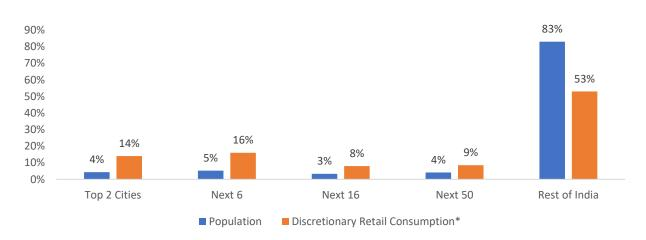
	(USD Bn)	(USD)	(USD Bn)	(USD)	(USD Bn)	(USD)
U.S.	46	48.990	90.4	56,740	69.8	64,530
China	9.2	4,340	20.5	7,940	49.9	10,610
Japan	18	43,430	23.1	38,850	19.9	40,540
India	2.7	1,220	4.4	1,600	6.3	1,900

Source: Secondary Research, World Bank

### Concentration of Discretionary spend in India

The top 8 cities in India, namely Delhi, Mumbai, Bangalore, Chennai, Hyderabad, Ahmedabad, Pune, and Kolkata accounts for ~9% out of the 1.3 billion total Indian population. The consumption of discretionary retail is much concentrated in the top 8 cities as they contribute ~30% of the total Discretionary consumption in India.

Exhibit 12: Discretionary Retail Consumption in India



Discretionary consumption includes apparel & accessories, footwear, consumer durables, home & living, jewellery and others Top 2 Cities: Delhi and Mumbai

Next 6 Cities: Bangalore, Chennai, Hyderabad, Ahmedabad, Pune, Kolkata

Next 16 Cities: Amritsar, Bhopal, Chandigarh, Coimbatore, Indore, Jaipur, Kanpur, Kochi, Lucknow, Ludhiana, Madurai, Nagpur, Patna, Surat, Vadodara, Vishakhapatnam

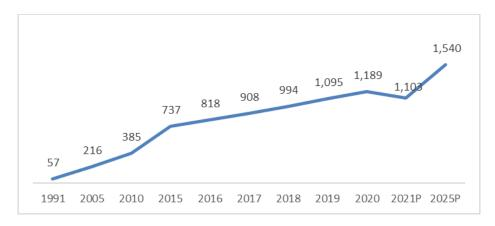
Next 50 Cities: Mostly Tier II cities such as Agra, Aurangabad, Dehradun, Dhanbad, Guwahati, Gwalior, Jalandhar, Jamshedpur, Kota, Meerut, Rajkot, Ranchi, Trivandrum, Vijayawada

Source: Secondary Research, Technopak Analysis

### Per Capita Final Consumption Expenditure

The Per Capita Final Consumption Expenditure had shown a significant growth pre Covid. In 2020, the average Per Capita Final Consumption expenditure was valued to be around USD 1,189, a steep increase from USD 385 in 2010. Due to emergence of Covid-19 in 2020, there has been a significant drop in the Per Capita Final Consumption Expenditure, to USD 1,103. It is expected to grow at 4% CAGR over the next 5 years and is expected to reach USD 1,540 by 2025.

Exhibit 13: India's Per Capita Consumption Expenditure (USD) (Current Prices)



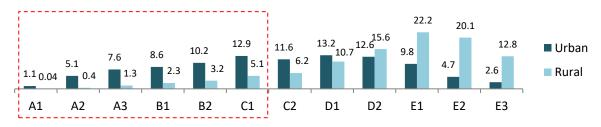
Source: World Bank

Note: Numbers for 2025 are Provisional

### Top 20% of Indian households account for ~50% of the total household consumption

Household consumption in India is skewed towards the urban population. Socioeconomic classifications ("**SEC**") A, B and C1, which account for approximately 45.5% of urban population and approximately 12.3% of rural population is commonly referred to as the "top 20%" by income of Indian households.

Exhibit 14: SEC Break-up of Indian Households (in %age) FY 2020



Source: RBI Data, Economic Survey, World Bank, EIU, IMF

Note: Socio economic classification is a stratification of Indian households used by marketers to understand consumer worthiness and consumption lifestyle. It is widely agreed that consumption behaviour in India is better predicted by SEC (socio economic class) classification, which is based on Education of chief earner and number of "consumer durables" (from a predefined list)-owned by the family. The list has 11 items, ranging from 'electricity connection' and 'agricultural land' to cars and air conditioners

In FY 2020, the top 20% accounted for 40% to 50% of total household consumption expenditure and approximately 44% of household income. The next 40% of households accounted for 40% of the overall household expenditure, whilst the bottom 40% of households (largely comprising SEC E) made up 10% to 20% of household consumption. The per capita consumption for the top 20% 's was twice the national average.

### **Growth Drivers**

India's medium to long term growth and its positive impact on private consumption will be determined by inter-play of demographics, urbanization, and policy reforms.

#### Urbanization

India has the second largest urban population in the world in absolute terms at 472 Mn in FY 2019, second only to China. However, only 34.5% of India's population is classified as urban compared to a global average of ~56%. It is the pace of India's urbanization that is a key trend to note for implication on India's economic growth. Currently urban population contributes 63% of India's GDP. Going forward, it is estimated that 37% (541 Mn) of India's population

will be living in urban centers by FY 2025. Urban population is expected to contribute 55% of India's GDP by FY 2025 and 70% by FY 2030. This is expected to continue with approximately 50% of India's population expected to be living in urban centers by 2050 and contributing approximately 80% of India's GDP.

Exhibit 18: Urban Population as Percentage of Total Population of Key Economies (CY 2020)

Country	World	India	China	USA	Singapore	Russia	Malaysia	Vietnam	UK
Urban Population as %age of total population	56%	35%	61%	83%	100%	75%	77%	37%	84%

Source: World Bank

Exhibit 19: Increasing Urbanization (Years in CY)

#### **Urban Population (% of total)**



Source: World Bank, Technopak Analysis

India's urbanization trend will also witness the following sub-trends

- This growth of urbanization will witness people moving into cities from rural hinterlands, from smaller towns to bigger cities and from one city to the other due to nuclearization of the family. This is likely to create urbanities that will display "migrant tendencies" within the city. There will be less attached to past baggage of habits or bound by any rigid rules viz. food or retail preferences. They will be open to experimentation and form new habits.
- The quality of India's urbanization faces challenges in terms of formal housing, access to utilities and adequacy and capacity of public spaces. 100 Mn. of Indian population lives in slums or informal establishments and this is expected to increase to 120 Mn. by 2031. Merely 35% of urban households are connected to central sewage systems thereby creating stress on sanitation. Improving these aspects through public infrastructure development programs and upgradation of city's infrastructure will witness continued policy focus and that in turn will witness inward movement of people to implement these programs. However, the funding priorities and pace of change will witness a lag from the urgency of improving the status quo and the next decade will witness this churn of India's urbanization trajectory.
- Covid-19 induced lockdown that India witnessed twice within 12 months has accelerated trends like "Work from Home" for service jobs. Also, the informal economy within cities witnessed unemployment due to job losses. Both these factors have caused reverse migration for both blue collar workers and white collar led service economy. While these disruptions will not change the overall trend of urbanization with approximately 50% of India's population expected to be living in urban centres by 2050, these factors may change the contours of urbanization and it may become more distributive (spread out) than concentrated. For

instance, owing to the lockdown, companies across sectors have allowed 'work from home' for their employees which has led to a large section of the working class to move back to their native cities and towns enabling the Tier II and III cities to be the leading new consumptions centres. Post Covid this trend may sustain due to the operating cost advantages that WFH has enabled for many organizations. Overtime, these cities may become "micro consumption clusters" predisposed to branded and contemporary choices for merchandise and service categories.

Urbanization is also creating two trends that are impacting India's domestic consumption habits:

### **Growing Middle Class**

The households with annual earnings between US\$ 5,000-10,000 have grown at a CAGR of 10% between FY 2012-2020 and their number is projected to further double by 2025 from 2020 levels. The households with annual earnings between US\$ 10,000-50,000 have grown at a CAGR of 20% between FY 2012-2020.

Increasing number of households with annual earnings of US\$ 10,000 to US\$ 50,000 has been leading to an increase in discretionary spending on food and beverages, apparel & accessories, luxury products, consumer durables and across other discretionary categories. The consumption pattern also has moved towards higher spend on branded products and through organised channels.

Exhibit 20: Household Annual Earning Details

Year (CY)	Total House Holds (in Mn.)	HHs with Annual earning US\$ 5,000 - 10,000 (Mn.)	% of total HHs	HHs with Annual earning US\$ 10,000 - 50,000 (Mn.)	% share of total HHs
2009	236	36	15.2%	11	4.7%
2012	254	60	23.8%	22	8.7%
2014	267	71	26.5%	27	10.2%
2015	274	85	30.9%	36	13.2%
2018	295	121	41.2%	86	29.3%
2020*	310	132	42.5%	95	30.6%

Source: EIU, \*Technopak Estimates

## Nuclearization

The growth in the number of households exceeds population growth, which indicates an increase in nuclearization in India. According to the 2011 census, 74% of urban households have five or less members, compared to 65% in 2001. It is expected that that smaller households with higher disposable income will lead to a greater expenditure in, among others, jewellery, fashion, home & living, packaged food and food services.

Exhibit 21: Indian Household Size and Growth Trend

Year (CY)	Total No. of	Avg. HH Size	Avg. Urban HH	Decadal growth	Decadal growth
	HHs (Mn.)		size	rate of HHs	rate population
1981	119	5.5	5.4	19.2%	24.7%
1991	148	5.5	5.3	24.4%	24.4%
2001	192	5.3	5.1	30.4%	25.7%

2011 248	4.8	4.6	28.5%	16.4%
----------	-----	-----	-------	-------

Source: Census

Exhibit 22: Distribution of Households by number of persons (No. of Household in millions)

	FY 2001			FY 2011		
No. of person	Total HH (Mn.)	Rural HH (Mn.)	Urban HH (Mn.)	Total HH (Mn.)	Rural HH (Mn.)	Urban HH (Mn.)
1 Person	8	6	2	10	7	3
2 Persons	16	12	5	24	17	8
3-5 Persons	95	65	29	137	88	49
6-10 Persons	67	50	17	70	51	19
11 Persons and above	7	5	2	7	5	1

Source: Technopak Analysis

#### **Increasing Disposable Income**

Due to the growing number of middle- and higher-income households and rising per capita income, consumption of discretionary products is likely to grow. The World Economic Forum projects that high and upper-middle-income groups will grow from 25% in 2019 to 50% of household by 2030. As consumers become more quality-sensitive, demand for healthy and innovative dairy products will also increase.

#### Reforms: Critical to create Demand Stimulus

Structural reforms are critical to harness dividends of positive demographics and urbanization and there are risks if they fail to do so.

The first wave of reforms started in the mid-1980s, with increased participation of private sector in economy as the public sector began to reduce its role in the economy. Economic performance improved, with GDP growth accelerating from an average of 3.9% in the first half of the 1980s to an average 5.3% in the second half of the decade.

The second wave of reforms came as a response to the FY 1991 balance of payments crisis. The crux of the reform process was to signal the shift to a more open economy, involving a greater role of market forces, the private sector and foreign investment. As the benefits of reforms began to trickle through, the global economy slowed down and the benefits from the reforms did not translate fully into India's economic performance. From the early 2000's as global economy recovered India's growth trend improved significantly.

In the last 10 years, Government has pushed towards infrastructure investments in roads, railways, defense, and power; public-private partnerships; smart cities; skill development; widening of domestic manufacturing base and taxation needs to yield jobs for India's working population. This push also needs to deliver sustainable urbanization that provides affordable housing, improved public health metrics and mass transportation. Many of these interventions continue to be work in progress and outcome on these initiatives will deliver the advantages of urbanization and India's demographic dividend towards sustained growth of private consumption and its positive impact on discretionary purchases.

## **Consumer Segments & their Preferences**

The current workforce in mainly segregated by different generations, namely Baby Boomers (Born between 1946-1964), Generation X (Born between 1965-1980), Millennials (Born between 1981-1996) and Generation Z (Born between 1997-2012). With multiple consumer segments, companies need to adapt to various preferences to carter to the larger pool of audience. Different generations are also categorized by their personas. For e.g. Baby Boomers are the largest consumers for traditional goods and services. They were the first generation exposed to the internet and

started adopting the change caused due to the advent of major technological changes. Generation X were exposed to both traditional and the evolving modern retail. Hence, they are brand loyal like their previous generation but also take multiple factors and research thoroughly while purchasing. Millennials or Generation Y consumers place value of the product at the top of their priority list across price segments, while purchasing products or services. Similarly, Generation Z prefers purchasing products which are sustainable & environment friendly and tend to incline towards brands which are giving back to the society. Quality, distinctive and customised offerings are preferred by Generation Z and Millennials.

Exhibit 23: Consumer Segment and their preferences

Consumer Segments	Persona	Attitude and Preferences	
Baby Boomers (Born between 1946-1964)	Focus on Need-based products and services, prefer buying offline over online	Brand Loyal, Longevity of products, high expectations for customer services	
Generation X (Born between 1965-1980)	The first-generation adopting technology for purchasing products and services, thoroughly research before purchase	Brand loyal, value for money	
Millennials / Generation Y (Born between 1981-1996)	Mainstreamed technology for purchase, Look for innovative products, place value of product/ experience at top of priority across price segments	Receptive to social media for reviews, less likely to be brand loyal, perceive shopping as a social activity, like unique customer experiences	
Generation Z (Born between 1997-2012)	Ideological purchase, willing to pay high price for high quality	Prefers a brand with ethical or green ideology, Look for online accessibility, Prefer tailored customer service & experiences	

India has one of the youngest populations globally with a median age of 28.1 yrs. With almost 440 mil. Millennials and Generation Z, with a majority entering the workforce, the disposable income of these consumer segments increases. This offers unprecedented opportunities for consumer industries such as fashion, real estate, telecom, etc. Millennials and Generation Z consider social responsibility and environmental friendliness when considering their purchases. Hence, brands face millennials' significant expectations in terms of shopping and investment in dollars.

It is estimated that Globally, Millennials & Gen Z represent ~44% of all spending in luxury goods (2019) and it is expected that by 2025, Millennials Gen Z would represent ~65-70% of the total luxury market. Increasing adoption of second-hand luxury market among young population would increase the penetration of luxury goods in market. With millennials and Generation Z becoming more environmentally friendly, these consumer segment would be the growth drivers for the second-hand luxury market.

#### **Implications of Covid for Aspiration Merchandise**

Covid impacted the Aspiration Merchandise or Luxury Merchandise market severely across the globe, including India. Consumer confidence was hit owing to the loss of livelihood and life due to Covid. Lockdowns and restrictions in meeting people and travel meant significantly reduced occasions to wear and use luxury products. As the rate of vaccinations increased across nations, and countries saw a road to recovery, the demand for Luxury products increased significantly, and reached to Pre-Covid levels for many categories. The urge to get back to

'normalcy', lifted restrictions, meeting friends & family, and holiday season led to increase in demand for Aspiration Merchandise. Covid led to the following changes in the Luxury Merchandise landscape:

- Adoption of Digital Luxury brands adopted use of digital media and infrastructure in their marketing and operations. The closure of physical stores meant reaching out to consumers through alternate channels like Online and Social commerce, using tools like customised offerings to virtual showrooms, as well as personalised and one to one communication with consumers, giving them comfort and helping them shop from the comfort of their homes. The Indian Luxury E-commerce market with players like Net-a-Porter for Fashion, and Ethos for Watches saw a growth with increased acceptance of Online medium of purchase. All major luxury brands upgraded their digital presence to adapt accordingly.
- **Relook at operations & supply chain** Covid also led to major brands relooking at their supply chains and operations to make them more efficient. These changes adopted during Covid to reduce and rationalise costs continued to stay as brands adopted more efficient ways of working.
- Increase in acceptance and sales of Second-hand luxury- the consumer today is more conscious of impact on environment, and there is a trend towards 'Reuse' and 'Recycle' to save the planet. This, coupled with economic depreciation during Covid, led to more acceptance of Second-hand luxury.

The decreased sentiment during Covid led to 'Revenge buying' by consumers to cheer themselves and uplift the sentiment, when Covid restrictions were uplifted, and caseloads reduced. Consumers, especially Gen Z and Millennials are the top consumers of luxury merchandise contributing to close to 50% of the total luxury market sale, and these consumer segments are also more quick adopters of Second-hand luxury, both from a sustainability point of view, and to save costs by owning a brand they aspire at a fraction of cost.

### **Growth of Luxury Products in India**

Luxury Goods market in India is currently valued at INR 45,210 Cr. as of FY 2021. Premium and Luxury Fashion & Lifestyle segment has the highest share with 33% contribution in FY 2020 mainly because of their higher volumes. The Covid-19 pandemic had a major impact on the luxury goods market with the market contracting by ~23% from FY 2020 to FY 2021. Other Luxury product market which includes Experiential Luxury, Luxury wines and spirits, Luxury Leather Goods, Luxury Consumer Electronics and Luxury were the most impacted segment with market contradicting by ~36%. Premium and Luxury car market was the least impacted segment, contradicting by ~10%.

The overall Luxury market in India is expected to show a path to recovery. It is expected that the Luxury market would be valued at INR 69,430 Cr. by FY 2025 and grow by ~11% CAGR over the next 4 years.

Exhibit 27: Luxury Market in India\* (INR Cr)

Caston	EV 2020	FY 2021	FY 2025P	CAGR
Sector	FY 2020	F1 2021	F1 2023P	2021-25P
Luxury Jewellery and Accessories	8,280	6,210	9,500	11%
Premium and Luxury Cars	17,920	16,130	25,120	12%
Luxury Fashion & Lifestyle	19,200	14,520	21,810	11%

Others	12,950	8,350	13,000	12%
Total	58,350	45,210	69,430	11%

Source: Secondary research, Technopak Analysis. \*Total size a summation of select categories as mentioned. Luxury fashion and Lifestyle includes Luxury Watches, Luxury Beauty, Luxury Eyewear and Luxury Apparels and Footwear

## Growth and Adoption of Luxury Brands in India

Indian Fashion Industry faced a shift in the late 1990s and early 2000s when International Luxury brands started retailing their products in Multi-Brand Outlets. In 2005, brands like Versace Collections and Corneliani signed their first full franchise agreement. Other luxury brands such as LVMH, Christian Dior, Fendi, Canali, Hugo Boss, Ferragamo, Armani, etc. followed suit when India's first Luxury mall - Emporio opened in Delhi. As the luxury fashion scene expanded, Luxury malls such as UB city and Palladium also opened their doors for luxury brands in major cities like Bangalore and Mumbai.

Although luxury brands faced multiple challenges such as cultural differences, social norms & higher tax rate, Indianization of foreign brands and introduction of entry level products as an additional segment along with core luxury helped these luxury brands to adapt to the Indian consumer preference and cater to a larger pool of audience.

Exhibit 28: Growth of Premium and Luxury brands in India

Brand	Parameter	Description
Apple	Sales Growth	Apple sold nearly 2.8 million units of iPhones in CY2020, a growth of ~93% compared to previous years and is expected to grow sales by over 50% in CY2021
Mercedes-Benz India	Sales and Sales Growth	Mercedes-Benz India sold 4,857 units in H1CY2021, an increase from 2,948 units in H1CY2020 and is expected to end the year with a healthy y-o-y growth rate of ~65%
Louis Vuitton India Retail	Revenue and Revenue Growth	Louis Vuitton India Retail registered a revenue of INR 285.5 Cr in FY 2020, up from 245.3 Cr in FY 2019 witnessing a growth of ~16%. Louis Vuitton India Retail also reported a jump in their net profit of INR 56.9 Cr.

Source: Secondary research, Technopak Analysis

Exhibit 29: Growth in Revenue of Premium and Luxury brands in India (INR Cr.)

Brand	Revenue FY 2015	Revenue FY 2017	Revenue FY 2019	Revenue FY 2021
Apple	636.6	1,140.3	974.4	1,255.9
BMW	2,613.9	3,427.1		2701.9
Louis Vuitton India Retail	176.6	178.7	245.3	318.3
Christian Dior Trading India Private Limited	32.5	34.3	45.1	87.0

Source: Secondary research, Technopak Analysis

## Section 2: Market Structure for Premium and Luxury Watches Retail

### **Indian Watch Market**

Watch Market in India was valued at ~INR 13,500 Cr in FY 2020 and is expected to grow at a CAGR of 10.6% to reach ~ INR 22,300 Cr by FY 2025, on back of factors like increased discretionary spend on watches category, opening of more organized channels of purchase like MBOs and online marketplaces & vertical specialists, increased penetration of smartwatches in mid to premium category, omnichannel market organization etc.

Exhibit 30: Indian Watch Market FY 2020 & FY 2025P (In INR crores)



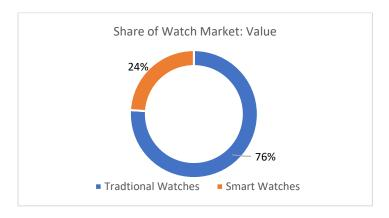
Source: Technopak Research & Analysis

Note-Base year taken as FY 2020 owing to Covid impact in FY 2021

The Indian watch market is further segmented basis Product type and Price. On the basis of Product type, they are differentiated as 'Traditional watches' (includes both Analogue and Digital Watches) and smart watches. While traditional watches occupy almost 76% share of the overall watch market, smartwatches hold 24% share, with the latter expected to grow a faster rate, owing to consumer demand, fitness & health consciousness, technological advancements linking the watch to other smart devices, and most importantly, the entry of multiple brands in the mass to mid segment smartwatch space which has given consumers the option to try out smartwatches without pushing into the premium segment. Key brands in entry level smart watches are Noise, Boat, Amazfit etc.

Traditional Watches have been the mainstay of the segment attracting consumers across price points, gender & age groups. Brands have kept segment relevant through new launches attracting specific consumer groups, e.g. Ethnic range of watches which acts as a jewelry accessory by Titan Raga; Themed watches like Fastrack etc. targeting young consumers. Premium & Luxury segment is primarily dominated by traditional watches, which are bought by the consumers for their quality, legacy and brand value.

Exhibit 31: Share of Traditional and Smart Watches- FY 2020



Source: Technopak Research & Analysis

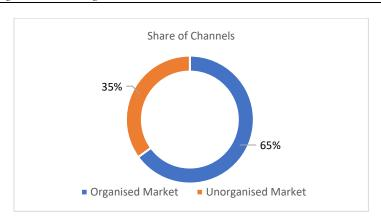
### Retailing Structure of Indian Watch market

Watch Retail constitutes various channels through which consumers purchase, broadly defined as Organised and Unorganised Channels.

### Size of Organised & Unorganised Market in Watch Retail

The watch industry is dominated by the organised sector having a 65% share of the overall market, and unorganised market contributing to 35%. While the organized watch market in FY 2020 was estimated at ~INR 8,700 Cr, the unorganised market was approximately INR 4,780 Cr.

Exhibit 32: Share of Organised & Unorganised Channels in Indian Watch Market – FY 2020



Source: Technopak Research & Analysis

Organised channel is further segregated as EBOs, MBOs & LFS, Vertical Specialist MBOs and Online Marketplaces & Online Vertical Specialists:

### Multi Brand Outlets (MBOs) & Large Format Stores (LFS)

Multi brand outlets are one of the most prevalent retail formats in the Indian watch market. An MBO houses multiple brands, Indian as well as international, under one roof. Shoppers Stop, Lifestyle stores are examples of few LFSs which house various watch brands. Large format stores have contributed significantly to the fashion watch segment. The department stores are frequented mostly by young shoppers, this combined with high visibility and footfalls induce a lot of impulse purchase for these watch brands.

### **Vertical Specialist MBOs**

Vertical Specialist MBOs are multi brand formats focussed on the vertical/category and sell multiple brands across price ranges depending on the USP of the vertical specialist MBO. The growth and expansion of vertical specialists such as Ethos, Kapoor Watch Company and Johnson Watch Company, Helios etc. has further boosted the category. Players like Ethos, which have a pan India presence and sell premium and luxury brands in India have made purchase of luxury watches a seamless experience for customers They have enabled entry of multiple international brands through collaborations, e.g. Ethos has exclusive partnership with Carl F. Bucherer, Movado, Raymond Weil, Oris, Corum, Parmigiani etc. Also, watch companies have started their own chain of multi-brand watch outlets, which houses their own brands, like World of Titan, The Time Factory by Timex etc.

#### **Exclusive Brand Outlets (EBOs)**

Exclusive brand outlets are retail stores that house the extensive product range or all sub-brands of a single brand. Few examples of EBOs in the Indian watch industry are Rolex, Rado, Omega, Longines, Seiko etc. These stores are usually situated at high streets or in malls.

Due to FDI restrictions, international brands are allowed to open EBOs only through a joint venture with an Indian partner or through a network of franchisees. While this helps the international brands expand into a new market, it also poses these brands with a challenge of maintaining the worldwide quality standards of their brand in these partner/franchisee stores. If and when the FDI regulations are relaxed, a large number of international brands are expected to go solo and open company owned EBOs.

#### Kiosks

The concept of 'Kiosk retail' has become increasingly popular in the Indian retail scenario over the past few years. It is a cost efficient and effective way to sell products in an otherwise premium rental location like malls, the staff requirement is also minimal. Kiosks are usually located inside large shopping arcades, mall atriums, airport terminals etc. Most of these kiosks carry products by a single brand, and this approach is usually adopted by brands in Mass & Fashion range. For e.g. Casio and Fastrack watches retail through kiosks also apart from EBOs.

#### **Online Market Places & Online Vertical Specialists**

Online Marketplaces like Amazon, Flipkart, Myntra, Tata Cliq etc have become one of the key retail channels for watches, offering primarily Mass-mid, Fashion and Premium range. Bridge to luxury and Luxury watches sold online are primarily through Online Vertical Specialists like Ethos, Kapoor Watch etc. and few luxury marketplaces like Ajio Luxe & Tata Cliq Luxury. The Vertical Specialists like Ethos have the unique proposition of offering consumers the trust and reliability they need while shopping for higher range watches online, apart from the vast range of international luxury brands they offer. Increasing penetration of multiple social media platforms and rise of social media influencers provide an alternative channel for marketing for brands and vertical specialists alike, partnering with social media influencers that could convey the company's USP to the target customer segment and market their products effectively.

Consumers and brands alike are adopting an Omni-channel approach to buying and selling respectively, with product discovery & research happening through either channels (generally Online first), and purchase through either channel (generally Offline for Bridge to Luxury and Luxury). Players like Ethos include research articles, independent reviews and guides on watch selection on their website to assist customers in making the right choice while purchasing luxury watches. They also have a luxury watch helpline for answering technical and other queries, along with live chat with Luxury watch consultants on website. Such CRM initiatives by retailers help the consumers in decision making, as well as give a unique experience in customer service.

### Price Segmentation & Key Brands

### Price Segmentation of the Indian Watch market

The Indian Watch Market is estimated at INR 13,500 Cr. While sub-INR 5,000 mass and mid segment of watches account for ~30% of the market, Fashion segment (INR 5,000 – INR 25,000) accounts for ~21% of the market. The Premium, Bridge to luxury and Luxury segment are collectively estimated to contribute ~49% of the market.

While the Mass & Mid segments account for a large value and volume share in the market, their growth is slow at 5-7%. On the other hand, Fashion & Premium Segments are growing at a CAGR of ~12%. The Luxury segments are growing faster than other segments at a CAGR of 13-14%.

Exhibit 33: Segmentation of Indian Watch market by Price

Category	Price Range (INR)	Key Brands
High Luxury	>10,00,000	GP ROLEX GIRARD-PERREGAUX GENEV  GENE
Luxury	2,50,000-10,00,000	OMEGA ZENITH
Bridge to Luxury	1,00,000 -2,50,000	TITON OF SWITZERLAND  LONGINES  ORIS Sweet Modo Wolched Since 1994  SWITZERLAND
Premium	25,000 -1,00,000	TISSOT SEIKO MOVADO RAYMOND WEUNGHANS GENEVE SEIKO SEIKO
Fashion	5,000 -25,000	RAGA Fossil G-SHOCK
Mass	<5,000	maxima SONATA CASIO

Note-Brands put in above price ranges if most of their SKUs lie in the given ranges.

Exhibit 34: Key Watch Companies & brands in India & their Distribution channels & Price Positioning

	Key Players in Luxury Watch Segment												
		Price range		Distribution Channels			Price Segments						
Compa ny / Group	Key Brands	(In INR)	Co mp any We bsit e	Online Marketpl aces	MB Os	Vertic al Specia list MBOs	EB Os	Ma ss & Mi d	Fas hion	Prem ium	Bri dge to Lu xur	Lux ury	High Lux ury
Rolex Watch Compa ny Pvt. Ltd.	Rolex	NA	-	-	-	<b>√</b>	<b>√</b>	-	-	-	-	<b>/</b>	<b>/ /</b>

Breitlin g India Pvt Ltd	Breitling	1,97, 020 - 39,09 ,000	-	-	-	<b>√</b>		-	-	-	<b>√</b>	<b>/</b> /	✓
Swatch Group (India) Pvt. Ltd.	Longines, Tissot, Rado, Omega	10,00 0 - 1,08, 90,00 0	-	<b>√</b>	<b>√</b>	<b>√</b>	>	-	-	<b>&gt;</b> >	<b>/ /</b>	<b>/ /</b>	<b>√</b>
Richem ont Group	Cartier, IWC, Jaeger- LeCoultre, Panerai	2,23, 000 - 1,47, 50,00	-	-	-	<b>√</b>	>	-	-	1	-	<b>/</b>	<b>//</b>
LVMH Group	Tag Heuer, Hublot	84,15 0- 32,31 ,100	-	<b>√</b>	<b>√</b>	<b>✓</b>	<b>✓</b>	-	-	<b>√</b>	<b>/</b> /	<b>/</b> /	✓

	Key Players in Mass & Mid, Fashion & Premium Segment												
Compa ny / Group		Price range		Distribu	tion Ch	annels				Price So	egment	ts	
	Key Brands	(In INR)	Co mp any We bsit e	Online Marketpl aces	MB Os	Vertic al Specia list MBOs	EB Os	Ma ss & Mi d	Fas hion	Prem ium	Bri dge to Lu xur	Lux ury	High Lux ury
Citizen Watche s (India) Pvt. Ltd.	Citizen	5,000 - 5,00, 000	<b>√</b>	✓	✓	<b>√</b>	<b>√</b>	<b>//</b>	<b>11</b>	<b>/</b> /	<b>√</b>	✓	-
Timex Group India Ltd.	Timex	500 – 18,00 0	<b>√</b>	✓	✓	<b>√</b>	✓	<b>//</b>	<b>J</b>	-	-	-	-
Titan Compa ny Ltd.	Anne Klien, Coach, Fastrack, Lee Cooper, Nebula, Xylus, Edge	1,000 - 4,00, 000	✓	✓	✓	<b>√</b>	✓	<b>V</b>	<b>√</b> √	<b>V</b>	✓	✓	-
PA Time Industri es (Maxi ma)	Maxima	500 – 5,000	<b>√</b>	✓	<b>√</b>	<b>√</b>	-	<b>//</b>	-	-	-	-	-

Casio India Co. Pvt. Ltd.	Casio, G- Shock, Edifice, Enticer, Vintage, Youth, Protrek	700 – 65,00 0	<b>√</b>	√	<b>√</b>	✓	✓	<b>V</b>	<b>V</b>	<b>√</b>	-	-	-
Fossil India Pvt Ltd	Fossil	5,000 - 25,00 0	<b>√</b>	✓	<b>√</b>	<b>√</b>	<b>√</b>	<b>//</b>	<b>//</b>	-	-	-	-

Source: Technopak Research & Analysis. Price range excluding watches which are sold out/ Price not mentioned on brand/ Vertical Specialist website, as applicable.

Note- Double tick in Price segmentation signifies prominent presence, Single tick signifies very limited presence.

Primarily, watch brands sold in India are strongly pivoted towards their price segments. For instance, watch brands in luxury segments have limited to no presence in premium and below barring a few exceptions like Swatch Group. Retail channels also differ for difference price segments. Vertical specialists MBOs signify luxury watch retail in India, whereas a multi-channel retail play comprising EBOs, MBOs and online marketplaces signify mass to premium watch retail in country.

## Premium & Luxury Watches in India

The Premium & Luxury Watch Market comprises of the segments High Luxury (INR 10 lakhs and above), Luxury (INR 2.5 to 10 lakhs), Bridge to Luxury (INR 1 to 2.5 lakhs), and Premium Watches (INR 25,000 to 1 lakhs). The Luxury Watch Market comprises of High Luxury, Luxury and Bridge to Luxury segments.

Exhibit 35: Definition of Price Segments & Market Size

Segment	Definition	FY 2020 Market Size	FY 2020 % Share of Segment in the Overall Watch Market	FY 2025P Market Size	CAGR
Premium Watch Market	• Premium (INR 25,000 to 1 L)	INR 3,370 Cr	25%	INR 5,950 Cr	12.0%
Luxury Watch Market	<ul> <li>Bridge to Luxury (INR 1 L to 2.5 L)</li> <li>Luxury (INR 2.5 L to 10 L)</li> <li>High Luxury (INR 10 L &amp; above)</li> </ul>	INR 3,240 Cr	24%	INR 5,940 Cr	12.9%
Premium & Luxury Watch Market	<ul> <li>Premium (INR 25,000 to 1 L)</li> <li>Bridge to Luxury (INR 1 L to 2.5 L)</li> <li>Luxury (INR 2.5 L to 10 L)</li> <li>High Luxury (INR 10 L &amp; above)</li> </ul>	INR 6,610 Cr	49%	INR 11,890 Cr	12.5%

Source- Technopak Analysis

The High luxury market is growing faster than other segments & the overall market, at a CAGR of 14% and is expected to reach INR 1,040 Cr in FY 2025 from INR 540 Cr in FY 2020.

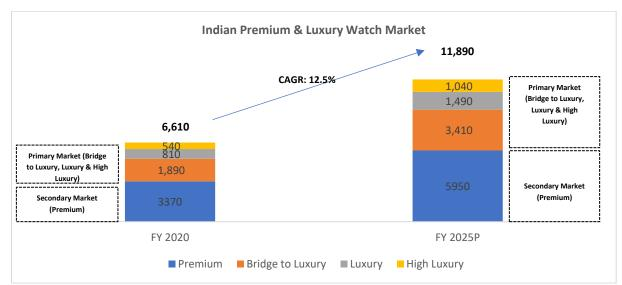


Exhibit 36: Indian Premium & Luxury Watch Market- FY 2020 and FY 2025P (In INR crores)

Source: Technopak Research & Analysis

The overall market for Premium & Luxury watches is dominated by Organised players, and within organized by Vertical Specialist MBOs like Ethos, Kapoor Watch, Johnson Watch, Zimson etc. Unorganised market consists of standalone unorganized players.

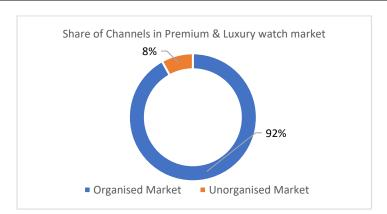


Exhibit 37: Share of Organised & Unorganised Channels in Indian Premium & Luxury Watch Market – FY 2020

Source: Technopak Research & Analysis

The branded players sell through both organized and unorganized channels, especially in the Mass-Mid and Fashion segments. While Premium and Bridge to Luxury sell majority through Organised channel, and Luxury players exclusively through Organised Market, which is why the organized market contributes to 92% of the market for Premium & Luxury Watches.

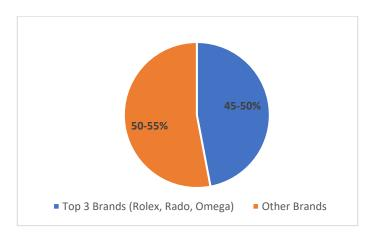
The Premium and Luxury watch retail market structure can be mapped in two ways:

- (A) Brand's perspective
- (B) Retailing perspective

## (A) Brand perspective

The premium & luxury watch marked is dominated by international brands that have come to signify the luxury and premium watch market globally and India is no different. Therefore, nearly all of the watches sold in this segment are imported into the country and dominated by brands like Rolex, IWC, Hublot, Omega, Panerai, Rado, Longines etc. Many of these brands are also part of luxury majors globally (for instance Cartier, Panerai and IWC belong to the Richemont Group; Omega, Longines and Rado belong to Swatch Group), while quite a few are independent entities (e.g. Rolex, Breitling, Carl F Bucherer and H Moser). A similar structure exists in other key markets like China and USA. Going forward also this is not going to change given the fact that leading luxury watch brands are now near synonymous with luxury on the premise of legacy, quality of craftmanship and heritage. These virtues are difficult to replicate and represent entry barriers for new entrants.

Exhibit 38: Share of Swiss Watch Imports/ Share of Luxury Watch Market\*



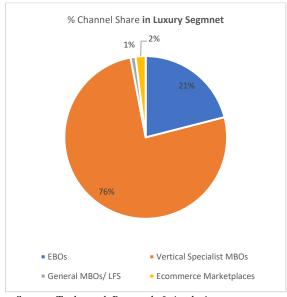
Note- \*Majority brands in Luxury Market are Swiss imports Source- Technopak Analysis

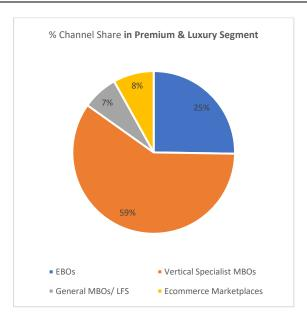
# (B) Retail Perspective

This signifies the route to market (RTM) for premium and luxury watches in India. Primarily two routes exist for luxury and premium brands sold in the country of (i) Multi Brand Retail led through Vertical Specialists, and of (ii) Exclusive Brand retail led. E-commerce and digital outreach are subsumed under both RTMs. Vertical Specialist MBO led RTM occupies 58% share of the total retail sales of premium and luxury watches in the country, whereas EBO lead RTM occupies 26% share of this total retail sales.

When seen exclusively for Luxury Segment, Vertical Specialist MBOs led RTM occupies 76% share of this market (i.e Bridge to luxury & Luxury), whereas EBO led RTM occupies 21%. Globally and in India, Vertical Specialist MBO led retailing is the dominant RTM route for luxury and premium watches given that the MBO route provides cost effective and wider market access for luxury brands. Therefore this (Vertical Specialist MBO) is the principal route for luxury brands for volumes and sales, whereas EBO route for luxury brands is used by the luxury brands to compliment MBOs.

Exhibit 39: Retail structure in Premium & Luxury Watch market





Source: Technopak Research & Analysis

Within Vertical Specialist MBO route to market in India, Luxury and Premium watch retail sales is dominated by national player Ethos and regional / local MBO players like Kapoor Watch and Johnson Watch company. Ethos has a 13% share of the total retail sales in premium and luxury segment, and a share of 20% when seen in exclusively Luxury segment. Within the latter segment where Ethos occupies a 20% share, regional and local players like Kapoor Watch occupy a 10% share, and Johnson Watch Company occupies a 7% share, -- Zimson occupies a 6% share. This makes Ethos the largest Retailer in Premium & Luxury watch retail in the country.

Exhibit 40: Market Shares of Key Vertical Specialist Premium & Luxury Watch MBOs

Vertical Specialist Premium & Luxury MBOs	Revenue FY2020 (In INR Cr)	Share in Luxury Watch Market	Share in Premium, & Luxury Watch Market
Ethos Limited	457.8	20%	13%
Kapoor Watch	242.4	10%	7%
Johnson Watch	161.6	7%	4%
Zimson	150.5	6%	4%
Kamal Watch	111.2	5%	3%
Khimani Watch	55.9	2%	2%
Helvetica Boutique	35.7	2%	1%

Source: Technopak Research & Analysis

## Factors leading to increase/ decrease in the sale of luxury watches in the Organized market

The factors that have led to the growth of the sale of luxury watches in the organized market are:

# **Growth Drivers**

## 1. Rise of Organised players in Luxury watch business in India

Organised players have seen a rise in the premium and luxury watch market with expansion in both online and offline organized channels. Multiple regional chain stores such as Mumbai's Just-In-Time, Hyderabad's Kamal Watch Company, and Coimbatore's Zimson Watch Company, have been drivers for Luxury watch MBO's in specific regions of India.

Pan-India Organised retailers such as Ethos are expanding and driving the Vertical Specialist MBO Market for luxury watches in India; Helios has pan India presence with watches mostly in fashion & premium range, with limited presence in bridge to luxury range; and Just Watches is present across the country for mostly Fashion segment of watches. Watch brands are also exploring brands partnerships, e.g. international brands such as Moser, Oris, Titoni, Carl F. Bucherer, Raymond Weil, Louis Erard, Corum among other shave exclusive partnerships with Ethos. Also, existing unorganized players are also adopting multichannel approach by selling though online marketplaces and social commerce, hence adding to the Organised market size. The rise of organized players in Luxury watch business would lead to an increase in customer trust and availability & acceptability of Luxury watches in India. Organised players often provide better after sales services such as repairs and refurbishments with additional warranty and guarantee which positively influences the purchasing decisions of customers.

## 2. Regulatory Headwinds

**Demonetization:** India's two highest-denomination banknotes- INR 500 & INR 1,000, were demonetized in November 2016 leading to majority of country's currency under circulation becoming redundant. There was also resulting confusion & delays caused by limited supply of new bank notes and the country experienced a cash crunch. Restriction on cash, which was the major source of transaction for premium and luxury products in the country resulted in a temporary decrease in discretionary spend and as a result, watch sales, especially premium & luxury segment suffered a setback immediately after demonetization. But this also led to the adoption of plastic/digital money in the premium & luxury watch sector. The adoption of cashless transactions has brought in further transparency into the sector. Demonetization helped organized players to further penetrate the unorganised market for premium & luxury watches by capturing market share from unorganized players whose business was predominantly based on cash.

**Goods and Service Tax:** GST introduction brought in greater transparency in the premium and luxury watch market by enforcing tax compliance. It favours organized players that can manage prescribed processes

**PAN:** 2016 saw the introduction of mandatory PAN requirement for transactions exceeding INR 2 lakhs. The PAN card requirement makes it compulsory to establish the identity of the buyer which makes it difficult for unorganized retailers to operate, and in turn favors the organised players.

- 3. CRM (Customer Relationship Management): Luxury consumers look for experience and customisation when buying products. The purchase experience and related marketing around it hence becomes an important part of consumer decision making. Premium & Luxury watch brands are using engaging marketing tools with customised offerings and experiences to attract customers, which is something only larger organised players can afford to do, contributing to an increase in organised market. E.g. Players like Ethos, Art of Time organise events for key customers to unveil limited-edition watches along with celebrity presence.
- 4. Customizing & Designing: Luxury watches are available in different price ranges. However, the price of customized or designer watches is often decided based on skill, the creative approach, and the designer of

the watch. Few of the brands are leveraging this trend by offering products in partnership with cinema studios & famous global designers. For example, Kross studios launched The Death Star Watch in collaboration with the official owner of Star Wars with 10 limited edition watches in the luxury segment. Such experiences also attract consumers to branded and organised players in luxury segment.

## Additional Regulatory Headwinds -

## Change in Custom Duty & GST

In February 2018, customs duty on imported watches and clocks was doubled from 10% to 20%. On the other hand, clearing products through customs became simpler, with the importer only needing an invoice from the provider. This has had mixed repercussions on imported luxury watches in India.

Though introduction of GST favors the organized market, but frequent changes in GST (wrist watches were taxed at around 12.5%; the implementation of GST increased the tax rate to 28%, which was again reduced to 18% in November 2017) add to confusion in processes & in the taxation policies associated with watch market in India.

## Global Premium & Luxury Watch Market

The global premium & luxury watch market in CY 2019 was valued at USD 49 Bn. The pandemic in CY 2020 impacted the supply chain, imports & manufacturing, and dampened consumer sentiment, collectively leading to a degrowth of 30% with the global watch market reaching USD 34.3 Bn in CY 2020. However, the market has witnessed recovery in CY 2021 and is estimated to grow to USD 39.5 Bn in CY 2021.

The global watch market is expected to reach ~USD 59 Bn. by CY 2025, growing at CAGR of 11.5% from 2020-25. However, the growth from 2019 to 2025 is expected to be ~3.1%. Similar to watches, all personal luxury goods categories saw a decline in 2020 owing to Covid spread across the world.

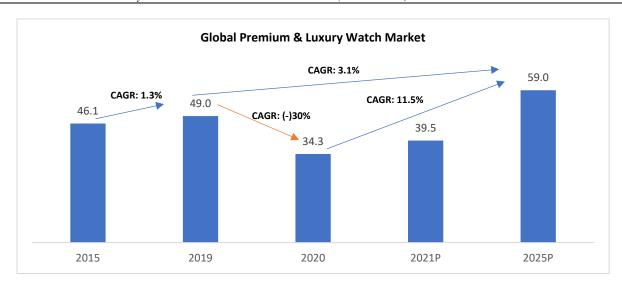


Exhibit 41: Global Luxury Watch Market CY 2015- CY 2025P (In USD Bn.)

Source: Technopak Research & Analysis

The global luxury watch market has shown high growth potential in developing economies like China, India, etc. as compared to developed economies like USA, Europe, etc. This change is due to increase in disposable income and

high spending on luxury goods. Increase in the number of HNI's in fast emerging economies, such as China & India, facilitate the increase of the wealth of people and thereby increasing the demand for luxury goods, including watches. Rise and acceptability of ecommerce and an increase in HNIs and UHNIs led to an increase in purchase of Luxury watches via online channels in market like China.

Asia-pacific has witnessed the surge in demand for luxury goods, which is expected to grow in the next 5 years too. Some of the key players globally are CASIO Computer Co. Ltd., Citizen Watch Co. Ltd., Compagnie Financière Richemont SA, Fossil Group Inc., LVMH Moet Hennessy -Louis Vuitton, Movado Group Inc., Patek Philippe SA, Rolex SA, Seiko Holdings Corp., and the Swatch Group Ltd.

Exhibit 42: Global Premium & Luxury Watch Retail – Key Economies- CY 2015-CY 2021P (In USD billion) -

Countries	Indicative Players	2015	2019	2020	2021	2025
UK & Europe	Swatch Group, Compagnie Financière Richemont SA, LVHM, Patek Philippe, Rolex	23.4	23.8	16.8	19.2	29.0
US	Rolex, Richemont Luxury, Patek Philippe, Movado, Cartier	17.0	17.7	12.3	14.0	21.0
China	Swatch Group (Swatch, Omega, Breguet, Rado), Richemont SA, Cie Financiere, Rolex	1.0	3.2	2.2	3.0	3.8
Singapore	Rolex, Swatch Group, Patek Phillppe Sa, Richemont Luxury, LVMH	0.5	0.9	0.7	0.8	1.1
Rest of the world	Rolex, LVMH, Patek Philippe	4.2	3.4	2.4	2.6	4.0
Total		46.1	49.0	34.3	39.5	59.0

Source: Technopak Research & Analysis

Among the various retail channels, MBOs were the highest contributor to the global watch market in CY 2019. Both MBOs & E-commerce are the two most dominant channels for this market. MBOs are expected to sustain the high share of global luxury watch market in years to come. MBOs give customers options in choosing brands, compare prices, check features & specifications offered by different brands. Although many MBOs are selling their products through online channel due to an increased demand and change in consumer buying pattern of increased acceptability of online channels, offline MBOs still remains the preferred choice for customers owing to the benefits like assisted selling and guidance on product usage, touch-feel shopping experience & reliability in case of complaints. Also, offline stores give customers trust and they can apply multiple marketing strategies to influence customers which increase the chances of making a sale.

Brands are adopting online retail strategies to decrease the operational cost and reach a larger consumer base. Going forward, retailing channels are expected to adopt an omnichannel approach adapting to the advent of digital technology such that the customer experience and purchase is a combination of multiple channels. Luxury brands are also focusing on the use of social media, with Luxury brands like Rolex promoting their products on Instagram.

## Section 3: Retailing Structure for Premium and Luxury Watches in India

## Luxury & Premium Watch Market in India

The Premium & Luxury Watch Market comprises of the segments High Luxury (INR 10 lakhs and above), Luxury (INR 2.5 to 10 lakhs), Bridge to Luxury (INR 1 to 2.5 lakhs), and Premium Watches (INR 25,000 to 1 lakhs). The Luxury Watch Market comprises of High Luxury, Luxury and Bridge to Luxury segments.

Exhibit 45: Definition of Price Segments & Market Size

Segment	Definition	FY 2020 Market Size	FY 2020 % Share of Segment in the Overall Watch Market	FY 2025P Market Size	CAGR
Premium Watch Market	• Premium (INR 25,000 to 1 L)	INR 3,370 Cr	25%	INR 5,950 Cr	12.0%
Luxury Watch Market	j `	INR 3,240 Cr	24%	INR 5,940 Cr	12.9%
Premium & Luxury Watch Market	<ul> <li>Premium (INR 25,000 to 1 L)</li> <li>Bridge to Luxury (INR 1 L to 2.5 L)</li> <li>Luxury (INR 2.5 L to 10 L)</li> <li>High Luxury (INR 10 L &amp; above)</li> </ul>	INR 6,610 Cr	49%	INR 11,890 Cr	12.5%

Source- Technopak Analysis

The High luxury market is growing faster than other segments & the overall market, at a CAGR of 14% and is expected to reach INR 1,040 Cr in FY 2025 from INR 540 Cr in FY 2020.

## Import of Swiss Luxury Watches in India

India ranked 28th in the world in the value of Import of Swiss Watches, valued at USD 103.5 Mn in CY 2020, witnessing a decline of 31.3% majorly due to the impact of Covid-19. The first wave of Covid impacted the supply chain and the demand of Swiss Watches globally as the value of global export decreased by 21.8%.

Exhibit 46: Import of Swiss watches in India (In USD Mn)

	2020	Change (in %)	2019	Change (in %)	2018
India	103.5	-31.3%	150.7	-4.3%	157.5

Source- Technopak Analysis, 1CHF=1.0225 USD in 2018, 1 CHF=1.0067 USD in 2019, 1 CHF=1.067 USD in 2020

#### Comparison of Indian luxury watch market with key countries

In FY 2020, Luxury Watch Market in India accounted for 24 % of the overall Watch Market in India, with the former valued at USD 0.4 Bn as compared to the latter at USD 1.8 Bn. The share of Luxury watches compared to overall watch market in India is significantly lower as compared to the global share of 59%.

Exhibit 47: Comparison of Indian Luxury Watch Market with Key countries (CY 2019)

	Global	India	China	Singapore
GDP (In USD Tn)		2.6	14.7	0.3
Total Watch Retail (In USD Bn)	64.0	1.8	10.6	1.5
Luxury watch Market (In USD Bn)	38.0	0.4	3.2	0.7
Share of Luxury Watch in Total Retail	59%	24%	30%	47%

Source- Technopak Analysis. India number for FY 2020. Global, China, Singapore for CY 2019.

# Organised Luxury & Premium Watch Market - By Retail Channel Types

The share of organised market for Premium & Luxury Watches is expected to increase from 92% in FY 2020 to 94% by FY 2025, owing to growth of the organised players, led by Vertical Specialists. The share of organised market for luxury watches is expected to grow from 94% in FY 2020 to 95% in FY 2025.

Exhibit 48: Size of Organised market for FY 2020 and FY 2025P (in INR Crores) in each segment



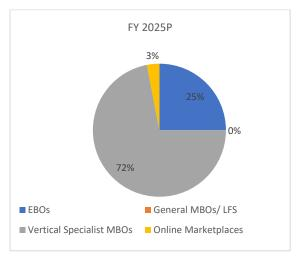
Source: Technopak Analysis



Within the organised channel, the Premium & Luxury w channels i.e., EBOs, General MBOs/ LFS, Vertical Specialist IVIBOs and E-commerce. The organised Luxury watch market is dominated by Vertical Specialist MBOs occupying 76% of this market, with Ethos leading this segment with a ~20% share.

Exhibit 49: Share of Retail Channels in the Organised Market for the Luxury Market for FY 2020 and FY 2025P

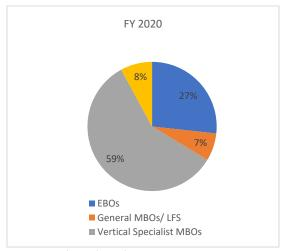


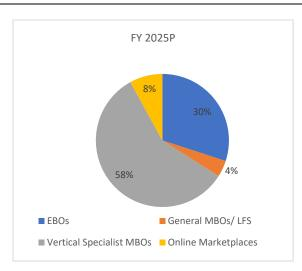


Note-Both online & offline revenue included in above channels i.e in Vertical Specialist MBOs, EBOs, General MBOs/LFS. Hence, commerce marketplaces are exclusively Online marketplaces.

The share of Vertical Specialists in the organised Luxury Market is expected to change from 76% in FY 2020 to 72% in FY 2025. This share includes sales from physical stores and from own websites of the Vertical Specialists. Share of EBOs is expected to increase from 21% in FY 2020 to 25% in FY 2025.

Exhibit 50: Share of Retail Channels in the Organised Market for the Premium & Luxury Market for FY 2020 and FY 2025P





Source: Technopak Analysis

Note- Both online & offline revenue included in above channels i.e in Vertical Specialist MBOs, EBOs, General MBOs/LFS. Hence, commerce marketplaces are exclusively Online marketplaces.

Exhibit 51: Size of Retail Channels in the Organised Market for FY 2020 and FY 2025P (in INR Cr) for each segment



The share of 76% in FY 2020 for Vertical Specialists in the Luxury segment translates into a market size of INR 2,320 Cr, which is expected to reach INR 4,060 Cr in FY 2025.

# Benchmarking of Key Retailing Channels by Player Types, and Retailing Approaches for Key Brands and Retailers

## Benchmarking of Franchise Exclusive Brand Outlets (EBOs)

Store Count & Reach: EBOs are viewed both as an important lever for consumer connect and for sales for luxury watch brands worldwide. Restrictions in FDI in India has meant that 51% FDI in muti-brand retail and 100% in single-brand retail is allowed, provided that 30% of value of products sold is sourced from Indian small industries. The local sourcing clause was eased in 2018 for foreign single-brand retailers for first five years if they are already procuring goods for their global operations from India. All of luxury watches sold in the country are imported and such restrictions made it difficult for international luxury watch brands, majority are which Swiss manufactured, and cannot procure raw materials from India, to operate through the direct EBO route. In this context all of luxury watch brands retail in India through franchise route (for EBOs or Vertical Specialists) rather than through directly owned EBOs. Brand like Rado has adopted the EBO model that comprise retail partnership/s to manage and operate its EBOs. This is reflected in the 27 EBOs that Rado has in India whereas for all other luxury watch brands EBOs are either absent (high luxury brands largely sell through Vertical Specialist MBOs) or minimal in India.

Exhibit 52: City-type and Region mapping for key Luxury Brand EBOs

Brand	North	South	East	West	Central	Total Stores
Rolex	17%	50%	33%	0%	0%	6
Omega	13%	50%	13%	25%	0%	8

Brand	North	South	East	West	Central	Total Stores
Rado	43%	28%	4%	26%	0%	27
Longines	33%	67%	0%	0%	0%	6
Tissot*	8%	42%	8%	42%	0%	12
Panerai	50%	0%	0%	50%	0%	2

Note: Only considered Metro, Mini-Metro and Tier 1 cities considered

Brand	Metro	Mini-Metro	Tier 1	Tier 2	Tier 3	Total Stores
Rolex	17%	67%	17%	0%	0%	6
Omega	25%	75%	0%	0%	0%	8
Rado	40%	38%	19%	2%	0%	27
Longines	33%	67%	0%	0%	0%	6
Tissot*	33%	58%	8%	0%	0%	12
Panerai	100%	0%	0%	0%	0%	2

Source: Technopak Analysis

Note: Only considered Metro, Mini-Metro and Tier 1 cities considered

**Location Mix**: Luxury watch brand EBOs are mostly located in Premium & Luxury Malls, and High Streets. For e.g. Hublot opened its first boutique store in India in Palladium, Mumbai. The mall is positioned as a luxury mall that also houses EBOs of other luxury watch brand like Rado, Panerai, Tissot & Omega.

Exhibit 53: Location Mix: key Luxury Brand EBOs

Brand	Luxury Malls	Premium Malls	High Streets	Airports	Office Campuses
Rolex	<b>√</b> √	✓	<b>V V</b>	-	<b>√</b>
Omega	-	<b>* *</b>	<b>///</b>	-	-
Rado	-	<b>√</b> √	<b>///</b>	<b>√</b>	-
Longines	<b>//</b>	<b>/ /</b>	<b>√</b> √	-	-
Tissot	-	<b>/ /</b>	<b>√</b>	-	-
Panerai	<b>✓</b>	<b>√</b>	-	-	-

Source: Technopak Analysis. Example of Office Campus- Olive Arcade, Ahmedabad for Rolex

**D2C Enablement:** Direct to Consumer enablement by luxury watch brands through websites in India should be interpreted as an outreach mechanism to the consumers to showcase range, allow consumers to undertake product discovery, offer customer support and address FAQs. Price listings / discovery are selective keeping in mind the discerning nature of the consumer demand. Here too, like in the case of company owned EBOs, for the operational complexity involving regulatory compliance, the D2C enablement of luxury watch brands in India is subsumed under the digital and online commerce of Vertical Specialist MBOs and / or re-sellers. For instance, Ethos, which has a pan-India presence sells through its own websites online and is also the authorised watch supplier at Luxury Marketplace Ajio Luxe. Omni-channel enablement of Ethos and its likes become a key proposition on offer for luxury watch brands that enables them to expand their reach throughout the country both through offline and online means.

# **Price Range:**

Exhibit 54: Price Range of Luxury watches for key Luxury Brands

Brand	Price Range (INR)
Rolex	4,00,000-1,00,00,000
Rado	35,300 - 6,49,700
Omega	2,31,600 - 1,51,35,700*
Longines	55,000 - 13,19,000
Cartier	2,23,000 – 12,55,00,000
Breitling	1,97,020 – 39,09,000
Panerai	3,51,000 - 32,32,000*
Tag Heuer	84,150 – 15,21,500
Oris	1,31,800 – 5,60,000
Carl F. Bucherer	1,99,000 – 53,89,000

Source: Technopak Analysis

# Retailing Approach of Key Brands

Exhibit 55: Retailing Approach of Representative Key Brands

Brand	Retailing Approach
Rolex	Only authorized retailers like Ethos, Kapoor Watch Co., etc. as well as standalone retailers such as Punjab Jewels, Cooke & Kelvey, Luxury Time, etc. are allowed to retail and service Rolex watches in India. Rolex also has EBOs in Metro cities in India in association with few of its retailers like Ethos Ltd, Swiss Watch Co., Exclusive Lines, and Horology Impex. In addition, Rolex watches retail at Vertical Specialist MBOs such as Ethos Ltd, Kapoor Watch Co., etc. Its website is used for price & product discovery, customer support & guidance on purchase etc.
Rado	Rado retails primarily through Authorized retailers accounting for ~85% of all Rado stores in India, focusing on Metro, Mini metro, and Tier 1 cities. Rado also has Exclusive Boutiques in Key cities such as Mumbai, Delhi, Ahmedabad, Bangalore, Chennai, Kochi, Coimbatore, Hyderabad Lucknow, Pune, and Trivandrum. Their official website is often used for product and price discovery, after which a sales executive would further guide the purchasing process. Rado watches are also available (online and offline) on Vertical Specialists such as Ethos Ltd, Kapoor Watch Co., Johnson Watch Co. etc.
Longines	Longines retails in India through a national distributor: Swatch group India Pvt Ltd and Regional retailers such as Ethos Ltd, Zimson, etc. Longines watches are also available (online and offline) on Vertical Specialists such as Ethos Ltd., Johnson Watch Co. etc. They have their own Boutique store in association with Zimson in UB City, Bangalore.
Breitling	Breitling sells through authorised reseller such as Ethos, Art of Time, Kapoor, etc. and are mainly focused in Metro and Mini metro cities. Breitling have own dedicated website for India that offers product and price discovery

<sup>\*</sup>Note: Price references taken from respective brand's websites, barring for Omega & Panerai whose price reference is taken from <a href="https://www.ethoswatches.com">www.ethoswatches.com</a>. Price range excluding watches which are sold out/ Price not mentioned on website.

Brand	Retailing Approach
Cartier	Cartier sells through authorised resellers such as Art of Time, Kapoor Watch etc. and are mainly focused in Metro and Mini metro cities. The brand has its own dedicated website for India which is often used for product and price discovery. They have their own Boutique store in Vasant Kunj, Delhi. Cartier watches are also available on Vertical specialist websites.
TAG Heuer	TAG Heuer retails through official retailing partners such as Ethos, Kamal Watch Co., Luxury Time, etc. in Metro, Tier-1 and Tier-2 cities. They also have an official website for Indian customers which is used for price discovery. Luxury products of TAG Heuer are also available on online channels of their official retailers.
Oris	Oris retails through their only official retailer – Ethos. They are present 28 stores pan India in 15 cities. They also have their own website for India which is mainly used for product discovery. Products of Oris are also available on Luxury e-commerce marketplaces such as Tata Cliq Luxury and Luxepolis.
Carl F. Bucherer	Carl F. Bucherer has exclusive partnership with Ethos- their only official retailer in India. They have presence in 3 cities, i.e., Mumbai, New Delhi, and Chandigarh. They also have a dedicated website for Indian consumers which is used for product and price discovery. Products of Carl F. Bucherer are also available on multiple luxury marketplaces such as Tata Cliq Luxury, Luxepolis and Chrono24.
Omega	Omega have their own exclusive boutique with vertical specialist such as Ethos Ltd, Zimson, Helvetica Lifestyle, in key cities such as Bangalore, Chennai, Hyderabad, Kolkata, Mumbai, New Delhi and Pune. They also have their products available at MBOs of these vertical specialists. Omega has their own website catering the Indian consumers which is often used for product and price discovery.
Panerai	Panerai have 2 exclusive brand outlets, one each in Mumbai and Delhi. Their products are also available at various vertical specialists such as Ethos Ltd, Johnson Watch Co., Art of Time and Kapoor Watch Co. Their website is used mainly for product discovery.

# Benchmarking of Vertical Specialist MBOs

**Store Count & Reach**: Ethos is the leader among Vertical Specialist MBOs in the bridge-to-luxury, luxury and high-luxury segments, while in the fashion and premium segment, Helios is the leader in Vertical specialist MBOs. They are the only premium and luxury watch retailers with a PAN India presence. There are a few regional players that are present in select region like Kapoor Watch Co. and Johnson Watch in North India and Zimson, Kamal Watch in South India, and Art of Time in West India.

Exhibit 56: City-type and Region mapping for key Vertical Specialist MBOs

Vertical Specialist	North	South	East	West	Central	Total Stores
Ethos	41%	29%	4%	27%	0%	50
Zimson	0%	100%	0%	0%	0%	30
Johnson Watch Co.	100%	0%	0%	0%	0%	10
Kapoor Watch Co.	100%	0%	0%	0%	0%	11
Helios	35%	20%	11%	21%	4%	112
Art of Time	0%	0%	0%	100%	0%	2

Source: Technopak Analysis

Vertical Specialist	Metro	Mini-Metro	Tier 1	Tier 2	Tier 3	Total Stores
Ethos	41%	39%	18%	2%	0%	50
Zimson	0%	73%	23%	3%	0%	30
Johnson Watch Co.	100%	0%	0%	0%	0%	10
Kapoor Watch Co.	100%	0%	0%	0%	0%	11
Helios	26%	31%	20%	22%	1%	112
Art of Time	100%	0%	0%	0%	0%	2

**Location Mix**: Vertical Specialists in premium and luxury watch retailing are primarily located in premium & luxury malls, and high streets. Ethos with the one of the largest store networks has significant presence across both premium and luxury malls. Ethos is present in the luxury mall Palladium in Mumbai, which also houses some key luxury watch EBOs. Also, it is present in The Chanakya, New Delhi among other Luxury Malls.

Exhibit 57: Location Mix for key Vertical Specialist MBOs

	Premium Malls	Luxury Malls	High Streets	Airport
Ethos	<b>///</b>	<b> </b>	✓	✓
Zimson	<b>///</b>	-	<b>///</b>	-
Johnson Watch Co	-	<b> </b>	<b>///</b>	-
Kapoor Watch Co	<b>///</b>	✓	<b>//</b>	-
Helvetica	✓	-	<b>//</b>	✓
Helios	<b>///</b>	✓	<b>///</b>	✓
Kamal Watch Co.	<b>///</b>	-	<b>///</b>	-
Illustrative Examples	Ambience Mall, Delhi; Inorbit Mall, Mumbai	Emporio, Delhi; Palladium, Mumbai	South Extension I, Delhi; Connaught Place, Delhi	Indira Gandhi International Airport, Delhi

Source: Technopak Analysis is Higher number of ticks refer to higher presence in a given format compared to others.

Exhibit 58: Partnerships for key Vertical Specialist MBOs

	Brand EBO Partnership	No. of EBOs	Cities
	Girard Perregaux	1	Delhi
	Hublot	1	Mumbai
	Jaeger-LeCoultre	1	Delhi
	Omega	3	Chennai, Jaipur, Mumbai
	Oris	1	Chennai
Ethos	Panerai	1	Delhi
	Rado	6	Ahmedabad, Chandigarh, Jaipur, Lucknow, Delhi, Mumbai
	Rolex	2	Bangalore, Delhi
	Seiko	1	Bangalore
	Tissot	1	Delhi
77'	Longines	2	Bangalore, Chennai
Zimson	Omega	1	Bangalore

	Brand EBO Partnership	No. of EBOs	Cities
	Rado	6	Coimbatore, Bangalore, Chennai
	Seiko	2	Chennai
	Tissot	3	Coimbatore, Bangalore, Chennai
	Longines	2	Delhi
W.1.C	Mont Blanc	1	Delhi
Johnson Watch Co	Omega	1	Delhi
	Rado	2	Delhi
Vancor Watah Ca	Longines	1	Delhi
Kapoor Watch Co	Rado	2	Delhi
	Longines	1	Chennai
	Omega	1	Chennai
Helvetica	Rado	2	Chennai, Delhi
	Rolex	1	Chennai
	Tissot	2	Chennai, Bangalore
	Longines	1	Hyderabad
	Omega	1	Hyderabad
Kamal Watch Co	Rado	3	Hyderabad
	Rolex	1	Hyderabad
	Tissot	3	Hyderabad, Bhubaneshwar

# **Product & Price Range:**

Exhibit 59: Product Range (number of SKUs) & Price Range of Luxury watches for key Luxury Brands

		Price		
Vertical Specialist	Bridge to Luxury	Luxury	High Luxury	Price Range (INR)
Ethos	1,214	1,434	657	Up to 3,41,18,000
Zimson	575	1099	-	Up to 7,82,100
Johnson Watch Co.	403	582	537	Up to 5,53,00,000
Kapoor Watch Co.	465	572	284	Up to 84,50,000
Helios	134	22	-	Up to 6,00,000

Source: Technopak Analysis, Retailer Website. Above data excludes Rolex SKUs for all Retailers due to price unavailability. Price range excluding watches which are sold out/ Price not mentioned on website.

Ethos has the highest number of Premium & Luxury brands available on its website (50), followed by and Zimson (28) and Johnson Watch Co. (26). Ethos also offers highest number of SKUs across all three luxury segments – Bridge to Luxury, Luxury and High Luxury segments.

Exhibit 60: Brand availability at Vertical Specialists

Vertical Specialist	Number of Premium & Luxury Watch Brands available
Ethos	50
Zimson	28
Kapoor Watch Co.	26

Vertical Specialist	Number of Premium & Luxury Watch Brands available
Helios	20
Johnson Watch Co.	16
Helvetica	14

(Brand references taken from respective websites of Vertical Specialists) Note- Only Premium & Luxury brands counted for each Retailer.

## Retailing Approach of Vertical Specialist MBOs

Vertical specialists house multiple watch brands, Indian as well as international, under one roof and are specialists in their vertical/ category. The target audience for a vertical specialist are consumers who appreciate a wide assortment of brands and products to choose from. First-time buyers also prefer to buy from Vertical Specialists as consumers can compare different brands and vertical specialists have the expertise, skills, and the technical knowledge to guide the customer better.

Exhibit 61: Retailing Approach of Key Vertical Specialists

Brand	Retailing Approach
Ethos Limited	With a Pan India presence, Ethos has made its presence across cities and regions through a network of stores and boutiques. Its 50 stores are spread across 17 cities. Ethos Summit exclusively houses bridge to luxury, Luxury & High Luxury Brands, while Ethos Stores house the premium & fashion range as well. Ethos has also opened Boutiques in partnership with prominent market leading brands like Rolex. Ethos has an increased focus on customer experience through consultation with watch experts, prompt customer service, loyalty points, guides & research on various watches and brands, service & repair through Ethos Watch Care. Ethos also actively retails through its website. Online purchase is digitally enabled for fashion and below range, while it is voice enabled for premium & luxury range. Club Echo is the loyalty program of Ethos with registered members, and annually 35% business comes from repeat buyers registered with the program.
Zimson	Zimson is a South India centric regional Luxury Watch Vertical Specialist with a focus on Mini- Metro cites. It has an active website for product and price discovery whereby customers can request a quote for purchase. They also offer memberships, and reward points on purchase and by interacting with their social media handles.
Johnson Watch Co.	Johnson Watch Co.is a regional Luxury watch Vertical Specialist with increased focus on Metro and tier-1 cites, primarily focusing on North India with stores in Delhi & Gurgaon. Johnson Watch Co. retails over 16 premium & luxury watch brands in India. It has its website with personalised customer experience, customer support, promotions, product guidance etc. Online purchase is voice enabled through customer service team.
Kapoor Watch Co.	Kapoor Watch Co. is a family-owned regional luxury watch Vertical Specialist with high focus on Metro and tier-1 cites in North India including Delhi, Gurgaon & Noida. It has active online retail enablement whereby customers can contact sales agent for sales queries, purchase and after sales service, while online purchase is voice enabled through customer service team.
Helios	Helios is a pan-India vertical specialist by Titan Company Limited mainly operating in fashion & premium segment, with limited bridge to luxury range. It has a network of 112 stores spread across 47 cities. It actively retails through its website which offers sale, product

Brand	Retailing Approach
	guidance, live chat support, option to pre-book store visits etc. Helios also provide omni- channel experience by providing customers the choice to 'order online and collect from store,' 'reserve online and try on in-store,' or 'get it shipped from nearest store.' Video shopping, online appointment booking, and endless aisle options are also available.

(Arranged in the order of highest to lowest SKUs on offer in luxury and bridge to luxury watch segment)

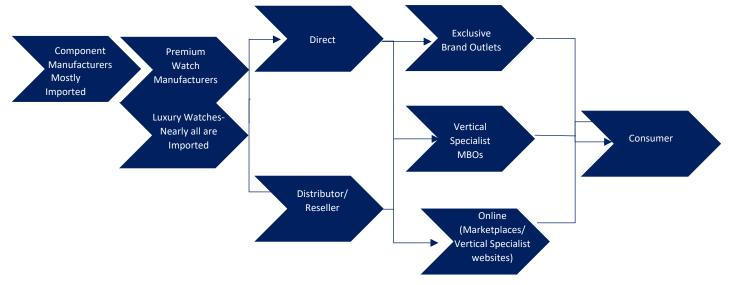
## **Value Chain for Premium & Luxury watches**

The value chain of the luxury watches market comprises various stages and services adding a specific value at their point of operation, which contributes to the competitive value of the service provided.

Luxury watch manufacturers either source parts directly from component manufacturers or manufacture it locally. The manufacturers can then use their direct channel to send their products directly to EBOs, MBOs & sell through online channels. Brands such as Rolex sell via official resellers and supply Luxury watches to EBOs, MBOs and Vertical Specialists. The customer, depending on his purchase pattern would choose the channel to buy Luxury watches. In India, majority luxury watches are imported, hence the finished product directly reaches the value chain through its manufacturers retailing the product through a network of retailers and distributors.

The Retailer margins on Premium watches ranges from 20 - 25%, while retailer margins on Bridge to Luxury segment ranges from 25 - 28%, and Luxury & above segments have a retailer margin of 20 - 35%.

Exhibit 62: Value Chain for Premium and Luxury watches in India



Source: Technopak Analysis

#### Key trends influencing retailing of luxury watches, and how Vertical Specialists can benefit from them:

## Growth of E-commerce Enablement

The Covid-19 pandemic brought significant changes in the retailing preferences of Indian consumers by increasing the acceptability of shopping through online medium. Brands also accepted this change and improved their online

infrastructure to ensure timely delivery of products. Emergence of logistic partners helped boost the penetration of ecommerce. This change is here to stay and is expected to grow, forming an additional channel for purchase. Brands in the Luxury watch segment have invested in their Partnerships with Retailers, Exclusive Brand Outlets, and have adopted an omnichannel approach where customers can use e-commerce as a source of product discovery.

Vertical Specialists though had activated e-commerce enablement as an additional channel for sales, placed an increased focus on its growth post Covid. Among Vertical Specialist, Ethos was one of the early adopters of e-commerce and this gave Ethos a head start during the Covid-19 phase. Ethos offers omni channel enablement that integrates offline and online, for product discovery, customer experience and sales. Ethos has an average 17 Mn. page visits per year out of which 12 Mn. are new visitors (among the highest globally comparing with other multi brand luxury watch retailers). It also has a large, dedicated team (70 people out of the total 500 employees) for online and digital commerce comprising content writers, online sales agents, digital marketing teams etc. Ethos & Helvetica offer live chat support to guide customers. Johnson Watch Co, Kapoor Watch Co, Zimson etc have also activated their online commerce initiatives and provide product & price discovery, offers, and guidance on watch purchase. It is expected that the ability to offer offline and online integration by Vertical Specialists MBOs will become a key value proposition that luxury watch brands will demand and expect from their Indian partnerships for future growth. Therefore, the market for the luxury watch retail in India is further expected to consolidate in favour Vertical Specialists MBOs or any other reseller types who will be able to offer it.

## Role of E-commerce Marketplaces

The advent of e-commerce gave rise to emergence of multiple marketplaces based on a digital first approach. This business model reduces several fixed and variable costs, and such marketplaces offer discounts on their products, thus benefitting the customers. E-Commerce marketplaces are also able to pass on the benefits of seasonal sales (Black Friday, Thanksgiving, etc) of international brands to Indian customers. Marketplaces need to ensure that they should have increased focus on consumer service and awareness of luxury brands, as well entering the right kinds of partnerships with trusted retailers to establish themselves in the Indian market. One of the major challenges online marketplaces faces is the prevalence of counterfeit watches in Indian Luxury Watch Market. Another issue with online market places is adjacency implying that the luxury watch brands are selective of the pages and online spaces where their products and brands are displayed in order to protect their brand equity. Luxury e-commerce centric marketplaces such as Ajio Luxe and Tata Cliq luxury have started to address these concerns and provide details of manufacturer, import information, supplier details, easy returns etc to boost consumer trust in the medium of purchase to address these concerns.

Vertical Specialist Ethos is the key supplier of luxury watches of various international brands to the luxury e-marketplace Ajio Luxe. Therefore, the growth of such luxury marketplace e-commerce options for luxury watches are in a way going to support both the luxury brands and their respective Vertical Specialists MBOs given their re-seller agreements and tie-ups with luxury watch brands. Further, the growth of e-commerce marketplaces for luxury segment will expand the market benefitting the overall market.

## Digital Adoption

With increased internet penetration and adoption of AI/ML in retailing, Luxury brands have started adopting these technologies to make their products available to the customers. By adopting technologies such as Virtual Reality, brands are trying to bridge the gap between offline and online retailing by giving the customers a virtual touch-and-feel experience to imagine products and enable conversion. E.g. Global watch marketplace Chrono24 offers Virtual Showroom on its app which enables customers to virtually try on the watch through augmented reality, giving customers an experience and enabling them to view and feel how the watch will look on wearing. Through such features, brands & retailers are providing a differentiated experience to customers.

Technology adoption has now emerged as a key retail proposition for luxury brands and they expect their retail partners to embark on it. Luxury watch retailers are expected to adopt AR/VR for a better customer experience both within the stores and online. Tools like chatbots have reduced the time required for customer support and resolving customer queries. These technological and digital adoption tools would pave way for unique customer experiences, and hence driving the luxury watch market in coming years.

- Pan India Vertical specialists like Ethos have an omnichannel presence, and have systems aligned to give consumers an omnichannel experience using technology, implying both offline and online access to products, sales and customer support. The offline penetration and online technology advancement also gives it an edge to succeed in the luxury category. Similarly, Helios also provides omni-channel experience by providing customers the choice to 'order online and collect from store,' 'reserve online and try on in-store,' or 'get it shipped from nearest store.' Helios also offers video shopping, online appointment booking and endless aisle options.
- Regional Vertical Specialists like Johnson Watch Co, Kapoor Watch Co, Zimson, Helvetica etc. have adopted
  digital commerce and digital marketing initiatives to reach consumers or for the consumer to reach them
  through both offline and online mediums.

## Product adjacencies in other retail categories

For category specialists in the luxury segment, growth through category extension is expected. Category extension can lead to category specialists such as Ethos and other retailers that have been in the business for a time to offer other luxury items in addition to sale of luxury watches. There is a potential for current vertical specialists to expand into adjacent luxury offerings like hard luxury in various product categories such as eyewear, jewelry, luggage, cosmetics, writing instruments.

Vertical Specialist MBOs of luxury watch brands have built and managed procurement relationships with global luxury brands and the same skill sets can be expanded to other luxury product categories. They have developed market connect to service the consumer segments of luxury products across India and are aware of their target audience and understand consumer insights that can be replicated for other product categories. They are well versed with the retail environment involving both online and offline and have addressed / managed issues like talent management, consumer service support, retail adjacency and processes that can be extended to luxury retail for other categories.

# Section 4: Omnichannel Sales in premium and luxury watch segment

# **Emergence of Omni-Channel Retail in India**

Indian retail has significantly evolved in last three decades, starting from inception of Modern Retail to Online marketplaces, to the emergence of Omni-Channel Retail, which has seen the blurring of lines between traditionally defined channels leading to emergence of an Omni-Channel Marketplace.

Exhibit 63: Evolution of Overall Retail leading to way for Omnichannel Retail

Particulars	Up to 2012	2012-2019	2019 & Beyond		
	• Brick led Retail with	• Growth of supermarket,	Growth of offline-online		
	prevalence of multiple	Cash & Carry	integration		
Format	formats like Multi	• Emergence of Ecommerce,	• Ecommerce integration		
Types	Brand Outlets (MBOs)	Vertical Specialists	with stores, shop & collect,		
	& Large Format Stores	• initiation of ecommerce	hyperlocals, dark stores		
	(LFS)	journey by brick retailers			

Particulars	Up to 2012	2012-2019	2019 & Beyond
	• Emergence of Exclusive Brand Outlets (EBOs)		Online enablement of Exclusive Brand Outlets (EBOs) & Multi Brand Outlets (MBOs)
Tech Intervention	Point Of Sale Integration, Loyalty programs, Retail process optimization     Use of standardized software's like SAP	Digital payment transactions, growth of social media	Video communication, social commerce, visualization, Artificial Intelligence (AI) /Augmented Reality (AR)
City Presence	Largely Metros, tier 1	Top 100 cities, growth of ecommerce	Retail story moving beyond top 100 cities
Customer Journey	Instore shopping	Browse based Ecommerce, discovery     Instore consumer discovery, home deliveries	<ul> <li>Convergence of offline and online</li> <li>Consumers able to browse &amp; shop both offline &amp; online</li> </ul>

#### Omnichannel Retail in Premium & Luxury Watches in India

Omnichannel Retail for Premium & Luxury Watches represents a collaborative and amalgamated purchase journey for a consumer, whereby purchase and the steps leading to a purchase are a mix of multiple channels. It is the convergence of Offline and Online models into a seamless interactive ecosystem and is a unified collaboration among all modules of retail, whether frontend or backend, with focus on the consumer. Key components which define Omnichannel retail are-

- **Seamless Channel Integration-** Shift in retailers' strategy from channel-centric to consumer-centric by diminishing lines between different channels through seamless integration, cross-channel execution and organizational realignment. The core purpose of Omni-Channel experience is to provide customers with seamless commerce across channels. This means customers can start a transaction from any channel and take it forward to completion from any other channel of interaction.
- Supply Chain & Inventory Management- Complete visibility across supply chain, along with a holistic, unified view of the path to purchase, delivery, returns etc. and an integrated IT systems for data mining. A single pool of inventory allows customers to check availability, find alternate locations of availability, place orders and pick up items from a location of their choice.
- Technology & Networks- Combined application strategy that enables seamless convergence of applications across multiple devices and environment, and efficient coexistence of various data services to interact at multiple levels to streamline operations, data access and data interpretation. Single definition of products for backend processes and a common Content Management System across channels. Retailers need to invest in technologies like QR codes, store kiosks and mobile apps to provide a consistent digital experience.
- Content & Personalised Engagement- Marketing and communication moving from a broadcasting-based
  publishing model to direct conversation model to be able to interact with the customer at every level of his
  purchase journey. Retailers implementing a common CRM system which provides a unified view of the

customers, irrespective of the channel of engagement and capture data effectively. And Loyalty programs applicable for transactions made across channels.

Premium & Luxury Watch consumers reach/discover a brand through multiple approaches, which consists of a mix of retailing & information channels, including offline and online broadly. These channels are often intertwined during a consumer's journey of brand discovery and purchase, making it imperative for brands and retailers to be present in those mediums to partner with the consumers in their Omnichannel journey.

A consumer can discover a premium & luxury watch through various means as given below. Irrespective of the channel for discovery of product, the consumers could reach the alternate channel through various mediums and make the final purchase through either channels/mix of channels.

Channel of Discovery 1- Online Medium – These could include Vertical Specialist websites; Brand websites; Premium & Luxury marketplaces; Social media channels operated by brands, vertical specialists, premium & luxury marketplaces, influencers using/promoting these brands etc.

- Consumers could start from a brand website and end up exploring a vertical specialist website/ luxury
  marketplace, or vice versa. They could see a particular model on Instagram handle of a Vertical specialist
  and end up watching videos/ photos of influencers on YouTube, Instagram, Facebook for the same or another
  model/ brand.
- Consumers could explore online, and further reach the Offline channel of Vertical specialists stores/ Brand
  EBOs and make a purchase there, or just to explore the brand through touch and feel. Their journey could go
  back to online if they finally make the purchase through website.
- For Premium & below category of watches, Vertical specialist websites are often Digitally enabled i.e. consumer can make the purchase directly via online channel and product would be delivered directly to customer's location. However, for higher end of premium and bridge to luxury, luxury, high luxury categories, consumers often must contact the vertical specialist team through given links of phone/WhatsApp/ call back forms to further pursue the purchase i.e. purchase is Voice-enabled. The team then guides the consumer on the further process- which is either to visit the nearest store to explore the watches physically, or some select retailers offer home visit by store personnel carrying few shortlisted models, and the consumer could finalise and make the final purchase at home. Another way offered is selection of watch online though the team's guidance and making the purchase though RTGS/NEFT/payment links/COD.

Hence a consumer starting his/her journey online could explore various channels and make the final purchase through a mix of channels, highlighting the real Omnichannel potential in this category.

**Channel of Discovery 2- Offline Medium** — These include physical stores of vertical specialists and brands. Consumers could explore the brands in stores and make a purchase, or they could reach the online medium post their offline visit, and explore further, and complete the final purchase post exploring various channels as explained above.

Channel of Discovery 3- ATL/BTL Mediums – These include means like TV Ads, Newspaper, Events, Out Of Home (OOH) etc. The consumer could discover the model/ brand though these mediums, and then go through the Omnichannel product exploration and purchase, as explained above.

All the above means of discovery further take the consumers on their Omnichannel journey interacting with the brand at different levels on different mediums.

## Omnichannel Size for Premium & Luxury Watches in India

The Omnichannel market in India for Premium & Luxury Watches came into existence over the recent years. Before this, there was separate existence of Offline and Online channels- i.e marketplaces for premium watches serving as

the online channel; and Vertical specialist MBOs, General MBOs and Brand EBOs serving as the offline channels for Premium & Luxury watches. With the launch of Vertical specialist websites for Ethos and other players, this market transformed to an Omnichannel shape. These websites merged both channels offering an Omnichannel experience to the consumers, with exploration and purchase often happening through a mix of both channels with voice and data enabled support and guidance to the consumers.

Omnichannel market for Premium & Luxury watches was valued at INR 720 Cr for FY 2020, which is almost 11% of the Premium & Luxury market size. This market is growing at a CAGR of 18%, and is expected to reach INR 1660 Cr by FY 2025, as the Vertical specialists place more importance to being consumer-centric, while assisting & engaging with consumers throughout the purchase journey.

Exhibit 64: Market size for Omnichannel Premium & Luxury Watch market- FY 2020 & FY 2025P (in INR Cr)





Source: Technopak Analysis

Ethos is the market leader in Luxury watch segment in India, and it also leads the Luxury Omnichannel market in India, with wide omnichannel presence and focus. In FY 2020, 36% of Ethos's revenue came from digitally enabled sales. Other key players who follow omnichannel retail are Kapoor Watch Co, Johnson Watch Co, Zimson, Kamal Watch, Helios etc.

## **Digital Presence of Vertical Specialists**

Digital integration of online and offline channels, and social media presence are important contributors to success of Omnichannel initiatives by players. Ethos is the only Indian Luxury watch retailer offering loyalty program for its customers. This is one of the key reasons that more than 35% of business of Ethos comes from repeat customers. Social media is an important marketing tool used by vertical specialists. Ethos has the highest reach on social media platforms such as Instagram and Twitter with 1,64,000 followers on Instagram. It is also ranked 8th in website ranking (in category – Jewellery and Luxury products) in India- which is highest among the Premium & Luxury Watch vertical specialists in India. Global luxury watch brands also engage through social media for marketing. Watches of Switzerland is one of the key brands offering Loyalty program for its customers and has the highest number of likes on its official Facebook page. Among other key brands, Hodinkee has the highest number of followers on Instagram and Twitter.

Exhibit 65: Comparison of Vertical Specialists on Digital Presence & Loyalty Program – Global and Indian

Retailiers	Global/ Indian Retailer	Loyalty Program	Number of Instagram Followers	Number of Likes on Facebook Page	Number of Twitter Followers	Website Ranking in India*
Hodinkee	Global	No	1,94,000	1,91,086	70,400	-
Ethos	Indian	Yes	1,64,000	1,57,655	4,935	8 <sup>th</sup>
Bucherer	Global	No	1,22,000	74,939	9,622	-
The Hourglass	Global	No	57,300	64,469	-	-
Watches of Switzerland	Global	Yes	53,200	1,95,555	5,620	-
Kapoor Watch Co	Indian	No	44,200	1,04,355	641	75 <sup>th</sup>
Helios	Indian	No	33,600	1,40,724	-	27 <sup>th</sup>
Johnson Watch Co	Indian	No	22,800	1,96,306	-	-
Zimson	Indian	No	9,400	21,802	337	-
Kamal Watch Co	Indian	No	8,000	35,610	-	-

Source: Technopak Analysis, Data as on 20-12.2021. Retailer put in order of Instagram followers- High to Low.

Note\*: includes all Jewellery and Luxury product websites

#### Global Omnichannel market for Premium & Luxury Watches

The digitally enabled market for Premium & Luxury watches is estimated to be 15-20% of the Overall Premium & Luxury watch market globally. Post Covid, luxury brands which were majorly offline, have also expanded their online operations. This market is expected to witness growth in the coming years as consumers and retailers alike adopt omnichannel approach to buying and selling respectively.

#### Key Players in Global Omnichannel Premium & Luxury Watch Retail:

**Bucherer-** It is one of the leading Luxury watch retailers globally, with Omnichannel presence. It has 35 Vertical Specialist MBOs across 6 European countries (UK, France, Switzerland, Germany, Austria, Denmark) and 1 recently opened in Manhattan, USA. Bucherer acquired the leading American watch retailer Tourneau in 2018, and is in the process of rebranding Tourneau stores as Bucherer across USA. It houses its 32 luxury brands including its own brand 'Carl F. Bucherer' and other key luxury brands like Rolex, Vacheron Constantin, Ulysse Nardin etc. The retailer also has significant presence in the luxury Certified Pre-Owned (CPO) market. Its website allows consumers to explore brands & models, reach the customer support team for details on shortlisted models or other queries, assistance in placing orders, live chat etc. It also provides options like 'booking store appointment', 'click & collect' for customers preferring to pick up the watch at the nearest store.

Watches of Switzerland- It has Omnichannel presence with more than 160 MBOs across UK and USA, with plans to expand further in EU. It prioritises Omnichannel mediums through its customer centric approaches, like building merchandising on customer-centric analytics, based on showroom profiling, productivity, trend analysis, season change etc. Its website offers live video calling/ live chat and voice assistance to customers. It uses targeted marketing like Promotional events, Direct mails etc to engage with its customers by using CRM tools, and through its print & online magazine Calibre. It also focusses on its social media presence across channels like Instagram, Youtube etc. Use of AI and Machine learning technologies has been adopted for better customer service and for SEO. In 2018,

Watches of Switzerland also entered the pre-owned Luxury watch business by partnering with Analog Shift, which they acquired in 2020.

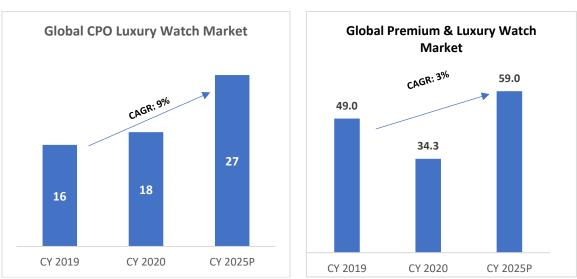
The Hourglass- With more than 45 luxury brands, and physical presence across regions of Singapore, Malaysia, Thailand, Hongkong, Japan, Vietnam, Australia, New Zealand, with 54 stores, The Hourglass is among the leading Luxury watch retailers with an Omnichannel approach. It focusses on customer experience through approaches like Consult a Specialist and Viewing Room. The latter gives detailed insights to consumers on history & legacy of various luxury watch brands, Curators chats etc. The website offers sale and sales assistance support to complete purchase through a mix of Omnichannel touchpoints.

# Section 5: Assessment for Certified Pre Owned Business for Luxury Watches in India

## **Global Certified Pre-Owned Luxury Watch Market**

The Global Certified Pre-Owned (CPO) Luxury Watch market was valued at USD 18 Bn. in CY 2020. It is expected to grow at a CAGR of 9% from CY 2019 to CY 2025, creating an opportunity for brands and retailers to take proactive steps to shape demand. It is expected that, by CY 2025, the Global CPO Watch market would reach a value of USD 27 Bn. The adoption of second-hand Luxury watch market is emerging as one the key reasons for the growth and acceptance of Luxury watches globally.

Exhibit 66: Size of Global Certified Pre-Owned Luxury Watch Market & Overall Global Premium & Luxury watch market (in USD Bn.)



Source: Technopak Analysis. Note- CPO market is a complimentary market, over and above the Global Market for Premium & Luxury Watches.

CAGR shown from CY 2019 to CY 2025 as CY 2020 was a Covid impacted year. Moreover, global premium & luxury watch market was severely impacted by Covid in CY 2020, while global CPO luxury market saw a growth in CY 2020.

The Global CPO market, which is a complimentary market, over and above the Overall global market for Premium & Luxury watches, was almost 33% the size of the Overall Premium and Luxury watch market globally in CY 2020, and its size is expected to be 46% of the Overall Market in CY 2025.

## Key players in Global Certified Pre-Owned market

**WatchBox:** WatchBox is one of the world's leading platforms for the buying, selling & trading of Pre-Owned luxury watches. Their Pre-Owned watches are evaluated and brought to manufacturer operating standards before setting up for sale. With quality inspections of each watch, they provide Authenticity guarantee to customers. They have their exclusive showrooms in UAE, Switzerland, Singapore, Hong Kong and USA, and are planning to expand their

presence in USA by opening stores in New York City and Miami.

**The RealReal:** The RealReal is one of the world's largest online marketplaces for CPO luxury watches. It offers a wide selection of authenticated, primarily pre-owned luxury goods on the online marketplace, with a collection of prominent brands like as Cartier, Rolex, Patek Phillippe, Omega etc. The marketplace has over 24 million customers listed with them. Apart from an online marketplace, they also have 18 retail outlets in key cities in the United States.

**Watchfinder**: It deals exclusively with Preowned watches. It offers services like Buying, Selling and Exchange on pre-owned watches. It also offers Free home watch pickup and additional 24 months warranty apart from remaining manufacturer warranty of watches. Lists luxury brands like Rolex, Breitling, IWC, Tudor etc.

Chronext: Founded in 2013, Chronext aims to create a premier digital platform by combining the ease of digital and the quality of service of a physical store. Chronext claims to have served over 120,000 customers and have a ~30% repeat purchase within 36 months. By having an international presence, they have shipped to 62 countries in 2020. Chronext offers a seamless customer experience at scale across multiple devices as well as through 11 exclusive lounges present globally. Guaranteed authenticity, Wide selection of over 7,000 watches, Personal assistance, Personal collection and Free worldwide shipping with a 14-day return policy are some of the key propositions of Chronext.

## Certified Pre-Owned Luxury Watch Market in India

The overall luxury Preowned market was valued at approximately INR 40-50 Cr in FY 2020, which was largely dominated by the unorganised sector contributing almost 80% of the market. The organised sector offering Certification on Pre-owned luxury watches i.e the CPO Luxury Watch market is at a nascent stage in India and was valued at approximately INR 10-15 Cr in FY 2020. In comparison, the overall premium & luxury watch market in India was valued at INR 6610 Cr in FY 2020, making the Indian CPO market, which is a complimentary market, over and above the Overall Indian market for Premium & Luxury watches, to be around 0.2% of the Overall Premium & Luxury watch market. In comparison, the global CPO luxury market was approximately 33% of its Overall premium & luxury watch market in CY 2019. Hence, the CPO share in India is currently miniscule, and dominated by CPO Business of Ethos. This market, however, presents an opportunity to grow significantly from the current base, in line with global trends.

Exhibit 67: Size of CPO Luxury watch market in India and Overall Premium & Luxury watch market in India (in INR Cr)





Source: Technopak Analysis

Digital enablement, Omnichannel trade, trends favoring sustainability and entry of vertical specialists in this segment will be the key growth drivers of CPO market. Ethos, being a pan-India player in Luxury watch segment, with experience & trust associated with its brand, is expected to drive the CPO market in India with its CPO business.

#### Key success factors needed for business growth of CPO in India

**Digital innovation**: Rise in Ecommerce and marketplaces for various luxury products & increased acceptance of online transactions will pave way for growth of the CPO watch market in India. Consumers are trying out digital technology to buy and sell goods on trustworthy online channels, and this has increased the consumers acceptance of CPO products. With advancements in technology, marketplaces can now have a visual check of the product a seller is trying to sell without the need for physical presence. Buyers can also use websites of key players for price discovery and product ranges. Inclusion of AI enabled chatbot has also allowed personalized assistance for buyers. With further inclusion of digital technology, the trading in luxury watches is expected to increase in years to come.

**Trend towards Sustainability:** Preowned business supports sustainability. With rising activism and appreciation for sustainable existence, recycling and upcycling are becoming important trends across retailing. Consumers across age groups, driven by Gen X & millennials now appreciate preowned, recycle & reuse as key trends to support the circular economy. This is leading to increase in CPO business across categories, including Luxury watches. Preowned watches are gaining traction in global & Indian economy and are expected to drive luxury watch industry overall.

**Availability of well-known brands at affordable prices:** Consumers in the aspiration class are now able to get previously unaffordable brands of their aspiration at a price that could be 30% or more lower than the price of a similar new watch. The fact that this is offered by the organised CPO players with warranties and quality certification makes it a dependable and risk-free purchase, making many consumers opt for this option.

**Luxury watches are emerging as a Collectible**: Luxury watches are emerging as a collectible class of goods, similar to art, stamps, coins etc. Collectors are often not able to get new watches owing to limited production compared to higher demand. Same could be true for limited edition watches too. Such consumers turn to the CPO market to buy the preowned versions of the required watch, often even paying higher price than the original price to be able to get the watch for their collection.

Exhibit 68: Luxury CPO Players in various Categories

Brand	Category	Investor Funding				
Poshmark	Fashion, Accessories and	Total funding of USD 153 Mn in 7 Funding rounds				
	Apparels	including investors such as Menlo Ventures,				
		Temasek Holdings, etc.				
Cars24	Automobiles	Total Funding of USD 1.3 Bn in 11 Funding rounds				
		from key investors such as Alibaba Group Tencent,				
		Softbank Vison Fund, Exor Seeds, etc.				
Watchbox	Watches	Raised USD 165 Mn. In November 2021 from				
		investors such as The Radcliff companies, Spurce				
		House partnership, CMIA Capital partners, etc.				
Chrono24	Watches	Chrono24 has raised a total of ~USD 205 Mn. In 6				
		funding rounds from investors such as General				
		Atlantic, Sprints Capitals & Insight Partners.				
Watchfinder.co	Watches	Raised USD 10 Mn. In one funding round from its				

Brand	Category	Investor Funding
		lead investor Piton Capital.

Entry of Vertical Specialists in CPO Watches: With an increasing demand of luxury products, Vertical Specialists MBOS in watches have started focusing on CPO luxury market as an additional segment. Lower prices compared to new luxury watches, price depreciation of a watch, and obtaining vintage timepieces, along with sustainable luxury focus are some of the reasons for which consumers buy pre-owned watches. Vertical specialists which have already created a trustworthy place in the luxury watch market, are in a better position of using these consumer trends to their advantage, and at the same time provide consumers with the comfort and trust factor that is much needed while purchasing a second-hand luxury watch. With decades of experience and an active customer base trusting luxury brands and vertical specialists, the market and availability of CPO Watches in India is expected to increase in the next 5 years. For e.g., Ethos, India's largest retailer in Luxury Watches has entered the Pre-Owned Luxury watch market by launching its CPO business -- a marketplace for buying and selling of Pre-Owned Luxury watches in India. By capitalizing on its existing business experience in Luxury watches, CPO business arm of Ethos - has paved way for the growth of CPO luxury watch market in India. Vertical specialists also provide a Certificate of Authenticity for their pre-owned watches which induces a sense of trust among the customer and help reducing the sale of counterfeit products. Some Vertical specialists also refurbish and offer warranty their pre-owned watches using original/OEM manufactured spare parts. They also offer expert watch consultancy to provide a fair resale value for luxury watches.

## Pre-Owned Watches Supporting the Growth of Overall Luxury Watches

Preowned watches support the growth of overall market for luxury watches as below:

- Provides an Entry point for the aspirational consumer segment: While, luxury Watches are primarily owned by UHNI, HNI and Sec A++ consumers, they are an aspirational product class for many. Pre-owned market for luxury watches (and its growth) expands the total addressable opportunity to cater to the aspirational consumer segment. Pre-owned market acts both as a destination for the first-time purchase of luxury watches by the aspirational segment and as an induction of the aspiration segment into the luxury watch segment. Though pre-owned watches are available on multiple C2C (consumer-to-consumer) marketplaces such as Olx and eBay and other informal routes, the inability of such platform to underwrite risks association with spurious trade, fair value and quality of merchandise makes them vulnerable. Authentic marketplaces that are backed or promoted by vertical specialists' luxury watch retailers (defined as organized pre-owned market for premium and luxury watches) addresses this need gap, builds trust and wider acceptance among the aspirational segment.
- Enables discovery of fair value: Organized pre-owned watch retail enables the discovery of fair value of the watches and that creates a strong support in favor of the formalization of the trade. It dissuades informal and grey market trade and creates awareness among consumers about price points in a transparent manner.
- Develop the market for collectibles: Luxury watches are both bought for instant gratification and for their
  collectible / vintage value. The growth of organized pre-owned market for luxury watches helps to unlock
  the collectible market thereby increasing both the vibrancy of the market and the addressable market
  opportunity. Organized pre-owned market builds confidence among consumers to trade their collectibles for
  other collectibles. It creates incentive for the consumers to un-lock their dormant watch collections for churn
  and upgrades.

## **CPO:** Emerging as an Asset Class

Watches were traditionally seen as status symbols and have always been an essential part of the luxury goods segment as they communicate class and taste. The value of Luxury Watches is expected to depreciate as soon as the customer leaves the store. However, the value of some watches appreciates over time due to factors such as limited availability, limited edition option, rarity, increase in demand due to demand from collectors, etc.

Organized Certified Pre-Owned watches provides a channel of sale of such Vintage and Collectible watches. This proves to be a suitable environment for trade of Luxury and High-Luxury watches and can be thus considered to be an investment. Vintage Watches are also considered as an emotional investment and are often kept as a family heirloom, passing down from one generation to other.

## Section 6: Market Structure of select other Luxury Products

## Market Size of Luxury Goods (Writing instruments, Beauty, Apparel & Footwear etc.)

Covid 19 had a major impact on the overall Luxury Goods Market in India. All the luxury goods categories witnessed decline during FY21 owing to the impact of Covid-19. However, in the following 4-year period all the categories are expected to grow.

Luxury writing instruments was valued at ~INR 396 crores in FY 2021 and is expected to reach ~INR 549 crores by FY 2025, growing at a CAGR of 8.4%. Luxury beauty market was valued at ~INR 1,946 crores in FY2021 and is expected to reach ~INR 2,647 crores by FY 2025, growing at a CAGR of 2.4%. Luxury luggage & bags market witnessed decline and was estimated at ~INR 108 crores in FY 2021 and is expected to grow to ~INR 223 crores by FY 2025, growing at a CAGR of 19.6%.

Luxury apparel & footwear market was estimated at ~INR 3,735 crores in FY 2021 and is expected to reach ~INR 5,080 by FY 2025, growing at a CAGR of 7.9%.

Exhibit 73: Market Size of (Writing instruments, Cosmetics, Footwear & Apparel, etc.) (In INR Crores)

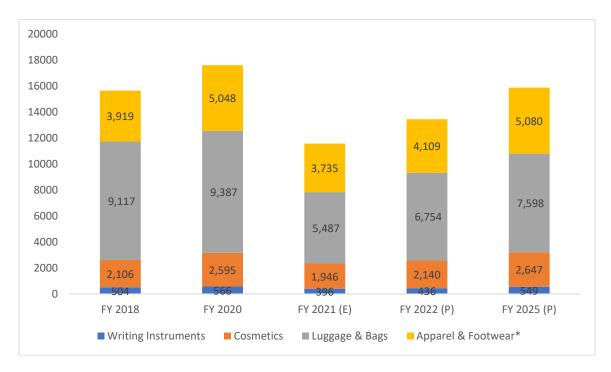
	Luxury Goods	FY 2018	FY 2020	FY 2021	FY 2022 (E)	FY 2025 (P)	CAGR -
							FY21-25
Hond	Writing Instruments	504	566	396	436	549	8.4%
Hard Luxury	Cosmetics	2,106	2,595	1,946	2,140	2,647	2.4%
	Luggage & Bags	9,117	9,387	5,487	6,754	7,598	8.5%
Soft Luxury	Apparel & Footwear*	3,919	5,048	3,735	4,109	5,080	7.9%

<sup>\*</sup> Includes bridge to luxury, luxury

Categories like Writing Instruments, Beauty and Luggage & Bags in the hard luxury market and apparel and footwear in the soft luxury market form an immediate adjacency for luxury watch segment. Therefore, these categories become a natural extension opportunity for luxury watch vertical specialists.

<sup>\*\*</sup>Include designer wear brands, couture brands and international brands in the luxury and high luxury segment

Exhibit 74: Market size of key categories in Hard and Soft Luxury (in INR Cr.)



Leading Global Brands in Hard Luxury categories

Exhibit 75: Leading Global Brands in Hard & Soft Luxury

International Brands		Hard Lı	Soft Luxury			
Dianus	Writing Instruments	Luggage / Bags	Cosmetics	Watches	Apparel	Footwear
Montblanc	✓	✓	-	✓	✓	✓
Louis Vuitton	✓	✓	-	✓	✓	✓
Tumi	-	✓	-	-	-	-
Armani	-	✓	-	✓	✓	✓
Hugo Boss	-	✓	✓	✓	✓	✓
Dior	✓	✓	✓	✓	✓	✓
Gucci	✓	✓	✓	✓	✓	✓
Rimowa	-	✓	-	-	-	-
Rado	-	-	-	✓	-	-

Sources: Leading brands defined as per Brand directory (brandirectory)

Exhibit 76: Key Global Brands in Hard & Soft Luxury Present in India

Brand Name		Segments present					Offline Retail	
Tume	Writing Instruments	Luggage / Bags	Cosmetics	Apparel & & Footwear	Online website of Vertical Specialist	Luxury market Places	MBOs	EBO's
Montblanc	✓	<b>√</b>	-	-	✓	<b>√</b>	✓	<b>√</b>
Louis Vuitton	✓	✓	-	✓	✓	-	✓	✓
Tumi	-	✓	-	-	✓	✓	<b>√</b>	<b>√</b>
Armani Exchange	-	✓	-	✓	✓	✓	✓	✓
Hugo Boss	-	<b>√</b>	<b>√</b>	<b>√</b>	<b>√</b>	<b>√</b>	<b>√</b>	<b>√</b>
Canali	-	<b>√</b>	✓	<b>√</b>	✓	<b>√</b>	<b>√</b>	<b>√</b>
Dior	<b>√</b>	<b>√</b>	✓	<b>√</b>	✓	<b>√</b>	<b>√</b>	<b>√</b>
Gucci	<b>√</b>	<b>√</b>	✓	<b>√</b>	✓	-	<b>√</b>	<b>√</b>
Lapis bard	<b>√</b>	<b>√</b>	-	-	✓	<b>√</b>	-	-
Rimowa	-	<b>√</b>	-	-	<b>√</b>	-	-	-

Sources: Secondary research, Brand reference or listing of brands from the luxury market places like Ajio Luxe, Tatacliq Lux, etc. Luggage - Luggage / Bags & Backpacks / Wallets, Accessories, etc.

# **Key Partnerships in Luxury Segment in India**

Hard luxury brands which like Tumi, Hugo Boss, Louis Vuitton, Canali, etc. are present in India in partnership with Genesis Reliance Brands.

Brands in luxury luggage and travel accessories segment like Piquadro and Bric's have partnered with Helvetica group for Pan-India distribution through the retail stores of Helvetica located at domestic & international airports and in luxury & premium malls.

German luxury luggage brand Rimowa which is under the brand portfolio of LVMH (since 2017) has signed up a franchise contract with Ethos limited, for opening of the first store in Mumbai.

Like watches, luxury writing instrument category has seen the growth of vertical specialist MBOs like William Penn company which is the authorized retailer of a number of writing instruments brands which is present in both online & offline channels with 40+ luxury brands. WPC acquired the UK brand 'Lapis Bard and launched their range of leather bags & writing instruments in the Indian market. Luxury writing instrument brand Sheaffer's & Caran d'Ache also have an exclusive tied-up with William Penn to be their exclusive distributor in India.

## International Luxury branded Jewellery as a Potential adjacent category

International luxury branded jewellery has the potential to emerge as a key adjacent growth category for Watch retailers, along with other hard luxury categories. Indian jewellery market has seen the domination of unorganized sector and few organized players like Tata Group (Tanishq), Reliance Group (Reliance Jewels) etc.

International branded luxury jewellery has an untapped market potential in India which brands and retailers are now realizing and looking to tap into. International Luxury jewellery brand Tiffany & Co entered the Indian market in January 2020, along with a partnership with Reliance group, by launching its flagship store in New Delhi's luxury mall The Chanakya. It later expanded its operations through its own brand website for e-commerce in October 2021. Cartier also retails its jewellery through its exclusive stores along with other categories like Watches, Eyewear, Leather goods, Fragrances etc. Same holds true for other luxury jewellery brands like Hermes, Chopard, BVLGARI etc.

Pre-owned Luxury jewellery also sells through certified pre-owned retailers like Luxeopolis and The Luxury Closet which hold brands like Dior, Chopard, Chaumet, Fendi etc.

Rise in demand for diamond and platinum jewellery will also drive this market, along with other factors like rising discretionary spending and demand for luxury products.

Currently, this market holds a potential for Vertical specialists dealing in Watches as a primary category.

E.g. The Watches of Switzerland group is global retailer of luxury watches with partnership with brands like Rolex, Patek, Philippe, Audemars Piguet, Cartier, Omega, Tag Heuer, Breitling and Tudor. The group has a leading market position in UK market and has established its presence in USA too. It has 148 stores as of May 2021 with an annual revenue of USD 1221 million out of which 67% came from the UK market and the rest came from US market.

The brand, primarily positioned as a Luxury watch retailer, is now a key player in the adjacent category of Luxury Jewellery. As of FY 2021, 87% of its revenue came from Luxury watches, ~7% from Luxury Jewellery, and ~6% from 'Others' including Fashion and classic watches and jewellery, sale of gifts, servicing, repairs and insurance. The group has partnered with Luxury Jewellery brands like Messika, Gucci, Bylgari, Mikimoto, Chopard, Roberto Coin, FOPE etc. and has established itself as the largest jewellery retail firm in the UK.

# Key factors that have enabled or inhibited growth of Hard Luxury goods in India

#### Key Enablers

- **Digital Transformation** Post Covid Hard Luxury Goods players have amplified their digital adoption journey more rapidly than they were doing so in the past. Covid disruption prompted these players to take note of limitations of consumers' visit to retail store both for social distancing norms and for suspended operating hours for offline retail. In this context, players have accelerated adoption of multiple technologies including Augmented Reality (AR) / Virtual Reality (VR), Artificial Intelligence (AI), data analytics, tools like 360-degree experience, virtual try-ons, and other such digital tools in India. This enablement allowed luxury retail to reach closer to consumers through digital mediums while mitigating challenges posed by Covid induced restrictions. Going forward such digital adoptions are expected to create a new normal with consumer expectations getting calibrated towards such enablement and players harnessing gains through them.
- Growth of E-commerce The store-based retailing continues to dominate the hard luxury goods market in India. However, e-commerce gained share in the retail market post pandemic as more luxury brands offered their product range online and with growing penetration of internet, the online retail of luxury personal goods almost doubled during the pandemic as the customers were reluctant to visit the offline stores due to safety reasons. More and more luxury brands focused on the e-commerce retail channel as this has also been an important step to reach the customers located in Tier-1, 2 & 3 in which there has been limited access to luxury brands through store-based retailing.

This online channel has not only supported the luxury brands but also the customers now have access to all the products under one umbrella. Brands like Swarovski invested in their website to enter the online space, while concurrently entering into an agreement with online platforms like TataCliq Luxury and Myntra. William Penn followed a similar approach to reach their customers through the online medium.

#### > Inhibitors

- Real Estate The luxury segment in India continues to experience a high growth rate. However, cost, and limited availability of premium real estate has always remained a challenge for many luxury brands. To overcome this luxury brands have invested in exclusive stores in luxury malls or hotels under the partnership or joint venture with a local partner. Covid-19 also impacted the real estate sector leaving the luxury brands under the heavy financial burden and many brands had to close their physical stores.
- Covid-19 The sales of luxury goods witnessed steep contraction during the pandemic worldwide, with governments imposing nation-wide lockdown. Post-Covid many consumers were reluctant to return to the store and economic impact led the customers to postpone purchases. Also, events like Weddings that are a big driver for purchase of aspirational merchandise remained suspended, adversely impacting sales of luxury goods like footwear, apparel, watches, jewellery, and other goods.

## Key retailing models in India

## • Multi Brand Outlets (MBOs)/Vertical Specialist

Multi brand outlets are one of the most prevalent retail formats in the Indian luxury industry. An MBO houses multiple luxury brands, Indian as well as international, under one roof. The target audience for an MBO are consumers who appreciate a wide assortment of brands and products to choose from. First-time buyers also prefer to buy from multi brand stores as they can compare different brands.

While the MBOs/Vertical specialists in luxury industry in India were largely started as family owned and operated business, they have also moved to being a professional set up. Family owned and operated business have largely been regional barring a few exceptions. Having been in the business for many years they have established a firm goodwill and enjoy a loyal set of customers. One of the USPs of such MBOs is personalized selling. The owner or a family member is directly involved in most of the transactions and often offer discounts to the customers. Examples of some of these MBOs are Johnson Watch Company (Delhi), Kapoor Watch Company (Delhi) and Kamal Watch Company (Hyderabad), Iconic India (Jaipur) etc.

Many corporates have also started their own chain of multi-brand outlets. The stores are either owned & operated by the company or are franchised. Few examples of MBOs in India are The Collective, Sephora & Stride (Arvind Fashion), White Crow (Reliance Brand), World of Titan, The Time Factory, Just in Vogue, Bezel, Zimsons, Ethos Ltd., Helios, Helvetica, etc.

#### • Exclusive Brand Outlets (EBOs)

Exclusive or mono brand outlets are retail stores that house the entire product range or all sub-brands of a single brand. The target audience for EBOs is the astute buyer who is well travelled, aware and conscious about the brand he wears. Few examples of EBOs in the Indian luxury industry are Armani, Swarovski, Michal Kors, Louis Vuitton, Parcos, Montblanc, Hugo Boss, etc. These outlets are situated at high streets or in premium and luxury malls.

For single brand retail – 100% foreign direct investment (FDI) is allowed. However, if the foreign investment exceeds 51%, then sourcing 30% of the value of goods procured is mandatory from India.

## • Luxury E-commerce & Online Market Places

Online Marketplaces like Tata Cliq Luxury, Ajio Luxe, Nykaa Fashion Luxe, etc. have become one of the key online retail channels for luxury goods, offering a range of brands to the discerning customers. Selling online gives an advantage to widen the reach of a brand and gives economic benefits of not having a store on high street or in a luxury mall. E-commerce retailers are adopting an approach to connect authorized boutiques across the globe with Indian consumers. The consumers are secure about the authenticity of the products of brands like Burberry, Fendi, Coach, Michael Kors, etc. Multiple vertical specialist such as via Helvetica, William Penn, Ethos, etc. also list their products of brands like MontBlanc, Bric's, Piquadro, etc on online marketplaces such as Tatacliq Luxury.

## • Large Format stores

Globally, Large format stores such as department stores are a key channel for luxury goods brands. These format aggregate demand and create right retail experience that otherwise becomes expensive for in individual brand to create through exclusive brand outlets, particularly in markets like India where demand for luxury goods remain dispersed. Large Format Stores (LFS) are generally considered as category agnostics and offer multiple product categories under the same roof. There are very few such formats (White Crow, The Collective) in India but wherever they exist, their offering of such a luxury range / product mix become a key proposition.

#### Road Ahead

Luxury retail in India is relatively smaller compared to global averages (in terms of its share in the overall sales etc.). For instance, India's luxury watch market is 24% of the overall watch market for FY 2020. In comparison, Singapore's luxury watch market is almost 47% of its overall watch market, and global luxury watch market is 59% of the overall global watch market. India's luxury watch market is expected to be 27% of the overall market by FY 2025. India's overall luxury watch market for all categories will remain a niche segment compared to the overall market structure. However, within this niche space, luxury market segment offers high growth opportunities for many product categories for different consumer segments. Consumer segments like hobbyists or those who buy Indian Jewellery may seek similar propositions in categories like Watches and Writing Instruments. Professionals and travellers with disposable income may seek affinity with luggage & travel gear. Enabled by the possibility for an Omni Channel route to market, such demand pockets that currently are latent and / or remain dispersed show potential to get unlocked going forward.

Going forward, luxury brands will continue with mono brand boutique route, which will help them in improving the entire retailing experience and getting first-hand feedback from the Indian consumer and market as they offer multiple varieties and SKUs available of the same brand, targeting the brand conscious consumer segment. Concurrently, Vertical brand MBOs and aggregators who can offer ability to retail luxury will grow as principal route to market for luxury retail in India as these MBOs offer multiple brand options but have limited SKUs in each brands.

## Impact of Taxes, Real estate, and other Operational Challenges

# Tax Impact

According to the current government policies, providing a tax identification number is now mandatory for transactions above INR 2,00,000 (approximately USD 3,800). Also, the government's move to reduce cash transactions for high-value purchases has had an impact on luxury-brand sales, as customers find it intrusive to have to divulge transaction details to the government.

However, brands have welcomed this move as it will reduce cash transactions and curb black money.

The Goods and Service Tax GST introduction brought in greater transparency in the premium and luxury watch market by enforcing tax compliance. It favours organized players that can manage prescribed processes.

The high import duty on luxury imports in India is in sharp contrast to the rates in other Asian countries. Many brands argue that India is losing business as a result.

Exhibit 77: Duty on Luxury categories

Segment/Category	Total Duty		
Watches	40.8%		
Jewellery	18.45%		
Beauty	29.8%		
Luggage & Bags	40.8%		
Writing Instruments	23.2%		
Footwear	29.8%		
Apparel	15.5%		

Note: Total Duty includes (Basic custom duty, Integrated goods & services tax, Compensation cess, Specific duty, Preferential duty)

## Real-estate

The lack of quality of retail space has proven to be a key challenge for the growth of luxury market in India. Earlier, luxury retail was limited to few airports shopping centres or five-star hotels. The limited availability of upscale malls and high streets has also been the reason for cautious approach of luxury brands. Few luxury malls opened but have been limited to top few cities. Not all of these can provide the ambience which luxury brands consider essential to maintaining brand quality. When planning to open stores in Tier 2 and Tier 3 cities, hard luxury brands prefer small and medium-sized retail outlets over malls, favouring the quality of the space over the volume. However, these small and medium-sized retail outlets lack the ability to stand out in mass market places in the Tier 2 and 3 cities.

## Regulations

Indian law allows 51% foreign direct investment (FDI) in multi-brand retail and 100% in mono-brand retail. This means that luxury brands can be directly owned, controlled, and operated in India. However, to protect local industry, a further clause has been added which makes it mandatory that where FDI is above 51%, at least 30% of the value of products sold must be sourced from Indian small industries, village and cottage industries, artisans, and craftsmen. This is onerous for luxury brands, as it may require them not merely to change their business model, but to alter their brand.

The FDI Policy permits FDI without any governmental approvals in entities engaged in the marketplace model of e-commerce where the e-commerce entity simply acts as an information technology platform that connects buyers and sellers. However, FDI is not permitted in inventory-based model where the inventory of goods sold on the portal is owned or controlled by the e-commerce entity. Additionally, the policy places certain restrictions, among others, on market place model such as an entity having equity participation by an e-commerce marketplace entity, or its group

companies will not be permitted to sell its products on the information technology platform run by such marketplace entity and e-commerce marketplace entity will not mandate any seller to sell any product exclusively on its platform only.

## Counterfeiting / Fake luxury goods

The market for fake and counterfeit luxury goods in India across multiple categories was approximately INR 60 billion in 2018 and is one of the major challenges for luxury brands. Brand owners worry that a high number of fakes of a specific brand debases the brand (reducing their selling power) and diverts sales from the genuine market. They often struggle to act against the counterfeit given the complexity and the anonymity of the spurious trade.

Increasing internet access and smartphone penetration have further exacerbated the challenge of counterfeit products. Such online counterfeits are more visible and available than through physical sale. Further, online counterfeiters use collaterals of genuine products to entice consumers into making a purchase.

The government's current investment policy – which permits FDI in the business-to-business e-commerce sector, but not the business-to-consumer (B2C) sector is also encouraging counterfeit trade. Thus, most e-tailers including Amazon, Flipkart, Snapdeal use a marketplace business model, with suppliers storing goods on the e-tailer's behalf, then delivering them once orders have been placed, so as not to fall under the B2C model.

This model depends on e-tailers expanding their supplier base to provide goods at competitive prices. However, supplier due diligence is often more voluntary than compulsory, implying that counterfeit and infringing goods become easily available. Thus, luxury brand owners increasingly allocate budget and resources to run extensive takedown notice programmes and take-to-court actions against such operators.

#### **Key Global Trends**

Covid-19 changed how we live and work in ways we hardly imagined at the beginning of 2020. The global crisis has forced millions of individuals to develop new ways of working, learning, and shopping. The pandemic has changed and strengthened consumer's behaviour creating new priorities for all luxury brands. Luxury brands are often the first one to take the hit, but they are also the most resilient industry. The industry has shown signs of recovery and like every year new trends are being witnessed.

- 1. Pandemic Support Increased in initiative to support local government and communities many large luxury brands quickly stood to address urgent public health needs and requirements. Some of the brands (like Richemont Group and Ralph Lauren) provided financial support to hospitals and not-for-profit associations. Others (like Bylgari, Armani Group and LVMH) transformed their production sites to help produce hand sanitisers, hospital gowns or face masks. But beyond these immediate reactive initiatives, luxury brands have further adapted their answer to their customers most critical needs by revamping their product mix and service delivery in arrangement with the new normal.
- 2. **Rise of Casual & Comfort wear in Soft Luxury** The luxury linens and home brand Parachute launched a limited-edition loungewear collection in September 2020. Danish fashion brand GANNI launched a collection of off-duty pieces and leisurewear made of recycled materials in October 2020. Beauty skincare brand Tata Harper has turned some of their best luxury spa facials into try-it-sized kits to experience at home. Burberry has also added a dedicated home comforts section for gifting.
- 3. **Direct to consumer enablement & growth** The digital-native D2Cs brands will continue to actively launch more casual options and everyday luxuries but also adjust their marketing in line with changing

consumer behaviour to suit the new lifestyle and homebody mindset better. The rise of loungewear and the casualisation of luxury fashion were already in trend pre-Covid. However, Covid-19 has triggered the demand for comfort wear to grow significantly. Some of the examples of D2C brands being M.Gemi (Italy), Anine Bing and Away Travel.

- 4. **Technology adoption to enhance consumer experience** Virtual Try-on/Home Try-on Brands like Lancôme, MAC, Chanel, and bare Minerals are now offering virtual try-on feature on their ecommerce site. D2C luxury brands are also proving to be very active when it comes to providing more convenience and facilitating their adoption by new consumers. Luxury footwear brand KOIO launched a home try-on option prominently displayed on their website in response to their store closures during the pandemic. They give customers 30 days to decide to keep their sneakers or return them at no additional cost.
- 5. **Millennials and Gen Z** As millennials and Gen Z become the largest segment of luxury buyers, it is necessary for luxury brands to understand how to modify and understand the needs of these young consumers. Millennials and Gen Z are digital natives, and they continuously engage with online content and are expecting highly sophisticated digital experiences. For luxury brands to remain in sync with younger global luxury consumers, they will need to adapt their approach to speaking their language and deliver digital experiences that are superior to what's already available. Brands like Louis Vuitton, Supreme, Chanel, etc. are combining luxury and streetwear with youth-inspired designers, like Rihanna and her new Fenty Maison with Louis Vuitton and Late Virgil Abloh, men's wear design director for Louis Vuitton.

Implication of global trends on Indian market are that there is rise of the first-time online buyers for luxury products (given the physical retailing remained suspended due to pandemic). The online luxury goods market nearly doubled globally and a share of which also came from Indian market.

# Category Agonistic Aggregators as preferred go to market options for Hard & Soft luxury brands

Retail industry in India has seen a lot of changes in the past decade. Customers previously had access to brick & mortar stores which were run by independent traders. But malls like Palladium, DLF Promenade have democratized the consumption by mixing stores across price points. Hard luxury brands have recognised India for both its opportunities and challenges. The realisation of most global brands is about necessity to operate in India through a credible retail partner who can undertake and provide the trust and support in the brands on route to market in brick form, undertake online, provide customer support, curation and adjacency. Given the scale of the opportunity it doesn't narrate individual brands to pursue or operate separately. Therefore, the aggregation becomes a compelling proposition of growth for the brands. Consequently, the aggregator model for luxury is expected to increase going forward. This aggregation will be in the form of category agnostic retailers who will use online & offline channel for growth. Reliance Brands looking at Ajio Luxe as an online route and White Crow as an offline route or Tata Cliq which is currently focused on Tata Cliq Luxury providing multiple option currently restricted through online channels. Given their ability to offer the multiple functionalities to the luxury brands they became preferred partners across both hard & soft luxury.

Tiffany has partnered with Reliance Brands Limited, which is India's largest retailer/aggregator of luxury goods and is a subsidiary of Reliance Retail. Tiffany have opened their stores in Delhi & Mumbai. Reliance also acquired control of Genesis that was backed by LVMH group. While most of their luxury brands still sell in dedicated boutiques, Reliance Brand's Ahmedabad located 'The White Crow' multi-brand large

format store provides a retail platform for many luxury brands in India.

Brands like Roberto Cavalli have entered the Indian market in partnership with Infinite luxury group owned by designer Manav Gangwani. Roberto Cavalli offers a product range of apparel, besides accessories such as handbags, shoes, watches, sunglasses, jewellery, and small leather goods. Infinite luxury group also has partnerships with other luxury brands like Missoni, Emilio Pucci and Cavalli Cafe.

Aditya Birla Fashion and Retail Limited (ABFRL) has also partnered with international luxury brands like Ralph Lauren (Polo), Ted baker, Hackett. The group also has a multibrand format 'The Collective' in the premium and luxury segment that offers multiple brands across apparel, footwear and accessories etc.

#### Vertical specialists expanding as aggregators

Vertical specialists who have grown to a certain size & scale by the virtue of their market presence have created strong relationships and strong capabilities to undertake luxury in India. These vertical specialists understand Indian retail environment to do online & offline retail and provide platform to multiple brands in a single category with few adjacent categories as well. While in watches, there are vertical specialists like Ethos & Kapoor Watch Company, in writing instruments there are vertical specialists like William Penn.

Nykaa - Home grown vertical specialist Nykaa started out as an ecommerce portal curating beauty and wellness products from a wide range of global brands. Nykaa also launched its first offline store in New Delhi and currently has over 84 offline stores across 40 cities in India. In 2015, Nykaa launched its in-house beauty products and expanded to the bath and body care category in 2016. Nykaa has raised a total of USD 110 million in funding from investors such as TVS Capital Funds, TPG Growth, and Lighthouse India among others. Nykaa debuted on the stock market in October 2021 with the market valuation of USD 14 billion. Vertical specialists Nykaa Fashion has strengthened its portfolio with the launch of new vertical Fashion Home. The new vertical also helps Nykaa with their entry into the home furnishings space. Nykaa has already tied-up with domestic and international brands such as Portico, D'décor, Meyer, AA Living, Mason Home, Ellementry, Rosemoor, Décor Remedy, etc.

William Penn – William Penn Company is a leading MBO/vertical specialist for luxury writing instruments and accessories in India. They represent 40+ luxury brands and have exclusive tie-ups with brands like Sheaffer, Caran d'Ache, Lamy, and Sailor. William Penn operates through both offline & online channel with 25+ stores spread across Bengaluru, Delhi, Mumbai, Chennai, Kolkata etc. They have also expanded their portfolio with acquisition of Lapis Bard marking its fore through a vertical integration route into men's accessories segment. William Penn retails over 1000+ products across multiple price points in premium and luxury segment.

**Ethos** – Ethos Ltd. is the leading vertical specialist of luxury watches & accessories in India. Ethos is a subsidiary of KDDL (Dials and watch hands making company for global brands) and has omnichannel presence. Ethos presently has 50 stores which generated INR 457.8 crores of revenue as of FY 2020. Ethos represents 60+ premium & luxury watch brands in India with over 5,000+ products. Ethos has partnered with prominent brands like Rolex, Breitling, Seiko, Omega, Tag Heuer, Frederique Constant, Oris, Victorinox, Baume & Mercier, Raymond Weil, etc.

Going forward vertical specialists across categories are also expected to explore adjacency and expand into categories as aggregators, and this has become a compelling option for them to grow. Ethos and other key

vertical specialists like Kapoor Watch, Johnson Watch are also working towards leveraging the advantage in other luxury product categories like Luggage & Bags, Jewellery, Pens etc.	ne adjacency
[THE REMAINDER OF THIS PAGE HAS BEEN INTENTIONALLY LEFT BLANK]	I

#### **OUR BUSINESS**

Unless otherwise indicated or the context otherwise requires, the financial information for Fiscal 2019, 2020 and 2021 and the six months period ended September 30, 2021, included herein is derived from the Restated Consolidated Summary Statements, included in this Draft Red Herring Prospectus. Unless otherwise indicated or the context otherwise requires, in this section, references to "we" or "us" mean Ethos Limited and its Subsidiary, and to "Company" or "our Company" mean "Ethos Limited". For further information relating to various defined terms used in our business operations, see "Definitions and Abbreviations" on page 4.

Unless otherwise indicated, industry and market data used in this section has been derived from industry publications, in particular, the report titled "Industry Report on Premium and Luxury Watch Retail in India" dated January, 3 2022 prepared and issued by Technopak Advisors Private Limited (the "Technopak Report"), appointed on October 22, 2021, exclusively commissioned and paid for by our Company in connection with the Offer. Unless otherwise indicated, financial, operational, industry and other related information derived from the Technopak Report and included herein with respect to any particular year refers to such information for the relevant calendar year. For more information, see "Risk Factors – Industry information included in this Draft Red Herring Prospectus has been derived from an industry report commissioned and paid for by our Company for such purpose. There can be no assurance that such third-party statistical, financial and other industry information is either complete or accurate. Also see, "Certain Conventions, Presentation of Financial, Industry and Market Data and Currency of Presentation – Industry and Market Data" on page 16.

We have included various operational and financial performance indicators in this Draft Red Herring Prospectus, some of which may not be derived from our Restated Consolidated Summary Statement. Our fiscal year ends on March 31 of every year, so all references to a particular fiscal year are to the twelve-month period ended March 31 of that year. The following information should be read together with, the more detailed financial and other information included in this Draft Red Herring Prospectus, including the information contained in "Risk Factors", "Industry Overview", "Management's Discussion and Analysis of Financial Condition and Results of Operations", and "Financial Statements" on pages 32, 128, 355 and 259, respectively.

## Overview

We are India's largest luxury and premium watch retail player (*Source: Technopak Report*) delivering a content-led luxury retail experience to our customers through our online and physical presence. In addition to our chain of 50 physical retail stores in 17 cities in India in a multi store format, we offer an Omnichannel experience to our customers through our website and social media platforms. We have the largest portfolio of premium and luxury watches in India enabling us to retail 50 premium and luxury watch brands like Omega, IWC Schaffhausen, Jaeger LeCoultre, Panerai, Bylgari, H. Moser & Cie, Rado, Longines, Baume & Mercier, Oris SA, Corum, Carl F. Bucherer, Tissot, Raymond Weil, Louis Moinet and Balmain. We enjoy a healthy market share of 20% in the luxury watch retail segment and 13% in the premium and luxury watch retail segment in India (*Source: Technopak Report*). In addition to our premium and luxury watch retail, we also undertake retail of certified pre-owned luxury watches since Fiscal 2019.

Our Omnichannel approach is premised on our endeavour to provide experience, content, customisation, reach and convenience to our customers. Our website "www.ethoswatches.com" is India's largest website for premium and luxury watches in terms in number of brands and watches offered (*Source: Technopak Report*). In our industry, watches are categorised on the basis of price segments ranging from the high luxury price point (₹ 10 lakhs and above per watch), luxury watch segment (₹2.5 lakhs - ₹10 lakhs per watch), bridge to luxury segment (₹1 lakh - ₹2.5 lakhs per watch), premium segment (₹0.25 lakhs -1 lakh per watch) and fashion and mass segment (upto ₹0.25 lakhs per watch) (*Source: Technopak Report*). On our website visitors can research about the latest watch launches, reviews and choose from over 7,000 premium, bridge to luxury, luxury and high luxury watches across 50 brands and as of the calendar year ending December 31, 2021, our website had 21,844,216 number of visitor sessions. On our website, visitors are assigned highly trained watch consultants, who help the customers to choose from the wide array of choices available. We give our customers the ability to shop online or to touch and feel their shortlisted watches in the comfort of their homes or at one of our 50 stores. As our offline and online channels are integrated, our customers can place orders for our products either offline or online and have the flexibility of buying products at one store and returning at another or browsing our product catalogues and placing orders online with doorstep delivery. Through our website,

we are able to cater to our customers located in cities where we do not have any physical presence. We believe our Omnichannel model enables us in adding more customers, expanding our reach and providing better watch buying experience to our customers. We include research articles, independent reviews and guides on watch selection on our website to assist customers in making the right choice while purchasing luxury watches. We also have a luxury watch helpline for answering technical and other queries, along with live chat with luxury watch consultants on our website.

In addition to our premium and luxury watch retail, we also undertake retail of certified pre-owned luxury watches under 'Certified Pre-Owned' ("CPO") luxury watch lounge located at New Delhi. We started our pre-owned luxury watch retail business in Fiscal 2019. CPO is a destination for selling and buying pre-owned luxury watches under technical expert supervision providing a 360- degree physical inspection and verification of watches and certified with a two year warranty. We believe that the market for previously owned or "pre-owned" watches has become the best place to purchase after assessing the value of a watch over time and provide liquidity to watch owners who want to trade in their watch for a new one.

Our first luxury retail watch store was opened in January 2003 at Chandigarh by our Promoter, KDDL Limited, a company listed on the BSE and the NSE, under the brand name "ETHOS". Subsequently, the retail business of our Promoter was hived off into our Company under the name and style of Kamla Retail Limited in 2008 and our Company was renamed as Ethos Limited in 2012, in order to consolidate the business of luxury watch retail under one umbrella for better management and focussed approach. Our Promoter's experience in the watch industry has assisted us in establishing strong relationships with the global watch brands and further strengthening our business. For further details, please refer to "History and Certain Corporate Matters" on page 216 of this Draft Red Herring Prospectus.

As of December 31, 2021, we have an extensive network of 50 (fifty) retail stores spread across 17 cities of New Delhi Mumbai, Bengaluru, Hyderabad, Chennai, Kolkata, Chandigarh, Ahmedabad, Jaipur, Lucknow, Gurgaon, Guwahati, Ludhiana, Nagpur, Noida, Pune and Thane in India. Our 50 stores are categorised into 14 Ethos Summit Stores and one Airport store (that houses bridge to luxury, luxury and high luxury brands), 15 multi-brand outlets and 10 Ethos Boutiques both housing bridge to luxury and premium brands, 9 luxury segment mono-brand boutiques offering a single luxury watch brand, and 1 CPO luxury watch lounge for pre-owned watches. Our distinct retail formats address various market segments like luxury and high luxury, exclusive boutiques and airport boutique. Ethos Summit stores are our flagship and large stores, which gives a far superior experience to our customers on account of a wider range of products.

Our physical stores provide us the ability to interact with our consumers in person. Owners of major luxury watch brands invest heavily in marketing. As a luxury watch retailer, we benefit from the increased awareness generated by traditional marketing activities as well as promotional activities, such as watch fairs, exhibitions and flagship store openings. We often collaborate with luxury watch brands, holding events together and running cooperative marketing campaigns (where our brand is paired with the relevant third-party brand's name).

Our physical presence is leveraged by our strong digital platform with a frequently visited website, effective social media communication, a large database of HNI customers and an active program of home and office delivery of luxury products. Our digital platform had 2.2 million sessions in October 31, 2021. As of December 31, 2021, we had about 2.5 million website users, over 2,76,000 active email subscriptions, 1,67,000 Instagram followers, 1,57,000 Facebook followers, and 11,600 You Tube subscriptions. Our digital platform has created a niche in the online luxury watch market through various unique value-added services including a highly specialised team of luxury watch consultants, targeted content, watch insurance, easy instalments and dedicated after sales service to our customers. In addition to leveraging our strengths in comprehensive merchandising, brand relationships and delivery experience, we focus on educating consumers via digital content and newsletters, which is an integral part of our business model. 'The Watch Guide', our in-house digital magazine curates relevant and exclusive content for watch enthusiasts.

Our loyalty programme 'Club Echo' is a customer relationship management initiative for providing them with a rewarding experience in luxury retail category. Club Echo operates as a dynamic incentive scheme which provides benefits to repeat customers based on their cumulative purchasing over time. The database generated via Club Echo gives us access to important information on customers and their buying trends which further enables us to design appropriate reward and communication strategies leading to greater satisfaction and commitment. Our Club Echo outbound call centre stationed at marketing office at Mohali, Punjab, which helps us to establish direct contact with our customers and pitch occasion specific offers to them over the phone. As of December 31, 2021, we had over 2,76,000 registered members to our Club Echo. For the six months period ended September 30, 2021, Fiscals 2021,

2020 and 2019, we had new customer enrolment of 84.43%, 86.65%, 80.37% and 71.64% respectively in our loyalty programme Club Echo, of which repeat customers were responsible for 37.21%, 36.74%, 33.84% and 33.71% of our revenue from operations for the corresponding periods.

Our business is supported by our state of the art service centre which is equipped with latest machinery imported from Switzerland. Our service centre has engaged horological engineers having experience at leading global watch brands. Our expert watchmakers at the service centre have certifications from brands like Omega, Tissot, Longines, Rado among other global brands with a minimum work experience of 10 years. Our service centre has received authorisations from several leading global watch brands.

For the six months period ended September 30, 2021, Fiscals 2021, 2020 and 2019, our revenue from operations was  $\stackrel{?}{_{\sim}} 22,331.40$  lakhs,  $\stackrel{?}{_{\sim}} 38,657.07$  lakhs,  $\stackrel{?}{_{\sim}} 45,784.91$  lakhs and  $\stackrel{?}{_{\sim}} 44,352.90$  lakhs, respectively. Our average selling prices per watch in our retail business have increased on a YoY basis. In Fiscals 2019, 2020, 2021 and the six months period ended September 30, 2021 the average selling price of our watches moved up from  $\stackrel{?}{_{\sim}} 74,500$  in Fiscal 2019 to  $\stackrel{?}{_{\sim}} 76,400$  in Fiscal 2020, to  $\stackrel{?}{_{\sim}} 98,600$  in Fiscal 2021 and  $\stackrel{?}{_{\sim}} 1,35,300$  for the six months period ended September 30, 2021. The luxury and high luxury watch sales constituted 46.06%, 48.09%, 58.00% and 65.33% during Fiscals 2019, 2020, 2021 and the six months period ended September 30, 2021, respectively, of our sale of products. For the six months period ended September 30, 2021, Fiscals 2021, 2020 and 2019, our online sales have gradually increased and comprised of 36.65%, 37.64%, 29.40% and 27.01% of our revenue from operations. All our sales, which are initiated on our website, irrespective of whether the sale concludes on our website or retail store are categorised by us as 'online sales'.

#### **Competitive Strengths**

## Access to a large base of luxury Customers

We have built our customer base over the years and continue to aim to attract new customers to our platform by providing an engaging shopping experience. As of December 31, 2021 we have access to a HNI customer base of over 2,76,000. Access to our digital platform increased over the calendar years i.e. 15.47 million number of sessions in 2019 to 21.46 million number of sessions in December 31, 2021. Our results of operations are significantly affected by consumer demand for our products. Each of our product lines are discretionary products, which are highly dependent on trends in consumer spending and, consequently, are sensitive to factors that influence consumer spending. Demand for our products is directly proportional to the number of our HNI customers. As per the *Technopak Report*, increase in the number of HNI's in fast emerging economies, such as China and India has facilitated the increase of the wealth of people and thereby increasing the demand for luxury goods, including watches. Rise and acceptability of ecommerce and an increase in HNIs and UHNIs led to an increase in purchase of luxury watches via online channels in such markets.

Our Company's understanding of the luxury customers has enabled us to evolve our luxury customer base, enabling us to drive the sales of our luxury and high luxury watches. Our loyalty programme, Club Echo, has also been subscribed by over 2,76,000 registered members which gives a unique insight into understanding the buying pattern of our customers and reward them for their loyalty. Club Echo operates as a dynamic incentive scheme which provides benefits to repeat customers based on their cumulative purchasing over time. The database generated through Club Echo gives us access to important information on customers and their buying trends which further enables us to design appropriate reward and communication strategies leading to greater satisfaction and commitment. We utilise the data from our Club Echo to drive highly accurate social media and digital campaigns by targeting known watch customers. Club Echo also helps us to generate profitability by reducing servicing costs, reducing price sensitivity, increased spending and favourable recommendations passed on to potential customers.

We believe that access to a large number of luxury customers gives us the competitive advantage over our competitors in sale of our products and driving revenue and profitability.

#### Deep understanding of digital and Omnichannel commerce

Our Company was quick to establish a robust digital infrastructure which has been our key strength and enabled us to scale business and increase our customer base. Our digital team consists of over 70 employees across different teams, including performance marketing, creative, content, social media, product/website, technology and internet sales among others. Our website showcases over 50 brands, offering a great eco-system for visitors to not only purchase

these watches online but also to discover watches, and understand their legacies. We use data collected across our channels to re-market to the customers who have shown interest in our website across the popular networks and social media platforms to remain top-of-mind for our customers.

By giving our consumers both physical and digital shopping experiences through our Omnichannel model, we want to remain relevant at all the touchpoints of a consumer's journey. Our Omnichannel content offers endless aisle and our loyalty program have helped us to offer our consumers a comprehensive buying experience across online and offline platforms. The owners of some of the luxury watch brands do not permit their watches to be sold online, but our digital platform features information about such watches online as part of its marketing strategy. Our website is custom-built with what we believe to be content rich, high- quality images and videos. Through our team responsible for e-commerce and web design, our Company has created landing pages for each of its luxury brands, with distinctive brand imagery.

We believe that we have achieved an excellent understanding of the market trend of customers towards researching online and purchasing products offline. Basis our learnings, we have responded to such trends by optimising our online channels to grow online sales, as well as optimising our online marketing spend to target incremental returns on our advertising spend.

Our in-store channel allows customers to order products online and fulfilled by our store. Our online channels offer customers the ability to (i) purchase online with home delivery, (ii) book a viewing in-store or at home or office, and (iii) services to collect the product in-store. This is supplemented by personalised online assistance.

Our Company's Omnichannel approach is designed to enable our customers to access its products and receive information and specialist advice in the channel of their choice, with each channel designed to support the others. We also offer bridge to luxury and luxury watches through third- party e-commerce platforms. Our investment in infrastructure to develop and improve the performance and functionality of our online platforms in its markets, the introduction of home delivery and viewing in-store or at home or office has contributed to our Company's online revenue growth. Our average selling prices per watch in our retail business have increased on a YoY basis. In Fiscals 2019, 2020, 2021 and the six months period ended September 30, 2021, the average selling price of our watches moved up from ₹ 74,500 in FY 2019 to ₹ 76,400 in FY 2020, to ₹ 98,600 in FY 2021 and ₹ 1,35,300 for the six months period ended September 30, 2021.

## Strategically located and well invested store network with attractive in-store experience

With 50 retail stores, over 7,000 varied premium and luxury watches and about 30,000 watches in stock at any given time, our retail stores are located strategically in shopping malls, airport terminals and other premium areas. We believe that the prime locations that our Company chooses for its stores in the growing Indian luxury watch markets, the investments that we have made in these stores, the selection of products that we are able to offer to its customers in-store, the presentation of products within the stores, the quality of our staff and the service that we offer to our customers will continue to help our Company to increase sales of luxury watches. Our flagship stores are high-street stores allowing lower mall dependency for us, which proved to be a massive structural advantage, especially during the pandemic year, when all the shopping malls were directed to be closed down. For the six months period ended September 30, 2021, Fiscals 2021, 2020 and 2019, our capital expenditure on opening new stores and refurbishing old ones was ₹ 653.53 lakhs, ₹ 1,507.54 lakhs ₹ 2,101.65 lakhs and ₹ 1,635.30 lakhs, respectively.

Our networks of retail stores allow us to cater to a large section of consumers and ensure effective penetration of the luxury watch brands that we retail. We also have knowledgeable staff and dedicated after sales service team which help our customers not only during the process of watch selection but also helps in keeping that watch ticking for long. We believe that our strategically located retail stores also enable us to offer a wide range of luxury and high luxury watches attracting a diverse customer base, ensure effective inventory management and provide benefits of scale.

We also believe that our network of stores in shopping malls provides us with a significant advantage over our competitors. Luxury stores requires high quality and significant space as points of sale. Since luxury high streets are limited in India, luxury malls are the main destination for such stores. The allocation of space in luxury malls for watch segment is limited and in most of the existing luxury malls, our Company has already secured its space making it difficult for our competitors to find suitable locations for retailing luxury watches. Our Company makes efforts to

follow and monitor the development of luxury malls in India and contracts majority of the space allocated for watches before any competitor may initiate the process.

We have continued to invest in its systems, technology, staff, marketing and digital presence. We believe that our investments in branding, merchandising, product presentation, marketing and advertising programmes, as well as the development and functionality of its online channels, technology infrastructure, fulfilment and customer service operations enable us to deliver a consistent high-quality product and customer experience and establish a relationship of trust with its customers.

#### Strong and long-standing relationships with luxury watch brands and luxury group

We value our brand relationships and have a team of brand managers who work closely with brands to strategize and execute growth and brand building strategies. We view ourselves as brand custodians and apply a client-servicing mindset to our interactions with brands to ensure we are building long-term strategic relationships. The retailing of luxury watches requires formal approval from the owner of the luxury watch brand to carry a particular product on a store-by-store basis, rather than being allowed to distribute products across an entire business. The manufacturing of key luxury watch brands is highly concentrated among a limited number of brand owners that are primarily based in Switzerland. Brand owners control distribution through strict, selective distribution arrangements, which are limited by geography, are typically granted on a store-by-store basis and contain a wide range of requirements on how their products are to be displayed, how they can be sold. Owners of luxury watch brands closely monitor and actively manage such requirements, including product presentation and customer experience. In addition, the owners of luxury watch brands take proactive measures to preserve the exclusivity and rarity value of luxury watches and seek to avoid excess stock in the market. The resulting structural imbalance of supply and demand results in a significant proportion of customers being put on waiting lists for luxury watches from key brands. This demonstrates the importance of the relationship with luxury watch brand owners to achieve good product allocation.

Owners of luxury watch brands generally do not permit online distribution of their products without the authorised distributor also distributing the products through physical stores and subject to quality of platform checks.

Relationships with owners of luxury watch brands typically take many years to develop and are difficult to replicate. We have been immensely benefitted from our Promoter's long standing relationships with luxury watch brands, developed over the years. Since the time our Promoter was established in 1981, it undertook export of watch dials, thereby gaining valuable insights in the watch industry, which has been instrumental in building strong relationships with the brands we retail. Further, through our strong and long-standing relationships with the world's leading luxury watch makers, our Company is able to offer its customers the respected luxury watches brands in the world, such as Omega, IWC Schaffhausen, Jaeger LeCoultre, Balmain, Panerai, Bvlgari, H. Moser & Cie, Rado, Longines, Baume & Mercier, Oris SA, Corum, Carl F. Bucherer, Tissot, Raymond Weil and Louis Moinet.

Some of these business partnerships with brands like Omega, Rado, Tissot, Longines, Baume Mercier, IWC Schaffhausen, Jaeger LeCoultre, Carl F. Bucherer and Balmain have been ongoing for more than a decade. We believe that the strength of our Company's long-standing relationships with leading luxury watch brands in India has assisted, and will continue to assist, our Company in further growing its presence in India. We also believe that this strong and longstanding network of relationships with owners of luxury watch brands enhances our competitive position.

#### Leadership position in an attractive luxury watch market

Watch market in India was valued at ₹ 13,500 crores in Fiscal 2020 and is expected to grow at a CAGR of 10.6% to reach ₹ 22,300 crores by Fiscal 2025. The watch industry in India is dominated by the organised sector having a 65% share of the overall market, and unorganised market contributing to 35% of the overall market. While the organized watch market in Fiscal 2020 was estimated at ₹ 8,700 crores, the unorganised market was approximately ₹ 4,780 crores. The branded players sell through both organized and unorganized channels, especially in the mass-mid and fashion segments. While premium and bridge to luxury sell majority through organised channel, luxury players exclusively thorough organised market, leading to the organized market contributing to 92% of the market for premium & luxury watches (*Source: Technopak Report*). Our Company is the largest retailer for luxury watches in India commanding 20% market share of the organised market for luxury watch retail in India. We have the largest portfolio of premium and luxury watches in India enabling us to retail 50 premium and luxury watch brands. (*Source:* 

#### Technopak Report)

Our Company benefits from strong levels of domestic demand for luxury watches. We also benefit from operating in markets in which retailers generally do not engage in seasonal or other calendar-based promotions to sell luxury watches (since the preservation of the exclusivity and rarity value is part of the appeal of luxury watches to customers). Brands command significant pricing power, which has enabled them to raise the list prices of their products almost every year and to carefully monitor and control potential arbitrage across regions. The retailer margins on premium watches ranges from 20% - 25%, while retailer margins on bridge to luxury segment ranges from 25% - 28%, and luxury & above segments have a retailer margin of 20% - 35% (*Source: Technopak Report*). The fact that luxury and above watch segments demand better margins allows to have better profitability in sale of high value luxury and above category. We derive significant benefits from the tendency of consumers in the luxury watch markets to become repeat customers and span age and income groups.

#### Experienced and committed management team with a proven track record

Our Company benefits greatly from an experienced management team with deep industry know-how and knowledge. The management team is led by Yashovardhan Saboo, our Managing Director. In 1981, he promoted KDDL Limited and has since led it to the position of market leadership in India and abroad. Our CEO, Pranav Saboo, who is also the founder and on the board of Dream Digital Technology Limited, a multi-faceted digital marketing company, has been instrumental in devising the strategy of making the online presence of our Company. Manoj Subramanian, our Chief Operating Officer, has been intrinsically linked with the watch industry for several years. Our Board member, Patrik Paul Hoffman has over 30 years of experience in the watch industry and has been at leadership positions with global watch brands and retailers. For experience of management team, please refer to the section "Our Management" on page 225. Our management team understands the global luxury industry and the luxury customer in India.

The experience of our Company's committed and capable management team enables them to make informed decisions on key issues the business is facing. Our Company's management team has been instrumental in achieving growth in India and enhancing its relationships with owners of luxury watch brands. We believe that the collective industry knowledge and leadership of our management team combined with our record of accomplishment and ability to achieve profitable sales growth will enable us to continue to successfully execute its strategy.

Further, our trained and knowledgeable staff and dedicated after sales service team help our customers during the process of watch selection.

## **Our Strategies**

#### Leveraging our luxury watch retail business and access to luxury customers to expand into other luxury verticals

For category specialists in the luxury segment, growth through category extension is expected. Category extension can lead to category specialists retailers that have been in the business for some time to offer other luxury items in addition to sale of luxury watches. There is a potential for current vertical specialists to expand into adjacent luxury offerings like hard luxury in various product categories such as eyewear, jewellery, luggage, cosmetics, writing instruments (Source: Technopak Report). Vertical Specialist of luxury watch brands have built and managed procurement relationships with global luxury brands and the same skill sets can be expanded to other luxury product categories. They have developed market connect to service the consumer segments of luxury products across India and are aware of their target audience and understand consumer insights that can be replicated for other product categories. They are well versed with the retail environment involving both online and offline and have addressed / managed issues like talent management, consumer service support, retail adjacency and processes that can be extended to luxury retail for other categories (Source: Technopak Report).

Our Company has a thorough understanding of the luxury customer and the related environment in India and have a ready database of HNIs in India. We believe that all of our retail platforms are well maintained and appeal to customers interested in purchasing luxury products. We intend to leverage our strength of understanding of the luxury market, customers and products, reputation for authentic, high-end luxury products complemented by consistent customer service to foray into other luxury products in a short to medium term. Through our CPO platform, we have ventured into sale of pre-owned luxury watches and intend to expand into other luxury category goods such as luggage, eye-

wear, writing instruments, jewellery among other luxury products. We have recently entered into an agreement with Rimowa, for retailing their range of luxury luggage in India. We aim to increase the product offerings in our current brand portfolio of luxury watches and add newer long-term focused brands in other product categories.

Our experience shows that the luxury customer base is rapidly evolving. We aim to increase the product offerings in our current brand portfolio of luxury watches and add newer long-term focused brands in other product categories. We seek to achieve our growth strategy by leveraging our advantageous scale and best-in-class operations, including marketing, merchandising and IT capabilities combined with strong customer relationship management built around in-depth customer knowledge to cater to new category of goods in the luxury retail segment.

## Expanding our physical store network and increasing market share

We expect the luxury watch market to continue to grow in India as well as neighbouring countries like of Bangladesh (Dhaka), Sri Lanka (Colombo), Nepal (Kathmandu) and Maldives (Male). We will continue to focus on continued growth of our luxury watches business. Our strategy for continued growth and market share gain is focused on the following key limbs:

- (a) successfully executing its pipeline of new store projects, as well as identifying attractive locations for opening new Company-branded stores or mono-brand stores or relocating existing stores and continuing to upgrade its existing stores as and when necessary;
- (b) growing sales and improving margins in our existing stores and via the online channel through product, merchandising, marketing, training, logistics and technological initiatives; and
- (c) proactively managing our store portfolio to improve operating margins

With the support of the owners of luxury malls, we will seek to grow our luxury watch sales by considering new retail developments for our own flagship Summit multi branded stores, Ethos multi brand store or other mono-brand stores, with an ongoing focus on areas it believes are prime locations for luxury spending with scale. In doing so, we will also seek to secure additional agencies for sale of luxury watches and to open additional mono-brand stores, building on our strong relationships with owners of luxury watch brands, with the aim of increasing our market share of luxury watch agencies relative to our competitors. Presently, we enjoy a healthy market share of 20% in the luxury watch retail segment and 13% in the premium and luxury watch retail segment in India (*Source: Technopak Report*). New store locations are selected following a rigorous identification, screening and evaluation process (such as evaluation of demographics of the area, the customer profile, the presence of other retailers of luxury watches in the area and the local demand). We consider opening a new store only if management believes it would be located in an attractive location that is available at an appropriate cost.

For details of establishment of new stores, please refer to the section "Objects of the Offer" on page 103.

## Growing our certified pre-owned luxury watch retail business

The global CPO luxury watch market was valued at USD 18 billion in CY 2020. It is expected to grow at a CAGR of 9% from CY 2019 to CY 2025, creating an opportunity for brands and retailers to take proactive steps to shape demand. It is expected that, by CY 2025, the global CPO watch market would reach a value of USD 27 billion. The adoption of second-hand luxury watch market is emerging as one the key reasons for the growth and acceptance of luxury watches globally (*Source: Technopak Report*). The global CPO market, which is a complimentary market, over and above the overall global market for premium & luxury watches, was almost 33% the size of the overall premium and luxury watch market globally in CY 2020, and its size is expected to be 46% of the overall market in CY 2025 (*Source: Technopak Report*).

The overall luxury pre-owned market in India was valued at approximately ₹ 40-50 crores in Fiscal 2020, which is largely dominated by the unorganised sector contributing almost 80% of the market. The organised sector offering certification on pre-owned luxury watches is at a nascent stage in India and was valued at approximately ₹ 10-15 crores in Fiscal 2020. In comparison, the overall premium & luxury watch market in India was valued at ₹ 6,610 crores in Fiscal 2020, making the Indian CPO market, which is a complimentary market, over and above the overall

Indian market for premium & luxury watches, to be around 0.2% of the overall premium & luxury watch market. The CPO share in India is currently miniscule and dominated by our CPO business. This market, however, presents an opportunity to grow significantly from the current base, in line with the global trends. (Source: Technopak Report)

Watches were traditionally seen as status symbols and have always been an essential part of the luxury goods segment as they communicate class and taste. The value of luxury watches is expected to depreciate as soon as the customer leaves the store. However, the value of some watches appreciate over time due to factors such as limited availability, limited edition option, rarity, increase in demand due to demand from collectors and the like.

Organized certified pre-owned watches provides a channel of sale of such vintage watches. This proves to be a suitable environment for trade of luxury and high-luxury watches and can be thus considered to be an investment. Vintage watches are also considered as an emotional investment and are often kept as a family heirloom, passing down from one generation to other.

In order to be successful in certified pre-owned, scale is crucial as it is important to offer a wide choice of watches to the customers and scale also allows one to make the necessary investments in digital infrastructure, marketing, servicing, refurbishing and certification. The most crucial part in a successful certified preowned business in watches is the procurement and refurbishment of watches. Our 50 retail stores across India that acts as off-line touch point with customers, allowing us to ask our patrons about trading in an older watch and get store-credit reimbursable on new watches. We have a dedicated website for certified pre-owned watches, which acts as a digital touch point. Website visitors can also share details and pictures of their timepieces for evaluation online, this allows us to capture procurement intent online as well. Our service centre helps in the quality checks, evaluation, refurbishing and certification of the pre-owned timepieces we receive. Our service centre also enables us to procure more timepieces, allowing our customers to trade-in or simply sell their watches to us. Our social media channels have a wide following and can be used to procure watches as well.

With access to over 2,76,000 customers, robust Omnichannel infrastructure, repair and refurbishment infrastructure and importantly, credibility with customers, we believe we have the necessary scale and infrastructure to drive sales under our CPO business.

#### Increasing our watch brands portfolio

We believe in our track record of being brand custodians, and not solely being focused on transactional commerce, resonates with brands around the world. As part of our continuous efforts to offer the widest assortment of brands to our customer base, we will continue to invest in entering into new brand relationships.

We will also continue to nurture our existing brand relationships. We endeavour to improve sales and hence create value for our brand relationships through improved merchandising, refined marketing and new data driven brand specific experiences. We want to ensure that our platform maintains its position as a go-to premium and luxury watch retail destination for its diverse brand relationships. Many of the world's leading watch brands are not yet present in India and we intend to partner with them and bring these brands to India.

In addition to increasing our brand portfolio, we also intend to enter into and increase our exclusive arrangements for sale and marketing of premium and luxury watch brands in India. Presently, we have brands like Carl F. Bucherer, Raymond Weil, Oris SA, Corum, Parmigiani among others (*Source: Technopak Report*), which are retailed only through us in the Indian market. With our Omnichannel model and access to customer data through our website, we believe, that brands will find it easier to work with a single partner in India and/or give us the distribution of the brand with an understanding of offline retail through our stores and online retail through our website and other third party market-place platforms serviced through us. This, we believe, enables us to create a great differentiation from our competitors offerings along with giving us increased gross margins as there will be no competitive discounting. This has already happened in several markets abroad and we believe will also happen in India.

## Investing in our Brand

We are in the process of buying brand-names "ETHOS" and "SUMMIT" and from our promoter, KDDL Limited. We have entered into an agreement to sell dated January 1, 2022, with KDDL Limited, for the transfer of brand names, trademarks, trade names logos and all related rights to "Ethos" in our name for an amount of ₹ 3,900 lakhs. Out of ₹ 3,900 lakhs, one third need to be paid by us by March 31, 2022, one third of the payment will be made by us to KDDL

Limited when trademark "Ethos" is transferred and remaining amount is to be paid when trade mark "Summit" is transferred and registered in our favor.

We seek to allocate significant resources in positioning 'Ethos' and 'Ethos Summit' as premium store having variety of luxury and prestigious watch collections. Our branding plan comprises of activities including online marketing, electronic media, print media, outdoor and event and sponsorship. We understand that the Indian consumer mindset for wrist watches have shifted from being a basic necessity and gift items to high living standard within the society and has led to increased awareness and brand consciousness. Accordingly, we believe that investment in brand is critical to increase our brand-recognition and market-share and also help us capitalise on the growing consumer preference for branded products. Our total expenses on advertisement and sales promotion for Fiscals 2019, 2020, 2021 and six-month period ended September 30, 2021, were ₹ 1,277.74 lakhs, ₹ 1,406.30 lakhs, ₹ 1,470.39 lakhs and ₹ 952.68 lakhs respectively. We will continue to invest in sales promotion including online marketing to become preferred choice for our customers and brands. Please refer to "Risk Factor - Inability to protect our intellectual property rights may adversely affect our business." for understanding the risks relating to our brand.

#### Drive Sales and gather data through Technological Innovations

With increased internet penetration and adoption of artificial intelligence and machine learning in retailing, luxury brands have started adopting these technologies to make their products available to the customers. By adopting technologies such as virtual reality, brands are trying to bridge the gap between offline and online retailing by giving the customers a virtual touch-and-feel experience to imagine products and enable conversion. Certain global marketplace platforms offers virtual showrooms on its apps, which enables the customers to virtually try on the watch through augmented reality, giving customers an experience and enabling them to view and feel how the watch will look on wearing. (Source: Technopak Report)

Technology adoption has now emerged as a key retail proposition for luxury brands and they expect their retail partners to embark on it. Luxury watch retailers are expected to adopt AR/VR for a better customer experience both within the stores and online. Tools like chatbots have reduced the time required for customer support and resolving customer queries. These technological and digital adoption tools would pave way for unique customer experiences, and hence driving the luxury watch market in coming years. (Source: Technopak Report)

We have an Omnichannel presence, and have systems aligned to give consumers an Omnichannel experience using technology, implying both offline and online access to products, sales and customer support. The offline penetration and online technology advancement also gives it an edge to succeed in the luxury category (*Source: Technopak Report*). We understand the importance of assisted buying to drive awareness and make sales and in order to further enhance our efficiency, optimisation and driving sales, we are in the process of implementing several innovative steps and products including introduction of (i) heat maps for measuring store performance, dwell time, unique visitors and tracking purchaser behaviour; and (ii) smart trays, who's sensor will scan the watch and display the features of each watch placed over it. This, we believe, would greatly reduce human errors while informing the features to a customer and educate the customer about the brand lineage and history.

We plan to develop an application to further increase our digital offering to customers and luxury watch enthusiasts. The application will offer a personalised experience for customers and guide them through rich shoppable content. It will allow customers to shop through thousands of watches, create wish lists which can be shared with friends, get advise from luxury watch consultants. They can buy the watches through the application, request a viewing at home or setup an appointment at any of our stores. The application will feature several features like virtual reality, augmented reality, chatbots, voice search among other features. It will also feature watch recognition - a feature which will allow the user to click the picture of any watch seen on someone's wrist and then display to the user the entire data of the watch. It will then connect the user to a luxury watch consultant for more information about the watch. Visitors can upload their collections on the application and our consultants from the pre-owned department can give valuations on these watches. We will also launch an app for our certified pre-owned business which will have similar features but will focus only on pre-owned luxury products. First party and third party data collected with user consent will be used for pin point marketing through digital ad networks and social media. Data will also be used to make better purchase decisions to improve stock turns.

#### **Description of our Business**

According to *Technopak Report*, our Company is a category leader in premium and luxury watch retail in India having a healthy market share of 20% in the luxury watch retail segment and 13% in the premium and luxury watch retail segment in India (*Source: Technopak Report*). We operate an Omnichannel retail platform across India and sell our products through our (i) stores categorised as Ethos Summit Stores, multi-brand stores, Ethos Boutiques, Airport Store, CPO luxury watch lounge and mono-brand boutiques, and (ii) via online channel (including Online Leads). The following table sets forth the sales to our customers, and the percentage of total sales to our customers contribution from each channel, for Fiscals 2019, 2020, 2021 and the six months period ended September 30, 2021:

(₹ in lakhs)

Sales Channel	Fiscal	Fiscal 2019 Fiscal 2020 Fiscal 2021		119 Fiscal 2020		2021	Six months period ended September 30, 2021	
	Sales	% Sales	Sales	% Sales	Sales	% Sales	Sales	% Sales
Stores	32,372.56	72.99%	32,322.37	70.60%	24,105.38	62.36%	14,147.21	63.35%
Online	11,980.34	27.01%	13,462.54	29.40%	14,551.69	37.64%	8,184.19	36.65%
Total	44,352.90	100.00%	45,784.91	100.00%	38,657.07	100.00%	22,331.40	100.00%

We sell our products primarily through our stores and, increasingly, online. For the six months period ended September 30, 2021, Fiscals 2021, 2020 and 2019, 63.35%, 62.36%, 70.60% and 72.99% of our sale of products was derived from in-store sales respectively and 36.65%, 37.64%, 29.40% and 27.01% was derived from online sales respectively. All our sales, which are initiated on our website, irrespective of whether the sale concludes on our website or retail store are categorised by us as 'online sales'. As an Omnichannel retailer with both in-store and online offerings that are fully integrated on a single digital platform, we are able to reach customers simultaneously across all channels. The owners of the luxury watch brands sold by us are supportive of our omni-channel retail proposition (to the extent that such brands allow sales of their products online).

#### Retail Store

As of December 31, 2021, we had a network of 50 retail stores across 17 cities in India, which are categorised into Ethos Summit Stores, multi-brand stores, Ethos Boutiques, Airport Store, CPO luxury watch lounge and mono-brand boutiques. Our networks of retail stores allow us to cater to a large section of visitors / customers and ensure effective penetration of the luxury watch brands that we retail. Our trained and knowledgeable staff and dedicated after sales service team help our customers not only during the process of watch selection but also in keeping that watch ticking for a long time. We believe that our strategically located retail stores also enable us to offer a wide range of luxury and high-luxury watches attracting a diverse customer base, ensure effective inventory management and provide benefits of scale.

Our Ethos Summit stores are our experiential flagship boutiques across all regions, gives a far superior experience to our customers on account of a wider range of products. Our flagship stores are strategically located in cities with higher propensity to spend on luxury and we believe are a better alternative to having smaller stores spread across major cities, offer us better unit metrics. The table below sets out the details of our stores in India:

S. No.	City Location		Area	Category		
Ethos Sum	Ethos Summit Stores					
1	Bengaluru	UB City Mall	approximately 1,217 square feet	Summit – Multi Brand		
2	Bengaluru	Forum Mall	approximately 330 square feet	Summit – Multi Brand		
3	Chandigarh	Elante Mall	approximately 1,758 square feet	Summit – Multi Brand		
4	Chennai	Palladium Mall	approximately 1,198 square feet	Summit – Multi Brand		

	City	Location	Area	Category	
5	Gurgaon	Ambience Mall	approximately 3,145 square feet	Summit - Multi Brand	
6	Hyderabad	Roxana Fortune	approximately 2,625 square feet	Summit – Multi Brand	
7	Kolkata	Orbit Victoria	approximately 3,084 square feet	Summit – Multi Brand	
8	Lucknow	Palassio Mall	approximately 1,359 square feet	Summit – Multi Brand	
9	Ludhiana	MBD Mall	approximately 1,090 square feet	Summit - Multi Brand	
10	Mumbai	Jio World Drive	approximately 1,958 square feet	Summit – Multi Brand	
11	Mumbai	Palladium Mall	approximately 887 square feet	Summit – Multi Brand	
12	New Delhi	Select Citywalk Mall	approximately 1,354 square feet	Summit – Multi Brand	
13	New Delhi	The Chanakya Mall	approximately 1,024 square feet	Summit – Multi Brand	
14	Pune	Phoenix Market City	11		
Multi-bra	nd – Duty Free Store				
15	New Delhi	Terminal 3, Delhi International Airport	Delhi feet International		
Mono-bra	nd Boutiques (Luxury S				
16	Bengaluru	U.B. City Mall	approximately 310 square feet	Rolex Boutique	
17	Chennai	Palladium Mall	approximately 1,115 square feet	Omega Boutique	
18	Jaipur	World Trade Park Mall	approximately 325 square feet	Omega Boutique	
19	Mumbai	Palladium Mall	approximately 447square feet	Hublot Boutique	
20	Mumbai	Palladium Mall	Palladium Mall approximately 376 square Ome feet		
21	New Delhi	The Chanakya Mall	7		
22	New Delhi	The Chanakya Mall			
23	New Delhi	The Chanakya Mall			
24	New Delhi	The Chanakya Mall	approximately 785 Square feet	Girard Perregaux Boutique	

S. No.	City	Location	Area	Category	
Ethos Mu	ılti-brand Stores				
25	Ahmedabad	Ahmedabad One	approximately 925 square feet	Ethos - Multi Brand	
26	Bengaluru	Forum Mall	approximately 767 square feet	Ethos - Multi Brand	
27	Bengaluru	Orion Mall	approximately 1,100 square feet	Ethos - Multi Brand	
28	Bengaluru	The Touchstone	approximately 2,500 square feet	Ethos - Multi Brand	
29	Chennai	Forum Mall	approximately 800 square feet	Ethos - Multi Brand	
30	Chennai	Palladium Mall	approximately 1,042 square feet	Ethos - Multi Brand	
31	Guwahati	City Centre	approximately 653 square feet	Ethos - Multi Brand	
32	Jaipur	World Trade Park Mall	approximately 644 square feet	Ethos - Multi Brand	
33	Mumbai	Inorbit Mall	approximately 603 square feet	Ethos - Multi Brand	
34	Mumbai	Oberoi Mall	approximately 754 square feet	Ethos - Multi Brand	
35	Nagpur	VR Mall	approximately 1,015 square feet	Ethos - Multi Brand	
36	New Delhi	Vegas Mall	approximately 920 square feet	Ethos - Multi Brand	
37	Noida	Mall of India	approximately 509 square feet	Ethos - Multi Brand	
38	Pune	The Pavillion Mall	approximately 1,005 square feet	Ethos - Multi Brand	
39	Thane	Viviana Mall	approximately 585 square feet	Ethos - Multi Brand	
Ethos Bo	utiques				
40	Ahmedabad	Ahmedabad One	approximately 340 square feet	Rado Boutique	
41	Bengaluru	Orion Mall	approximately 300 square feet	Hugo Boss Boutique	
42	Bengaluru	UB City Mall	approximately 105 square feet	Seiko Boutique	
43	Chandigarh	Elante Mall	approximately 453 square feet	Rado Boutique	
44	Chennai	Palladium Mall	approximately 254 square feet	Oris Boutique	
45	Jaipur	World Trade Park Mall	approximately 344 square feet	Rado Boutique	

S. No.	City	Location	Area	Category
46	Lucknow	Palassio Mall	approximately 406 square feet	Rado Boutique
47	New Delhi	Select Citywalk approximately 318 square R Mall feet		Rado Boutique
48	New Delhi	Select Citywalk approximately 224 square feet		Tissot Boutique
49	Thane	Viviana Mall	approximately 344 square feet	Rado Boutique
Lounge for	Certified Pre-Owned Wa	tches		
50	New Delhi	Square One Mall	approximately 1,217 square feet	Certified Pre- owned

In addition to our retail stores, we also have warehouses at New Delhi, Mumbai, Bengaluru and Ahmedabad for storing our inventory on leasehold basis.

#### **Online Sales**

Our website, <u>www.ethoswatches.com</u> provides a seamless experience to customer both online and offline. It provides information about international brands to our customers with smart search facilities by gender, price and its features and valuable customer education touch points. Our digital presence is supported by an in-house digital team of over 70 people with trained watch specialist and 25 online luxury watch consultant to respond to customer queries coming through the online portal helping them to research and choose watch they want. We believe, this platform is a powerful tool for the consumer to choose from a wide assortment of watches across the different categories and better awareness of our product. Online customers visit to our store, improves our credibility and sales. Through our website, we are able to cater our customers located at cities where our stores are not present. We believe that our online – offline omni retail business model helps us in adding more customers and expanding our reach and providing better watch buying experience to our customers. All our sales, which are initiated on our website, irrespective of whether the sale concludes on our website or retail store are categorised by us as 'online sales'.

We work progressively on the improvements of website based on user tracking giving us the ability to influence purchase decisions. We continue to focus on omni-channel with a great focus on people researching online with our watch consultants assisting them. We provide our customers greater shopping flexibility by arranging home delivery, showing watches at home and integrating store visits with website visits. The use of data from all our sources helps to focus our marketing content with great accuracy. We intend to integrate our online data with the offline experience by infusing technology at our stores through smart trays, watch recognition and augmented reality experiences. For further details, please refer to "Our Strategies - Drive Sales and gather data through Technological Innovations."

We operate our businesses primarily through arrangements with watch brands, delivery companies, shopping malls and other high street locations and other vendors. Additionally, we have arrangements with other intermediaries such as digital services providers who provide certain digital services including digital marketing and search engine optimization services, payment gateway operators who facilitate consumer payments on our platform. Our customer sales arrangements are based on the terms and conditions listed on our websites. We do not have definitive supply agreements with most of the suppliers of premium and luxury brands and we procure our products on a purchase order basis. While our suppliers supply product to us, many of all our suppliers work with us on a non-exclusive basis and may engage with other retailers that compete with us or supply other products to our competitors or other entities globally. Please refer to "Risk Factor - We do not have definitive agreements for supply of products or fixed terms of trade with majority of our suppliers. Failure to successfully leverage our supplier relationships and network could adversely affect us." on page 34.

#### **Our Products**

We are retailers of premium and luxury watches and pre-owned luxury watches. We source all of our products directly from third-party brand owners, their subsidiary in India or their authorised dealers. Watches are categorised on the basis of price segments ranging from the high luxury price point (₹ 10 lakhs and above per watch), luxury watch segment (₹2.5 lakhs - ₹10 lakhs per watch), bridge to luxury segment (₹1 lakh - ₹2.5 lakhs per watch), premium segment (₹0.25 lakhs -1 lakh per watch) and fashion and mass segment (upto ₹0.25 lakhs per watch). We retail watches in the category of premium, bridge to luxury, luxury and high luxury category. In Fiscals 2019, 2020, 2021and six months period ended September 30, 2021, the various categories we deal in contributed to the following towards our total sale of products:

(₹ in lakhs)

Category	Fiscal 2019		Fiscal 2020		Fiscal 2021		Six months period ended September 30, 2021	
	Sales	% Sales	Sales	% Sales	Sales	% Sales	Sales	% Sales
Fashion	4,653.44	10.52%	3,658.93	7.99%	2,169.08	5.61%	915.49	4.10%
Premium	9,824.77	22.21%		22.37%	6,806.53	17.61%	2,913.19	13.05%
			10,241.32					
Bridge to	9,384.04	21.21%	9,864.59	21.54%	7,259.97	18.78%	3,912.41	17.52%
luxury								
Luxury	15,570.75	35.20%	17,482.94	38.18%	15,082.62	39.02%	8,315.84	37.24%
High	4,804.42	10.86%	4,537.06	9.92%	7,338.94	18.98%	6,273.62	28.10%
luxury								
Total	44,237.42	100.00%	45,784.84	100.00%	38,657.14	100.00%	22,330.55	100.00%

We endeavour to provide our customers a coherent experience of the horological world with the widest selection of premium and luxury watch brands under our portfolio. We have a large collection of brands like Carl F. Bucherer, Raymond Weil, Oris, Corum among others (*Source: Technopak Report*), which are retailed only through us in the Indian market, which enables us to create a great differentiation from our competitors offerings.

#### **Our Services**

We offer watch aftercare services, including repairs, restoration, movement overhauling, ultrasonic cleaning, engraving and alterations. Our state of the art service centre, 'Ethos Watch Care' and collection centre is based in New Delhi and repairs several leading global watch brands Our service centre ensures that the service concierge is always at the customers' service for all repair and service-related matter. Our business is supported by our state of the art service centre which is equipped with latest machinery imported from Switzerland. Our service centre has engaged horological engineers having experience at leading global watch brands. Our expert watchmakers at the service centre have certifications from brands like Omega, Tissot, Longines, Rado among other global brands with a minimum work experience of 10 years. Our service centre is a key infrastructure for our CPO business and undertakes the servicing, refurbishing and certification activities which are essential for operating the CPO retail business.

As per the *Technopak Report*, the rise of organized players in luxury watch business would lead to an increase in customer trust and availability & acceptability of luxury watches in India. Organised players often provide better after sales services such as repairs and refurbishments with additional warranty and guarantee which positively influences the purchasing decisions of customers.

#### **Technology**

We consider our digital platform to be a key enabler and pillar to our business strategy. We use a combination of licensed and open-source technologies. We license third-party information technology systems, including Navision, for our financial reporting, inventory management, order fulfilment, and merchandising. Our IT systems integrate retail space planning and traffic, master data management, inventory, Omnichannel retail, warehouse management, CRM, financial, accounting, insurance, repair systems, business intelligence and other facets of its operations. Our systems have been optimised to support our operations on a pan India basis, and we share our digital assets and CRM across all our sales channels and operations. We have a technology team that focuses on enhancing the platform capabilities and the customer shopping experience.

We focus our efforts on creating and enhancing the features and functionality of our digital presence across multiple platforms as well as further refining our order processing and fulfilment systems to deliver a high-quality customer experience. We also use our technology systems for data analytics to refine continuously our merchandising and inventory management. Through productivity analysis of each brand and individual product that we carry and to engage in inventory forecasting.

Providing a seamless integration between the click and the brick, our digital platform ensures that while customers get a unique and convenient shopping experience online, they also have access to a wide variety of luxury and premium watches that they can purchase at our physical points of sale. An integrated business model such as this enables us to elevate our standards of customer experience, customer satisfaction and the overall conversion rate at our retail stores. It acts as a powerful tool for the consumer to choose from a wide assortment of watches across different categories while giving them in-depth product information and knowledge, thus leading to an informed buying decision. We believe that the growing internet penetration in Indian cities, especially Tier-II and Tier-III cities have increased the potential of growth in the e-commerce segment. In the light of this trend, we believe that foraying into the online retail business will assist us in expanding and diversifying our customer base.

Our digital platform has carved a niche in the online luxury market through various unique services including a highly specialized team of luxury watch consultants and 'The Watch Guide' as in house digital magazine that curates relevant and exclusive content for watch enthusiasts. Our digital platform provides numerous value added services including watch insurance, easy instalments and dedicated after sales service to our customers. Exclusive benefits such as these, help us to strengthen our presence and customer loyalty in the market.

#### Loyalty Programme

Our loyalty programme 'Club Echo' is designed to build relationships with our customers. Club Echo is a unique consumer relationship management initiative which was started by us 14 years ago with an aim to provide a rewarding experience in the luxury retail category. As of December 31, 2021, over 2,76,000 registered members to our Club Echo. Through Club Echo, we understand the buying pattern of our customers and reward them for their loyalty. Club Echo operates as a dynamic incentive scheme which provides benefits to repeat customers based on their cumulative purchasing over time. The database generated through Club Echo gives us access to important information on customers and their buying trends which further enables us to design appropriate reward and communication strategies leading to greater satisfaction and commitment. Club Echo also helps us to generate profitability by reducing servicing costs, reducing price sensitivity, increased spending and favourable recommendations passed on to potential customers. Our customer engagement and loyalty program intend to impart a delightful shopping experience to our patrons and inculcate a lasting and mutually rewarding relationship whilst continually delivering value to our customers. We also have Club Echo outbound call centre at Mohali, Punjab, which helps us to establish direct contact with our customers and pitch occasion specific offers to them over the phone. We utilise the data from our Club Echo to drive highly accurate social media and digital campaigns by targeting known watch customers.

## Data

We capture data across various online and offline touch points. For online, website visitors generate leads for products that they are interested in; further we generate leads via our social media platforms as well. Offline touch points such as our store also share data on product enquiries, sales, Club ECHO (our loyalty program). All this data collected, plus third-party data is used for communications and campaigns e.g. emailers, newsletter, product launches etc. and especially used to run accurately targeted advertisements. Every touchpoint in our platform generates data, based on which we develop customer insights. These insights help us create personalised consumer journeys and drive operational efficiencies adding value to the participants in our ecosystem. We continue to strengthen our data science capabilities to better our merchandising, targeting and product discovery while keeping in mind our customer security and privacy.

## Privacy and Data Protection

We lay a strong emphasis on information security and data privacy of our systems. The foundation of our information security program is our information security policies. These policies set forth the guidelines for protection against security threats to safeguard the integrity of our information systems. The policies are implemented by setting controls

across all platforms and infrastructure using security solutions and a dedicated team that focuses on application, network and system security, as well as security compliance and awareness to ensure that our employees adhere to the policies for the protection of information and assets. We employ appropriate privacy policies to ensure the protection of customer data.

#### Merchandising

The manufacturing of key luxury watch brands is highly concentrated among a limited number of brand owners that are primarily based in Switzerland. Brand owners control distribution through strict, selective distribution retail arrangements and many brands do not permit online distribution. In addition, the owners of luxury watch brands take proactive measures to preserve the exclusivity and rarity value of luxury watches and seek to avoid excess stock in the market. Many owners of luxury watch brands do not have their own stores or retail distribution systems and look to retailers to sell their products through the retailers' stores. They typically grant selected retailers the right to sell their product ranges on a store-by-store basis per country, and work with a limited number of retailers in each country. Typically, such approved stores are announced "as authorised retailer" for public information on the website of respective watch brands.

We follow a centralised procurement process and orders are placed in accordance with norms after consultation with operations team, and brands, and taking into account relevant sales trends. Our annual purchase budgets are derived basis the existing stocks, planned sales and planned closing stocks. The budgets are further divided at store level as per the planned sales. Our ERP (Navision) acts as a control mechanism ensuring purchases are within the defined price norms and budgets. Budgets are reviewed on an ongoing basis to account for deviancy in sales. We purchase the premium and luxury watches only from the third-party brand owners, their subsidiaries or authorised dealers. For procurement through subsidiaries of global watch brands in India, merchandise is received either directly at the stores or in our central office. For all merchandise that is imported by us it is cleared after duty payment and customs approvals and then distributed to the various stores as per requisitions.

We monitor and evaluate the sales and profitability performance of each brand and adjust our future purchasing decisions from time to time to ensure we maintain an updated and relevant product offering for customers. We communicate with our brand partners frequently, providing feedback on current demand for their products, suggesting changes to specific product categories or items and providing insight into future trends.

We engage with most of our luxury watch brand partners on marketing, merchandising product launches and training. Our marketing is often in conjunction with the luxury watch brand owners, with the advertisement carrying both our brand name and the relevant product brand name. We believe that we have been successful in shifting marketing from limited cooperative advertising to sharply focused campaigns for targeted audience, such as brand events. Through our merchandising team, merchandising tools and its long-term relationships with suppliers, we seek to ensure that our inventory is appropriate and that we have the desired inventory depth.

Our merchandising capabilities are underpinned by a customer-centric analytical approach which focuses on store profiling, productivity, trend analyses, seasonal changes, and sales and inventory forecasting through advanced market trend analysis on our ERP software. Our product range structure is defined by store type and product category and is continually refined to match our strategy and market conditions. We also manage our inventory on a store-by-store and brand-by-brand basis, with a focus on monitoring weekly sales and inventory using an inventory planning and forecasting tool run on Navision software, as well as analysing demographics, product attributes, trends and seasonal changes to allow for better planning and forecasting of inventory turn, allocation of space in-store based on profits per metre and more informed decisions based on developing trends (including seasonal merchandising). We also assess the average price of inventory against the average selling price of such inventory to facilitate aligning product ranges to our customers. Our merchandising function enable us to provide feedback to our suppliers on existing inventory and forecasts in advance of ordering additional inventory, to facilitate achieving higher inventory turns and customer satisfaction through availability of products. We continuously seek to improve the turnover of our inventory, limit aged inventory and align the range of our products to match customers' preferences so many months of stock.

#### **Inventory Management**

The majority of our inventory is comprised of premium and luxury watches, which tend to maintain their value over time, making us less dependent on the rapid turnover of inventory. We continuously seek to limit aged inventory and align the range of our products to match customers' preferences and to optimise inventory turn. Our average inventory turn varies depending on the type of product.

We track back order levels together with the sales of inventory and adapt order quantities as appropriate. Our assortment of products for any given brand seeks to have a balanced representation of new products and established good selling models, across various price ranges, and also balanced between male and female models, depending on the product offering of the brand. Further, many brands also have guidelines for 'suggested assortments' and often also link this to some incentives. All these points are taken into consideration in the planning and monitoring of assortments and over all inventory management. When certain products experience a slower rate of sale than expected, we modify the assortment planning to exclude or limit the re-ordering of such products; further such slow-moving stock may then be sold through increased marketing and promotional activities. In some cases, stock can also be returned to suppliers or exchanged for other models. In addition, we also carry some products on consignment, which reduces risks with respect to some new or high value products.

We manage our inventory such that our staff in one store can source an out-of-stock item from any other store across our stores in India in a short period of time. This ensures that the overall use of inventory throughout the system is optimised, and especially that slower moving stock in one geography is used by our stores in other geographies if required.

## Marketing and Advertising

We pursue marketing strategy focused on increasing store footfall and online traffic. We have a dedicated in-house marketing team with over 70 members, constituting of writers, editors, photographers, graphic designers and the like, that is focused on creating and executing our marketing strategy.

Owners of major luxury watch brands invest heavily in marketing. As a luxury watch retailer, we benefit from the increased awareness generated by traditional marketing activities as well as promotional activities, such as watch fairs, exhibitions and flagship store openings. We often collaborate with luxury watch brands, holding events together and running cooperative marketing campaigns (where our brand is paired with the relevant third-party brand's name). With numerous watch brands in our portfolio, it becomes imperative to deploy a set of initiatives that target the right audience and accordingly, we follow a 360° approach towards the customers, providing them with a coherent experience of the horological world.

The Omnichannel marketing approach includes several strategies such as email marketing, search engine marketing, social media marketing, display marketing and blogs. In the digital marketing space, we invest in content-based campaigns. Even across all social media platforms, we have built a following of watch enthusiasts, who constantly engage with our posts. Our website attracts millions of visitors (for the nine months period ended December 31, 2021, our website has been visited by 17 million visitors of which 12 million are first time visitors), which is among the highest globally comparing with other multi brand luxury watch retailers (*Source: Technopak Report*).

Our social media campaigns are supported by our in-house team of photographers and editors that help in delivering the best quality photographs. This is further complemented by a team of digital marketing specialists that enhance the marketing spectrum. We also invest on the google network in search and display marketing. The search engine marketing is a paid tool that helps us capture the intent of the prospective customer that is triggered by search queries on a particular search engine, whereas display marketing achieves the attention of the prospect consumer by employing interactive mediums on the advertisements.

The digital chapter of our marketing strategy also include email marketing, where we curate the latest releases and novelties, with the latest creative in a well-drafted email. This email is further distributed to the list of subscribers that have signed up for the email notifications.

Further expanding on providing and engaging the customers with the information on brands and the timepieces, we employ a team of writers and editors for 'The Watch Guide'. A digital magazine from Ethos Watch Boutiques, the Watch Guide is a leading blog on luxury watches, which covers exciting and inspiring stories from the horological landscape, covering the illustrious backgrounds of some of the biggest brands in horology, and the stories behind their latest and most innovative collections and timepieces. The website also features interviews with big names from the watch industry. We try and always put content and storytelling at the heart of our digital experience.

Apart from the magazine, we organise events and meetups for watch enthusiasts that are specially designed to allow customers to experience these watches in person. Here they can try out these timepieces, and this also allows brands to directly communicate with the buyers and get their feedback.

We employ a strategy of Omnichannel marketing. This includes formulating a strategy that provides the customers with a coherent experience of the product offerings. Apart from a valuable buying experience, our marketing strategy aims at creating and building the current watch retailing landscape in the country.

#### Health, Safety and Environmental Matters

We are committed to ensuring high standards of health, safety and environmental practices in our organisation and our offices. We aim to comply with all applicable health, safety and environmental regulations and other requirements in our operations. During Covid -19 period, we actively undertook to promote health, safety in our workplace by providing support to our employees, such as a helpdesk, vaccination camp and a number of oxygen concentrators, among others. We are committed to ensuring that the appropriate resources are provided, and that appropriate actions are taken, to implement and maintain sustainable health, safety and environmental practices and effective management systems.

#### Our CSR Initiatives

Corporate social responsibility has been important to us, and we are committed to giving back and making a positive social impact. We have undertaken The Million – Tree Project as a part of our CSR initiatives, pursuant to which we have pledged our support to plant one million trees over the 10 years in partnership with responsible organisations.

For the Fiscals 2019, 2020 and 2021 and the six months period ended September 30, 2021, we undertook the following CSR activities:

- contribution of ₹ 10.03 lakhs to Khushii (an NGO registered at New Delhi) for sponsoring 59 (fifty nine) proposed children for their education, mid-day meal, counselling and medical support, stationary and uniform and internal recovery cost (Fiscal 2020);
- SVP Philanthropy Foundation, New Delhi Purchase and distribution of PPE kits (Fiscal 2021);
- Namma Chethana Initiative, through Mumbai International Airport Limited's cafeteria partner Satis Dining; Bengaluru Contribution for serving food packages for Covid suffering people (Fiscal 2021);
- Isha Foundation for their 'Cauvery Calling' project, Coimbatore Tree Plantation (Fiscal 2021);
- Bharatiyam, New Delhi Support for a specific project for forestation of a waste area in Ghaziabad (Fiscal 2021 and six months period ended September 30, 2021); and
- I am Gurgaon, Guragon (Haryana) Champion projects for tree plantation and revival of the environment (Fiscal 2021).

For the Fiscals 2019, 2020 and 2021 and the six months period ended September 30, 2021, our corporate social responsibility expenditure aggregated to ₹ Nil, ₹ 10.03 lakhs, ₹ 16.61 lakhs and ₹ 9.50 lakhs respectively.

#### **Employees**

As of December 31, 2021, we have 410 employees, of which 18% are women. None of our employees are represented by a labour union and we believe that our employee relations are strong. The following table provides a breakdown of our employee base by function as of December 31, 2021:

Function	No. of Employees
Operations	272
Finance	18
Human Resource	11
Digital Team	76
Information Technology	6
Merchandising	19
Marketing	5
Project	3

Our human resource policies focus on recruiting talented and qualified personnel, who we believe integrate well with our current workforce. We endeavour to develop and train our employees in order to facilitate the growth of our operations. We promote teamwork initiatives for our employees. We have in place a rewards and recognition program and conduct regular events to recognize and award employees based on performance and the impact they have made, irrespective of their seniority, department or location. Our employee induction procedures are focussed on taking regular feedback and facilitating interaction between new employees and senior management. We conduct regular training workshops and performance reviews. We have medical and accident insurance for our employees and have also introduced wellness and physical health programs. For the Fiscals 2019, 2020, 2021and six months period ended September 30, 2021, our employee benefits expense were ₹ 3,312.52 lakhs, ₹ 3,317.02 lakhs, ₹ 2,920.31 lakhs and ₹ 1,928.78 lakhs, constituting 7.47%, 7.24%, 7.55% and 8.64% of our revenue from operations.

#### Competition

Our competition for the premium and luxury segment watch retail is mainly from other watch retailers in the country. Most other premium and luxury watch retailers have presence in one or two cities with a few stores and no one enjoys a pan India presence like us. Further, no other retailer has a comparable digital footprint, whether in terms of website traffic or social media following. The only competitor with a pan India retail presence operates at entry level or premium price points.

#### **Intellectual Property**

We are in the process of purchasing our brand-name "ETHOS" and "SUMMIT" from our promoter, KDDL Limited. We have entered into an agreement to sell dated January 1, 2022, with KDDL Limited, for the transfer of brand names, trademarks, trade names logos and all related rights to "Ethos" in our name for an amount of ₹ 3,900 lakhs. Out of ₹ 3,900 lakhs, One third need to be paid by us by March 31, 2022, one third of the payment will be made by us to KDDL Limited when trademark "Ethos" is transferred and remaining amount is to be paid when trade mark "Summit" is transferred and registered in our favor.

## Insurance

Our Company maintains insurance to cover risks associated with the ordinary operation of its business, including losses caused to stock and furniture by fire and burglary, losses caused by commercial crime, losses to our electronic equipment and directors' and officers' liability. We also maintain insurance policies for, among others, commercial general liability and product recall and group personal accident and medical claim insurance covering our employees. We insure our offices, warehouse, stores and vehicles against such hazards as fire, explosion, theft, hurricanes, flood and accidents. We also insure buildings when they are not insured under leasehold arrangements by the landlord. All policies are underwritten with reputable insurance providers, and we conduct periodic reviews of our insurance coverage, both in terms of coverage limits and deductibles. We believe that our insurance coverage is sufficient for the risks associated with our operations. However, no assurances can be given that this coverage will be sufficient to cover the cost of defence or damages in the event of a significant claim.

## **Properties**

As of December 31, 2021, we operated entirely out of leased premises. We operate on leasehold basis for our offices, warehouses and physical stores in India, and while we do not own the underlying property, we invest in furniture,

fixtures and equipment, IT infrastructure. Typically, the term of our leases ranges from eleven months to nine years, and we are required to pay security deposits, specified monthly rentals and common area maintenance charges for the duration of the relevant agreement, subject to periodic adjustments at agreed rates. Our corporate office is being used on a lease basis. For further details relating to risks arising from leased premises, please refer to "Risk Factor - The premises of all our stores and warehouses are leased. If we fail to renew these leases on competitive terms or if we are unable to manage our lease rental costs, our results of operations would be materially and adversely affected." on page 42 of this Draft Red Herring Prospectus.

## KEY REGULATIONS AND POLICIES

The following is an overview of the certain sector specific Indian laws and regulations which are relevant to our business. The tax related statutes and applicable shops and establishment statutes, labour laws and other miscellaneous regulations and statutes apply to us as they do to any other Indian company.

The information detailed in this chapter has been obtained from various statutes, regulations and/or local legislations and the bye laws of relevant authorities that are available in the public domain. The description of laws and regulations set out below may not be exhaustive and is only intended to provide general information to the investors and are neither designed nor intended to substitute for professional legal advice. For details of government approvals obtained or applied for by the Company, see "Government and Other Approvals" on page 401. The statements below are based on the current provisions of the Indian law, which are subject to amendments or modification by subsequent legislative actions, regulatory, administrative, quasi-judicial, or judicial decisions.

#### Shops and Establishments Legislations

Under the provisions of local shops and establishments legislations applicable in the states in which such establishments are set up, establishments are required to be registered. Such legislations regulate the working and employment conditions of the workers employed in shops and establishments including commercial establishments and provide for fixation of working hours, rest intervals, overtime, holidays, leave, termination of service, maintenance of shops and establishments and other rights and obligations of the employers and employees. Our offices, stores and warehouses have to be registered under the shops and establishments legislations of the states where they are located.

#### Bureau of Indian Standards Act, 2016

Bureau of Indian Standards Act, 2016 provides for the establishment of the Bureau of Indian Standards ("**BIS**") for the development of the activities, inter alia, standardisation, conformity assessment and quality assurance of goods, articles, processes, systems and services, and for matters connected therewith and incidental thereto.

Functions of the BIS include, inter alia, (a) recognizing as an Indian standard, with the prior approval of the Central Government, the mark of any international body or institution at par with the standard mark, for such goods, articles, process, system or service in India or elsewhere; (b) specifying a standard mark to be called the Bureau of Indian Standards Certification Mark which shall be of such design and contain such particulars as may be prescribed to represent a particular Indian standard; (c) providing training services in relation to inter alia, quality management, standards, conformity assessment; (d) publishing Indian standards; promotion of safety in connection with any goods, article, process, system or service; and (e) any such other functions as may be necessary for promotion, monitoring and management of the quality of goods, articles, processes, systems and services and to protect the interests of consumers and other stakeholders.

#### Legal Metrology Act, 2009

The Legal Metrology Act, 2009 (the "L.M. Act") governs the standards/units/denominations used for weights and measures as well as for goods which are sold or distributed by weight, measure or number. It also states that any transaction/contract relating to goods/class of goods shall be as per the weight/measurement/numbers prescribed by the L.M. Act. Moreover, the L.M. Act prohibits any person from quoting any price, issuing a price list, cash memo or other document, in relation to goods or things, otherwise than in accordance with the provisions of the L.M. Act. The specifications with respect to the exact denomination of the weight of goods to be considered in transactions are contained in the Rules made by each state. The Act also provides for Legal Metrology (General) Rules, 2011, which may be followed for due compliance if the respective state does not provide for Rules in this regard.

Additionally, the Act provides for the following penalties in case of contravention of certain provisions of the Act:

- 1. Penalty for use of weight, measure or numeration in contravention of the Act;
- 2. Penalty for alteration or tampering with the weight or measure;

- 3. Penalty for making a transaction, deal or contract in contravention of the Act;
- 4. Penalty for the buyer (buying in excess of the quantity specified, or price paid for) and seller (selling less than the quantity specified, or price paid for).

#### Laws relating to Country of Origin

Currently, the Legal Meteorology (Packaged Commodities) Rules, 2011 ("Packaged Commodity Rules") require a declaration of 'country of origin' or 'country of manufacture' or 'country of assembly' on the imported products. This is aimed at curbing false and misleading claims by the brands to deceive the customers, as also to give complete information of the product to a potential buyer. The Packaged Commodity Rules were vide an amendment made applicable to the product listing information on ecommerce platforms and inter alia, mandates the specification of Country of Origin on the product listing page. Demands for specifying the Country of Origin ("COO") of products sold online has gained ground in view of Prime Minister's vision "Make in India". The Government had asked ecommerce entities to adhere to the Packaged Commodity Rules and display Country of Origin of products listed on their platform/s by August 1, 2020. In the recently draft of proposed amendment to the Consumer Protection (E-Commerce) Rules, 2020, inter alia, requires and e-commerce entity that offers imported goods or services for sale, to identify goods based on their country of origin, provide a filter mechanism on their e-commerce website and display notification regarding the origin of goods at the pre-purchase stage, at the time of goods being viewed for purchase, suggestions of alternatives to ensure a fair opportunity for domestic goods and further to provide ranking for goods and ensure that the ranking parameters do not discriminate against domestic goods and seller.

#### The Information Technology Act, 2000

The Information Technology Act, 2000 (the "IT Act") was enacted on June 9, 2000, with the aim to provide legal recognition to transactions carried out by means of electronic commerce or electronic exchange of data or through other electronic means. It was enacted in furtherance of resolution A/RES/51/162 dated the January 30, 1997, of the General Assembly of the United Nations, which recommended taking into consideration the Model Law on Electronic Commerce adopted by the United Nations Commission on International Trade Law. The IT Act provides recognition to digital signature and electronic signature, lays down provisions for electronic governance and makes provisions for security measures in relation to electronic records. The Information Technology (Amendment) Act, 2008, which amended the IT Act, facilitates electronic commerce by recognizing contracts concluded through electronic means, protects intermediaries in respect of third-party information liability and creates liability for failure to protect sensitive personal data and information ("SPDI").

Additionally, the IT Act also empowers the Government of India ("GoI") to direct any of its agencies to intercept or decrypt any information in the interest of sovereignty, integrity, and security of India, among other things. The Information Technology (Procedure and Safeguards for Blocking for Access of Information by Public) Rules, 2009 specifically permit GoI to block access of any information generated, transmitted, received, stored or hosted in any computer resource by the public, the reasons for which are required to be recorded by it in writing.

The IT Act prescribes punishment for publishing or transmitting obscene material in electronic form. The IT Act also imposes civil as well as criminal liability for various acts or offences, including, among others, tampering of computer source documents, unauthorized access of a computer system, breach of confidentiality and privacy, disclosing information in breach of a lawful contract, causing damage to a computer system and cyber-terrorism. The IT Act further imposes liability on a body corporate that possesses or handles any SPDI in a computer resource owned, controlled, or operated by it and if it is negligent is taking adequate security measures in relation to such SPDI. The provisions of the IT Act have extraterritorial jurisdiction and also apply to offences or contraventions outside India, so long as the act or conduct constituting such offence involves a computer, computer system or computer network located in India.

The Information Technology (Reasonable Security Practices and Procedures and Sensitive Personal Data or Information) Rules, 2011

In April 2011, the Department of Information Technology, Ministry of Electronics and Information Technology, GoI,

in exercise of its power to formulate rules with respect to reasonable security practices and procedures and sensitive personal data, notified the Information Technology (Reasonable security practices and procedures and sensitive personal data or information) Rules, 2011 (the "**Data Protection Rules**") in respect of Section 43A of the IT Act, which prescribes directions for the collection, disclosure, transfer and protection of SPDI by a body corporate or any person acting on behalf of a body corporate.

The Data Protection Rules define personal information to be any information that relates to a natural person, which, either directly or indirectly, in combination with other information available with a body corporate, is capable of identifying such natural person. SPDI, on the other hand, is any such personal information which relates to, among others, biometric information, financial information, physical, psychological and mental health condition and medical records of a natural person.

Under the provisions of the Data Protection Rules, a body corporate which seeks SPDI is required to have a privacy policy in place, which should be made accessible to persons providing such information. The body corporate possessing such information should not retain it for longer than it is required to be retained and should keep it secured. Any usage of such information or disclosure to a third party by a body corporate is subject to consent of the person who has provided such information. The Data Protection Rules also require body corporates to have a comprehensive documented information security program and information security policies in place so as to comply with reasonable security practices and procedures under the Data Protection Rules. Such compliance is also deemed to have been completed if the body corporate has implemented the International Standard IS/ISO/IEC 27001 on "Information Technology - Security Techniques - Information Security Management System — Requirements".

#### Information Technology (Intermediary Guidelines and Digital Media Ethics Code) Rules, 2021

The Ministry of Electronics and Information Technology, GoI, notified the Information Technology (Intermediary Guidelines and Digital Media Ethics Code) Rules, 2021 (the "Intermediary and Digital Media Rules") on February 25, 2021, in supersession of the Information Technology (Intermediary Guidelines) Rules, 2011. The Intermediary and Digital Media Rules make provisions in relation to intermediaries, social media intermediaries and significant social media intermediaries. The Intermediary and Digital Media Rules impose due diligence obligations in relation to all such intermediaries, including the duty to publish rules and regulations, the privacy policy and the user agreement for access to or usage of the intermediary's computer resource by any person. Such rules and regulations, privacy policies and user agreements are required to inform the user of the computer resource to not engage in certain information which includes, among others, information that is in violation of law, or impersonates another person, is defamatory or obscene. The intermediaries are further required to take reasonable measures to ensure that the reasonable security practices and procedures under the Data Protection Rules are followed. All intermediaries are also required to establish a mechanism to redress grievances and publish details of the grievance officer. An intermediary that fails to observe the Intermediary and Digital Media Rules could be punished under applicable law, including the IT Act and the Indian Penal Code, 1860.

#### The Personal Data Protection Bill, 2019

The Personal Data Protection Bill, 2019 (the "Personal Data Protection Bill") was introduced in the lower house of the Indian Parliament on December 11, 2019. It seeks to provide an all-encompassing law for the protection of processing of personal data of an individual by entities and provides for the establishment of a national-level data protection authority. In doing so, the Personal Data Protection Bill seeks to amend the IT Act. The data protection authority will be empowered to prevent misuse of personal data and ensure compliance with the law. In addition, similar to the Data Protection Rules currently in force, the Personal Data Protection Bill provides for a separate classification of sensitive personal data. It is aimed at governing personal data possessed by the GoI, companies incorporated in India as well as foreign companies that deal with personal data of individuals in India. The Personal Data Protection Bill further sets out rights of individuals, grounds for dealing with personal data and prescribes punishment for offences such as processing or transferring personal data in contravention of the Personal Data Protection Bill.

The Personal Data Protection Bill is currently being reviewed by the standing committee of the Indian Parliament, which is scheduled to submit its report during the winter session of the Indian Parliament this year. The Personal Data Protection Bill remains pending before the Indian Parliament and may be enacted in its current form or with amendments in due course.

## Draft E-Commerce Policy, 2019 ("2019 Draft Policy")

In March 2019, the DPIIT had invited comments from stakeholders and the public on the 2019 Draft Policy. Among other items, the 2019 Draft Policy proposed that measures should be taken to regulate cross-border data flow, establish a level playing field for domestic and foreign e-commerce players, boost sale of domestic products through e-commerce, and generally regulate e-commerce in India. DPIIT is currently working on a revised draft policy.

## Indian Contract Act, 1872

The Indian Contract Act, 1872 codifies the way in which a contract may be entered into, executed, implementation of the provisions of a contract and effects of breach of a contract. A person is free to contract on any terms he chooses. The Contract Act consists of limiting factors subject to which contract may be entered into, executed and the breach enforced. It provides a framework of rules and regulations that govern formation and performance of contract. The contracting parties themselves decide the rights and duties of parties and terms of agreement. The Indian Contract Act also governs the conditions for validity of contracts formed through electronic means and accordingly, the terms of service, privacy policy and return policies of any online platform are legally binding agreements and often governed by the provisions of the Indian Contract Act, 1872. However, the law is not updated yet to deal with electronic contracts, where there is absence of online signatures.

#### Companies Act, 2013

The Companies Act, 2013, has replaced the Companies Act, 1956 in a phased manner. The Act received the assent of the President of India on August 29, 2013.

The Companies Act primarily regulates the formation, financing, functioning, and restructuring of separate legal entity as companies. The provisions of the Act state the eligibility, procedure, and execution for various functions of the company, the relation and action of the management and that of the shareholders. The law laid down transparency, corporate governance, and protection of shareholders & creditors. The Companies Act plays the balancing role between these two competing factors, namely, management autonomy and investor protection.

#### Prevention of Money Laundering Act, 2002 ("PMLA")

In order to prevent money laundering activities, the PMLA was enacted which seeks to prevent money laundering to provide for confiscation of property derived from, or involved in money laundering, and for incidental matters connected therewith. The PMLA empowers certain officers of the Directorate of Enforcement to carry out investigations in cases involving offence of money laundering and, also to attach the property involved in money laundering. The Act prescribes that any person found guilty of money-laundering shall be punishable with rigorous imprisonment from three years to seven years and where the proceeds of crime involved relate to any offence under paragraph 2 of Part A of the Schedule (Offences under the Narcotic Drugs and Psychotropic Substance Act, 1985), the maximum punishment may extend to 10 years instead of 7 years.

#### Laws relating to employment

The employment of workers, depending on the nature of activity, is regulated by a wide variety of generally applicable labour laws. The following is an indicative list of labour laws which may be applicable to our Company due to the nature of its business activities:

- Apprentices Act, 1961;
- Contract Labour (Regulation and Abolition) Act, 1970;
- Employee's Compensation Act, 1923;
- Employees' Provident Funds and Miscellaneous Provisions Act, 1952;
- Employees' State Insurance Act, 1948;
- Employment Exchanges (Compulsory Notification of Vacancies) Act, 1959;
- Equal Remuneration Act, 1976;
- Minimum Wages Act, 1948;

- Payment of Bonus Act, 1965;
- Payment of Gratuity Act, 1972;
- Payment of Wages Act, 1936;
- Sexual Harassment of Women at Workplace (Prevention, Prohibition and Redressal) Act, 2013; and
- Maternity Benefit Act, 1961.

The Occupational Safety, Health and Working Conditions Code, 2020 (enacted by the Parliament of India and assented to by the President of India) will come into force on such date as may be notified in the official gazette by the Central Government and different dates may be appointed for different provisions of the Occupational Safety, Health and Working Conditions Code, 2020. Once effective, it will subsume, inter alia, the Factories Act, 1948, the Inter-State Migrant Workmen (Regulation of Employment and Conditions of Service) Act, 1979, the Building and Other Construction Workers (Regulation of Employment and Conditions of Service) Act, 1996 and the Contract Labour (Regulation & Abolition) Act, 1970.

The Government of India enacted 'The Code on Social Security, 2020' which received the assent of the President of India. The provisions of this code will be brought into force on a date to be notified by the Central Government, with certain of the provisions thereunder notified already. The code proposes to subsume, inter alia, the Employee's Compensation Act, 1923, the Employees' State Insurance Act, 1948, the Employees' Provident Funds and Miscellaneous Provisions Act, 1952, the Maternity Benefit Act, 1961 and the Payment of Gratuity Act, 1972. The Ministry of Labour and Employment, Government of India has notified the draft rules relating to Employee's Compensation under the Code on Social Security, 2020 on June 3, 2021, inviting objections and suggestions, if any, from the stakeholders. Further, draft rules under the Code on Social Security, 2020 were notified on November 13, 2020. The draft rules propose to subsume, inter alia, the Employees' State Insurance (Central) Rules, 1950, and the Payment of Gratuity (Central) Rules, 1972.

The Industrial Relations Code, 2020 received the assent of the President of India on September 28, 2020, and it proposes to subsume three existing legislations, namely, the Industrial Disputes Act, 1947, the Trade Unions Act, 1926, and the Industrial Employment (Standing Orders) Act, 1946. The provisions of this code will be brought into force on a date to be notified by the Central Government.

The Government of India enacted 'The Code on Wages, 2019' which received the assent of the President of India. The code proposes to subsume the Equal Remuneration Act, 1976, the Minimum Wages Act, 1948, the Payment of Bonus Act, 1965 and the Payment of Wages Act, 1936. The provisions of this code will be brought into force on a date to be notified by the Central Government, with certain of the provisions thereunder notified already. In pursuance of the code, the Code on Wages (Central Advisory Board) Rules, 2021 have been notified, which prescribe, inter alia, the constitution and functions of the Central Advisory Board set up under the Code on Wages, 2019.

#### **Consumer Laws**

## The Consumer Protection Act, 2019

The Consumer Protection Act, 2019 (the "Consumer Protection Act") was enacted with the aim to provide protection to consumers and facilitate efficient resolution of consumer disputes. It replaced the erstwhile Consumer Protection Act, 1986. The Consumer Protection Act seeks to protect consumers who buy goods or avail services through offline or online transactions. The Consumer Protection Act broadly lists down six consumer rights, which include, among others, the right to be protected against marketing of goods products or services which are hazardous to life and property, right to be informed about quality and standard of goods, products and services in order to protect the consumer against unfair trade practices, right to seek redress against unfair or restrictive trade practices or unscrupulous exploitation of consumers as well as the right to consumer awareness. The scope of unfair trade practices has been expanded to include representations or statements by means of electronic record. The Consumer Protection Act further provides for the establishment of consumer protection councils, a central consumer protection authority, and consumer disputes redress commissions, and lays down scope of powers and responsibilities of all such bodies. It also provides for mediation as an alternate dispute resolution mechanism for the resolution of consumer disputes and makes provisions for the establishment of a consumer mediation cell.

The Consumer Protection Act provides for punishment of offences including non-compliance by any person with

directions of the central consumer protection authority, or for false or misleading advertisement or for offences in relation to, among others, the manufacture, sale and storage of adulterants or spurious goods. Offences under the Consumer Protection Act are punishable with fines as well as imprisonment.

#### The Consumer Protection (E-Commerce) Rules, 2020

The Consumer Protection (E-commerce) Rules, 2020 (the "E-commerce Rules"), enacted pursuant to the Consumer Protection Act, include provisions regulating e-commerce transactions involving goods or services, including the marketing, sale and purchase of such goods or services. The E-Commerce Rules set out obligations for e-commerce entities in relation to consumers and users of e-commerce platforms. The E-commerce Rules prescribe duties of e-commerce entities, liabilities of marketplace e-commerce entities, duties of sellers on marketplace and duties and liabilities of inventory e-commerce entities. The E-Commerce Rules also apply to ecommerce entities which are not established in India but which systematically offer goods or services to consumers in India. The provisions of the Consumer Protection Act apply in respect of any violation of the provisions of the E-Commerce Rules.

The E-Commerce Rules were amended in May 2021 pursuant to which, certain e-commerce entities, including, among others, those which are a company incorporated in India or a foreign company under the Companies Act, 2013, are required to appoint a nodal officer or an alternate senior designated functionary who is resident in India, to ensure compliance with the provisions of the Consumer Protection Act and the rules made pursuant to the Consumer Protection Act. The Department of Consumer Affairs, Ministry of Consumer Affairs, Food and Public Distribution, GoI, has proposed further changes to the E-Commerce Rules and invited public views/ comments on the proposed amendments until July 21, 2021.

#### **Intellectual Property Laws**

Intellectual property in India enjoys protection under both common law and statutes. Under statutes, India provides for patent protection under the Patents Act, 1970, copyright protection under the Copyright Act, 1957 and trademark protection under the Trade Marks Act, 1999. These enactments provide for the protection of intellectual property by imposing civil and criminal liability for infringement. In addition to the domestic laws, India is party to several international intellectual property related instruments including the Patent Cooperation Treaty, 1970, the Paris Convention for the Protection of Industrial Property, 1883, the Berne Convention for the Protection of Literary and Artistic Works, 1886, the Universal Copyright Convention adopted at Geneva in 1952, the International Convention for the Protection of Performers, Producers of Phonograms and Broadcasting Organizations, 1961, and as a member of the World Trade Organisation, India also is a signatory to the Agreement on Trade Related aspects of Intellectual Property Rights ("TRIPS").

#### Copyright Act, 1957 and the rules thereunder

The Copyright Act, 1957, along with the Copyright Rules, 1958, (collectively, "Copyright Laws") serve to create property rights for certain kinds of intellectual property, generally called works of authorship. The Copyright Laws protect the legal rights of the creator of an 'original work' by preventing others from reproducing the work in any other way. The intellectual property protected under the Copyright Laws includes literary works, dramatic works, musical works, artistic works, cinematography, and sound recordings. The Copyright Laws prescribe fine, imprisonment or both for violations, with enhanced penalty on second or subsequent convictions. While copyright registration is not a prerequisite for acquiring or enforcing a copyright in an otherwise copyrightable work, registration constitutes prima facie evidence of the particulars entered therein and may expedite infringement proceedings and reduce delay caused due to evidentiary considerations. Upon registration, the copyright protection for a work exists for a period of 60 years following the demise of the author. Reproduction of a copyrighted work for sale or hire, issuing of copies to the public, performance or exhibition in public, making a translation of the work, making an adaptation of the work and making a cinematograph film of the work without consent of the owner of the copyright are all acts which expressly amount to an infringement of copyright.

## The Patents Act, 1970 (the "Patents Act")

The Patents Act governs the patent regime in India. Being a signatory to the TRIPS, India is required to recognize

product patents as well as process patents. In addition to the broad requirement that an invention satisfy the requirements of novelty, utility and non-obviousness in order for it to avail patent protection, the Patents Act further provides that patent protection may not be granted to certain specified types of inventions and materials even if they satisfy the above criteria. Section 39 of the Patents Act also prohibits any person resident in India from applying for a patent for an invention outside India without making an application for a patent for the same invention in India. The term of a patent granted under the Patents Act pursuant to Section 53 is for a period of twenty years from the date of filing of the application for the patent. A patent shall cease to have effect if the renewal fee is not paid within the period prescribed for the payment of such renewal fee. Further, the Patents Act also provides for the recognition of product patents in respect of food, medicine and drugs; that import of patented products will not be considered as an infringement; and that under certain circumstances, the burden of proof in case of infringement of process patents may be transferred to the alleged infringer.

## The Trademarks Act, 1999 ("Trademarks Act")

The Trademarks Act provides for the application and registration of trademarks in India for granting exclusive rights to marks such as a brand, label and heading and obtaining relief in case of infringement. The Trademarks Act also governs the statutory protection of trademarks and also prohibits any registration of deceptively similar trademarks or chemical compounds, among others. Indian law permits the registration of trademarks for both goods and services. It also provides for infringement, falsifying and falsely applying for trademarks. Under the provisions of the Trademarks Act, an application for trademark registration may be made before the Trademark Registry by any person claiming to be the proprietor of a trade mark, whether individual or joint applicants, and can be made on the basis of either actual use or intention to use a trademark in the future. Once granted, a trademark registration is valid for 10 years unless cancelled, subsequent to which, it can be renewed. If not renewed, the mark lapses and the registration are required to be restored. Further, pursuant to the notification of the Trademark (Amendment) Act, 2010 simultaneous protection of trademark in India and other countries has been made available to owners of Indian and foreign trademarks. The Trademark (Amendment) Act, 2010 also seeks to simplify the law relating to transfer of ownership of trademarks by assignment or transmission and to conform Indian trademark law to international practice. Design Act, 2000 is an Act to consolidate and amend the law relating to the protection of designs which came into force on May 11, 2001. Design Act is a complete code in itself and is statutory in nature and protects new or original designs from getting copied which cause loss to the proprietor. The proprietor upon registration gets 'copyrights in design' for the period of 10 years from the date of registration which can be renewed for a second period of five years, before the expiration of original period of 10 years. The controller registers a design under this Act after verifying that the design of any person, claiming to be the proprietor, is the new or original design not previously published anywhere in any country and is not against any public policy or morality. Any obvious or fraudulent imitation of a design, which is already registered, without the consent of its proprietor, is unlawful. It also prohibits the import of any material which closely resembles a registered design.

## The Design Act, 2000

It is an Act to consolidate and amend the law relating to the protection of designs which came into force on May 11, 2001. Design Act is a complete code in itself and is statutory in nature and protects new or original designs from getting copied which cause loss to the proprietor. The proprietor upon registration gets 'copyrights in design' for the period of 10 years from the date of registration which can be renewed for a second period of five years, before the expiration of original period of 10 years. The controller registers a design under this Act after verifying that the design of any person, claiming to be the proprietor, is the new or original design not previously published anywhere in any country and is not against any public policy or morality. Any obvious or fraudulent imitation of a design, which is already registered, without the consent of its proprietor, is unlawful. It also prohibits the import of any material which closely resembles a registered design.

#### **Environmental Laws**

The three major statutes in India which seek to regulate and protect the environment against pollution related activities in India are the Water (Prevention and Control of Pollution) Act, 1974, the Air (Prevention and Control of Pollution) Act, 1981 and the Environment Protection Act, 1986, each as amended from time to time.

## Foreign Exchange Laws

The primary exchange control legislation in India is the Foreign Exchange Management Act, 1999 (the "FEMA"). Pursuant to FEMA, the GoI and the RBI have promulgated various regulations, rules, circulars and press notes in connection with various aspects of foreign exchange control.

#### Foreign Investment in India

The FEMA, the FEMA Non-debt Rules, and the Consolidated FDI Policy (effective from October 15, 2020) (the "**FDI Policy**") issued by the Department for Promotion of Industry and Internal Trade, Ministry of Commerce and Industry, GoI (the "**DPIIT**"), together govern foreign investment in India. The FDI Policy subsumes and supersedes all press notes/ press releases/ clarifications/ circulars issued by the DPIIT which were in force as of October 15, 2020. In terms of FDI Policy, FDI to an extent of 51% is allowed in multi brand retail trading with government approval. In addition, the Foreign Exchange Management (Mode of Payment and Reporting of Non-Debt Instruments) Regulations, 2019 regulate the mode of payment and reporting requirements for investment in India by a person resident outside India.

Subject to the FDI Policy, non-resident entities can invest in India, except in prohibited sectors/ activities. However, in furtherance of Press Note 3 of 2020, dated April 17, 2020, and issued by the DPIIT, as consolidated in the FDI Policy, an entity of a country which shares land border with India or where the beneficial owner of an investment into India is situated in or is a citizen of any such country, can only invest with prior approval of the GoI. Moreover, an approval of the GoI will also be required in case of transfer of ownership of any existing or future foreign direct investment in an entity in India, directly or indirectly resulting in the beneficial ownership falling within the above restriction/ purview.

In accordance with the FEMA Non-debt Rules, the total holding by any individual NRI, on a repatriation basis, shall not exceed 5% of the total paid-up equity capital on a fully diluted basis or shall not exceed 5% of the paid-up value of each series of debentures or preference shares or share warrants issued by an Indian company and the total holdings of all NRIs and OCIs put together, on a repatriation or non-repatriation basis, shall not exceed 10% of the total paid-up equity capital on a fully diluted basis or shall not exceed 10% of the paid-up value of each series of debentures or preference shares or share warrant. However, the aggregate ceiling of 10% may be raised to 24% if a special resolution to that effect is passed by the general body of the Indian company.

Further, in terms of the Securities and Exchange Board of India (Foreign Portfolio Investors) Regulations, 2019, the investment in Equity Shares by a single FPI or an investor group (which means multiple entities registered as FPIs and directly or indirectly having common ownership of more than 50% or common control) must be below 10% of our post-Offer Equity Share capital. Further, in terms of the FEMA Non-debt Rules, the total holding by each FPI or an investor group shall be below 10% of the total paid-up Equity Share capital of our Company and the total holdings of all FPIs put together can be up to the sectoral cap applicable to the sector in which our Company operates (*i.e.* up to 51%), as prescribed under the FEMA Non-debt Rules.

#### Regulation of Overseas Direct Investment

The Foreign Exchange Management (Guarantees) Regulations, 2000, as amended and the Foreign Exchange Management (Transfer or Issue of any Foreign Security) Regulations, 2004, as amended, along with the provisions of the Master Directions on Direct Investment by Residents in Joint Ventures (JV) / Wholly Owned Subsidiary Abroad (WOS) issued by the RBI, on January 1, 2016, as amended from time to time (the "**ODI Master Directions**"), are the primary regulations governing overseas direct investments ("**ODIs**") by an Indian party as well as the issuance of guarantees by an Indian party to or on behalf of its non-Indian wholly owned subsidiaries ("**WOS**") or joint ventures ("**JV**").

Pursuant to the ODI Master Directions, an Indian party is permitted to make ODI under the automatic route, as long as such Indian party's total financial commitment does not exceed 400% of its net worth as per its last audited balance sheet. Further, any financial commitment by an Indian party in excess of USD 1 billion (or its equivalent) in a financial year would require prior approval of the RBI.

Under the ODI Master Directions, the "total financial commitment" of an Indian party in all non-Indian JVs and WOSs comprises of:

- (a) 100% of the amount of equity shares and/or compulsorily convertible preference shares;
- (b) 100% of the amount of other preference shares;
- (c) 100% of the amount of loan;
- (d) 100% of the amount of guarantee (other than performance guarantee) issued by the Indian party;
- (e) 100% of the amount of bank guarantees issued by a resident bank on behalf of JV or WOS of the Indian party provided the bank guarantee is backed by a counter guarantee/collateral by the Indian party; and
- (f) 50% of the amount of performance guarantee issued by the Indian party, provided that if the outflow on account of invocation of performance guarantee results in the breach of the limit of the financial commitment in force, prior permission of the RBI is to be obtained before executing remittance beyond the limit prescribed for the financial commitment.

For making any investment or undertaking any financial commitment in an overseas JV or a WOS, the Indian party should make an application in Form ODI with the prescribed enclosures and documents with an authorized dealer bank.

## Competition Act, 2002 (the "Competition Act")

The Competition Act is an act to prevent practices having adverse effect on competition, to promote and sustain competition in markets, to protect the interests of consumers and to ensure freedom of trade in India. The act deals with prohibition of (i) certain agreements such as anti-competitive agreements and (ii) abuse of dominant position and regulation of combinations. No enterprise or group shall abuse its dominant position in various circumstances as mentioned under the Competition Act. The prima facie duty of the Competition Commission of India ("Commission") is to eliminate practices having adverse effect on competition, promote and sustain competition, protect the interests of consumers and ensure freedom of trade. The Commission shall issue notice to show cause to the parties to combination calling upon them to respond within 30 days in case it is of the opinion that there has been an appreciable adverse effect on competition in India. In case a person fails to comply with the directions of the Commission and Director General (as appointed under Section 16(1) of the Competition Act), he shall be punishable with a fine which may extend to ₹100,000 for each day during such failure subject to maximum of ₹10,000,000, as the Commission may determine.

## Foreign Trade (Development and Regulation) Act, 1992 ("FTA") and the Foreign Trade (Regulation) Rules, 1993 and the Foreign Trade Policy, 2015-20

The FTA seeks to increase foreign trade by regulating imports and exports to and from India. It authorizes the government to formulate as well as announce the export and import policy and to keep amending the same on a timely basis. The government has also been given a wide power to prohibit, restrict and regulate the exports and imports in general as well as in specified cases of foreign trade. The FTA read with the Indian Foreign Trade Policy, 2015-20 (extended till March 31, 2022) provides that no person or company can make exports or imports without having obtained an importer exporter code ("IEC") number unless such person or company is specifically exempted. An application for an importer exporter code number has to be made to the Office of the Director General of Foreign Trade, Ministry of Commerce ("DGFT"). An importer-exporter code number allotted to an applicant is valid for all its branches, divisions, units and factories. Failure to obtain the IEC number shall attract penalty under the FTA.

#### Customs Act, 1962 and Customs Tariff Act, 1975

The provisions of the Customs Act, 1962, as amended (the "Customs Act") apply at the time of import or export of goods. Under the Customs Act, the Central Board of Excise and Customs ("CBEC") is empowered to appoint, by notification, inter alia, ports or airports as customs ports or customs airports and places as the Inland Container Depot ("ICD"). Section 45 of the Customs Act lays down that all imported goods unloaded in a customs area shall remain in the custody of the person approved by the Commissioner of Customs until they are cleared for home consumption or warehouse or transshipped. The said Act contains provision for levying the custom duty on imported goods, export goods, goods which are not cleared, goods warehoused or transshipped within 30 days after unloading etc. It also provides for storage of imported goods in warehouses pending clearance, for goods in transit etc., subject to prescribed conditions. The Customs Tariff Act, 1975 provides the rates at which duties of customs will be levied under the Customs Act.

## Laws relating to taxation

In addition to the aforementioned material legislations which are applicable to our Company, some of the tax legislations that may be applicable to the operations of our Company include:

#### Income Tax Act 1961, the Income Tax Rules, 1962, as amended by the Finance Act in respective years

The Income Tax Act ("IT Act") is applicable to every company, whether domestic or foreign whose income is taxable under the provisions of this Act or Rules made there under depending upon its "Residential Status" and "Type of Income" involved. The IT Act provides for the taxation of persons resident in India on global income and persons not resident in India on income received, accruing, or arising in India or deemed to have been received, accrued, or arising in India. Every company assessable to income tax under the IT Act is required to comply with the provisions thereof, including those relating to Tax Deduction at Source, Advance Tax, Minimum Alternative Tax and the like.

#### Central Goods and Services Tax Act, 2017

The Central Goods and Services Tax Act, 2017 (the "GST Act") levies tax on the supply of goods and services throughout India to replace multiple taxes levied by the Central and State Governments on production, supply and sale of goods and providing of services in India, applicable from July 1, 2017. Under the GST Act, goods and services are taxed under five different categories, being 0%, 5%, 12%, 18% and 28%. GST is levied on all transactions such as supply, transfer, purchase, barter, lease, or import of goods and/or services. Transactions made within a single state are levied with Central GST ("CGST") by the Central Government and State GST ("SGST") by the government of that state. For inter-state transactions and imported goods or services, an Integrated GST ("IGST") is levied by the Central Government. GST is a consumption-based tax; therefore, taxes are paid to the state where the goods or services are consumed and not the state in which they were produced.

#### Indian Stamp Act, 1899 and various state specific legislations made thereunder

Under the Indian Stamp Act, 1899 (the "Stamp Act") stamp duty is payable on instruments evidencing a transfer or creation or extinguishment of any right, title, or interest in immovable property. Stamp duty must be paid on all instruments specified under the Stamp Act at the rates specified in the schedules to the Stamp Act. Instruments chargeable to duty under the Stamp Act, which are not duly stamped, are incapable of being admitted in court as evidence of the transaction contained therein and it also provides for impounding of instruments that are not sufficiently stamped or not stamped at all.

## State-specific legislations in relation to professional tax

Professional tax is a tax that is levied by state governments on all individuals who earn a living through any medium. Accordingly, professional tax will be applicable to the Company in accordance with various state specific legislations.

## HISTORY AND CERTAIN CORPORATE MATTERS

## **Brief history of our Company**

Our Company was incorporated as "Kamla Retail Limited" on November 5, 2007, as a public limited company under the provisions of the Companies Act, 1956, and a certificate of incorporation bearing registration no. U52300HP2007PLC030800 was issued by the Assistant Registrar of Companies, Punjab, Himachal Pradesh and Chandigarh. Further, Our Company was granted certificate for commencement of business on November 16, 2007 by the Assistant Registrar of Companies, Punjab, Himachal Pradesh, and Chandigarh. Pursuant to the passing of a necessary resolution in terms of Section 21 of the Companies Act, 1956, and the approval of Central Government, the name of our Company was changed to "Ethos Limited", to better reflect the nature of the business of our Company and a fresh certificate of incorporation dated March 5, 2012, consequent to the change of name, bearing corporate identity number U52300HP2007PLC030800 was issued by the Registrar of Companies, Himachal Pradesh.

As on the date of this Draft Red Herring Prospectus, the registered office of our Company is situated at Plot no. 3, Sector III, Parwanoo 173 220, Himachal Pradesh and the corporate office is situated at Kamla Centre, S.C.O. 88-89, Sector 8-C, Madhya Marg, Chandigarh 160 009.

#### **Changes in the Registered Office**

There has been no change in the registered office of our Company since the date of incorporation.

#### **Main Objects of our Company**

The main objects contained in the Memorandum of Association of our Company are as follows:

- 1. To carry on trade, distribution or retail business in India or abroad through retail formats and including but not limited to hyper markets, super markets, mega stores/discount stores, cash & carry, departmental stores, shoppers plaza, direct to home, phone order and mail order, catalogue through internet and other forms and multi-level channels for all products and services, dealing and acting as franchises under various brand names for all kinds, materials and items including but not limited to watches and their accessories, jewellery, pre-owned or pre-used watches, luxury cars including pre-owned luxury cars, eye-ware, men's accessories including leather products, wallets, bags, belts etc., packaging boxes, cell phones, accessories for cell phones, telecom products, consumer durables, home improvements products, footwear, books and stationery, toys and music and acquiring and running retail centres, entertainment centres including but not limited to multiplexes, cinemas, gaming centres, amusement parks, restaurants and food courts and acquiring of land or building on lease or freehold or any commercial or industrial or residential building for running and management of retail business and to acquire flats, offices and retail spaces for carrying on retail business and to sell them, lease or sublet them and to undertake and execute civil, mechanical, electrical and structural works contracts and sub-contracts in all their respective branches to carry on retailing business.
- 2. To carry on the business of leasing, renting or hiring various products of various brand names of all kinds, including but not limited to watches and their accessories, jewellery, pre-owned or pre-used watches, eyeware, men's accessories including leather products, wallets, bags, belts etc., packaging boxes, cell phones, accessories for cell phones, telecom products, consumer durables, home improvements products, footwear, books and stationery, toys and music through various retail formats or by E-commerce in India or abroad.
- 3. To carry on the business of retailers, distributors, exporters, importers, buyers, dealers, designers, traders and consignment Agent, C&F agent or by E-commerce all types of items and goods including Crystals, crystal wares, glass products, accessories, jewellery, articles, artificial or real made of precious metal or precious stones or any other non-precious material natural or manmade, eatables, Grocery, garments readymade or others apparels and any products made of leather, fashion items and accessories including perfumes and toiletry, furniture and furnishing material including home appliances, white goods, equipments, plant and machinery, components, display articles, writing instruments, medical instruments and appliances or any other articles or goods.

- 4. To carry on the business of buying, selling, indenting, exchanging, converting, assembling, fabricating, altering, importing, exporting, processing or otherwise handling or dealing in Wrist Watches, Watch Cases, Watch Dials, Straps, measuring Instruments, writing instruments, Precision Instruments, Clocks, Time Measuring Devices, Electronic Instruments of all types and descriptions and all components, spares, parts and accessories, materials required directly or indirectly for the manufacturing of the same.
- 5. To manufacture, produce, buy, sell, import, export, exchange and or otherwise deal in all kinds of writing instruments, pens, spectacles, spectacle frames or other fashion accessories, jewellery and or their display packaging materials, containers made of cloth, fabric, jute, plastic, rubber, metals, wood, leather, paper or any other type of synthetic, natural or manmade materials.
- 6. To carry on repairs, service and maintenance of watches, clocks, telecom products, phones, writing instruments, jewellery, crystals, watch accessories, electronic products, fashion accessories, pens, spectacles and spectacles frames and other consumer durables.

# **Amendments to our Memorandum of Association**

Set out below are the amendments to our Memorandum of Association in the last ten (10) years:

Date of Shareholders' Resolution	Nature of amendment
July 23, 2012	Amendment to Clause V of the Memorandum of Association to reflect increase in authorised capital from ₹ 15,00,00,000 (Rupees Fifteen crores) divided into 1,30,50,000 (One crore thirty lakhs fifty thousand) equity shares of ₹10 (Rupees ten) each and 3,00,000 (Three lakhs only) 12%COCPS of ₹65/- (Rupees Sixty-Five) each Equity Shares of ₹10 (Rupees ten) each to ₹ 25,12,00,000 (Rupees twenty-five crores and twelve lakhs) divided into 1,30,50,000 (One crore thirty lakhs fifty thousand) Equity Shares of ₹10 each, 3,00,000 (Three lakhs only) 12%COCPS of ₹65/- (Rupees Sixty-Five) each and 9,20,000 (Nine lakhs and twenty thousand only) 12%CCCPS of ₹ 110 (Rupees One hundred and ten) each.
August 27, 2012	Amendment to Clause V of the Memorandum of Association to reflect increase in authorised capital from ₹ 25,12,00,000 (Rupees twenty-five crores and twelve lakhs) divided into 1,30,50,000 (One crore thirty lakhs fifty thousand) Equity Shares of ₹ 10 (Rupees ten) each, 3,00,000 (Three lakhs only) 12%COCPS of ₹65/- (Rupees Sixty-Five) each and 9,20,000 (Nine lakhs and twenty thousand only) 12%CCCPS of ₹ 110 (One hundred and ten) each to ₹ 28,20,00,000/- (Rupees Twenty-Eight Crores and twenty lakhs only) divided into 1,30,50,000 (One crore thirty lakhs and fifty thousand only) Equity Shares of ₹ 10 (Ten) each, 3,00,000 (Three lakhs only) 12%COCPS of ₹ 65 (Rupees Sixty-Five) each and 12,00,000 (Twelve lakhs only) 12%CCCPS of ₹ 110 (Rupees One hundred and ten) each.
March 2, 2012	Amendment of Clause I of our MOA and all relevant references within the MOA to reflect the change in name of our Company from Kamla Retail Limited to Ethos Limited.
October 30, 2014	Amendment to Clause V of the Memorandum of Association to reflect increase in authorised capital from ₹ 28,20,00,000/- (Rupees Twenty-Eight Crores and twenty lakhs only) divided into 1,30,50,000 (One crore thirty lakhs and fifty thousand only) Equity Shares of ₹ 10 (Rupees Ten) each, 3,00,000 (Three lakhs only) 12%COCPS of ₹ 65 (Rupees Sixty-Five) each and 12,00,000 (Twelve lakhs only) 12%CCCPS of ₹ 110 (One hundred and ten) each to ₹ 35,70,00,120 (Rupees thirty-five crores seventy lakhs and one hundred twenty) divided into 1,30,50,000 (One crore thirty lakhs and fifty thousand only) Equity Shares of ₹ 10 (Rupees Ten) each, 3,00,000 (Three lakhs only) 12%COCPS of ₹ 65 (Rupees Sixty-Five) each, 12,00,000 (Twelve lakhs only) 12%CCCPS of ₹ 110 (Rupees One hundred ten), 5,76,924 (Five lakhs seventy-six thousand nine hundred and twenty-four) 14%CCCPS of ₹ 130 (One hundred thirty) each.
March 9, 2016	Alteration of Clause III(A)(I) of our MOA to include objects relating to renting of watches and its accessories inter alia other products and deletion of other objects clause.
July 7, 2016	Amendment to Clause V of the Memorandum of Association to reflect increase in authorised capital from ₹ 35,70,00,120 (Rupees thirty-five crores seventy lakhs and one hundred twenty) divided into 1,30,50,000 (One crore thirty lakhs and fifty thousand only) Equity Shares of ₹ 10/- (Rupees Ten) each, 3,00,000 (Three lakhs only) 12%COCPS of ₹ 65/- (Sixty-Five) each, 12,00,000 (Twelve lakhs only) 12%CCCPS of ₹ 110 (One hundred ten), 5,76,924 (Five lakhs seventy-six thousand nine hundred and twenty-four) 14% Cumulative Compulsorily Convertible Preference Shares of ₹ 130/- (Rupees One hundred thirty) to ₹ 45,70,00,120 (Rupees Forty-five crores seventy lakhs one hundred

Date of Shareholders'	Nature of amendment
Resolution	
	and twenty only) divided into 1,30,50,000 (One crore thirty lakhs and fifty thousand only) Equity Shares of ₹ 10/- (Rupees Ten) each, 3,00,000 (Three lakhs only) 12%COCPS of ₹ 65/- (Rupees Sixty-Five) each, 12,00,000 (Twelve lakhs only) 12%CCCPS of ₹ 110 (Rupees One hundred ten), 5,76,924 (Five lakhs seventy-six thousand nine hundred and twenty-four) 14%CCCPS of ₹ 130 (One hundred thirty) and 10,00,000 (Ten lakhs) 12% Redeemable Preference Shares of ₹ 100 (Rupees one hundred) each.
November 7, 2016*	Amendment to Clause V of the Memorandum of Association to reflect increase in authorised capital from ₹ 45,70,00,120 (Rupees Forty-five crores seventy lakhs one hundred and twenty only) divided into 1,30,50,000 (One crore thirty lakhs and fifty thousand only) Equity Shares of ₹ 10/- (Rupees Ten) each, 3,00,000 (Three lakhs only) 12%COCPS of ₹ 65/- (Rupees Sixty-Five) each, 12,00,000 (Twelve lakhs only) 12%CCCPS of ₹ 110 (Rupees One hundred ten), 5,76,924 (Five lakhs seventy-six thousand nine hundred and twenty-four) 14%CCCPS of ₹ 130 (Rupees One hundred thirty) and 10,00,000 (Ten lakhs) 12% Redeemable Preference Shares of ₹ 100 (one hundred) each to ₹ 61,40,00,120 (Rupees Forty-six lakhs forty thousand one hundred and twenty) divided into 1,37,50,000 (One crore thirty-seven lakhs and fifty thousand only) Equity Shares of ₹ 10 (Ten) each, 3,00,000 (Three lakhs only) 12%COCPS of ₹ 65 (Rupees Sixty-Five) each, 12,00,000 (Twelve lakhs only) 12%CCCPS of ₹ 110 (Rupees One hundred ten), 5,76,924 (Five lakhs seventy-six thousand nine hundred and twenty-four) 14%CCCPS of ₹ 130 (Rupees One hundred thirty) each 10,00,000 (Ten lakhs) 12% Redeemable Preference Shares for 1 year term of ₹ 100 (Rupees one hundred) each and 15,00,000 (Fifteen lakhs) convertible preference shares of ₹ 100 (one hundred) each.
August 11, 2017*	Amendment to Clause V of the Memorandum of Association for reclassification of authorised capital from ₹ 61,40,00,120 (Rupees Forty-six lakhs forty thousand one hundred and twenty) divided into 1,37,50,000 (One crore thirty-seven lakhs and fifty thousand only) Equity Shares of ₹ 10/- (Rupees Ten) each, 3,00,000 (Three lakhs only) 12%CCCPS of ₹ 65/- (Rupees Sixty-Five) each, 12,00,000 (Twelve lakhs only) 12%CCCPS of ₹ 110 (Rupees One hundred ten), 5,76,924 (Five lakhs seventy-six thousand nine hundred and twenty-four) 14%CCCPS of ₹ 130/- (One hundred thirty) each 10,00,000 (Ten lakhs) 12% Redeemable Preference Shares for 1 year term of ₹ 100 (Rupees one hundred) each and 15,00,000 (Fifteen lakhs) convertible preference shares of ₹ 100 (Rupees one hundred) each to ₹ 61,40,00,120 (Rupees Sixty-one crores forty thousand one hundred and twenty) divided into 1,57,00,000 (One crore fifty-seven lakhs only) Equity Shares of ₹ 10/- (Rupees Ten) each, 12,00,000 (Twelve lakhs only) 12%CCCPS of ₹ 110 (Rupees One hundred ten), 5,76,924 (Five lakhs seventy-six thousand nine hundred and twenty-four) 14%CCCPS of ₹ 130/- (Rupees One hundred thirty) each, 10,00,000 (Ten lakhs) 12% Redeemable Preference Shares for 1 year term of ₹ 100 (Rupees one hundred) each and 15,00,000 (Fifteen lakhs) convertible preference shares of ₹ 100 (Rupees one hundred) each
February 5, 2018*	Amendment to Clause V of the Memorandum of Association for reclassification of authorised capital from ₹ 61,40,00,120 (Rupees Sixty-one crores forty thousand one hundred and twenty) divided into 1,57,00,000 (One crore fifty-seven lakhs only) Equity Shares of ₹ 10/- (Rupees Ten) each, 12,00,000 (Twelve lakhs only) 12%CCCPS of ₹ 110 (Rupees One hundred ten), 5,76,924 (Five lakhs seventy-six thousand nine hundred and twenty-four) 14%CCCPS of ₹ 130/- (Rupees One hundred thirty) each, 10,00,000 (Ten lakhs) 12% Redeemable Preference Shares for 1 year term of ₹ 100 (Rupees one hundred) each and 15,00,000 (Fifteen lakhs) convertible preference shares of ₹ 100 (Rupees one hundred) each to ₹ 61,40,00,120 (Rupees Sixty-one crores forty thousand one hundred and twenty) divided into 3,07,00,000 (Three crore seven lakhs only) Equity Shares of ₹ 10 (Rupees ten) each, 5,76,924 (Five lakhs seventy six thousand nine hundred and twenty four) 14%CCCPS of ₹ 130 (Rupees One hundred thirty) each, 12,00,000 (Twelve lakhs only) 12%CCCPS of ₹ 110 (Rupees One hundred ten) each, 10,00,000 (Ten lakhs only) 12% non-cumulative redeemable preference Shares of ₹ 100 (Rupees one hundred) each.
January 18, 2022	Alteration of Clause III(A)(I) of our MOA to include objects relating to sale of luxury cars including pre owned luxury cars.

<sup>\*</sup>Due to the issues in the technical functionality of the RoC, Himachal Pradesh, the authorised capital of our Company is being reflected as ₹45,70,00,120 (Rupees forty five crores seventy lakhs and one hundred and twenty only) on Ministry of Corporate Affairs' website, we understand that rectification of the same is in progress and correct authorised share capital of ₹61,40,00,120 (Rupees sixty one crores forty lakhs one hundred and twenty only) of our Company which will be reflected on MCA portal in due course

# Major events in our history and milestones

The table below sets forth the key events in the history of our Company:

Calendar Year	Major Achievements
2007	Incorporation of Kamla Retail Limited as a public limited company.
2008	Transfer of retail business of KDDL to our Company
2009	Inaugurated retail shop at Indira Gandhi International Airport, New Delhi
2010	Amalgamation of Mahen Boutiques Limited into Kamla Retail Limited
2011	Ethos launched "Ethos Westminster"- Its first clock boutique in India at UB City, Bangalore
2012	Change of name of the company from Kamla Retail Limited to Ethos Limited.
2018	Club Echo - 2 lakhs members
2019	Initiation of flagship store
2020	Landmark of 50 stores within the country
2021	Introduction of pre-owned watches in Delhi
2021	Initiation of dedicated service centre in Delhi

# **Awards and Recognition**

As on the date of this Draft Red Herring Prospectus, our Company has not received any awards and recognitions.

#### **Accreditations and Certifications**

As on the date of this Draft Red Herring Prospectus, our Company has not received any accreditations and certifications.

# **Holding Company**

As on the date of this Draft Red Herring Prospectus, KDDL Limited, one of our Promoters, is our holding company. For details, see "*Our Promoters and Promoter Group*" beginning on page 248.

# **Subsidiary of our Company**

As on the date of this Draft Red Herring Prospectus, our Company has one wholly owned subsidiary body corporate namely, Cognition Digital LLP. For further details on our subsidiary, please refer "Our Subsidiary and Joint Venture" on page 223.

## Joint Venture/Associate of our Company

As on the date of this Draft Red Herring Prospectus, our Company has one joint venture namely, Pasadena Retail Private Limited. For further details on our subsidiary, please refer "Our Subsidiary and Joint Venture" on page 223.

# **Time or Cost Overruns**

Our Company has not experienced any instances of time / cost overrun as such.

## Lock-out and strikes

As on the date of this Draft Red Herring Prospectus, there have been no lock-outs or strikes at any time in our Company.

# Injunctions or restraining order against our Company

There are no injunctions or restraining orders against our Company.

#### **Revaluation of assets**

Our Company has not undertaken any revaluation of its assets since incorporation.

# Defaults or rescheduling/restructuring of borrowings with financial institutions/banks and conversion of loans into equity

There have been no defaults or rescheduling/restructuring of borrowings with financial institutions / banks in respect of borrowings of our Company.

Details regarding material acquisition or divestment of business/undertakings, mergers, amalgamations and revaluation of assets in the last ten (10) years

Scheme of arrangement between KDDL Limited and Ethos Limited earlier known as Kamla Retail Limited approved by Hon'ble High Court of Himachal Pradesh at Shimla

The High Court of Himachal Pradesh, Shimla vide its order dated November 3, 2008, sanctioned the scheme of arrangement between KDDL Limited and Ethos Limited earlier known as Kamla Retail Limited i.e. under Sections 391 and 394 of the Companies Act, 1956 ("Scheme").

Prior to the Scheme, our Promoter - KDDL Limited was carrying on the retail business of luxury swiss brands watches under the trade name of 'ETHOS' since 2003. Later on, keeping in view the increasing size of retail business and better administrative control, the retail division was hived off from the holding Company into a body corporate under the name and style of 'Kamla Retail Limited' in the year 2008.

Pursuant to the Scheme, all the business, undertakings, activities, properties except trademark of 'Ethos' and 'Kamla', assets, and liabilities pertaining to retail division of KDDL Limited were transferred and vested in 'Kamla Retail Limited'.

Scheme of Amalgamation of Mahen Boutiques Limited with Ethos Limited earlier known as Kamla Retail Limited as approved by Hon'ble High Court of Himachal Pradesh at Shimla.

The High Court of Himachal Pradesh, Shimla vide its order dated November 2, 2010, sanctioned a scheme of amalgamation of Mahen Boutiques Limited with Kamla Retail Limited under Sections 391 and 394 of the Companies Act, 1956 ("Scheme").

Prior to the Scheme, Mahen Boutiques Limited was in the same business as Kamla Retail Limited i.e. setting up of high-end mono brand boutiques/retail stores for retailing watches, jewellery, crystal wares, articles made of precious and semiprecious metals and stones. The Scheme was aimed towards better, efficient, and economical management, control and running of the business and for administrative convenience and to obtain advantage of economy of large scale

Pursuant to the Scheme, all the business, undertakings, activities, properties, assets, and liabilities pertaining to Mahen Boutiques Limited were transferred and vested in Kamla Retail Limited.

# Launch of key products or services, entry in new geographies or exit from existing markets

For details of key products or services launched by our Company, entry into new geographies or exit from existing markets, capacity/facility creation, location of our manufacturing facilities, see "Our Business" beginning on page 186.

# **Strategic and Financial Partnerships**

As on the date of this Draft Red Herring Prospectus, our Company does not have any financial or strategic partners.

# Shareholders' agreements and share subscription agreements

As on date of this Draft Red Herring Prospectus, our Company does not have any subsisting shareholders' agreements among our shareholders of our Company vis-a-vis our Company.

Any agreement entered into by Key Managerial Personnel or Director/ Promoter/any other employee of our Company, with any shareholder or any other third party with regard to compensation or profit sharing in connection with dealings in the securities of our Company

As on date of this Draft Red Herring Prospectus, no such agreement has been entered into by Key Managerial Personnel or Director/ Promoter/any other employee of our Company.

# Guarantees given by the Selling Shareholders forming part who are Promoters of our Company

As on the date of this Draft Red Herring Prospectus, our Promoter, Yashovardhan Saboo and KDDL Limited have provided the guarantees listed below to third parties. These guarantees have been issued towards contractual obligations in respect of loans availed by our Company:

(₹ in lakhs)

S.	Lender	Type of Loan	<b>Loan Sanctioned Amount</b>
No.			
1.	IDBI Bank Limited	Cash Credit facilities,	2,685.00
		ILC/FLC/TCBG/BG/BC Limit and LER	,
		limit	
2.	Bank of Maharashtra	Cash Credit facilities	2,000.00
3.	Jammu & Kashmir Bank	Cash Credit facility and Bank Guarantee	950.00
		facility	

# **Other Agreements**

# Shareholder's Agreement dated February 3, 2019 between Yashovardhan Saboo and Luxury Time Private Limited (Shareholder's Agreement)

Our Joint Venture Company, Pasadena Retail Private Limited, was incorporated as a private limited company pursuant to the Shareholder's Agreement between Yashovardhan Saboo and Luxury Time Private Limited with the objective of carrying on the business of operating a mono-brand boutique for luxury watches at Palladium Mall, Lower Parel, Mumbai by collaborating with our Company. In terms of the Shareholder's Agreement, Yashovardhan Saboo and Luxury Time Private Limited have certain mutual rights such as appointing directors to the board of Pasadena Retail Private Limited, each having the right to appoint equal number of directors as long as they continue to hold shares in the ratio of 50:50. In the event that Luxury Time Private Limited wishes to transfer their shares in Pasadena Retail Private Limited, the transferring party shall first be required to offer such shares to Yashovardhan Saboo.

In terms of the Shareholder's Agreement, Yashovardhan Saboo had the rights to transfer his Equity Share to Ethos Limited and in such a case all the terms and condition of the agreement will be applicable on Ethos. Significant decisions shall require unanimous consent of Luxury Time Private Limited and Yashovardhan Saboo.

Significant terms and conditions of the said agreements includes consent of both the shareholders to commence any new business, change in name and registered office of the company, borrowings from bank, distribution of dividend, closure of the Company, sale of the whole or substantial undertaking of Pasadena Retail Private Limited,

Yashovardhan Saboo transferred his stake in our Joint Venture Company to Ethos Limited, resulting in to Ethos, stepping into the shoes of Yashovardhan Saboo and becoming the partner in the Joint Venture Company.

Limited Liability Partnership Agreement dated November 29, 2017 (LLP Agreement) between our Company and Pranav Shankar Saboo.

Our wholly owned subsidiary, Cognition Digital LLP, was incorporated as a Limited Liability partnership pursuant to

LLP Agreement with the objective to develop and implement information technologies (IT) and conduct IT-based businesses including retail and distribution of consumer and other goods.

In terms of LLP Agreement, all partners of Cognition Digital LLP are entitled to share profit and losses in the ratio of their capital contribution. Pursuant to the LLP Agreement, all partners have a right to access to an inspect copies or books of LLP by giving prior intimation. The parties to the LLP Agreement are entitled to carry on their own, separate, and independent business as hitherto and Cognition Digital LLP shall have no objection unless they intimate about the same priorly. All the decisions taken in the meeting of matters related to Cognition Digital LLP shall be decided by a resolution passed unanimously by all the partners.

Neither our Company nor Pranav Shankar Saboo, shall without the written consent of all other partners of Cognition Digital LLP shall: (a) employ any money, goods, or effects or pledge the assets thereof except in the ordinary course of business, (b) assign, mortgage or charge his or her share in the Cognition Digital LLP, (c) compromise or compound or release or discharge any debt due to Cognition Digital LLP except upon the written consent given by the other partners. Cognition Digital LLP can be wound up with the consent of all the partners subject to provisions of the Limited Liability Partnership Act, 2018, as amended.

#### **OUR SUBSIDIARY AND JOINT VENTURE**

As on the date of this Draft Red Herring Prospectus, our Company has one subsidiary, being Cognition Digital LLP and one joint venture, being Pasadena Retail Private Limited.

#### I. Our Subsidiary

# Cognition Digital LLP ("Cognition")

## **Corporate Information**

Cognition was incorporated as a limited liability partnership under the Limited Liability Partnership Act, 2008, pursuant to a certificate of incorporation dated November 24, 2017, issued by Registrar of Companies, Chandigarh. Its LLP identification number is AAL-2438 and its registered office is situated at Haibatpur Road, Saddomajra, Derabassi, Mohali, Punjab, 140507.

# Nature of Business

Cognition is currently engaged in the business of developing and implementing information technologies (IT) and conduct IT-based businesses including retail and distribution of consumer and other goods.

# Capital Structure

The total obligation of contribution in Cognition is ₹ 42.94 lakhs.

# Capital contribution of our Company in Cognition

The capital contribution of our Company in Cognition is ₹ 42.94 lakhs.

# Shareholding Pattern of Cognition

Cognition is a 100% wholly owned direct subsidiary of our Company.

## II. Our Joint Venture

## Pasadena Retail Private Limited ("JV")

# **Corporate Information**

Our JV was incorporated as a private limited company under the Companies Act, 2013, pursuant to a certificate of incorporation dated January 11,2019 issued by the Registrar of Companies, Delhi. Its corporate identity number is U52520DL2019PTC344249 and its registered office is located at 713, Pearls Omaxe Building, Tower-2, Netaji Subhash Place, Wazirpur, North West, Delhi 110034 India.

#### Nature of Business

Our JV is also engaged in in the business of retail of watches.

#### Capital Structure

The details of the capital structure of our JV are as follows:

Particulars	Aggregate Nominal Value (In ₹)
Authorized share capital	
40,00,000 Equity Shares of ₹10 each	4,00,00,000
Issued, subscribed and paid-up capital	
35,00,000 equity shares of ₹10 each	3,50,00,000

Shareholding Pattern of our JV

The shareholding pattern of our JV, as of the date of this Draft Red Herring Prospectus, is as follows:

Name of the Shareholder	Number of equity shares held	Percentage of the total shareholding (%)
Our Company	17,50,000	50.00
Luxury Time Private Limited	17,50,000	50.00
Total	35,00,000	100.00%

#### Other confirmations

## Accumulated profits or losses

As on the date of this Draft Red Herring Prospectus, there are no accumulated profits or losses of Cognition or our JV, which are not accounted for by our Company.

## Listing of our Subsidiary and JV

Our Subsidiary and JV are not listed on any stock exchange in India or abroad. Further, neither have any of the securities of Cognition or JV have been refused listing by any stock exchange in India or abroad during the last three years, nor has it failed to meet the listing requirements of any stock exchange in India or abroad.

## Business interest of our Subsidiary and JV in the Company

Cognition and JV does not have any interest in our Company's business, except as disclosed in "Offer Document Summary – Summary of Related Party Transactions".

# Common pursuits between our Company and our Subsidiary and JV

Cognition does not compete with our Company and, accordingly, there is no conflict of interest between Cognition and our Company. Further, Cognition and our Company will adopt the necessary procedures and practices as permitted by law to address any conflict situations as and when they arise.

While our JV is also involved in the business of retail of watches like our Company, at present there is no conflict in relation to such similar business being carried out. Further, our Company and our JV will adopt the necessary procedures and practices as permitted by law to address any conflict situation as and when they arise.

# **OUR MANAGEMENT**

# **Board of Directors**

In terms of the Articles of Association of our Company and Act, our Company is required to have not less than 3 (three) Directors and not more than fifteen Directors. As of the date of this Draft Red Herring Prospectus, our Board comprises of 9 (nine) Directors, of which 2 (two) are Executive Directors, 1 (one) is non-independent Director and 6 (six) Directors are independent Directors including 1(one) woman director on our Board. The present composition of our Board and its committees is in accordance with the corporate governance requirements provided under the Companies Act, 2013 and SEBI Listing Regulations.

The following table sets forth the details regarding our Board as on the date of this Draft Red Herring Prospectus:

S. No.	Name, Designation, Address, Occupation, Date of Birth, Nationality, DIN, Current Term and Period of Directorship	Age (in years)	Directorships in other companies/ Designated Partner in LLPs / Partner in firms
1.	Yashovardhan Saboo Designation: Managing Director Address: House no. 1, Sector 5, Chandigarh- 160008 Occupation: Industrialist Date of Birth: August 24, 1958 Nationality: Indian DIN: 00012158 Current Term: 1 year with effect from December 1, 2021 Period of Directorship: Director since November 5, 2007.	63	Companies:  - All India Federation of Horological Industries - Satva Jewellery and Design Limited - Kamla Tesio Dials Limited - VBL Innovations Private Limited - Mahen Distribution Limited - KDDL Limited - Pasadena Retail Private Limited - Vardhan Properties and Investment Private Limited.  LLP: - Cognition Digital LLP as a body corporate Nominee - Saboo Ventures LLP - Saboo Housing Projects LLP
2.	Anil Khanna  Designation: Independent Director  Address: House No. 515, Sector 36-B, Chandigarh 160036  Occupation: Professional Date of Birth: March 20, 1959  Nationality: Indian DIN: 00012232  Current Term: 5 years with effect from August 11, 2017  Period of Directorship: Director since November 5, 2007	62	Companies: - KDDL Limited Others: - J.R Khanna & Co., Chartered Accountants, - Rotary and Blood Bank Society Resource Centre-A Charitable Society
3.	Nagarajan Subramanian Designation: Independent Director  Address: 2nd Floor, Sanskriti, 8, Dongarsi Road, Walkeshwar, Mumbai, Maharashtra 400006 Occupation: Professional Date of Birth: April 10, 1956 Nationality: Indian DIN: 02406548 Current Term: 5 years with effect from August 11, 2017 Period of Directorship: Director since June 29, 2011	65	<i>LLP</i> : En Theos Consulting LLP

S. No.	Name, Designation, Address, Occupation, Date of Birth, Nationality, DIN, Current Term and Period of Directorship	Age (in years)	Directorships in other companies/ Designated Partner in LLPs / Partner in firms
4.	Neelima Tripathi Designation: Independent Director Address: 19, Central Lane, Bengali Market, New Delhi 110001 Occupation: Practicing Professional Date of Birth: September 11, 1963 Nationality: Indian DIN: 07588695 Current Term: 5 years with effect from August 11, 2017 Period of Directorship: Director since August 9, 2016	58	Nil
5.	Sundeep Kumar Designation: Independent Director Address: A-176A, Sushant Lok Phase-1, Gurgaon, Haryana - 122001 Occupation: Service Date of Birth: January 5, 1958 Nationality: Indian DIN: 02750717 Current Term: 5 years with effect from August 11, 2017 Period of Directorship: Director since October 6, 2016	63	Nil
6.	Dilpreet Singh Designation: Independent Director Address: House No. 1347, Chakarpur, D.L.F. Phase – 4, Block B, Gurgaon, Haryana. Occupation: Corporate Executive Date of Birth: June 17, 1958 Nationality: Indian DIN: 03042448 Current Term: 5 years with effect from July 14, 2018 Period of Directorship: Director since April 9, 2018	63	LLP: - DS Health Enablers LLP - Talent Policy Enablers LLP
7.	Mohaimin Altaf Designation: Independent Director Address: 4D, Sagar Apartment, Tilak Marg, New Delhi 110001 Occupation: Professional Date of Birth: August 14, 1985 Nationality: Indian DIN: 08080751 Current Term: 5 years with effect from July 14, 2018 Period of Directorship: Director since April 9, 2018	36	Nil
8.	Manoj Gupta Designation: Whole time Director with functional designation of Executive Director Address: House no. 6072, Modern Housing Complex, Manimajra, Chandigarh-160 101 Occupation: Professional Date of Birth: March 22, 1969 Nationality: Indian DIN: 08700786 Current Term: 2 years with effect from April 1, 2020 Period of Directorship: Director since February 12, 2020	52	Nil

S. No.	Name, Designation, Address, Occupation, Date of Birth, Nationality, DIN, Current Term and Period of Directorship	Age (in years)	Directorships in other companies/ Designated Partner in LLPs / Partner in firms
9.	Patrik Paul Hoffman Designation: Non-Independent Director Address: Rue Abraham-Robert 62A, 2300 La, Chaux-de- Fonds, Switzerland Occupation: Professional Date of Birth: November 30, 1964 Nationality: Swiss national DIN: 09208027 Current Term: With effect from July 31, 2021, liable to retire by rotation Period of Directorship: Director since June 11, 2021	57	Nil

# **Brief profiles of our Directors**

#### Yashovardhan Saboo

Yashovardhan Saboo, aged sixty-three (63) years is the Managing Director of our Company since November 5, 2007. He holds a post graduate diploma in management from Indian Institute of Management, Ahmedabad. He is the promoter of our Company and has vast experience of working in manufacturing and retail industry. He is also the promoter in KDDL Limited. He has been conferred with "Udyog Ratna" Award from PHDCCI in the year 2005.

#### Anil Khanna

Anil Khanna, aged sixty-two (62) years is an independent Director of our Company since November 5, 2007. He holds a degree in Bachelor of Arts (Economics, Mathematics) and is also a qualified Chartered Accountant from Institute of Chartered accountants of India. He holds Diploma in information system audit and is Certified Forensic Accountant and Fraud Detector from ICAI.

# Nagarajan Subramanian

Nagarajan Subramanian, aged sixty-five (65) years is an independent Director of our Company since June 29, 2011. He holds a degree in Bachelor of Technology (Mechanical Engineering) from College of Engineering, Madras and a post graduate diploma in management from Indian Institute of Management, Ahmedabad. Prior to joining our Company, he was associated with Titan Industries Ltd., Walt Disney India Pvt. Ltd. Currently, he is running "en theos consulting", which is a boutique consultancy firm focusing on lifestyle retailing advisory.

# Neelima Tripathi

Neelima Tripathi, aged fifty-eight (58) years, is an Independent Director of our Company since August 9, 2016. She is a practicing advocate by profession and is registered with the Bar Council of Delhi. She is also a qualified Chartered Accountant from Institute of Chartered accountants of India. She has over 20 years of experience in handling civil litigations, arbitrations, appearances at tribunals, courts, commissions etc.

## Sundeep Kumar

Sundeep Kumar, aged sixty-three (63) years, is an Independent Director of our Company since October 6, 2016. He holds a bachelor's degree in economics from Delhi University and has done his Master of Business Administration from Indian Institute of Management, Ahmedabad. He has rich experience in field of communication and general management. He has been heading Corporate Affairs and Communication of Dalmia Bharat. He has also worked with Novartis Healthcare.

## Dilpreet Singh

Dilpreet Singh, aged sixty-three (63) years, is an Independent Director of our Company since April 9, 2018. He holds a bachelor's degree in law from the Delhi University and a master of personal management and industrial relations University Business School, Chandigarh. He is currently an employability consultant at Amazon Web Services India (AISPL). He has served in various capacities within IBM, including Vice President and human resource head at IBM India, human resource leader in the Middle East and Africa, director of human resource and resourcing at IBM Daksh.

## Mohaimin Altaf

Mohaimin Altaf, aged thirty-six (36) years, is an Independent Director of our Company since April 9, 2018. He has completed his Bachelor of Arts in Economics and Master of Business Administration from the Wharton School, University of Pennsylvania. Prior to joining our Company, he worked as a Strategy and M & A Analyst with Morgan Stanley, New York.

# Manoj Gupta

Manoj Gupta, aged fifty-two (52) years is an Executive Director of our Company since February 12, 2020. He holds a degree in Bachelor of Arts from University of Punjab and has done advance diploma in tool and die making from central scientific instruments organization, Indo-Swiss Training Centre. Prior to joining our organization, he has worked with Titan Industries Limited. He was also associated with KDDL Limited. Thereafter, he was transferred to our Company as Vice President Operations – Summit.

## Patrik Paul Hoffman

Patrik Paul Hoffman, aged fifty-seven (57) years is a Non-Independent Director of our Company since June 11, 2021. He has done his education from Business School of the Association of Commerce, Switzerland (Accountant with Federal Diploma, CPA, Certified Public Accountant). He has also completed Marketing Management, International Management, Sales Management, Marketing Research and Marketing Decision Making from Andrews University, USA. He has over 30 years' experience in the watch industry and has been at leadership positions with global watch brands and retailers.

#### Relationship between our Directors and Key Managerial Personnel

Except for, Pranav Shankar Saboo, CEO of our Company, is the son of Yashovardhan Saboo, none of our Directors and Key Managerial Personnel are related to each other or to the KMPs of the Company.

## **Confirmation from Directors**

None of our Directors have been identified as a wilful defaulters (as defined in the SEBI ICDR Regulations), fraudulent borrower and there are no violations of securities laws committed by them in the past and no prosecution or other proceedings for any such alleged violation are pending against them.

No consideration in cash or shares or otherwise has been paid or agreed to be paid to any of our Directors or to the firms or companies in which they are interested by any person either to induce them to become or to help them qualify as a Director, or otherwise for services rendered by them or by the firm or company in which they are interested, in connection with the promotion or formation of our Company.

Neither Company nor our Directors have been declared as fugitive economic offenders as defined in Regulation 2(1)(p) of the SEBI ICDR Regulations, nor have been declared as a 'fugitive economic offender' under Section 12 of the Fugitive Economic Offenders Act, 2018.

None of our Directors of our Company have held or currently holds directorship in any listed company whose shares have been or were suspended from being traded on any of the stock exchanges in the five years preceding the date of filing of this Draft Red Herring Prospectus with the SEBI, during the term of his/ her directorship in such companies.

None of our Directors are or were, associated with any other company which is debarred from accessing the capital market by the Securities and Exchange Board of India.

Further, none of our Directors currently is or was a director of any listed company which have been or were delisted from any stock exchange during the term of their directorship in such companies.

#### Arrangements or understandings with major shareholders, customers, suppliers or others

There is no arrangement or understanding with our major shareholders, customers, suppliers or others, pursuant to which any our Directors were appointed as a Director or member of senior management.

## **Service contracts with Directors**

There are no service contracts entered into with any Directors, which provide for benefits upon termination of employment.

## Details of the terms and conditions of appointment of our Managing Director and Whole time Directors:

The terms and conditions of appointment of our Managing Director as well as our Whole Time Director are as follows:-

# Yashovardhan Saboo, Managing Director

Yashovardhan Saboo was appointed on our Board at the incorporation of our Company. He was appointed as the Managing Director of our Company with effect from November 5, 2007. Most recently, he was reappointed as the Managing Director of our company for a period of 1 (one) year from December 1, 2021, pursuant to a resolution passed by our Board and shareholders on November 8, 2021 and January 18, 2022, respectively. He has been paid ₹ 9.38 lakhs during Fiscal 21.

Yashovardhan Saboo is not paid any monthly remuneration. He is paid sitting fees for attending the board meetings and committee meetings pursuant to board resolution dated August 4, 2014.

Sitting fee received per meeting attended	Board Meeting*	Audit Committee	Stakeholder's Relationship Committee*	Nomination and Remuneration Committee*	CSR Committee*
	22,500/-	15,000/-	22,500/-	22,500/-	22,500/-

<sup>\*</sup>For being designated chairperson in the committee, is entitled to 1.5x of the sitting fee.

# Manoj Gupta, Whole Time Director

Manoj Gupta was appointed as a Whole Time Director with functional designation of 'Executive Director' pursuant to Board resolution dated February 12, 2020. He was appointed as an additional director on recommendation of nomination and remuneration committee-cum-performance evaluation and guidance committee. Pursuant to shareholders' resolution dated April 10, 2020 he has been appointed as Executive Director. He was paid ₹ 64.82 lakhs during Fiscal 2021. According to the shareholders' resolution dated April 10, 2020, he is entitled to the following remuneration and perquisites:

(₹ in lakhs)

	1
Particulars	Per annum
Fixed Compensation	62.74
Variable Pay (yearly)	8.00
*as may be approved by the Nomination and Remuneration Committee-cum-Performance	
Evaluation and Guidance Committee and Board of Directors	
Total Payable	70.74

## Payment or benefits to Non-Executive and Independent Directors by our Company

(₹ in lakhs)

S. No.	Name of Director	Payment including sitting fees and commission on profit for Fiscal 2021
1.	Anil Khanna	5.63
2.	Nagarajan Subramanian	3.43
3.	Neelima Tripathi	1.23
4.	Sundeep Kumar	2.45
5.	Dilpreet Singh	3.2
6.	Mohaimin Altaf	3.39
7.	Patrik Paul Hoffman	0

## Shareholding of our Directors

As per our Articles, our Directors are not required to hold any qualification shares.

The shareholding of our Directors in our Company as of the date of filing this Draft Red Herring Prospectus, on a fully diluted basis, is set forth below:

Name of the Directors	Designation	Number of Equity Shares
Yashovardhan Saboo	Managing Director	3,77,383
Manoj Gupta	Executive Director	10,250
Anil Khanna	Independent Director	12,822
Nagarajan Subramanian	Independent Director	85,203

## **Borrowing powers of our Board**

Pursuant to our Articles of Association, the applicable provisions of the Companies Act, 2013, and a resolution passed by our shareholders at annual general meeting of our Company held on August 6, 2014, our Board has been authorized to borrow any sum or sums of monies (including by way of advances, loans, issue of debentures or bonds and/or other instruments), notwithstanding that the moneys to be borrowed by our Company together with monies already borrowed (apart from temporary loans obtained or to be obtained from our Company's bankers in the ordinary course of business), will or may exceed our Company's aggregate paid-up share capital, free reserves and securities premium, provided that the total amount of money so borrowed by the Board shall not at any time together with interest payable exceed a sum of ₹ 5,000 lakhs.

## Bonus or profit-sharing plan

Pursuant to a resolution passed by the Board of Directors of our Company on August 4, 2014, the non-executive Directors of our Company shall be paid profit sharing commission of 1% of Net Profit as computed under section 198 of the Companies Act, 2013 in the proportion of their participation at the meetings of the Board and specified committees.

1.	Sitting Fees	
A.	For meetings of the Board and Specified Committees	
	(i) For half day (4 hours or less): ₹ 15,000/-	
	(ii) For full day: ₹ 25,000/-	
B.	For meetings of all other committees	
	(i) For half day (4 hours or less): Rs 10,000/-	
	(ii) For full day: ₹ 15,000/-	

Designated chairperson of the Board or a Committee will be entitled to 1.5x of the fees above. For meetings lasting more than 1 day, the fee will increase pro-rata. The Non-Executive Directors are also paid 1% profit sharing commission at the end of the year as and when the Company declares Profit at the end of the year. The said commission is only paid at the time of Net Profits which may or may not occur. The figure is also known at the end of the year.

## **Interests of Directors**

All our Directors may be deemed to be interested to the extent of fees, if any, payable to them for attending meetings of the Board or a committee thereof, as well as to the extent of other remuneration and reimbursement of expenses, if any, payable to them.

Our Director, Yashovardhan Saboo is also promoter of our Group Company and may be deemed to be interested to the extent of payments made between our Company and Group Company if any. For details, please refer to 'Offer Document Summary- Summary of Related Party Transactions' on page 22.

Our Directors may also be interested to the extent of Equity Shares and to the extent of any dividend payable to them, if any, held by them or held by the entities in which they are associated as promoters, directors, partners, proprietors or trustees or held by their relatives or that may be subscribed by or allotted to the companies, firms, ventures, trusts in which they are interested as promoters, directors, partners, proprietors, members or trustees, pursuant to the Offer.

Our Directors may also be interested to the extent of deposit placed with Company under the 'Circular for inviting deposits' in terms of provisions of Section 73 of the Companies Act, 2013 held by them or their relatives, pursuant to the Offer and to the extent of any interest thereon payable to them, if any.

## Interest in property

None of our Directors have any interest in any property acquired or proposed to be acquired by our Company or transaction for acquisition of land, construction of building and supply of machinery, etc.

*Interest in the promotion and formation of our Company* 

Other than Yashovardhan Saboo, who is interested in the promotion of our Company as disclosed in "Our Promoters and Promoter Group" on page 248, none of our Directors have any interest in the promotion of our Company other than in the ordinary course of business.

# Business interest

Except as stated in "Offer Document Summary – Summary of Related Party Transactions" on page 22, and to the extent set out above under "Interests of Directors" on page 231, our Directors do not have any other interest in our business.

## Changes in our Board in the last three (3) years

The details of changes in our Board during the last three (3) years immediately preceding the date of this Draft Red Herring Prospectus are as follows:

S. No.	Name	Designation	Date of appointment/change in designation/cessation	Reason	
1.		Non-Independent Director	,	Regularisation as Non-Independent Director, liable to retire by rotation.	
2.	Patrik Paul Hoffmann	Additional Director	June 11, 2021	Appointment as an additional Director	
3.	Manoj Gupta	Executive Director	April 10, 2020	Regularisation as an Executive Director	
4.	Manoj Gupta	Additional Director	February 12, 2020	Appointment as an additional Director	
5.	Yashovardhan Saboo	Managing Director	December 1, 2021	Re-appointment as the Managing Director	
6.	Rajat Kakar	Independent Director	February 25, 2018	Cessation as an independent Director	
7.	Dilpreet Singh	Additional Director	April 9, 2018	Appointment as an additional Director	
8.	Dilpreet Singh	Independent Director	July 14, 2018	Regularisation as an independent Director	
9.	Mohaimin Altaf	Independent Director	April 9, 2018	Appointment as an additional Director	

S. No.	Name	Designation	Date of appointment/change in designation/cessation	Reason
10.	Mohaimin Altaf	Independent Director	July 14, 2018	Regularisation as an independent Director

# **Corporate Governance**

As of the date of this Draft Red Herring Prospectus, our Board comprises of 9 (nine) Directors, of which 2 (two) are Executive Directors, 1 (one) Non Independent Director and 6 Directors are Independent Directors (including 1 (one) woman director). The provisions of the Companies Act along with the SEBI Listing Regulations, with respect to corporate governance, will be applicable to our Company immediately upon the listing of the Equity Shares on the Stock Exchanges. Our Company is in compliance with the requirements of the applicable regulations in respect of corporate governance in accordance with the SEBI Listing Regulations, Companies Act and the SEBI ICDR Regulations, pertaining to the constitution of the Board and committees thereof and formulation and adoption of policies. Our Company undertakes to take all necessary steps to continue to comply with all the requirements of SEBI Listing Regulations and the Companies Act, 2013.

#### **Committees of our Board**

In terms of the provisions of the Companies Act, 2013 and the SEBI Listing Regulations, our Company has constituted/reconstituted the following Board-level committees:

- (a) Audit Committee;
- (b) Nomination and Remuneration Committee;
- (c) Stakeholders Relationship Committee;
- (d) Risk Management Committee;
- (e) Corporate Social Responsibility Committee; and
- (f) IPO Committee.

The details of the committees required to be constituted by our Company under the Companies Act, the SEBI Listing Regulations are as follows:

## (a) Audit Committee

The Audit Committee was constituted pursuant to a resolution passed by our Board dated December 9, 2008. The Audit Committee was re-constituted vide passing the board resolution dated October 31, 2018. The Audit Committee was further re-constituted vide passing board resolution dated December 30, 2021. The current composition of the Audit Committee is as follows:

Name of the Director	Position in the Committee	Designation
Anil Khanna	Chairman	Independent Director
Yashovardhan Saboo	Member	Managing Director
Nagarajan Subramanian	Member	Independent Director
Mohaimin Altaf	Member	Independent Director

#### Terms of Reference for the Audit Committee:-

The Audit Committee shall be responsible for, among other things, as may be required by the stock exchange(s) from time to time, the following:

## A. Powers of Audit Committee

The Audit Committee shall have powers, including the following:

- (a) to investigate any activity within its terms of reference;
- (b) to seek information from any employee;
- (c) to obtain outside legal or other professional advice;

- (d) to secure attendance of outsiders with relevant expertise, if it considers necessary; and
- (e) such other powers as may be prescribed under the Companies Act and SEBI Listing Regulations.

#### **Role of Audit Committee**

The role of the Audit Committee shall include the following:

- (1) oversight of financial reporting process and the disclosure of financial information relating to the Company to ensure that the financial statements are correct, sufficient and credible;
- (2) recommendation for appointment, re-appointment, replacement, remuneration and terms of appointment of auditors of the Company and the fixation of the audit fee;
- (3) approval of payment to statutory auditors for any other services rendered by the statutory auditors:
- (4) formulation of a policy on related party transactions, which shall include materiality of related party transactions;
- (5) Following information shall be provided by the Company to Audit Committee for approval by the Audit Committee for a proposed related party transaction:
  - a. Type, material terms and particulars of the proposed transaction;
  - b. Name of the related party and its relationship with the listed entity or its subsidiary, including nature of its concern or interest (financial or otherwise);
  - c. Tenure of the proposed transaction (particular tenure shall be specified);
  - d. Value of the proposed transaction;
  - e. The percentage of the listed entity's annual consolidated turnover, for the immediately preceding financial year, that is represented by the value of the proposed transaction (and for a RPT involving a subsidiary, such percentage calculated on the basis of the subsidiary's annual turnover on a standalone basis shall be additionally provided);
  - f. If the transaction relates to any loans, inter-corporate deposits, advances or investments made or given by the listed entity or its subsidiary:
    - i) details of the source of funds in connection with the proposed transaction;
    - ii) where any financial indebtedness is incurred to make or give loans, intercorporate deposits, advances or investments,
      - nature of indebtedness;
      - cost of funds; and
      - tenure;
    - iii) applicable terms, including covenants, tenure, interest rate and repayment schedule, whether secured or unsecured; if secured, the nature of security; and
    - iv) the purpose for which the funds will be utilized by the ultimate beneficiary of such funds pursuant to the RPT.

- g. Justification as to why the RPT is in the interest of the listed entity;
- h. A copy of the valuation or other external party report, if any such report has been relied upon;
- i. Percentage of the counter-party's annual consolidated turnover that is represented by the value of the proposed RPT on a voluntary basis;
- j. Any other information that may be relevant
- (6) The audit committee shall also review the status of long-term (more than one year) or recurring RPTs on an annual basis.
- (7) reviewing, at least on a quarterly basis, the details of related party transactions entered into by the Company pursuant to each of the omnibus approvals given;
- (8) examining and reviewing, with the management, the annual financial statements and auditor's report thereon before submission to the Board for approval, with particular reference to:
  - a. Matters required to be included in the director's responsibility statement to be included in the Board's report in terms of clause (c) of sub-section 3 of section 134 of the Companies Act, 2013
  - b. Changes, if any, in accounting policies and practices and reasons for the same
  - Major accounting entries involving estimates based on the exercise of judgment by management
  - d. Significant adjustments made in the financial statements arising out of audit findings
  - e. Compliance with listing and other legal requirements relating to financial statements
  - f. Disclosure of any related party transactions; and
  - g. Modified opinion(s) in the draft audit report.
- (9) reviewing, with the management, the quarterly, half-yearly and annual financial statements before submission to the Board for approval;
- (10) reviewing, with the management, the statement of uses / application of funds raised through an issue (public issue, rights issue, preferential issue, etc.), the statement of funds utilized for purposes other than those stated in the Offer document / prospectus / notice and the report submitted by the monitoring agency monitoring the utilisation of proceeds of a public or rights issue, and making appropriate recommendations to the Board to take up steps in this matter;
- (11) reviewing and monitoring the auditor's independence and performance, and effectiveness of audit process;
- (12) approval of any subsequent modification of transactions of the Company with related parties and omnibus approval for related party transactions proposed to be entered into by the Company, subject to the conditions as may be prescribed

**Explanation:** The term "related party transactions" shall have the same meaning as provided in Clause 2(zc) of the SEBI Listing Regulations and/or the applicable Accounting Standards and/or the Companies Act, 2013.

- (13) scrutiny of inter-corporate loans and investments;
- (14) valuation of undertakings or assets of the Company, wherever it is necessary;
- (15) evaluation of internal financial controls and risk management systems;
- reviewing, with the management, performance of statutory and internal auditors, adequacy of the internal control systems;
- (17) reviewing the adequacy of internal audit function, if any, including the structure of the internal audit department, staffing and seniority of the official heading the department, reporting structure coverage and frequency of internal audit;
- (18) discussion with internal auditors of any significant findings and follow up there on;
- (19) reviewing the findings of any internal investigations by the internal auditors into matters where there is suspected fraud or irregularity or a failure of internal control systems of a material nature and reporting the matter to the Board;
- (20) discussion with statutory auditors before the audit commences, about the nature and scope of audit as well as post-audit discussion to ascertain any area of concern;
- recommending to the board of directors the appointment and removal of the external auditor, fixation of audit fees and approval for payment for any other services;
- looking into the reasons for substantial defaults in the payment to depositors, debenture holders, shareholders (in case of non-payment of declared dividends) and creditors;
- (23) reviewing the functioning of the whistle blower mechanism;
- (24) monitoring the end use of funds raised through public offers and related matters;
- overseeing the vigil mechanism established by the Company, with the chairman of the Audit Committee directly hearing grievances of victimization of employees and directors, who used vigil mechanism to report genuine concerns in appropriate and exceptional cases;
- approval of appointment of chief financial officer (i.e. the whole-time finance Director or any other person heading the finance function or discharging that function) after assessing the qualifications, experience and background, etc. of the candidate;
- (27) reviewing the utilization of loans and/or advances from / investment by the holding company in the subsidiary exceeding ₹ 1,000,000,000 or 10% of the asset size of the subsidiary, whichever is lower including existing loans / advances / investments existing;
- (28) carrying out any other functions required to be carried out by the Audit Committee as contained in the SEBI Listing Regulations or any other applicable law, as and when amended from time to time:
- (29) consider and comment on rationale, cost- benefits and impact of schemes involving merger, demerger, amalgamation etc. on the Company and its shareholders; and

(30) Such roles as may be prescribed under the Companies Act, SEBI Listing Regulations and other applicable provisions.

The Audit Committee shall mandatorily review the following information:

- a) Management discussion and analysis of financial condition and results of operations;
- b) Statement of significant related party transactions (as defined by the Audit Committee), submitted by management;
- c) Management letters / letters of internal control weaknesses issued by the statutory auditors;
- d) Internal audit reports relating to internal control weaknesses;
- e) The appointment, removal and terms of remuneration of the chief internal auditor;
- f) Statement of deviations in terms of the SEBI Listing Regulations:
  - a. quarterly statement of deviation(s) including report of monitoring agency, if applicable, submitted to stock exchange(s) where the Equity Shares are proposed to be listed in terms of Regulation 32 (1) of the SEBI Listing Regulations; and
  - b. annual statement of funds utilised for purposes other than those stated in the offer document/prospectus/notice in terms of Regulation 32 (7) of the SEBI Listing Regulations.
- g) review the financial statements, in particular, the investments made by any unlisted subsidiary.

## (b) Nomination and Remuneration Committee

The Nomination and Remuneration Committee was constituted pursuant to a resolution of our Board dated August 4, 2014. The Committee was re-constituted vide board resolution dated December 30, 2021. The current composition of the Nomination and Remuneration Committee is as follows:

Name of the Directors	Position in the Committee	Designation	
Dilpreet Singh	Chairman	Independent Director	
Yashovardhan Saboo	Member	Managing Director	
Anil Khanna	Member Independent Director		
Sundeep Kumar	Member	Independent Director	
Nagarajan Subramaniam	m Member Independent Directo		

## Terms of reference for the Nomination and Remuneration Committee are as follows:

The Nomination and Remuneration Committee shall be responsible for, among other things, the following:

(1) Formulation of the criteria for determining qualifications, positive attributes and independence of a director and recommend to the board of directors of the Company (the "Board" or "Board of Directors") a policy relating to the remuneration of the directors, key managerial personnel and other employees ("Remuneration Policy").

The Nomination and Remuneration Committee, while formulating the above policy, should ensure that:

- (i) the level and composition of remuneration be reasonable and sufficient to attract, retain and motivate directors of the quality required to run our Company successfully; and
- (ii) relationship of remuneration to performance is clear and meets appropriate performance benchmarks
- (2) Formulation of criteria for evaluation of independent directors and the Board;
- (3) Devising a policy on Board diversity;
- (4) Identifying persons who are qualified to become directors and who may be appointed in senior management in accordance with the criteria laid down, and recommend to the Board their appointment and removal and carrying out evaluation of every director's performance (including independent director);
- (5) Determining remuneration, in whatever form, payable to the senior management personnel and other staff (as deemed necessary), which shall be market related, usually consisting of a fixed and variable component;
- (6) Analysing, monitoring and reviewing various human resource and compensation matters;
- (7) Deciding whether to extend or continue the term of appointment of the independent director, on the basis of the report of performance evaluation of independent directors;
- (8) Determining the Company's policy on specific remuneration packages for executive directors including pension rights and any compensation payment, and determining remuneration packages of such directors;
- (9) Recommending to the board, all remuneration, in whatever form, payable to senior management and other staff, as deemed necessary;
- (10) Reviewing and approving the Company's compensation strategy from time to time in the context of the then current Indian market in accordance with applicable laws;
- (11) Perform such functions as are required to be performed by the compensation committee under the Securities and Exchange Board of India (Share Based Employee Benefits) Regulations, 2014, if applicable;
- (12) Frame suitable policies, procedures and systems to ensure that there is no violation of securities laws, as amended from time to time, including:
  - (a) the Securities and Exchange Board of India (Prohibition of Insider Trading) Regulations, 2015; and
  - (b) the Securities and Exchange Board of India (Prohibition of Fraudulent and Unfair Trade Practices Relating to the Securities Market) Regulations, 2003, by the trust, the Company and its employees, as applicable.
- (13) For every appointment of an independent director, the Nomination and Remuneration Committee shall evaluate the balance of skills, knowledge and experience on the Board and on the basis of such evaluation, prepare a description of the role and capabilities required of an independent director. The person recommended to the Board for

appointment as an independent director shall have the capabilities identified in such description. For the purpose of identifying suitable candidates, the Committee may:

- a) use the services of an external agencies, if required;
- b) consider candidates from a wide range of backgrounds, having due regard to diversity; and
- c) consider the time commitments of the candidates.
- (14) Administering the employee stock option scheme/ plan approved by the Board and the shareholders of the Company in accordance with the terms of such scheme/ plan ("**ESOP Scheme**"), if any;
- (15) Construing and interpreting the ESOP Scheme and any agreements defining the rights and obligations of the Company and eligible employees under the ESOP Scheme, and prescribing, amending and/ or rescinding rules and regulations relating to the administration of the ESOP Scheme;
- (16) Perform such other activities as may be delegated by the Board or specified/provided under the Companies Act, 2013 to the extent notified and effective, as amended or by the Securities and Exchange Board of India (Listing Obligations and Disclosure Requirements) Regulations, 2015, as amended or by any other applicable law or regulatory authority.

# (c) Stakeholders' Relationship Committee

The Stakeholders' Relationship Committee was constituted pursuant to a resolution of our Board dated October 7, 2015. The said committee was further re-constituted vide passing board resolution dated December 30, 2021. The current composition of our Stakeholders Relationship Committee is as follows:

Name of the Directors	Position in the Committee	Designation
Anil Khanna	Chairman	Independent Director
Yashovardhan Saboo	Member	Managing Director
Manoj Gupta	Member	Executive Director

# Terms of reference for the Stakeholders Relationship Committee are as follows:

The Stakeholders' Relationship Committee shall be responsible for, among other things, as may be required by the under applicable law, the following:

- (1) Resolving the grievances of the security holders of the listed entity including complaints related to transfer of shares or debentures or deposits from shareholders/public deposits, including non-receipt of share or debenture certificates or deposit certificate and review of cases for refusal of transfer / transmission of shares and debentures, non-receipt of annual report or balance sheet, non-receipt of declared dividends, issue of new/duplicate certificates, general meetings etc. and assisting with quarterly reporting of such complaints;
- (2) review of measures taken for effective exercise of voting rights by shareholders;
- (3) Investigating complaints relating to allotment of shares, approval of transfer or transmission of shares, debentures or any other securities;

- (4) Giving effect to all transfer/transmission of shares and debentures, dematerialisation of shares and re-materialisation of shares, split and issue of duplicate/consolidated share certificates, compliance with all the requirements related to shares, debentures and other securities from time to time;
- (5) review of adherence to the service standards adopted by the listed entity in respect of various services being rendered by the registrar and share transfer agent of the Company and to recommend measures for overall improvement in the quality of investor services;
- (6) review of the various measures and initiatives taken by the listed entity for reducing the quantum of unclaimed dividends and ensuring timely receipt of dividend warrants/annual reports/statutory notices by the shareholders of the company; and
- (7) Carrying out such other functions as may be specified by the Board from time to time or specified/provided under the Companies Act or SEBI Listing Regulations, or by any other regulatory authority.

# (d) Risk Management Committee

The Risk Management Committee was constituted pursuant to the Board Resolution passed on December 30, 2021. The current composition of our Corporate Social Responsibility Committee is as follows:

Name of the Directors Position in the Committee		Designation	
Sundeep Kumar	Chairman	Independent Director	
Manoj Gupta	Member	Executive Director	
Pranav Shankar Saboo	Member	Chief Executive Officer	
Ritesh Kumar Agrawal	Member	Chief Financial Officer	

Terms of reference of the Risk Management Committee are as follows:

- (1) To review and assess the risk management system and policy of the Company from time to time and recommend for amendment or modification thereof;
- (2) To implement and monitor policies and/or processes for ensuring cyber security;
- (3) To frame, devise and monitor risk management plan and policy of the Company;
- (4) To review and recommend potential risk involved in any new business plans and processes;
- (5) To review the Company's risk-reward performance to align with the Company's overall policy objectives;
- (6) Monitor and review regular updates on business continuity;
- (7) Advise the Board with regard to risk management decisions in relation to strategic and operational matters such as corporate strategy; and
- (8) Performing such other activities as may be delegated by the Board or specified/provided under the Companies Act, 2013 or by the SEBI Listing Regulations or statutorily prescribed under any other law or by any other regulatory authority.

## (e) Corporate Social Responsibility Committee

The Corporate Social Responsibility Committee was constituted pursuant to the Board Resolution

passed on February 4, 2019. The present Corporate Social Responsibility committee was reconstituted on December 30, 2021. The current composition of our Corporate Social Responsibility Committee is as follows:

Name of the Directors	Position in the Committee	Designation	
Yashovardhan Saboo	Chairman	Managing Director	
Pranav Shankar Saboo	Member	Chief Executive Officer	
Neelima Tripathi	Member	Independent Director	
Mohaimin Altaf	Member	Independent Director	
Malvika Saboo	Special Invitee	-	

Terms of reference for the Corporate Social Responsibility Committee are as follows:

- (1) formulate and recommend to the Board, a "Corporate Social Responsibility Policy" which shall indicate the activities to be undertaken by the Company as specified in Schedule VII of the Companies Act, 2013 and the rules made thereunder, as amended, monitor the implementation of the same from time to time, and make any revisions therein as and when decided by the Board;
- (2) identify corporate social responsibility policy partners and corporate social responsibility policy programmes;
- (3) review and recommend the amount of expenditure to be incurred on the activities referred to in clause (a) and the distribution of the same to various corporate social responsibility programs undertaken by the Company;
- (4) delegate responsibilities to the corporate social responsibility team and supervise proper execution of all delegated responsibilities;
- (5) review and monitor the implementation of corporate social responsibility programmes and issuing necessary directions as required for proper implementation and timely completion of corporate social responsibility programmes;
- (6) any other matter as the Corporate Social Responsibility Committee may deem appropriate after approval of the Board or as may be directed by the Board, from time to time; and
- (7) exercise such other powers as may be conferred upon the Corporate Social Responsibility Committee in terms of the provisions of Section 135 of the Companies Act.

#### (f) IPO Committee

The IPO Committee was constituted by our Board of Directors on December 1, 2021.

The members of the IPO Committee are:

Name of the Directors	Position in the Committee	Designation
Yashovardhan Saboo	Chairman	Managing Director
Nagarajan Subramaniam Member In		Independent Director
Anil Khanna	Member Independent Direct	
Pranav Shankar Saboo	Member	Chief Executive Officer
Ritesh Kumar Agrawal	Member	Chief Financial Officer

Terms of reference of IPO Committee are as follows:

(1) To decide, negotiate and finalise the pricing, the terms of the issue of the Equity Shares

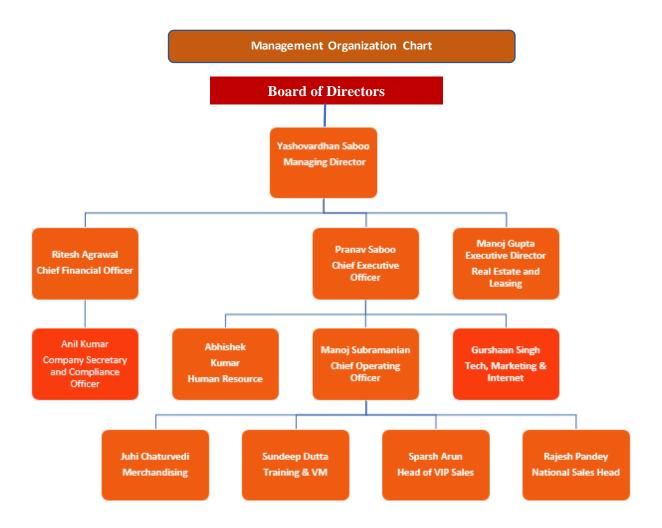
and all other related matters regarding the Pre-IPO Placement, if any, including the execution of the relevant documents with the investors, in consultation with the book running lead manager(s) ("BRLM(s)") appointed in relation to the Offer.

- (2) to decide in consultation with the BRLM(s) the actual size of the Offer and taking on record the number of Equity Shares, having face value of ₹ 10 per Equity Share (the "Equity Shares"), and/or reservation on a competitive basis, and/or any rounding off in the event of any oversubscription and/or any discount to be offered to retail individual bidders participating in the Offer and all the terms and conditions of the Offer, including without limitation timing, opening and closing dates of the Offer, price bond, allocation/allotment to eligible persons pursuant to the Offer, including any anchor investors, and to accept any amendments, modifications, variations or alterations thereto.
- to appoint, instruct and enter into agreements with the BRLM(s), and in consultation with BRLM appoint any other book running lead manager or intermediary and enter into agreements with intermediaries, co-managers, underwriters, syndicate members, brokers, escrow collection bankers, auditors, independent chartered accountants, refund bankers, registrar, grading agency, monitoring agency, industry expert, legal counsels, depositories, custodians, credit rating agencies, printers, advertising agency(ies), and any other agencies or persons (including any successors or replacements thereof) whose appointment is required in relation to the Offer and to negotiate and finalize the terms of their appointment, including but not limited to execution of the mandate letters and offer agreement with the BRLM(s) and Selling Shareholders, and the underwriting agreement with the underwriters, and to terminate agreements or arrangements with such intermediaries.
- (4) to make any alteration, addition or variation in relation to the Offer, in consultation with the BRLM(s)or SEBI or such other authorities as may be required, and without prejudice to the generality of the aforesaid, deciding the exact Offer structure and the exact component of issue of Equity Shares.
- to finalise, settle, approve, adopt and arrange for submission of the draft red herring prospectus ("DRHP"), the updated draft red herring prospectus ("UDRHP") the red herring prospectus ("RHP"), the prospectus ("Prospectus"), the preliminary and final international wrap, if any, and any amendments, supplements, notices, clarifications, reply to observations, addenda or corrigenda thereto, to appropriate government and regulatory authorities, respective stock exchanges where the Equity Shares are proposed to be listed ("Stack Exchanges"), the Registrar of Companies, Himachal Pradesh ("Registrar of Companies"), institutions or bodies.
- (6) to invite the existing shareholders of the Company to participate in the Offer to Offer for Sale the Equity Shares held by them at the same price as in the Offer.
- (7) To take all actions as may be necessary and authorised in connection with the Offer for Sale and to approve and take on record the approval of the Selling Shareholder(s) for offering their Equity Shares in the Offer for Sale and the transfer of Equity Shares in the Offer for Sale.
- (8) to issue advertisements in such newspapers and other media as it may deem fit and proper, in consultation with the relevant intermediaries appointed for the Offer in accordance with the Securities and Exchange Board of India (Issue of Capital and Disclosure Requirements) Regulations, 2018, as amended ("SEBI ICDR Regulations"), Companies Act, 2013, as amended and other applicable laws.
- (9) to decide the total number of Equity Shares to be reserved for allocation to eligible categories of investors, if any, and on permitting existing shareholders to sell any Equity Shares held by them.

- (10) to open separate escrow accounts as the escrow account to receive application monies from anchor investors/underwriters in respect of the bid amounts and a bank account as the refund account for handling refunds in relation to the Offer and in respect of which a refund, if any will be made
- (11) to open account with the bankers to the Offer to receive application monies in relation to the Offer in terms of Section 40(3) of the Companies Act, 2013, as amended.
- (12) to do all such deeds and acts as may be required to dematerialise the Equity Shares and to sign and/or modify, as the case may be, agreements and/or such other documents as may be required with the Central Depository Services (India) Limited, registrar and transfer agents and such other agencies, as may be required in this connection, with power to authorise one or more officers of the Company to execute all or any such documents.
- (13) to negotiate, finalise, sign, execute and deliver or arrange the delivery of the offer agreement, syndicate agreement, cosh escrow and sponsor bank agreement, underwriting agreement, agreements with the registrar to the Offer, monitoring agency and the advertising agency(ies) and all other agreements, documents, deeds, memorandum of understanding and other instruments whatsoever with the registrar to the Offer, monitoring agency, legal advisors, auditors, Stock Exchanges, BRLM(s) and other agencies/intermediaries in connection with Offer with the power to authorize one or more officers of the Company to execute all or any of the aforesaid documents.
- to make any applications, seek clarifications, obtain approvals and seek exemptions, if necessary, from the Stock Exchange, the Securities and Exchange Board of India ("SEBI"), the Reserve Bank of India ("RBI"), Registrar of Companies and such other statutory and governmental authorities in connection with the Offer, as required by applicable low, and to accept, on behalf of the Board, such conditions and modifications as may be prescribed or imposed by any of them while granting such approvals, exemptions, permissions and sanctions as may be required, and wherever necessary, incorporate such modifications / amendments as may be required in the DRHP, UDRHP, RHP and the Prospectus.
- (15) to make in-principle and final applications for listing and trading of the Equity Shares on one or more Stock Exchanges, to execute and to deliver or arrange the delivery of the equity listing agreement(s) or equivalent documentation to the Stock Exchanges and to take all such other actions as may be necessary in connection with obtaining such listing.
- (16) to determine and finalize, in consultation with the BRLM(s), the price band for the Offer and minimum bid lot for the purpose of bidding, any revision to the price bond and the final Offer price after bid closure, and to finalize the basis of allocation and to allot the Equity Shares to the successful allottees and credit Equity Shares to the demat accounts of the successful allottees in accordance with applicable laws and undertake other matters in connection with or incidental to the Offer, including determining the anchor investor portion, the Pre-IPO Placement, if any, in accordance with the SEBI ICDR Regulations
- (17) to issue receipts/allotment advice/confirmation of allocation notes either in physical or electronic mode representing the underlying Equity Shares in the capital of the Company with such features and attributes as may be required and to provide for the tradability and free transferability thereof as per market practices and regulations, including listing on one or more stock exchange(s), with power to authorise one or more officers of the Company to sign all or any of the aforementioned documents.
- (18) to approve the code of conduct, suitable insider trading policy, whistle blower/vigil mechanism policy, risk management policy and other corporate governance requirements considered necessary by the Board or the IPO Committee or as required under applicable laws.

- (19) to seek, if required, the consent and waivers of the parties with whom the Company has entered into various commercial and other agreements such as Company's lenders, joint venture partners, all concerned governmental and regulatory authorities in India or outside India, and any other consents that may be required in connection with the Offer in accordance with the applicable laws.
- (20) to determine the price at which the Equity Shares are offered, issued, allocated, transferred and/or allotted to investors in the Offer in accordance with applicable regulations in consultation with the BRLM(s) and/or any other advisors, and determine the discount, if any, proposed to be offered to eligible categories of investors.
- (21) to settle all questions, difficulties or doubts that may arise in relation to the Offer, as it may in its absolute discretion deem fit.
- (22) to do all acts and deeds, and execute all documents, agreements, forms, certificates, undertakings, letters and instruments as may be necessary for the purpose of or in connection with the Offer.
- (23) to authorize and approve the incurring of expenditure and payment of fees, commissions, brokerage and remuneration in connection with the Offer.
- to withdraw the DRHP or RHP or to decide not to proceed with the Offer at any stage, in consultation with the BRLM(s) and in accordance with the SEBI ICDR Regulations and applicable laws.
- (25) To determine the utilization of proceeds of the fresh issue, if applicable and accept and appropriate proceeds of such fresh issue in accordance with the Applicable Laws;
- (26) to submit undertaking/certificates or provide clarifications to the SEBI, Registrar of Companies and the relevant Stock Exchange(s) where the Equity Shares are to be listed;
- (27) to pay the relevant stamp duties to the depositories as per prescribed rates and as per timelines under applicable laws; and
- (28)to authorize and empower officers of the Company (each, an "Authorized Officer(s)"j, for and on behalf of the Company, to execute and deliver, on a several basis, any agreements and arrangements as well as amendments or supplements thereto that the Authorized Officer(s) consider necessary, appropriate or advisable, in connection with the Offer, including, without limitation, engagement letter(s), memoranda of understanding, the listing agreement(s) with the Stock Exchange(s), the registrar's agreement and memorandum of understanding, the depositories' agreements, the offer agreement with the BRLM(s) (and other entities as appropriate), the underwriting agreement, the syndicate agreement with the BRLM(s) and syndicate members, the cash escrow and sponsor bank agreement, confirmation of allocation notes, allotment advice, placement agents, registrar to the Offer, bankers to the Company, managers, underwriters, escrow agents, accountants, auditors, legal counsel, depositories, advertising agency(ies), syndicate members, brokers, escrow collection bankers, auditors, grading agency, monitoring agency and all such persons or agencies as may be involved in or concerned with the Offer, if any, and to make payments to or remunerate by way of fees, commission, brokerage or the like or reimburse expenses incurred in connection with the Offer by the BRLM(s) and to do or cause to be done any and all such acts or things that the Authorized Officer(s) may deem necessary, appropriate or desirable in order to carry out the purpose and intent of the foregoing resolutions for the Offer; and any such agreements or documents so executed and delivered and acts and things done by any such Authorized Officer(s) shall be conclusive evidence of the authority of the Authorized Officer and the Company in so doing.

# ORGANIZATION STRUCTURE OF OUR COMPANY



# Key Managerial Personnel

The following persons are the Key Managerial Personnel of our Company:

- 1. Yashovardhan Saboo, Managing Director
- 2. Manoj Gupta, Executive Director
- 3. Pranav Shankar Saboo, Chief Executive Officer
- 4. Ritesh Kumar Agrawal, Chief Financial Officer
- 5. Anil Kumar, Company Secretary and Compliance Officer

# Brief Profiles of our Key Managerial Personnel

For brief profiles of Yashovardhan Saboo and Manoj Gupta, please refer "Our Management – Brief profiles of our Directors" above. The brief profiles of our other Key Management Personnel are set out below:

## Pranav Shankar Saboo

Pranav Shankar Saboo, aged 34 (Thirty four) years, is the Chief Executive Officer of our Company. He is an undergraduate and is associated with Ethos Limited since January 31, 2015. He was thereafter elevated as the CEO of Ethos with effect from April 1, 2018. He is also the founder and on the board of Dream Digital Technology Limited, a multi-faceted digital marketing company.

# Ritesh Kumar Agrawal

Ritesh Kumar Agrawal, aged 40 years, is the Chief Financial Officer of our Company. He has 17 years of experience in finance. He is an associate member of the Institute of Chartered Accountants of India. He holds a bachelor's degree in commerce from Sambalpur University. He has previously been associated with Spencer's Retail Limited, Baxter Pharmaceuticals Private Limited, Intertek India Private Limited and PricewaterhouseCoopers Private Limited. He joined our Company on August 17, 2021.

#### Anil Kumar

Anil Kumar, aged 35 (Thirty five) years is a Company Secretary and Compliance Officer of our Company since June 29, 2011. He has been appointed as Compliance Officer of our Company vide Board resolution dated December 30, 2021. He holds the degree in Bachelor of Commerce from Nagpur University. He is a Fellow member of the Institute of Company Secretaries of India and has over 12 (twelve) years of experience in legal and secretarial compliances. He has also served as the treasurer and chairman of the Chandigarh Chapter of Northern India Regional Council of the Institute of Company Secretaries of India during the years 2019 and 2020 respectively. Prior to joining our Company, he has worked as the company secretary and compliance officer of Parabolic Drugs Limited, Chandigarh.

All the KMPs are the permanent employees of our Company.

# **Senior Management Personnel**

#### Manoj Subramaniam

Manoj Subramaniam, is the COO in our company. He has been associated with our Company since March 1, 2020. He holds a bachelor's degree in commerce from S.I.E.S. College of Commerce and Economics. Further, he has done his Master of Business Administration from Institute for Technology and Management in academic association with New Hampshire. Previously, he has worked with Swatch Group, Swiss Watch House LLC and Just Lifestyle etc.

#### Juhi Chaturvedi

Juhi Chaturvedi heads the merchandising department of our Company. She has been associated with our Company since October 8, 2007. She holds a bachelor's degree in science from Government M.L.B. Girls' College, Bhopal and diploma in materials management from Rani Durgavati Vishwavidyalaya. She was previously associated with Indian Army as Major.

# Rajesh Pandey

Rajesh Pandey, is the national sales head of our Company. He has been associated with our Company since December 1, 2021. He has done his Master of Business Administration from SRM University. Previously he worked with Standard Chartered Bank, Swatch Group etc.

#### Sparsh Arun

Sparsh Arun, is the head of VIP sales (high net worth customers sales) in our company. He has been associated with our company since May 13, 2013. He completed his post-graduation in management from Indian School of Business.

#### Abhishek Kumar

Abhishek Kumar, is the head of human resource in our Company. He has been associated with our Company since April 15, 2019. He has done his post graduate diploma in personnel management from Xavier Institute of Social Service, Ranchi. Previously, he has worked with Nestle, Hindware etc.

#### Sandeep Dutta

Sandeep Dutta, is responsible for training and visual merchandising in our company. He has been associated with our Company since July 1, 2005. He holds a bachelors' degree from Panjab University and diploma in industrial relations and personnel management from Bhartiya Vidya Bhavan, Chandigarh.

# Gurshaan Singh

Gurshaan Singh, is responsible for technology, marketing and internet operations in our Company. He has been associated with our Company since June 1, 2019. He has done his post-graduation in management from Indian School of Business. Previously, he has worked with Fintellix Solutions Pvt. Ltd., IndusInd Bank.

## Relationship of Key Managerial Personnel with our Directors and / or other Key Managerial Personnel

Except as disclosed in - "Relationship between our Directors and Key Managerial Persons" on page 228, none of our Key Management Personnel are related to each other.

## Remuneration of the Key Managerial Personnel

In addition to as disclosed under the section titled "Our Management – Remuneration of our Directors" on page 229 and except as disclosed below no compensation has been received by the Key Managerial Personnel of our Company for the Fiscal ended March 31, 2021, and no benefits in kind were granted by our Company for services rendered:

(₹ in lakhs)

S. No.	Name of Key Managerial Personnel	Total remuneration
1.	Yashovardhan Saboo	3.90
2.	Manoj Gupta	64.82
3.	Pranav Shankar Saboo	250.69
4.	Ritesh Kumar Agrawal	-
5.	Anil Kumar	9.96

# Any arrangement with major shareholder, customers, supplier or others, pursuant to which any of the KMPs was selected as a KMP

None of the KMPs was selected as a KMP pursuant to any arrangement with major shareholder, customers, supplier or others.

# Shareholding of the Key Managerial Personnel

Except as disclose below and our Directors, none of our Key Managerial Personnel holds any Equity Shares as on date of this Draft Red Herring Prospectus.

S. No.	Name of Key Managerial Personnel	Shareholding	Percentage
1.	Yashovardhan Saboo	3,77,383	2.01%
2.	Manoj Gupta	10,250	0.05%
3.	Pranav Shankar Saboo	1	Negligible*
4.	Ritesh Kumar Agrawal	Nil	NA
5.	Anil Kumar	43	Negligible

<sup>\*</sup>less than 0.01%

#### Service Contracts

Our Company has not entered into any service contracts with our Directors, Key Managerial Personnel which provide for benefits upon termination of employment.

## Contingent and deferred compensation payable to our Directors/ Key Managerial Personnel

There is no contingent or deferred compensation payable to Directors/ Key Managerial Personnel, which does not form part of their remuneration

# Bonus or profit sharing plan for our Key Management Personnel

None of our Key Managerial Personnel is party to any bonus or profit sharing plan of our Company, other than the performance linked incentives given to Key Managerial Personnel.

# Interests of the Key Managerial Personnel

Our Key Managerial Personnel do not have any interest in our Company other than to the extent of the remuneration or benefits to which they are entitled to as per their terms of appointment, reimbursement of expenses incurred by them during the ordinary course of business and statutory benefits such as gratuity, provident fund and pension entitled to our Key Managerial Personnel and their shareholding, public deposits. The Key Managerial Personnel may also be deemed to be interested to the extent of any dividend payable to them and other distributions in respect of Equity Shares held in our Company, interest on deposit as placed in our Company as may be applicable. Our CEO, Pranav Shankar Saboo, may also be said to be interested to the extent of 0.001% of the annual profit/(loss) of Cognition Digital LLP. None of the Key Management Personnel have been paid any consideration of any nature from our Company other than their remuneration.

# Changes in our Key Managerial Personnel in the last three (3) years

Except as disclosed in "Our Management - Changes in our Board during last three years" on page 231, and herein below, there have been no other changes in our Key Managerial Personnel of our Company in the last three (3) years prior to the date of this Draft Red Herring Prospectus:

S. No.	Name	Designation	Date of	Reason	
			appointment/change in		
			designation/cessation		
1.	Manoj Gupta	Executive Director	April 1, 2020	Appointment as Executive	
			_	Director	
2.	Pranav Shankar Saboo	Chief Executive Officer	April 1, 2020	Re-appointment as CEO	
3.	C. Raja Sekhar	Chief Financial Officer	August 16, 2021	Cessation as CFO	
4.	Ritesh Kumar Agrawal	Chief Financial Officer	August 17, 2021	Appointment as CFO	

#### Employee Stock Option Scheme/ Employee Stock Purchase Scheme

For details of our Company's ESOP Schemes, please see "Capital Structure" on page 81.

# Payment or benefits to officers of our Company

Except statutory entitlements for benefits upon termination of their employment in our Company or retirement, no officer of our Company, including our Directors and Key Managerial Personnel, is entitled to any benefits upon termination of employment under any service contract entered into with our Company. Except as stated otherwise in this Draft Red Herring Prospectus and any statutory payments made by our Company, no non-salary amount or benefit has been paid or given or is intended to be paid or given to any officer of our Company's employees including the Key Managerial Personnel, in two years preceding the date of this Draft Red Herring Prospectus.

#### OUR PROMOTERS AND PROMOTER GROUP

#### **Our Promoters**

The Promoters of our Company are:

- 1. KDDL Limited
- 2. Mahen Distribution Limited; and
- 3. Yashovardhan Saboo

As on the date of this Draft Red Herring Prospectus, our Promoters hold 1,47,90,121 Equity Shares in aggregate, representing 78.77% of the issued, subscribed and paid-up Equity Share capital of our Company. For details of the build-up of the Promoters' shareholding in our Company, see "Capital Structure –History of the Equity Share Capital held by our Promoters, members of Promoter Group in our Company", on page 89.

#### **Details of our Promoters are as follows:**

## Individual Promoter:



Yashovardhan Saboo, aged 63 years, is the Managing Director of our Company. He was born on August 24, 1958. He is a resident of House no. 1, Sector 5, Chandigarh- 160009. As on the date of this Draft Red Herring Prospectus, Yashovardhan Saboo holds 3,77,383 Equity Shares, representing 2.01% of the issued, subscribed and paid-up Equity Share capital of our Company.

The permanent account number of Yashovardhan Saboo is ADYPS5461Q.

For the complete profile of Yashovardhan Saboo, along with details of his educational qualifications, professional experience, position/posts held in the past, directorships held, other ventures, special achievements and business and financial activities, see "Our Management" on page 225.

Our Company confirms that the permanent account number, bank account number, passport number, Aadhaar card number and driving license number of our Promoter shall be submitted to the Stock Exchanges at the time of filing of the Draft Red Herring Prospectus with them.

## **Details of our Promoter Companies**

# a) KDDL Limited

(i) Corporate Information

Our Promoter, KDDL Limited was incorporated on January 8, 1981 under the provisions of the Companies Act, 2013, pursuant to a certificate of incorporation issued by Registrar of Companies,

Himachal Pradesh. The registered office of KDDL Limited is situated at Plot No. 3, Sector III, Parwanoo, Himachal Pradesh-173220. The corporate identity number is L33302HP1981PLC008123.

KDDL Limited is engaged in the business of manufacturing of watch components (watch dials and watch hands), precision engineering components and press tools.

The equity shares of KDDL Limited are currently listed on BSE and NSE.

KDDL Limited has not changed it activities since the date of its incorporation.

KDDL Limited is the holding company of Mahen Distribution Limited.

# (ii) Details of Promoters of our Corporate Promoter

The promoters of KDDL Limited are Yashovardhan Saboo and Rajendra Kumar Saboo.

## (iii) Board of Directors

The Board of Directors of KDDL Limited are:

- (i) Yashovardhan Saboo
- (ii) Anil Khanna
- (iii) Jai Vardhan Saboo
- (iv) Vishal Satinder Sood
- (v) Praveen Gupta
- (vi) Sanjiv Sachar
- (vii) Ranjana Agarwal
- (viii) Sanjeev Kumar Masown

# (iv) Shareholding Pattern

The authorised share capital of KDDL Limited is ₹ 25,00,00,000 divided into 2,50,00,000 equity shares of face value of ₹ 10 each and the issued and paid-up share capital of KDDL Limited is ₹ 12,73,70,640 divided into 1,27,37,064 equity shares of face value of ₹ 10 each.

The following table provides details of the shareholding pattern of KDDL Limited as on September 30, 2021:

Category of shareholder	No. of sharehol ders	No. of fully paid up equity shares held	Total no. shares held	Shareholding as a % of total no. of shares (calculated as per SCRR, 1957) As a % of (A+B+C2)	No. of Voting Rights	% of Total Voting right	No. of equity shares held in dematerial ized form
(A) Promoter & Promoter Group	12	59,69,29	59,69,292	46.87	59,69,29 2	46.87	59,69,292
(B) Public	4,803	67,67,77 2	67,67,772	53.13	67,67,77 2	53.13	65,64,833
(C1) Shares underlying DRs	-	-	-	0.00	-	0.00	-
(C2) Shares held by Employee	-	-	-	0.00	-	0.00	-

Category of shareholder	No. of sharehol ders	No. of fully paid up equity shares held	Total no. shares held	Shareholding as a % of total no. of shares (calculated as per SCRR, 1957) As a % of (A+B+C2)	No. of Voting Rights	% of Total Voting right	No. of equity shares held in dematerial ized form
Trust							
(C) Non Promoter- Non Public	-	-	-	0.00	-	0.00	-
<b>Grand Total</b>	4,815	1,27,37, 064	1,27,37,06 4	100.00	1,27,37,0 64	100.00	1,25,34,125

# (v) Change in control

There has been no change in control or management of KDDL Limited in the three years immediately preceding the date of the Draft Red Herring Prospectus.

## b) Mahen Distribution Limited

## (i) Corporate Information

Our Promoter, Mahen Distribution Limited was incorporated May 28, 2009 under the provisions of the Companies Act, 2013, pursuant to a certificate of incorporation issued by Registrar of Companies, Chandigarh. The registered office of Mahen Distribution Limited is situated at Kamla Centre, S.C.O. 88-89, Sector 8C, Chandigarh 160009. The corporate identification number is U93000CH2009PLC031625.

Mahen Distribution Limited is involved in the business of distribution of watches.

Mahen Distribution Limited has not changed it activities from the date of its incorporation.

# (ii) Details of Promoters of our Corporate Promoter

The promoters of Mahen Distribution Limited are KDDL Limited, Yashovardhan Saboo, Satvika Saboo, Pranav Shankar Saboo, Usha Saboo, Anuradha Saboo and Dinesh Agrawal. For details of directors of promoters of Mahen Distribution Limited i.e. please refer to directors of KDDL Limited on page 249.

# (iii) Board of Directors

The Board of Directors of Mahen Distribution Limited are:

- (i) Yashovardhan Saboo,
- (ii) Vijay Sarup Mathur; and
- (iii) C. Raja Sekhar.

# (iv) Shareholding Pattern

The authorised share capital of Mahen Distribution Limited is  $\[ \] 9,28,80,000 \]$  divided into 73,50,000 equity shares of face value of  $\[ \] 10 \]$  each; 230,000 12% Cumulative Preference Shares of  $\[ \] 56 \]$  each and 100,000 12% Cumulative Preference Shares of  $\[ \] 65 \]$  each and the issued and paid-up share capital of Mahen Distribution Limited is  $\[ \] 6,00,57,000 \]$  divided into 60,05,700 equity shares of face value of  $\[ \] 10 \]$  each.

The following table provides details of the shareholding pattern of Mahen Distribution Limited as on December 31, 2021:

Name of shareholders	No. of equity shares held	% of shareholding
KDDL Limited	59,28,694	98.72
Satvika Saboo	1	0
Yashovardhan Saboo	77,001	1.28
Pranav Shankar Saboo	1	0
Usha Saboo	1	0
Anuradha Saboo	1	0
Dinesh Agrawal	1	0
Total	60,05,700	100

# (v) Change in control

There has been no change in control or management of Mahen Distribution Limited in the three years immediately preceding the date of the Draft Red Herring Prospectus.

Our Company confirms that the permanent account numbers, bank account numbers, company identification numbers and addresses of Registrar of Companies of each of our Promoter companies have been submitted to the Stock Exchanges on which the specified securities are proposed to be listed, at the time of filing of the Draft Red Herring Prospectus with them.

#### Changes in control

Other than as disclosed in "Capital Structure – Build-up of our Promoters' shareholding in our Company" on page 89, there has not been any effective change in the management and control of our Company in the five years immediately preceding the date of this Draft Red Herring Prospectus.

## **Interest of our Promoters**

Our Promoters are interested in our Company to the extent: (1) that they have promoted our Company; (2) of their respective shareholding, the shareholding of their relatives and entities in which the Promoters are interested and which hold Equity Shares in our Company and the dividend payable upon such shareholding, if any, and other distributions in respect of the Equity Shares held by them, their relatives or such entities, if any; (3) of being Directors and/or Key Management Personnel of our Company and the sitting fees /remuneration, benefits and reimbursement of expenses, payable to them, as per the terms of their employment agreement, as applicable, payable by our Company to them; and (4) that our Company has undertaken transactions with them, or their relatives or entities in which our Promoters hold shares or have an interest, if applicable and (5) to the extent deposits held by them with the Company. For further details, see "Capital Structure", "Our Management", and "Offer Document Summary – Summary of Related Party Transactions" on pages 81, 225 and 22, respectively.

Further, our Promoter is also director on the boards, or are shareholders, trustees, proprietors, members or partners, of certain entities forming part of the Promoter Group, Group Companies, Subsidiary and other entities with which our Company has had related party transactions and may be deemed to be interested to the extent of the payments made by our Company, if any, to such entities forming part of the Promoter Group, Group Companies and such other entities. For the payments that are made by our Company to certain entities forming part of the Promoter Group, Group Companies and other related parties, see "Offer Document Summary – Summary of Related Party Transactions" on page 22.

No sum has been paid or agreed to be paid to any of our Promoters or to any firm or company in which our Promoters are interested, in cash or shares or otherwise by any person, either to induce them to become or to qualify them, as directors or promoters or otherwise for services rendered by such Promoter(s) or by such firm or company, in connection with the promotion or formation of our Company.

For details regarding the shareholding of our Promoters in our Company and our Subsidiary, see sections "Capital Structure", "Our Subsidiaries and Joint Venture" and "Our Management", beginning on pages 81, 223 and 225, respectively.

# Interest in property, land, construction of building and supply of machinery

None of our Promoters have any interest in any property acquired by our Company in the preceding three years from the date of this Draft Red Herring Prospectus or proposed to be acquired by our Company or in any transaction with respect to the acquisition of land, construction of building or supply of machinery except to the extent of leases entered by Ethos Limited with KDDL Limited for lease of the properties including its Corporate Office.

# Payment or Benefits to our Promoters or Promoter Group

Except as stated in the sections "Offer Document Summary – Summary of Related Party Transactions" and "Our Management" beginning on page 22 and 225, there has been no amount or benefit paid or given, respectively, to our Promoters or members of the Promoter Group during the two years prior to the filing of this Draft Red Herring Prospectus and no amount or benefit is intended to be paid or given to any of our Promoters or members of the Promoter Group.

## Material guarantees to third parties

Except the pledge of 3,60,000 shares of KDDL Limited held by Yashovardhan Saboo in favour of Bank of Maharashtra for securing the credit facilities availed by our Company, personal guarantee of Yashovardhan Saboo to IDBI Bank Limited, Bank of Maharashtra and Jammu & Kashmir Bank Limited for securing the credit facilities availed by our Company and corporate guarantee of KDDL Limited to IDBI Bank Limited, Bank of Maharashtra and Jammu & Kashmir Bank Limited for securing the credit facilities availed by our Company, our Promoters have not given any material guarantees to any third party with respect to the equity shares. For details of the same, please refer to "History and Certain Corporate Matters" on page 216.

## Companies or firms with which our Promoters have disassociated in the last three years

Our Promoter have not disassociated themselves from any company in last three years except as follows:

Our Promoter, Yashovardhan Saboo sold his entire shareholding in Anacott Trading SA through a contract of sale of shares dated September 27, 2021, for transfer of his entire shareholding to Beanstalk SA, a swiss company, for CHF 90,000. Yashovardhan Saboo, has received entire consideration for his shareholding.

#### **Confirmations**

Our Promoters and members of our Promoter Group have not been declared nor identified as wilful defaulters in terms of the SEBI ICDR Regulations. Further, there are no violations of securities laws committed by our Promoters and members of our Promoter Group in the past and no proceedings for violation of securities laws are pending against them except as disclosed in this Draft Red Herring Prospectus.

Our Promoters and members of our Promoter Group have not been prohibited from accessing or operating in capital markets under any order or direction passed by SEBI or any other regulatory or governmental authority.

Our Promoters are not and have never been promoters, directors or person in control of any other company which is prohibited from accessing or operating in capital markets under any order or direction passed by SEBI or any other regulatory or governmental authority.

Except Mahen Distribution Limited our Promoter and Pasadena Retail Private Limited, our Joint Venture, which are in similar line of business, our Promoters are not involved in any venture that is in the same line

of activities or business as that of our Company.

# **Promoter Group**

Persons constituting the Promoter Group (other than our Promoters) of our Company in terms of Regulation 2(1) (pp) of the SEBI ICDR Regulations 2018 are set out below:

# Natural persons forming part of our Promoter Group (other than our Promoters):

Name of Promoter	Name of the individuals	Relationship with our Promoter
Yashovardhan Saboo	Anuradha Saboo	Spouse
	Rajendra Kumar Saboo	Father
	Usha Devi Saboo	Mother
	Jai Vardhan Saboo	Brother
	Satvika Saboo	Daughter
	Pranav Shankar Saboo	Son
	Narendra Kumar Mohatta	Spouse's Father
	Pushpa Manjari Mohatta	Spouse's Mother
	Alok Mohatta	Spouse's Brother

# Entities forming part of our Promoter Group (other than our Promoters):

Sr. No.	Name of the entities			
1.	Dream Digital Technology Private Limited			
2.	Satva Jewellery and Design Limited			
3.	Kamla Tesio Dials Limited			
4.	Saboo Ventures LLP			
5.	Saboo Housing Projects LLP			
6.	VBL Innovations Private Limited			
7.	Vardhan Properties and Investment Private Limited			
8.	Pylania SA			
9.	Kamla International Holdings SA			
10.	Pasadena Retail Private Limited			
11.	Cognition Digital LLP			
12.	Estima AG			
13.	Swades Capital LLC			
14.	Vardhan International LLP			

## **OUR GROUP COMPANIES**

In terms of the SEBI ICDR Regulations, the term "group companies", includes (i) such companies (other than promoter(s) and subsidiary(ies)) with which the relevant issuer company had related party transactions during the period for which financial information is disclosed, as covered under IndAS-24, and (ii) any other companies considered material by the board of directors of the relevant issuer company.

Accordingly, for (i) above, all such companies (other than our Subsidiary and Promoters) with which there were related party transactions during the periods covered in the Restated Consolidated Summary Statements, as covered under the IndAS-24, shall be considered as Group Companies in terms of the SEBI ICDR Regulations.

Further, the Board in its meeting held on December 30, 2021 has decided that for the purpose of disclosure in the Offer Documents, as prescribed under the SEBI ICDR Regulations, the companies (other than promoters and subsidiaries) with which there were related party transactions as per the Restated Consolidated Summary Statements of the Company during any of the last three Fiscals and for the six months period ended September 30, 2021 in respect of which Restated Consolidated Summary Statements are included in the Offer Documents ("Relevant Period"), shall be identified as the group companies of the Company.

Accordingly, the following companies have been identified by our board as our Group Companies ("Group Companies"):

- 1. VBL Innovations Private Limited\*
- 2. Pylania SA\*
- 3. Pasadena Retail Private Limited\*
- 4. Dream Digital Technology Private Limited\*
- 5. Saboo Ventures LLP\*
- 6. Vardhan Properties and Investment Private Limited
- 7. Saboo Housing Projects LLP
- 8. Anacott Trading SA

\*the financial information for the preceding three years for the five largest Group Companies based on turnover has been hosted on the website of our Company as specified below, in accordance with the SEBI ICDR Regulations

# **Details of our Group Companies:**

1. VBL Innovations Private Limited ("VBL")

# Registered Office

The registered office of VBL is located at No.81-82, 7<sup>th</sup> Main, Phase III, Peenya Industrial Area, Bangalore, Karnataka 560058, India.

#### Financial Performance

In accordance with the SEBI ICDR Regulations, details of reserves (excluding revaluation reserves), sales, profit/(loss) after tax, basic earnings per share, diluted earnings per share and net asset value per share, derived from the latest audited financial statements available on a standalone basis of VBL, for the Fiscals 2021, 2020 and 2019, are available at <a href="https://www.ethoswatches.com/investors-information">https://www.ethoswatches.com/investors-information</a>.

## 2. Pylania SA

## Registered Office

The registered office of Pylania SA is located at ROUTE DE LA GARE 36, CH2012, AUVERNIER, NEUCHATEL.

#### Financial Performance

In accordance with the SEBI ICDR Regulations, details of reserves (excluding revaluation reserves), sales, profit/(loss) after tax, basic earnings per share, diluted earnings per share and net asset value per share, derived from the latest audited financial statements available on a standalone basis of Pylania SA, for the Fiscals 2021, 2020 and 2019, are available at <a href="https://www.ethoswatches.com/investors-information">https://www.ethoswatches.com/investors-information</a>

## 3. Pasadena Retail Private Limited (JV)

## Registered Office

The registered office of our JV is located at 713, Pearls Omaxe Building, Tower-2, Netaji Subhash Place, Wazirpur, North West, Delhi.

## Financial Performance

In accordance with the SEBI ICDR Regulations, details of reserves (excluding revaluation reserves), sales, profit/(loss) after tax, basic earnings per share, diluted earnings per share and net asset value per share, derived from the latest audited financial statements available on a standalone basis of our JV, for the Fiscals 2021, 2020 and 2019, are available at <a href="https://www.ethoswatches.com/investors-information">https://www.ethoswatches.com/investors-information</a>.

#### 4. Dream Digital Technology Private Limited ("DDTPL")

## Registered Office

The registered office of DDTPL is located at S.C.O. 88-89, Sector 8-C, Madhya Marg, Chandigarh 160018, India.

## Financial Performance

In accordance with the SEBI ICDR Regulations, details of reserves (excluding revaluation reserves), sales, profit/(loss) after tax, basic earnings per share, diluted earnings per share and net asset value per share, derived from the latest audited financial statements available on a standalone basis of DDTPL, for the Fiscals 2021, 2020 and 2019, are available at <a href="https://www.ethoswatches.com/investors-information">https://www.ethoswatches.com/investors-information</a>.

#### 5. Saboo Ventures LLP ("SV LLP")

## Registered Office

The registered office of SV LLP is located at S.C.O. 88-89 Sector 8-C, Madhya Marg, Chandigarh 160018, India.

# Financial Performance

In accordance with the SEBI ICDR Regulations, details of reserves (excluding revaluation reserves), sales, profit/(loss) after tax, basic earnings per share, diluted earnings per share and net asset value per share, derived from the latest audited financial statements available on a standalone basis of SV LLP, for the Fiscals 2021, 2020 and 2019, are available at https://www.ethoswatches.com/investors-information.

## 6. Vardhan Properties & Investment Private Limited ("VPIPL")

#### Registered Office

The registered office of VPIPL is located at S.C.O. 88-89, Sector 8-C, Madhya Marg, Chandigarh 160018, India.

## Financial Performance

In accordance with the SEBI ICDR Regulations, details of reserves (excluding revaluation reserves), sales, profit/(loss) after tax, basic earnings per share, diluted earnings per share and net asset value, derived from the latest audited financial statements available on a standalone basis of VPIPL, for the Fiscals 2021, 2020 and 2019, are available at <a href="https://www.ethoswatches.com/investors-information">https://www.ethoswatches.com/investors-information</a>.

#### 7. Saboo Housing Projects LLP ("SHP LLP")

#### Registered Office

The registered office of SHP LLP is located at S.C.O. 88-89 Sector 8-C, Madhya Marg, Chandigarh 160018, India.

## Financial Performance

In accordance with the SEBI ICDR Regulations, details of reserves (excluding revaluation reserves), sales, profit/(loss) after tax, basic earnings per share, diluted earnings per share and net asset value per share, derived from the latest audited financial statements available on a standalone basis of SHP LLP, for the Fiscals 2021, 2020 and 2019, are available at <a href="https://www.ethoswatches.com/investors-information">https://www.ethoswatches.com/investors-information</a>.

# 8. Anacott Trading SA^

#### Registered Office

The registered office of Anacott Trading SA is located at Rue de la Raffinerie 1 Neuchâtel, NEUCHÂTEL, 2000 Switzerland.

# Financial Performance

In accordance with the SEBI ICDR Regulations, details of reserves (excluding revaluation reserves), sales, profit/(loss) after tax, basic earnings per share, diluted earnings per share and net asset value per share, derived from the latest audited financial statements available on a standalone basis of Anacott Trading SA, for the Fiscals 2021, 2020 and 2019, are available at https://www.ethoswatches.com/investors-information.

^Note: Yashovardhan Saboo entered into a contract of sale of shares dated September 27, 2021, for transfer of his entire shareholding to Beanstalk SA, a swiss company, for CHF 90,000. Yashovardhan Saboo, has received entire consideration for his shareholding.

#### Litigation

There are no litigation of Group Companies which may have material effect on our Company, please refer to 'Outstanding Litigation and Material Developments' on page 395.

#### **Nature and extent of interest of Group Companies**

Our Group Companies do not have any interest in the promotion of our Company.

Our Group Companies are not interested in any property acquired by our Company in the three years preceding the filing of this Draft Red Herring Prospectus or proposed to be acquired by our Company.

Our Group Companies are not interested in any transactions for acquisition of land, construction of building or supply of machinery except as disclosed in "Offer Document Summary – Summary of Related Party Transactions" on page 22.

For further details regarding the payments made by our Company to our Group Companies, see "Offer Document Summary – Summary of Related Party Transactions" on page 22.

#### Common pursuits between our Group Companies and our Company

Our JV is also involved in the business of retail of watches like our Company, at present there is no conflict in relation to such similar business being carried out. Further, our Company and our JV will adopt the necessary procedures and practices as permitted by law to address any conflict situation as and when they arise.

# Related Business Transactions within the group and significance on the financial performance of our Company

Other than the transactions disclosed in the section "Offer Document Summary – Summary of Related Party Transactions" on page 22, there are no other business transactions between our Company and the Group Companies which are significant to the financial performance of our Company.

#### **Business interests or other interests**

Except as disclosed in "Offer Document Summary – Summary of Related Party Transactions" on page 22, our Group Companies do not have any business interest in our Company.

#### **Other Confirmations**

Our Group Companies do not have any securities listed on a stock exchange. For further details, see "Other Regulatory and Statutory Disclosures" on page 408. Further, our Group Companies have not made any public or rights issue of securities in the three years preceding the date of this Draft Red Herring Prospectus.

#### DIVIDEND POLICY

The declaration and payment of dividends, if any, will be recommended by our Board and approved by our shareholders, at their discretion, in accordance with provisions of our Articles of Association and applicable law, including the Companies Act. Our Board approved the formal dividend policy of the Company, at the Board meeting held on December 30, 2021, which includes parameters to be considered by the Board for declaration of dividend, with an objective of rewarding the shareholders of the Company.

The dividend if any, will depend on a number of factors, including but not limited to standalone net operating profit after tax, working capital requirements, capital expenditure requirements, resources required to fund acquisitions and / or new businesses, cash flow required to meet contingencies, outstanding borrowings, accumulated reserves including retained earnings, long term investment proposed, capital restructuring, debt reduction, cost of raising funds from alternate sources etc. The consolidated profits earned by the Company may either be retained and used for various purposes by the Company, or it may be distributed to the shareholders. There is no guarantee that any dividends will be declared or paid by our Company in the future. For details, see "Risk Factors – Our Company may not be able to pay dividends in the future." on page 51.

In addition, our ability to pay dividends may be impacted by a number of other factors, including restrictive covenants under the loan or financing documents, our Company is currently a party to or may enter into from time to time.

Our Company has not declared or paid any dividends in the last three Fiscal Years and until the filing of this Draft Red Herring Prospectus.

Our Company shall pay dividends, if declared, to the shareholders of our Company in accordance with the provisions of the Companies Act, the Articles of Association and provisions of the SEBI Listing Regulations and other applicable laws. Our Company may pay dividend by cheque, electronic clearance service, as will be approved by our Board in the future. Our Company may also, from time to time, pay interim dividends.

# **SECTION V: FINANCIAL STATEMENTS**

# RESTATED CONSOLIDATED SUMMARY STATEMENTS

[THE REMAINDER OF THIS PAGE IS INTENTIONALLY LEFT BLANK]

# Independent Auditors' Examination Report on the Restated Ind AS Consolidated Summary Statements of Ethos Limited

To
The Board of Directors
Ethos Limited
Kamla Centre
SCO 88-89, Sector 8-C,
Chandigarh, 160009,
India

Dear Sirs.

- We S.R. Batliboi & Co. LLP, Chartered Accountants ("we", or "us" or "SRBC") have 1. examined the attached Restated Ind AS Consolidated Summary Statements of Ethos Limited (the "Company"), its subsidiary (the Company and its subsidiary together referred to as the "Group"), and its joint venture, comprising the Restated Ind AS Consolidated Summary Statements of Assets and Liabilities as at September 30, 2021, March 31, 2021, March 31, 2020 and March 31, 2019, the Restated Ind AS Consolidated Summary Statements of Profit and Loss (including other comprehensive income), the Restated Ind AS Consolidated Summary Statement of Change in Equity, the Restated Ind AS Consolidated Summary Statement of Cash Flow, for the six month period ended September 30, 2021 and for the years ended March 31, 2021, March 31, 2020 and March 31, 2019 and the Summary Statement of Significant Accounting Policies, and other explanatory information (collectively, the "Restated Ind AS Consolidated Summary Statements"), as approved by the Board of Directors of the Company at their meeting held on January 19, 2022, for the purpose of inclusion in the Draft Red Herring Prospectus ("DRHP") prepared by the Company in connection with its proposed Initial Public Offer of equity shares ("IPO") prepared in terms of the requirements of:
  - a) Section 26 of Part 1 of Chapter III of The Companies Act, 2013 (the "Act");
  - b) the Securities and Exchange Board of India (Issue of Capital and Disclosure Requirements) Regulations, 2018, as amended (the "ICDR Regulations"); and
  - c) the Guidance Note on Reports in Company Prospectuses (Revised 2019) issued by the Institute of Chartered Accountants of India ("ICAI"), as amended from time to time (the "Guidance Note").
- 2. The preparation of Restated Ind AS Consolidated Summary Statements, which are to be included in the DRHP, is the responsibility of the management of the Company, for the purpose set out in paragraph 15 below. The Restated Ind AS Consolidated Summary Statements have been prepared by the Management of the Company on the basis of

preparation stated in paragraph 2 of Annexure V to the Restated Ind AS Consolidated Summary Statements. The responsibility of the management of the companies included in the Group and its joint venture includes designing, implementing and maintaining adequate internal control relevant to the preparation and presentation of the Restated Ind AS Consolidated Summary Statements. The management of the companies included in the Group and its joint venture are also responsible for identifying and ensuring that the Group and its joint venture comply with the Act, ICDR Regulations and the Guidance Note.

- 3. We have examined such Restated Ind AS Consolidated Summary Statements taking into consideration:
  - a) the terms of reference and our engagement agreed upon with you vide our engagement letter dated January 04, 2022, requesting us to carry out work on such Restated Ind AS Consolidated Summary Statements, proposed to be included in the DRHP of the Company in connection with the proposed IPO of the Company;
  - b) The Guidance Note. The Guidance Note also requires that we comply with the ethical requirements of the Code of Ethics issued by the ICAI;
  - Concept of test checks and materiality to obtain reasonable assurance based on verification of evidence supporting the Restated Ind AS Consolidated Summary Statements; and
  - the requirements of Section 26 of the Act and applicable provisions of the ICDR Regulations.
    - Our work was performed solely to assist you in meeting your responsibilities in relation to your compliance with the Act, the ICDR Regulations and the Guidance Note in connection with the proposed IPO.
- 4. These Restated Ind AS Consolidated Summary Statements have been compiled by the management from:
  - (a) Audited interim consolidated Ind AS financial statements of the Group and its joint venture as at and for the six months period ended September 30, 2021 which were prepared in accordance with Indian Accounting Standard 34 "Interim Financial Reporting", as prescribed under Section 133 of the Act read with Companies (Indian Accounting Standards) Rules 2015, as amended, and other accounting principles generally accepted in India (referred to as "Ind AS"), which have been approved by the Board of Directors at their meeting held on January 19, 2022.

- (b) Audited consolidated financial statements of the Group and its joint venture as at and for the years ended March 31, 2021 and March 31, 2020 which were prepared in accordance with the Indian Accounting Standards (referred to as "Ind AS") as prescribed under Section 133 of the Act read with Companies (Indian Accounting Standards) Rules 2015, as amended and other accounting principles generally accepted in India, which have been approved by the Board of Directors at their meetings held on June 11, 2021 and June 25, 2020 respectively.
- (c) Audited consolidated financial statements of the Group as at and for the year ended March 31, 2019 which were prepared in accordance with the Indian Accounting Standards (referred to as "Ind AS") as prescribed under Section 133 of the Act read with Companies (Indian Accounting Standards) Rules 2015, as amended and other accounting principles generally accepted in India, which have been approved by the Board of Directors at their meeting held May 04, 2019.
- 5. For the purpose of our examination, we have relied on:
  - (a) Auditors' Reports issued by us dated January 19, 2022, June 11, 2021 and June 25, 2020, on the Consolidated Financial Statements of the Group and its joint venture as at and for the six months period ended September 30, 2021 and as at and for the years ended March 31, 2021 and March 31, 2020, as referred in Paragraph 4 (a) and 4 (b) above.
  - (b) Auditor's report issued by the previous auditor dated May 04, 2019 on the consolidated financial statements of the Group as at and for the financial year ended March 31, 2019 referred in Paragraph 4 (c) above.
- 6. As indicated in our audit reports referred to in paragraph 4 above
  - (a) we did not audit the financial statements of a subsidiary and a joint venture whose financial statements include total assets, total revenues, net cash inflows / (outflows) and share of profit/ loss in its joint venture included in the consolidated financial statements, for the relevant years is tabulated below, which have been audited by other auditors (the "Other Auditors") and whose reports have been furnished to us by the Company's management. Our opinion on the consolidated financial statements, in so far as it related to the amounts and disclosures included in respect of these components, was based solely on the reports of the Other Auditors.

(Rs in Lakhs)

			(110 III <b>=</b> aiti10
Particulars	As at and for the six-month period ended September 30, 2021	As at and for the year ended March 31, 2021	As at and for the year ended March 31, 2020
<b>T</b>	•		0=0.0=
Total Assets	328.81	411.51	358.27
Total Revenue	51.95	477.38	804.01
Net Cash	(27.14)	112.18	(23.42)
inflows/(outflows)			
Share of profit/	(7.00)	13.50	(33.43)
(loss) in joint			
venture			

(b) The information for the comparative year presented, has been restated to reflect rectification and reclassifications in the consolidated Ind AS financial statements previously presented to conform to the presentation of the consolidated Ind AS financial statements for the year ended March 31, 2020. Refer to Note 50 to Consolidated financial statements, which describes the nature and impact of such adjustments/reclassification.

Our opinion on the consolidated financial statements is not modified in respect of above matters.

7. The audit for the financial year ended March 31, 2019 was conducted by the Company's previous auditor, B S R & Co. LLP, Chartered Accountants (the "Previous Auditor"). The audit report on the consolidated financial statements issued by the Previous Auditor included the following other matter:

We did not audit the financial statement of 1 subsidiary whose share of total assets (before consolidation adjustments), total revenues (before consolidation adjustments) and net cash inflows (before consolidation adjustments) in the consolidated financial statement, for the relevant years is tabulated below, which have been audited by other auditor, Mukta Arvind and Associates, and whose report have been furnished to us by the Company's management and our opinion on the consolidated financial statement, in so far as it relates to the amounts and disclosures included in respect of this component, is based solely on the report of the other auditor:

(Rs. in lakhs)

Particulars	As at and for the year ended March 31, 2019
Total Assets	367.01

Total Revenue	871.88
Net Cash inflow/(outflows)	18.21

The opinion of the Previous Auditor on the consolidated Ind AS financial statements is not modified in respect of the above matter.

- 8. The Previous Auditor has examined the Restated Consolidated Summary Statements. Accordingly, reliance has been placed on the independent practitioners' examination report dated January 19, 2022 on the restated consolidated statement of assets and liabilities as at March 31, 2019 and the restated consolidated statement of profit and loss (including other comprehensive income), statement of changes in equity and cash flow statement for the year ended March 31, 2019, the Summary Statement of Significant Accounting Policies, and other explanatory information (Collectively, the "2019 Restated Ind AS Consolidated Summary Statements") examined by them for the said year. They have also confirmed that the 2019 Restated Ind AS Consolidated Summary Statements:
  - (a) have been prepared after incorporating adjustments for the changes in accounting policies and should be read with the basis of preparation of the 2019 Restated Ind AS Consolidated Summary Statements which states that there are no material errors and that adjustments have been made for regrouping/reclassifications retrospectively in the financial year ended March 31, 2019, to reflect the same accounting treatment as per the accounting policies and grouping/classifications followed as at and for the sixmonth period ended September 30, 2021;
  - (b) does not contain any qualifications requiring adjustments.
  - (c) have been prepared in accordance with the Act, ICDR Regulations and Guidance Note.
- 9. The Other Auditors referred to in paragraph 6 above, have examined the restated summary statements of the subsidiary and joint venture listed in Annexure 1 and included in these Restated Ind AS Consolidated Summary Statements. The Other Auditors have confirmed that those restated summary statements:
  - (i) have been prepared after incorporating adjustments for the changes in accounting policies, material errors and regrouping/reclassifications retrospectively in financial years ended March 31, 2021, March 31, 2020 and March 31, 2019 to reflect the same accounting treatment as per the accounting policies and grouping/classifications followed as at and for the six months period ended September 30, 2021;

- (ii) does not contain any qualifications requiring adjustments; and
- (iii) have been prepared in accordance with the Act, ICDR Regulations and the Guidance Note.
- 10. Based on our examination, also as per the reliance placed on the examination report submitted by the Previous Auditor and Other Auditors for the respective period/years, and according to the information and explanations given to us and, we report that the Restated Ind AS Consolidated Summary Statements:
  - a) have been prepared after incorporating adjustments for the changes in accounting policies, material errors and regrouping/reclassifications retrospectively in the financial years ended March 31, 2021, March 31, 2020 and March 31, 2019 to reflect the same accounting treatment as per the accounting policies and grouping/classifications followed as at and for the six months period ended September 30, 2021;
  - b) there are no qualifications in the auditors' reports on the audited consolidated financial statements of the Group and its joint venture for the six months period ended September 30, 2021 and for the year ended March 31, 2021 and March 31, 2020 and in the auditors' reports on the audited consolidated financial statements of the Group for the year ended March 31, 2019 which require any adjustment to the Restated Consolidated Summary Statements.

Qualifications in the Companies (Auditor's Report) Order, 2016 issued by the Central Government of India in terms of sub-section (11) of Section 143 of the Act, included in audit reports of the Standalone financial statements of the Company for the year ended March 31, 2021 March 31, 2020 and March 2019 which do not require any corrective adjustments in the Restated Ind AS Consolidated Summary Statements have been disclosed under in Annexure VI to the Restated Ind AS Consolidated Summary Statements.

Emphasis of Matter paragraph included in the auditors report on the Consolidated financial statement of the Group and its joint venture for the six months period ended September 30, 2021 and year ended March 31, 2021 and March 31, 2020 which do not require any corrective adjustments in the Restated Ind AS Consolidated Summary Statements are as follows;

Emphasis of Matter - September 30, 2021

We draw attention to Note 42 to the accompanying Interim consolidated Ind AS financial statements, which describes the uncertainties and impact of COVID-19

pandemic on the Group's operations and results as assessed by the management. Our opinion is not modified in respect of this matter.

Emphasis of Matter – March 31, 2021

We draw attention to Note 41 to the Consolidated Ind AS financial statements, which describes the uncertainties and the impact of second wave of Covid-19 pandemic on the Group's operations and results as assessed by the management. Our opinion is not modified in respect of this matter.

Emphasis of Matter – March 31, 2020

We draw attention to Note 42 to the consolidated Ind AS Financial Statements, which describes the uncertainties and the impact of Covid-19 pandemic on the Group's operations and results as assessed by the management. Our opinion is not modified in respect of this matter.

- c) have been prepared in accordance with the Act, ICDR Regulations and the Guidance Note.
- 11. We have not audited any financial statements of the Group and its joint venture as of any date or for any period subsequent to September 30, 2021. Accordingly, we express no opinion on the financial position, results of operations, cash flows or change in equity of the Group and its joint venture as of any date or for any period subsequent to September 30, 2021.
- 12. The Restated Ind AS Consolidated Summary Statements do not reflect the effects of events that occurred subsequent to the respective dates of the reports on the Audited Consolidated Financial Statements mentioned in paragraph 5 above.
- 13. This report should not in any way be construed as a reissuance or re-dating of any of the previous audit reports issued by us or the Previous Auditor, nor should this report be construed as a new opinion on any of the financial statements referred to herein.
- 14. We have no responsibility to update our report for events and circumstances occurring after the date of the report.

15. Our report is intended solely for use of the Board of Directors for inclusion in the DRHP to be filed with SEBI, BSE Limited and National Stock Exchange of India Limited, in connection with the proposed IPO of the Company. Our report should not be used, referred to or distributed for any other purpose. Accordingly, we do not accept or assume any liability or any duty of care for any other purpose or to any other person to whom this report is shown or into whose hands it may come.

# For S.R. BATLIBOI & CO. LLP

**Chartered Accountants** 

ICAI Firm Registration Number: 301003E/E300005

\_\_\_\_\_

# per Anil Gupta

Partner

Membership No.: 87921

UDIN: 22087921AAAAAK1276

New Delhi

January 19, 2022

# **Annexure 1**

Subsidiary and Joint Venture of the Company audited by other auditors as at September 30, 2021, March 31, 2021 and March 31, 2020 and for the six months period ended September 30, 2021 and each of the years ended March 31, 2021 and March 31, 2020:

Name of Component	Component	Name of the other
	<u>Type</u>	<u>auditor</u>
Cognition Digital LLP	Subsidiary	Mukta Arvind &
		Associates
Pasadena Retail Private Limited	Joint Venture	Singhal Karun & Co.

Annexure-I Restated Consolidated Summary Statement of Assets and Liabilities (All amounts in Rs. lakhs, except for share data and if otherwise sto As at As at 30 September 2021 Particulars Notes 31 March 2021 31 March 2020 31 March 2019 ASSETS Non-current assets Property, plant and equipment 3,068,32 3.059.35 2,121,77 3 3,102.07 Capital work-in-progress 315.16 375.73 440.02 69.88 3 80.94 Intangible assets 64.16 64.48 57.45 Right-of-use assets 39 7,673.71 7,928.32 9,340.92 6,790.50 Intangible assets under development 4 5.61 5.61 38.21 148.07 5 Investment in joint venture 80.07 66.57 Financial assets 6 11.86 9.79 4.80 7.23 - Loans 1,144.94 889.10 836.04 1,017.04 - Other financial assets Non current tax assets (net) 147.30 147.43 144.63 123.24 Deferred tax assets (net) 936.85 866.25 806 98 818 82 10 120.48 116.49 214.72 Other non-current assets 298.13 Total non-current assets 13,551.59 14,630,44 11,712.41 13,664.60 Current assets 20,556.94 21,151.81 19.777.12 Inventories 11 21,859.01 Financial assets - Trade receivables 1,218.04 938.32 618.13 891.61 12 - Cash and cash equivalents 13 3,193.51 1,830.83 983.60 756.76 - Other bank balances 14 724.31 220.47 109.99 120.97 - Loans 6 36.09 18.13 14.19 11.61 - Other financial assets 570.72 1.011.70 1 278 58 680.81 Other current assets 15 1,665.71 1,576.50 2.381.52 2,161,45 Total current assets 25,652.79 27,565.21 27,960.28 25,180,15 Total assets 41,624.88 39,204.38 42,195.65 36,892.56 EQUITY AND LIABILITIES Equity Equity share capital 1.831.76 1.821.28 1.821.28 1,690.17 16 17 Other equity 14,218.69 13,740.08 13,165.50 11,350.26 Equity attributable to owners of the Company 16,050.45 15,561.36 14,986.78 13,040.43 Non controlling interest 0.00 0.00 0.00 0.00 16,050.45 15,561.36 13,040.43 Total equity 14,986.78 Liabilities Non-current liabilities Financial liabilities 1.575.94 18 (i) 2,365,19 1,708.22 1,620,46 - Borrowings - Lease liabilities 39 6,831.13 6,888.66 7,963.38 5,295.40 - Other financial liabilities 19 52.81 90.00 94.52 48.86 Provisions 20 147.58 157.09 130.04 110.23 Total non-current liabilities 9,396.71 8,843.97 9,763.88 7,074.95 Current liabilities Financial liabilities 3,479.91 3,490.61 5,998.75 6,086.06 - Borrowings 18 (ii) - Lease liabilities 2,118.71 1,913.60 1,890.74 1,903.13 39 -Trade payables -total outstanding dues of micro enterprises and small 21 52.96 0.72 1.93 enterprises -total outstanding dues of creditors other than micro enterprises 6,761.05 21 8,239.31 7,198.63 7,241.34 and small enterprises - Other financial liabilities 22 897.63 971.03 979.03 929.69 23 1,057.84 1,023.62 Other current liabilities 916.91 654.29

The above statement should be read with Annexure V, Annexure VI and Annexure VII to the restated consolidated summary statements

20

24

As per our report of even date

Current tax liabilities (net)

Total current liabilities

Total equity and liabilities

Total liabilities

For S.R. Batliboi & Co. LLP

Chartered Accountants

ICAI firm registration no.: 301003E/E300005

Anil Gupta Partner

Provisions

Membership No. 87921

For and on behalf of the Board of Directors of Ethos Limited

305.15

16,177.72

25,574.43

41,624.88

60.43

249.45

58.10

14,799.05

23,643.02

39,204,38

Y.Saboo Managing Director DIN 00012158

Anil Khanna Director DIN 00012232

Ritesh Kumar Agrawal Chief Financial Officer

Pranav Shankar Saboo Chief Executive Officer

237.36

17,444.99

27,208.87

42,195.65

38.00

135.53

307.43

16,777.18

23,852.13

36,892.56

Anil Dhiman Company Secretary

Place: New Delhi Date: 19 January 2022

Place: Chandigarh Date: 19 January 2022

(All amounts in Rs. lakhs, except for share data and if otherwise stated)					
	Annexure VII				
n e i	N-4	Six months period ended	Year ended 31 March 2021		Year ende
Particulars	Notes	30 September 2021	31 March 2021	31 March 2020	31 March 201
Revenue from operations	25	22,331.40	38,657.07	45,784.91	44,352.90
Other income	26	754.60	1,657.16	315.65	156.73
Total Income (I)	20	23,086.00	40,314.23	46,100.56	44,509.63
Total Income (1)		20,000,00	10,011120	10,100,00	11,000100
Expenses					
Purchase of stock-in-trade	27	17,547.53	26,084.91	34,205.38	34,988.34
Changes in inventory of stock-in-trade	28	(1,374.69)	2,081.89	(1,302.07)	(3,453.65
Employee benefits expense	29	1,928.78	2,920.31	3,317.02	3,312.52
Finance costs	30	760.34	1,698.21	1,962.89	1,611.95
Depreciation and amortization expense	31	1,440.67	3,135.91	3,278.90	2,566.21
Other expenses	32	2,276.82	3,596.77	4,406.44	3,836.47
Total expenses (II)	·-	22,579.45	39,518.00	45,868.56	42,861.84
Restated profit before share of joint venture and tax (III= I-II)		506.55	796.23	232.00	1,647.79
Share of Profit/(Loss) of joint venture (net of income tax) (IV)		(7.00)	13.50	(33.43)	-
Restated Profit before tax (V= III-IV)		499.55	809.73	198.57	1,647.79
Tax expense, comprising:					
- Current tax	33	193.83	289.43	319.41	983.68
- Deferred tax (credit)/charge		(69.69)	(58.23)	12.56	(324.77
Total tax expense (VI)		124.14	231.20	331.97	658.91
Restated Profit/(loss) for the period / year (VII = V-VI)		375.41	578.53	(133.40)	988.88
Other comprehensive income					
Items that will not be reclassified to profit or loss					
- Re-measurement of loss on defined benefit plans		(3.53)	(4.99)	(2.85)	(29.76
- Income tax relating to items that will not be re-classified to profit and loss		0.91	1.04	0.72	10.40
Restated other comprehensive (loss) for the period / year		(2.62)	(3.95)	(2.13)	(19.36
		(-11-2)	(43.4)	(=::=)	(2.10.0
Restated total comprehensive Income/(loss) for the period / year		372.79	574.58	(135.53)	969.52
Restated earnings/(loss) per equity share [nominal value of Rs. 10 (previous period/year Rs.					
10)]	34				
Basic (Rs.)*		2.06	3.18	(0.75)	5,22
Diluted (Rs.)*		2.06	3.15	(0.75)	5.22
*not annualised for the six months period ended 30 September 2021					
The above statement should be read with Annexure V, Annexure VI and Annexure VII to the	e restated consolidated s	ummary statements			
As per our report of even date					
E CD D 42 14 C LID			E 1 1 1 10 00 5	1 en	** ** *
For S.R. Batliboi & Co. LLP Chartered Accountants			For and on behalf of the B	oard of Directors of Eth	ios Limited
ICAI firm registration no.: 301003E/E300005					
<u> </u>					
			W.C.I.	. 272	
			Y.Saboo Managing Director	Anil Khanna Director	
			ivianaging Director	Director	

Anil Gupta

Partner Membership No. 87921

Place: New Delhi Date: 19 January 2022

DIN 00012158 DIN 00012232

Ritesh Kumar Agrawal Chief Financial Officer Pranav Shankar Saboo Chief Executive Officer

Anil Dhiman Company Secretary

Place: Chandigarh Date: 19 January 2022

270

PARTICULARS	Six months period ended 30 September 2021	For the year ended 31 March 2021	For the year ended 31 March 2020	For the year ended 31 March 2019
A. OPERATING ACTIVITIES				
Restated Profit before tax	499.55	809.73	198.57	1,647.79
Adjustments to reconcile profit before tax to net cash flows:				
Depreciation and amortization expense	1,440.67	3,135.91	3,278.90	2,566.21
Property, plant and equipment written off and loss on sale of property, plant & equipment	15.31	34.60	91.38	-
Profit on disposals of property, plant and equipment	-	(5.31)	-	-
Interest expense	754.57	1,689.95	1,962.89	1,611.95
Interest income	(106.71)	(110.34)	(113.93)	(96.84)
Provisions/liabilities no longer required written back	(82.46)	(75.64)	(110.59)	(58.87)
Share of loss/(profit) of joint venture	7.00	(13.50)	33.43	-
Share options lapsed	(9.41)	-	(18.11)	(7.81)
Unrealized foreign exchange (gain) / loss	(25.44)	(55.00)	68.67	(22.76)
Rent waiver on lease liabilities	(531.15)	(1,402.22)	-	-
Gain on termination of lease contracts	(1.09)	(60.79)	(83.88)	-
Allowance for bad and doubtful debts	(33.19)	(2.90)	105.38	-
Allowance for bad and doubtful advances	-	22.85	-	-
Advances / deposits / Bad debts written off	45.66	51.76	63.50	38.41
Cash generated from operations before working capital changes	1,973.31	4,019.10	5,476.21	5,678.08
Movements in working capital:				
(Increase)/decrease in inventories	(1,374.69)	2,081.89	(1,302.07)	(3,453.65)
(Increase) in loans	(20.03)	(8.93)	(0.15)	(12.89)
(Increase)/decrease in other financial assets	272.47	190.49	(347.07)	(511.21)
(Increase)/decrease in other assets	(105.59)	808.79	(477.07)	(81.60)
(Increase)/decrease in trade receivables	606.94	(315.19)	(152.10)	(245.99)
Increase in provisions	42.66	34.15	118.79	71.06
Increase/(decrease) in trade payables	1,178.66	21.26	426.32	(880.71)
(Decrease)/Increase in other financial liabilities	(62.92)	(125.14)	64.33	409.89
(Decrease)/Increase in other current liabilities	126.76	(87.47)	501.35	(348.90)
Cash flow from operations	2,637.57	6,618.95	4,308.55	624.08
Income tax paid (net)	(191.37)	(272.13)	(610.23)	(739.72)
Net cash flow from/(used in) operating activities (A)	2,446.20	6,346.82	3,698.32	(115.64)
B. INVESTING ACTIVITIES				
Acquisition of property, plant and equipment (including intangible assets, capital work in progress, intangible assets under development	(377.75)	(959.51)	(1,426.43)	(1,298.09)
and capital advances)				
Proceeds from sale of property, plant and equipment	12.67	15.00	78.61	0.65
Payment towards purchase of investments	(75.01)	-	(100.00)	-
Investment in bank deposits (having original maturity of more than three months)	(509.84)	(74.70)	(24.80)	94.06
Interest received	26.69	15.53	16.52	13.14
Net cash (used in) investing activities (B)	(923.24)	(1,003.68)	(1,456.10)	(1,190.24)
C. FINANCING ACTIVITIES				
Proceeds from issue of equity share capital (including premium)	125.70	_	2,100.00	2,917.98
Proceeds from non-current borrowings	1,265.85	1,145.89	602.17	384.10
Repayment of non-current borrowings	(252.69)	(848.75)	(784.85)	(213.32)
Proceeds from current borrowings having maturity period more than 3	, , ,	· · · · · · · · · · · · · · · · · · ·		· · · · · ·
months  Repayment of current borrowing having maturity period more than 3	56.82	218.30	237.11	73.99
months	(160.08)	(212.60)	(97.40)	(64.26)
Proceeds from/repayments of current borrowings (net)	(263.64)	(2,678.70)	(88.86)	1,195.73
Payment of principal portion of lease liabilities	(205.24)	(474.52)	(2,094.82)	(1,359.85)
Interest paid on lease liabilities	(496.08)	(1,056.90)	(1,072.25)	(846.56)
Interest paid-others	(230.92)	(588.63)	(816.48)	(754.08)
Net cash flow from/(used in) financing activities (C)	(160.28)	(4,495.91)	(2,015.38)	1,333.73
, , (2)	(=====0)	(-,	(=,====0)	-,

(All amounts in Rs. lakhs, except for share data and if otherwise stated)

PARTICULARS	Six months period ended 30 September 2021	For the year ended 31 March 2021	For the year ended 31 March 2020	For the year ended 31 March 2019
NET INCREASE IN CASH AND CASH EQUIVALENTS (A+B+C)	1,362.68	847.23	226.84	27.85
Cash and cash equivalents at the beginning of the period / year	1,830.83	983.60	756.76	728.91
Cash and cash equivalents at the end of the period / year	3,193.51	1,830.83	983.60	756.76
Notes:				
1. Cash and cash equivalents include :				
Balance with banks in current accounts	2,077.24	341.22	903.13	261.79
Cheques, drafts on hand	7.25	12.71	4.86	304.88
Cash on hand	50.50	35.03	66.63	101.12
Credit cards receivable	58.52	42.87	8.98	88.97
Fixed Deposit with original maturity of less than 3 months	1,000.00	1,399.00	-	-
Cash and cash balance at the end of the period / year (Refer Note 13)	3,193.51	1,830.83	983.60	756.76

- 2. The above cash flow statement has been prepared under indirect method set out in the applicable Indian Accounting Standard (Ind AS) 7 on Statement of Cash Flows.
- 3. Refer note 18(ii) for reconciliation of movements of liabilities to cash flows arising from financing activities.
- 4. Refer note 39 for non-cash investing activities in form of additions to right of use assets.

The above statement should be read with Annexure V, Annexure VI and Annexure VII to the restated consolidated summary statements

As per our report of even date

For S.R. Batliboi & Co. LLP

Chartered Accountants

ICAI firm registration no.: 301003E/E300005

**Anil Gupta** Partner

Membership No. 87921

For and on behalf of the Board of Directors of Ethos Limited

Anil Khanna

DIN 00012232

Pranav Shankar Saboo

Chief Executive Officer

Director

Y.Saboo Managing Director

DIN 00012158

Ritesh Kumar Agrawal

Chief Financial Officer

**Anil Dhiman** Company Secretary

Place: New Delhi Date: 19 January 2022 Place: Chandigarh Date: 19 January 2022 (All amounts in Rs. lakhs, except for share data and if otherwise stated)

		As at 30 September			As at arch 2021		s at rch 2020	As : 31 March	
a.	Equity share capital	Number	Amount	Number	Amount	Number	Amount	Number	Amount
	At the beginning of the period / year	1,82,12,812	1,821.28	1,82,12,812	1,821.28	1,69,01,713	1,690.17	1,59,08,564	1,590.86
	Issue of share capital during the period / year	1,04,750	10.48	-	-	13,11,099	131.11	9,93,149	99.31
	Balance at the end of the period / year #	1,83,17,562	1,831.76	1,82,12,812	1,821.28	1,82,12,812	1,821.28	1,69,01,713	1,690.17

# Refer note 16

#### b. Other Equity

. Other Equity								
	Compulsory convertible cumulative	Deemed capital	Share application money		Reserves a	nd surplus		Total
	preference shares	contribution	pending allotment	Share options outstanding	Capital reserve	Securities premium	Retained earnings	
Balance as at 01 April 2018	750.00	50.51	-	78.62	1.67	7,367.78	(678.71)	7,569.87
- Restated profit for the year	-	-	-	-	-	-	988.88	988.88
-Other comprehensive loss (net of tax)	-	-	-	-	-	-	(19.36)	(19.36)
Total comprehensive income for the year	-	-	-	-	-	-	969.52	969.52
-Issue of equity shares for cash	-	-	-	-	-	2,800.68	-	2,800.68
-Share options lapsed	-	-	-	(7.81)	-	-	-	(7.81)
-Share application money		-	18.00	-	-	-	-	18.00
Balance as at 31 March 2019	750.00	50.51	18.00	70.81	1.67	10,168.46	290.81	11,350.26
- Restated loss for the year	-	-	-	-	-	-	(133.40)	(133.40)
-Other comprehensive loss (net of tax)		-	-	-	-	-	(2.13)	(2.13)
Total comprehensive income for the year	-	-	-	-	-	-	(135.53)	(135.53)
-Issue of equity shares for cash	-	-	-	-	-	2,736.88	-	2,736.88
of compulsory convertible cumulative preference shares	(750.00)	-	-	-	-	-	-	(750.00)
-Share options lapsed	-	-	-	(18.11)	-	-	-	(18.11)
-Share option exercised	-	-	-	(5.33)	-	5.33	-	-
-Share alloted against application money		-	(18.00)	-	-	-	-	(18.00)
Balance as at 31 March 2020		50.51	-	47.37	1.67	12,910.67	155.28	13,165.50
- Restated profit for the year	-	-	-	-	-	-	578.53	578.53
-Other comprehensive loss (net of tax)		-	-	-	-	-	(3.95)	(3.95)
Total comprehensive income for the year		-	-	-	-	-	574.58	574.58
Balance as at 31 March 2021		50.51	-	47.37	1.67	12,910.67	729.86	13,740.08
- Restated profit for the period	-	-	-	-	-	-	375.41	375.41
-Other comprehensive loss (net of tax)		-	-	-	-	-	(2.62)	(2.62)
Total comprehensive income for the period	-	-	-	-	-	-	372.79	372.79
-Share options lapsed	-	-	-	(9.41)	-	-	-	(9.41)
-Share options exercised		-	-	(37.96)	-	153.19	-	115.23
As at 30 September 2021	-	50.51	-	-	1.67	13,063.86	1,102.65	14,218.69

The above statement should be read with Annexure V, Annexure VI and Annexure VII to the restated consolidated summary statements

As per our report of even date

For S.R. Batliboi & Co. LLP

Chartered Accountants

For and on behalf of the Board of Directors of Ethos Limited

Anil Gupta

Y.Saboo

Managing Director
DIN: 00012158

Anil Khanna Director DIN 00012232 Ritesh Kumar Agrawal Chief Financial Officer Pranav Shankar Saboo Chief Executive Officer

Partner Membership No. 87921

> Anil Dhiman Company Secretary

Place: New Delhi Pla Date: 19 January 2022 Dat

Place: Chandigarh Date: 19 January 2022

273

## Annexure - V Significant Accounting Policies to the Restated Consolidated Summary Statements

(All amounts in Rs. lakhs, except for share data and if otherwise stated)

# 1. Corporate Information

Ethos Limited ("the Company" or "the Parent Company"), is a public limited company domiciled in India and was incorporated on 05 November 2007 under the provisions of the Companies Act applicable in India. These Restated Consolidated Summary Statements comprise the Company, its subsidiary (referred to collectively as the "Group") and its joint venture. The registered office of the Company is located at Plot No. 3, Sector III, Parwanoo, Himachal Pradesh.

The Group's business consists of trading of watches, accessories and luxury items, marketing and support services and rendering of related after sale services.

Information on the Group's structure is provided in Note 2.2. Information on other related party relationships of the Group is provided in Note 40.

The Group's Restated Consolidated Summary Statements for the six months period ended 30 September 2021 and year ended 31 March 2021, 31 March 2020 and 31 March 2019 were approved for issue in accordance with a resolution of the directors on 19 January 2022.

#### 2. Significant accounting policies

## 2.1 Basis of preparation of Restated Consolidated Summary Statements

The Restated Consolidated Summary Statements of the Group comprise of Restated Consolidated Summary Statement of Assets and Liabilities as at 30 September, 2021, 31 March 2021, 31 March 2020 and 31 March 2019, the Restated Consolidated Summary Statement of Profit and Loss (including Other Comprehensive Income), the Restated Consolidated Summary Statement of Cash flows, the Restated Consolidated Summary Statement of Changes in Equity for the six months period ended 30 September 2021, year ended 31 March 2021, 31 March 2020 and 31 March 2019, and the Summary of Significant Accounting Policies and Other Explanatory Information of the Group (collectively, the "Restated Consolidated Summary Statements" or "Statements"). These Statements have been prepared by the Management specifically for the purpose of preparation of Restated Consolidated Summary Statements to be filed by the Company with the Securities and Exchange Board of India ("SEBI") in connection with its proposed initial public offering of equity shares of face value of Rs. 10 each of the Company comprising a fresh issue of equity shares and an offer for sale of equity shares held by the selling shareholders (collectively, the "Offering"). These Restated Consolidated Summary Statements have been prepared to comply in all material respects with the requirements of:

- (i) Section 26 of Part I of Chapter III of the Companies Act, 2013 (the "Act");
- (ii) Relevant provisions of the Securities and Exchange Board of India (Issue of Capital and Disclosure Requirements) Regulations, 2018, as amended ("/the SEBI ICDR Regulations") issued by the Securities and Exchange Board of India ('SEBI') on September 11, 2018 as amended from time to time in pursuance of the Securities and Exchange Board of India Act, 1992; and
- (iii) the Guidance Note on Reports in Company Prospectuses (Revised 2019) issued by the Institute of Chartered Accountants of India ("ICAI"), as amended from time to time (the "Guidance Note")

The Restated Consolidated Summary Statements have been prepared after incorporating adjustments for the changes in accounting policies and regrouping/reclassifications retrospectively in the financial year ended 31 March 2021, 31 March 2020 and 31 March 2019 respectively to reflect the same accounting treatment as per the accounting policies and grouping/classifications followed as at and for the six months period ended 30 September 2021.

## Annexure - V Significant Accounting Policies to the Restated Consolidated Summary Statements

(All amounts in Rs. lakhs, except for share data and if otherwise stated)

These Restated Consolidated Summary Statements have been compiled by the management from the audited Consolidated Ind AS Financial Statements of the Group for the period ended 30 September 2021 and year 31 March 2021, 31 March 2020 and 31 March 2019 prepared in accordance with Indian Accounting Standards (referred to as "Ind AS") as prescribed under Section 133 of the Act read with the Companies (Indian Accounting Standards) Rules, 2015 (as amended from time to time), other accounting principles generally accepted in India and presentation requirements of Division II of Schedule III to the Companies Act, 2013, (Ind AS compliant Schedule III), as applicable, which have been approved by the Board of Directors at their meetings held on 19 January 2022, 11 June 2021, 25 June 2020 and 4 May 2019 respectively. The Restated Consolidated Summary Statements are based on the classification provisions contained in Ind AS 1, 'Presentation of Financial Statements' and division II of Schedule III of the Companies Act 2013.

The accounting policies have been consistently applied by the Group in preparation of Restated Consolidated Summary Statements and are consistent with those adopted in the preparation of audited consolidated Ind AS financial statements for the six months period ended 30 September 2021.

The functional currency of the Group is the Indian rupee. These Restated Consolidated Summary Statements are presented in Indian rupees. All amounts have been rounded-off to the nearest lakhs, up to two places of decimal, unless otherwise indicated.

#### **Basis of measurement**

The Restated Consolidated Summary Statements have been prepared on the historical cost basis except for the following assets and liabilities which have been measured at fair value or revalued amount:

Items	Measurement basis			
Certain financial assets and liabilities	Fair value			
(including derivative instruments)				
(Refer accounting policy regarding financial instruments)				

The Company has prepared the Restated Consolidated Summary Statements on the basis that it will continue to operate as a going concern.

#### 2.2 Basis of Consolidation

The Restated Consolidated Summary Statements comprise the financial statement of the Group, and the entities controlled by the Group including its subsidiary and its joint venture for the six months period ended 30 September 2021 and year ended 31 March 2021, 31 March 2020 and 31 March 2019. Control is achieved when the Group is exposed, or has rights, to variable returns from its involvement with the investee and has the ability to affect those returns through its power over the investee.

Specifically, the Group controls an investee if and only if the Group has:

- Power over the investee (i.e. existing rights that give it the current ability to direct the relevant activities of the investee)
- Exposure, or rights, to variable returns from its involvement with the investee, and
- The ability to use its power over the investee to affects its returns.

Generally, there is a presumption that a majority of voting rights result in control. To support this presumption and when the Group has less than a majority of the voting or similar rights of an investee, the Group considers all relevant facts and circumstances in assessing whether it has power over an investee, including:

## Annexure - V Significant Accounting Policies to the Restated Consolidated Summary Statements

(All amounts in Rs. lakhs, except for share data and if otherwise stated)

- The contractual arrangement with the other vote holders of the investee.
- Rights arising from other contractual arrangements.
- The Group's voting rights and potential voting rights.
- The size of the group's holding of voting rights relative to the size and dispersion of the holdings of the other voting holders.

The Group re-assesses whether or not it controls an investee if facts and circumstances indicate that there are changes to one or more of the three elements of control. Consolidation of a subsidiary begins when the Group obtains control over the subsidiary and ceases when the Group loses control of the subsidiary. Assets, liabilities, income and expenses of a subsidiary acquired or disposed of during the year are included in the restated consolidated summary statements from the date the Group gains control until the date the Group ceases to control the subsidiary.

The Restated Consolidated Summary Statements are prepared using uniform accounting policies for like transactions and other events in similar circumstances. If a member of the Group uses accounting policies other than those adopted in the restated consolidated summary statements for like transactions and events in similar circumstances, appropriate adjustments are made to that Group member's financial statements in preparing the restated consolidated summary statements to ensure conformity with the Group's accounting policies.

The restated consolidated summary statements of all entities used for the purpose of consolidation are drawn up to same reporting date as that of the parent company, i.e., six months period ended 30 September 2021 and year ended on 31 March 2021, 31 March 2020 and 31 March 2019. When the end of the reporting period of the parent is different from that of a subsidiary, the subsidiary prepares, for consolidation purposes, additional financial information as of the same date as the financial statements of the parent to enable the parent to consolidate the financial information of the subsidiary, unless it is impracticable to do so.

#### Consolidation procedure:

- Combine like items of assets, liabilities, equity, income, expenses and cash flows of the parent with those of its subsidiaries. For this purpose, income and expenses of the subsidiary are based on the amounts of the assets and liabilities recognised in the consolidated financial statements at the acquisition date.
- Offset (eliminate) the carrying amount of the parent's investment in each subsidiary and the parent's portion of equity of each subsidiary. Business combinations policy explains how to account for any related goodwill.
- Eliminate in full intragroup assets and liabilities, equity, income, expenses and cash flows relating to transactions between entities of the group (profits or losses resulting from intragroup transactions that are recognised in assets, such as inventory and fixed assets, are eliminated in full). Intragroup losses may indicate an impairment that requires recognition in the consolidated financial statements. Ind AS 12 Income Taxes applies to temporary differences that arise from the elimination of profits and losses resulting from intragroup transactions.

Restated Consolidated Summary Statement of Profit and loss and each component of other comprehensive income (OCI) are attributed to the equity holders of the parent of the Group and to the non-controlling interests, even if this results in the non-controlling interests having a deficit balance. When necessary, adjustments are made to the summary statements of subsidiaries to bring their accounting policies into line with the Group's accounting policies. All intra-group assets and liabilities, equity, income, expenses and cash flows relating to transactions between members of the Group are eliminated in full on consolidation. The details of the consolidated entities are as follows:

# Annexure – V Significant Accounting Policies to the Restated Consolidated Summary Statements

(All amounts in Rs. lakhs, except for share data and if otherwise stated)

Name of	Principal	Relationship	Country of	% of	% of	% of	% of
the Entity	Activities	_	incorporation	holding	holding	holding	holding
				(30	(31	(31 March	(31
				September	March	2020)	March
				2021)	2021)		2019)
Cognition	IT based	Subsidiary	India	99.99%	99.99%	99.99%	99.99%
Digital	business						
LLP*	solutions						
Pasadena	Trading of	Joint Venture	India	50.00%	50.00%	50.00%	Nil
Retail	Watches						
Private							
Limited**							

<sup>\*</sup> The percentage of holding denotes the Share of Profits in LLP.

A change in the ownership interest of a subsidiary, without a loss of control, is accounted for as an equity transaction.

If the Group loses control over a subsidiary, it:

- Derecognises the assets (including goodwill) and liabilities of the subsidiary at their carrying amounts at the date when control is lost
- Derecognises the carrying amount of any non-controlling interests
- Derecognises the cumulative translation differences recorded in equity
- Recognises the fair value of the consideration received
- Recognises the fair value of any investment retained
- Recognises any surplus or deficit in profit or loss
- Recognise that distribution of shares of subsidiary to Group in Group's capacity as owners
- Reclassifies the parent's share of components previously recognised in OCI to profit or loss or transferred directly to retained earnings, if required by other Ind ASs as would be required if the Group had directly disposed of the related assets or liabilities

#### 2.3 Summary of significant accounting policies

#### a. Investment in Joint Venture

A joint venture is a type of joint arrangement whereby the parties that have joint control of the arrangement have rights to the net assets of the joint venture. Joint control is the contractually agreed sharing of control of an arrangement, which exists only when decisions about the relevant activities require unanimous consent of the parties sharing control.

The considerations made in determining whether significant influence or joint control are similar to those necessary to determine control over the subsidiaries.

The Group's investments in its joint venture are accounted for using the equity method. Under the equity method, the investment in a joint venture is initially recognised at cost. The carrying amount of the investment is adjusted to recognise changes in the Group's share of net assets of the joint venture since the

<sup>\*\*</sup> w.e.f. 03 May 2019

## Annexure - V Significant Accounting Policies to the Restated Consolidated Summary Statements

(All amounts in Rs. lakhs, except for share data and if otherwise stated)

acquisition date. Goodwill relating to the joint venture is included in the carrying amount of the investment and is not tested for impairment individually.

The Restated Consolidated Summary Statement of Profit and loss reflects the Group's share of the results of operations of the joint venture. Any change in OCI of those investees is presented as part of the Group's OCI. In addition, when there has been a change recognised directly in the equity of the joint venture, the Group recognises its share of any changes, when applicable, in the Restated Consolidated Summary Statement of Changes in Equity. Unrealised gains and losses resulting from transactions between the Group and the joint venture are eliminated to the extent of the interest in the joint venture.

If an entity's share of losses of a joint venture equals or exceeds its interest in the joint venture (which includes any long-term interest that, in substance, form part of the Group's net investment in the joint venture), the entity discontinues recognising its share of further losses. Additional losses are recognised only to the extent that the Group has incurred legal or constructive obligations or made payments on behalf of the joint venture. If the joint venture subsequently reports profits, the entity resumes recognising its share of those profits only after its share of the profits equals the share of losses not recognised.

The aggregate of the Group's share of profit or loss of a joint venture is shown on the face of the Restated Consolidated Summary Statement of Profit and loss outside the operating profit.

The financial statements of the joint venture are prepared for the same reporting period as the Group. When necessary, adjustments are made to bring the accounting policies in line with those of the Group.

After application of the equity method, the Group determines whether it is necessary to recognise an impairment loss on its investment in its joint venture. At each reporting date, the Group determines whether there is objective evidence that the investment in the joint venture is impaired. If there is such evidence, the Group calculates the amount of impairment as the difference between the recoverable amount of the joint venture and its carrying value, and then recognises the loss as 'Share of profit of a joint venture' in the statement of profit and loss.

Upon loss of joint control over the joint venture, the Group measures and recognises any retained investment at its fair value. Any difference between the carrying amount of the joint venture upon loss of joint control and the fair value of the retained investment and proceeds from disposal is recognised in profit or loss

#### b. Current versus non-current classification

The Group presents assets and liabilities in the Restated Consolidated Summary Statement of Assets and Liabilities based on current/non-current classification. An asset is treated as current when it is:

- Expected to be realised or intended to be sold or consumed in normal operating cycle.
- Held primarily for the purpose of trading.
- Expected to be realised within twelve months after the reporting period, or
- Cash or cash equivalent unless restricted from being exchanged or used to settle a liability for at least twelve months after the reporting period.

All other assets are classified as non-current.

A liability is current when:

- It is expected to be settled in normal operating cycle.
- It is held primarily for the purpose of trading.
- It is due to be settled within twelve months after the reporting period, or

## Annexure - V Significant Accounting Policies to the Restated Consolidated Summary Statements

(All amounts in Rs. lakhs, except for share data and if otherwise stated)

There is no unconditional right to defer the settlement of the liability for at least twelve months after the reporting period.

The terms of the liability that could, at the option of the counterparty, result in its settlement by the issue of equity instruments do not affect its classification.

The Group classifies all other liabilities as non-current.

Deferred tax assets and liabilities are classified as non-current assets and liabilities.

The operating cycle is the time between the acquisition of assets for processing and their realisation in cash and cash equivalents. The group has identified twelve months as its operating cycle.

## c. Property, plant and equipment ('PPE')

Recognition and measurement

Capital work-in-progress is stated at cost, net of accumulated impairment loss, if any. Property, plant and equipment is stated at cost of acquisition or construction which includes capitalised finance costs less accumulated depreciation and/or accumulated impairment loss, if any.

Cost of an item of PPE comprises its purchase price, including import duties and non-refundable purchase taxes, after deducting trade discounts and rebates, any directly attributable cost of bringing the item to its working condition for its intended use. The cost of a self-constructed item of property, plant and equipment comprises the cost of materials and direct labour, any other costs directly attributable to bringing the item to working condition for its intended use, and estimated costs of dismantling and removing the item and restoring the site on which it is located. If significant parts of an item of property, plant and equipment have different useful lives, then they are accounted for as separate items (major components) of property, plant and equipment.

## Recognition criteria

The cost of an item of property, plant and equipment is recognised as an asset if and only if,

- It is probable that future economic benefits associated with the item will flow to the entity, and
- The cost of the item can be measured reliably.

Capital work-in-progress comprises the cost of fixed assets that are not ready for their intended use at the reporting date, net of accumulated impairment loss, if any. Advances paid towards acquisition of PPE outstanding at each Balance sheet date, are shown under other non-current assets.

Any gain or loss on disposal of an item of property, plant and equipment is recognised in the Restated Consolidated Summary Statement of Profit and Loss.

Subsequent expenditure

Subsequent expenditure is capitalised only if it is probable that the future economic benefits associated with the expenditure will flow to the Group and its cost can be measured reliably with the carrying amount of the replaced part getting derecognised.

Depreciation

## Annexure - V Significant Accounting Policies to the Restated Consolidated Summary Statements

(All amounts in Rs. lakhs, except for share data and if otherwise stated)

Depreciation is calculated on cost of items of PPE less their estimated residual values over their estimated useful lives using the straight-line method and is recognised in the Restated Consolidated Summary Statement of Profit and Loss.

Depreciation on items of PPE is provided as per rates corresponding to the useful life specified in Schedule II to the Companies Act, 2013 of the Ministry of Corporate Affairs except for office equipments being mobile phones which are depreciated over the estimated life of two years from the date of capitalization on the basis of internal evaluation by the management basis which the management believes that this useful life best represents the period over which these asset will be used.

Depreciation on improvements carried out on buildings taken on lease is provided over the period of the lease or useful life of assets, whichever is lower. Refer lease policy at note no. '2.3(p) 'below for period of leases

On an item of property, plant and equipment discarded during the year, accelerated depreciation is provided upto the date on which such item of property, plant and equipment is discarded.

Depreciation method, useful lives and residual values are reviewed at each financial year-end and adjusted if appropriate.

Depreciation on additions (disposal) is provided on a pro-rata basis i.e from (upto) the date on which asset is ready for use (disposed of).

#### Derecognition

An item of property, plant and equipment is derecognised upon disposal or when no future economic benefits are expected from its use and disposal. Any gain or loss arising on derecognition of the asset is measured as the difference between the net disposal proceeds and the carrying amount of the asset and is recognised in the Restated Consolidated Summary Statement of Profit and Loss.

#### d. Intangible assets

## Acquired Intangible

Intangible assets that are acquired by the Group are measured initially at cost. Cost of an item of Intangible asset comprises its purchase price, including import duties and non-refundable purchase taxes, after deducting trade discounts and rebates, any directly attributable cost of bringing the item to its working condition for its intended use. After initial recognition, an intangible asset is carried at its cost less any accumulated amortisation and any accumulated impairment loss.

## Subsequent expenditure

Subsequent expenditure is capitalised only when it increases the future economic benefits embodied in the specific asset to which it relates. All other expenditure is recognised in Restated Consolidated Summary Statement of Profit and Loss as incurred.

#### Amortisation

Amortisation is calculated to write off the cost of intangible assets over their estimated useful lives using the straight-line method and is included in depreciation and amortisation expense in Restated Consolidated Summary Statement of Profit and Loss. The estimated useful life of Computer Software (ERP), Business Intelligence software and Website is 6 years.

## Annexure - V Significant Accounting Policies to the Restated Consolidated Summary Statements

(All amounts in Rs. lakhs, except for share data and if otherwise stated)

Amortisation method, useful life and residual values are reviewed at the end of each financial year and adjusted if appropriate.

#### Derecognition

Intangible assets are derecognised on disposal or when no future economic benefits are expected from its use and disposal.

#### e. Inventories

Inventories which comprises traded goods which are valued at the lower of cost and net realisable value. The cost of inventories is based on the weighted average cost method, and includes expenditure incurring in acquiring the inventories, and other costs incurred in bringing them to their present location and condition.

Net realisable value is the estimated selling price in the ordinary course of business, less the estimated costs necessary to make the sale.

The comparison of cost and net realisable value is made on an item-by-item basis.

# f. Retirement and other employee benefits

Short-term employee benefits

Short-term employee benefit obligations are measured on an undiscounted basis and are expensed as the related service is provided. A liability is recognised for the amount expected to be paid e.g., salaries and wages, short term compensated absences and bonus etc., if the Group has a present legal or constructive obligation to pay this amount as a result of past service provided by the employee, and the amount of obligation can be estimated reliably.

Post-employment benefits

#### Defined contribution plans

A defined contribution plan is a post-employment benefit plan under which an entity pays specified contributions to a separate entity and will have no legal or constructive obligation to pay further amounts. The Group makes specified monthly contributions towards employee provident fund and employee state insurance scheme ('ESI') to Government administered scheme which is a defined contribution plan. The Group's contribution is recognised as an expense in the Restated Consolidated Summary Statement of Profit and Loss during the period in which the employee renders the related service.

# Defined benefit plans

A defined benefit plan is a post-employment benefit plan other than a defined contribution plan. Gratuity is a defined benefit plan. The administration of the gratuity scheme has been entrusted to the Life Insurance Corporation of India ('LIC'). The Group's net obligation in respect of gratuity is calculated separately by estimating the amount of future benefit that employees have earned in the current and prior periods, discounting that amount and deducting the fair value of any plan assets.

The calculation of defined benefit obligation is performed annually by a qualified actuary using the projected unit credit method.

Re-measurements of the net defined benefit liability i.e. Gratuity, which comprise actuarial gains and losses are recognised in Other Comprehensive Income (OCI). Remeasurements are not reclassified to Restated

## Annexure - V Significant Accounting Policies to the Restated Consolidated Summary Statements

(All amounts in Rs. lakhs, except for share data and if otherwise stated)

Consolidated Summary Statement of Profit and Loss in subsequent periods. The Group determines the net interest expense (income) on the net defined benefit liability for the period by applying the discount rate used to measure the defined benefit obligation at the beginning of the annual period to the then- net defined benefit liability, taking into account any changes in the net defined benefit liability during the period as a result of contributions and benefit payments. Net interest expense and other expenses related to defined benefit plans are recognised in the Restated Consolidated Summary Statement of Profit and Loss.

When the benefits of a plan are changed or when a plan is curtailed, the resulting change in benefit that relates to past service ('past service cost' or 'past service gain') or the gain or loss on curtailment is recognised immediately in the Restated Consolidated Summary Statement of Profit and Loss. The Group recognises gains and losses on the settlement of a defined benefit plan when the settlement occurs.

## Compensated absences

The Group's net obligation in respect of long-term employee benefits other than post-employment benefits is the amount of future benefit that employees have earned in return for their service in the current and prior periods; that benefit is discounted to determine its present value, and the fair value of any related assets is deducted. Such obligation such as those related to compensate absences is measured on the basis of an annual independent actuarial valuation using the projected unit cost credit method. Remeasurements gains or lossess are recognised in Restated Consolidated Summary Statement of Profit and Loss in the period in which they arise. The Group presents the leave liability as a current liability in the balance sheet; to the extent it does not have an unconditional right to defer its settlement for 12 months after the reporting date. Where Group has the unconditional legal and contractual right to defer the settlement for a period beyond 12 months, the same is presented as non-current liability.

## g. Shared-based payments

Employees (including senior executives) of the Company receive remuneration in the form of share-based payments, whereby employees render services as consideration for equity instruments (equity-settled transactions).

The cost of equity-settled transactions is determined by the fair value at the date when the grant is made using an appropriate valuation model. Further details are given in Note 37(iv).

That cost is recognised, together with a corresponding increase in share-based payment (SBP) reserves in equity, over the period in which the performance and/or service conditions are fulfilled in employee benefits expense. The cumulative expense recognised for equity-settled transactions at each reporting date until the vesting date reflects the extent to which the vesting period has expired and the Company's best estimate of the number of equity instruments that will ultimately vest. The expense or credit in the statementRestated Consolidated Summary Statement of profitProfit and lossLoss for a period represents the movement in cumulative expense recognised as at the beginning and end of that period and is recognised in employee benefits expense.

Service and non-market performance conditions are not taken into account when determining the grant date fair value of awards, but the likelihood of the conditions being met is assessed as part of the Company's best estimate of the number of equity instruments that will ultimately vest. Market performance conditions are reflected within the grant date fair value. Any other conditions attached to an award, but without an associated service requirement, are considered to be non-vesting conditions. Non-vesting conditions are reflected in the fair value of an award and lead to an immediate expensing of an award unless there are also service and/or performance conditions.

No expense is recognised for awards that do not ultimately vest because non-market performance and/or service conditions have not been met. Where awards include a market or non-vesting condition, the transactions are treated as vested irrespective of whether the market or non-vesting condition is satisfied,

## Annexure - V Significant Accounting Policies to the Restated Consolidated Summary Statements

(All amounts in Rs. lakhs, except for share data and if otherwise stated)

provided that all other performance and/or service conditions are satisfied.

When the terms of an equity-settled award are modified, the minimum expense recognised is the grant date fair value of the unmodified award, provided the original vesting terms of the award are met. An additional expense, measured as at the date of modification, is recognised for any modification that increases the total fair value of the share-based payment transaction, or is otherwise beneficial to the employee. Where an award is cancelled by the entity or by the counterparty, any remaining element of the fair value of the award is expensed immediately through profit or loss.

The dilutive effect of outstanding options is reflected as additional share dilution in the computation of diluted earnings per share.

#### h. Provisions

A provision is recognised if, as a result of a past event, the Group has a present legal or constructive obligation that can be estimated reliably, and it is probable that an outflow of economic benefits will be required to settle the obligation. Provisions are determined by discounting the expected future cash flows (representing the best estimate of the expenditure required to settle the present obligation at the balance sheet date) at a pre-tax rate that reflects current market assessments of the time value of money and the risks specific to the liability. The unwinding of the discount is recognised as finance cost. Expected future losses are not provided for.

# i. Financial guarantee contracts

Financial guarantee contracts are recognised as a deemed equity contribution if no premium was paid when guarantee is received. Deemed equity contribution is initially measured at fair value.

The fair value of financial guarantees is determined as the present value of the difference in net cash flows between the contractual payments under the debt instrument and the payments that would be required without the guarantee, or the estimated amount that would be payable to a third party for assuming the obligations.

#### j. Contingent liabilities and contingent assets

A contingent liability exists when there is a possible but not probable obligation, or a present obligation that may, but probably will not, require an outflow of resources, or a present obligation whose amount cannot be estimated reliably. Contingent liabilities do not warrant provisions, but are disclosed unless the possibility of outflow of resources is remote.

Contingent assets usually arise from unplanned or other unexpected events that give rise to the possibility of an inflow of economic benefits to the entity. Contingent assets are recognized when the realisation of income is virtually certain, then the related asset is not a contingent asset and its recognition is appropriate.

A contingent asset is disclosed where an inflow of economic benefits is probable.

#### k. Commitments

Commitments include the amount of purchase order (net of advances) issued to parties for completion of assets. Provisions, contingent liabilities, contingent assets and commitments are reviewed at each reporting date.

# Annexure – V Significant Accounting Policies to the Restated Consolidated Summary Statements

(All amounts in Rs. lakhs, except for share data and if otherwise stated)

#### 1. Revenue from contract with customers

The Group earns revenue primarily from trading of watches, accessories and luxury items, marketing and support services and rendering of related after sale services. The Group has generally concluded that it is the principal in its revenue arrangement because it typically controls goods or services before transferring them to the customers.

Revenue is recognized upon transfer of control of promised products sold or services to customers in an amount that reflects the consideration the Group expects to receive in exchange for those products or services. To recognize revenues, the Group applies the following five step approach: (1) identify the contract with a customer, (2) identify the performance obligations in the contract, (3) determine the transaction price, (4) allocate the transaction price to the performance obligations in the contract, and (5) recognize revenues when a performance obligation is satisfied.

At contract inception, the Group assesses its promise to transfer products or services to a customer to identify separate performance obligations. The Group applies judgement to determine whether each product or services promised to a customer are capable of being distinct, and are distinct in the context of the contract, if not, the promised product or services are combined and accounted as a single performance obligation. The Group allocates the arrangement consideration to separately identifiable performance obligation based on their relative stand-alone selling price or residual method. Stand-alone selling prices are determined based on sale prices for the components when it is regularly sold separately, in cases where the Group is unable to determine the stand-alone selling price the Group uses third-party prices for similar deliverables or the Group uses expected cost plus margin approach in estimating the stand-alone selling price.

For performance obligations where control is transferred over time, revenues are recognized by measuring progress towards completion of the performance obligation. The selection of the method to measure progress towards completion requires judgment and is based on the nature of the promised products or services to be provided.

The method for recognizing revenues and costs depends on the nature of the products sold and services rendered.

#### Sale of goods

Revenue on sale of goods are recognized when the customer obtains control of the specified goods. The Group considers whether there are other promises in the contract that are separate performance obligations to which a portion of the transaction price needs to be allocated (e.g., customer loyalty points).

#### Variable Consideration

If the consideration in a contract includes the variable amount, the Group estimates the amount of consideration to which it will be entitled in exchange for transferring the goods to the customer. The variable consideration is estimated at contract inception and constrained until it is highly probable that a significant revenue reversal in the amount of cumulative revenue recognised will not occur when the associated uncertainty with the variable consideration is subsequently resolved. Some contracts for the sale of goods provide the customers with a right of return the goods within a specified period.

## Annexure - V Significant Accounting Policies to the Restated Consolidated Summary Statements

(All amounts in Rs. lakhs, except for share data and if otherwise stated)

The Group uses the expected value method to estimate the variable consideration given the large number of contracts that have similar characteristics. The Group then applies the requirements on constraining estimates of variable consideration in order to determine the amount of variable consideration that can be included in the transaction price. A refund liability is recognized for the goods that are expected to be returned (i.e., the amount not included in the transaction price). A right of return asset (and corresponding adjustment to cost of sales) is also recognised for the right to recover the goods from a customer.

#### Right of return assets

A right-of-return asset is recognised for the right to recover the goods expected to be returned by customers. The asset is measured at the former carrying amount of the inventory, less any expected costs to recover the goods and any potential decreases in value. The Group updates the measurement of the asset recorded for any revisions to its expected level of returns, as well as any additional decreases in the value of the returned products.

#### Refund liabilities

A refund liability is recognised for the obligation to refund some or all of the consideration received (or receivable) from the customer. The Group's refund liabilities arise from customers' right of return. The Group updates its estimates of refund liabilities (and the corresponding change in the transaction price) at the end of each reporting period.

## Customer loyalty programmes

For customer loyalty programmes, the fair value of the consideration received or receivable in respect of initial sale is allocated between the award credits and the other components of the sale. The amount allocated to award credits is deferred and is recognised as revenue when the award credits are redeemed and the Group has fulfilled its obligations to supply the discounted products under the terms of the programme or when it is no longer probable that the award credits will be redeemed.

## Cost to obtain a contract

The group pays sales incentive to its employees for each contract that they obtain for sale of watches, accessories and luxury items. Sales incentive are immediately recognised as an expense and included as part of employee benefits.

## Sale of services

Revenue from services rendered is recognised in Restated Consolidated Summary Statement of Profit and Loss as they are rendered based on agreements/ arrangements with the concerned parties, and recognised net of goods and services tax/ applicable taxes.

## Annexure - V Significant Accounting Policies to the Restated Consolidated Summary Statements

(All amounts in Rs. lakhs, except for share data and if otherwise stated)

#### **Contract balances**

## Trade Receivable

A receivable is recognised if an amount of consideration that is unconditional (i.e., only the passage of time is required before payment of the consideration is due). Refer to accounting policies of financial assets in Section of Financial instruments – initial recognition and subsequent measurement.

#### Contract liabilities

A contract liability is recognised if a payment is received or a payment is due (whichever is earlier) from a customer before the Group transfers the related goods or services. Contract liabilities are recognised as revenue when the Group performs under the contract (i.e., transfers control of the related goods or services to the customer).

# m. Recognition of interest income or expense

Interest income or expense is recognised using the effective interest method.

The 'effective interest rate' is the rate that exactly discounts the estimated future cash payments or receipts through the expected life of the financial instrument to:

- The gross carrying amount of the financial asset; or
- The amortised cost of the financial liability.

In calculating interest income and expense, the effective interest rate is applied to the gross carrying amount of the asset (when the asset is not credit-impaired) or to the amortised cost of the liability. However, for financial assets that have become credit-impaired subsequent to initial recognition, interest income is calculated by applying the effective interest rate to the amortised cost of the financial asset. If the asset is no longer credit-impaired, then the calculation of interest income reverts to the gross basis.

## n. Borrowing costs

Borrowing costs are interest and other costs (including exchange differences arising from foreign currency borrowings to the extent that they are regarded as an adjustment to interest costs) incurred by the Group in connection with the borrowing of funds. Borrowing costs directly attributable to acquisition or construction of an asset which necessarily take a substantial period of time to get ready for their intended use are capitalized as a part of cost of the asset. Other borrowing costs are recognised as an expense in the period in which they are incurred. Borrowing cost also includes exchange differences to the extent regarded as an adjustment to the borrowing costs.

#### o. Taxes

Income tax comprises current and deferred tax. It is recognised in Restated Consolidated Summary Statement of Profit and Loss except to the extent that it relates to a business combination or an item recognised directly in equity or in other comprehensive income.

#### Current tax

Current tax comprises the expected tax payable or receivable on the taxable income or loss for the year and

## Annexure - V Significant Accounting Policies to the Restated Consolidated Summary Statements

(All amounts in Rs. lakhs, except for share data and if otherwise stated)

any adjustment to the tax payable or receivable in respect of previous years. The amount of current tax reflects the best estimate of the tax amount expected to be paid or received after considering the uncertainty, if any, related to income taxes. It is measured using tax rates (and tax laws) enacted or substantively enacted by the reporting date.

Current tax assets and current tax liabilities are offset only if there is a legally enforceable right to set off the recognised amounts, and it is intended to realise the asset and settle the liability on a net basis or simultaneously.

Current income tax relating to items recognized outside Restated Consolidated Summary Statement of Profit and Loss is recognized outside Restated Consolidated Summary Statement of Profit and Loss (either in other comprehensive income (OCI) or in equity). Current tax items are recognized in correlation to the underlying transaction either in OCI or directly in equity. Management periodically evaluates positions taken in the tax returns with respect to situations in which applicable tax regulations are subject to interpretation and considers whether it is probable that a taxation authority will accept an uncertain tax treatment. The Group shall reflect the effect of uncertainty for each uncertain tax treatment by using either most likely method or expected value method, depending on which method predicts better resolution of the treatment.

# Deferred tax

Deferred tax is provided using the liability method on temporary differences between the carrying amounts of the assets and liabilities for financial reporting purposes and the corresponding amounts used for taxation purposes.

Deferred tax liabilities are recognized for all temporary differences, except when the deferred tax liability arises from the initial recognition of goodwill or an asset or liability in a transaction that is not a business combination and, at the time of the transaction, affects neither the accounting profit nor taxable profit or loss and In respect of taxable temporary differences associated with investments in subsidiaries, associates and interests in joint ventures, when the timing of the reversal of the temporary differences can be controlled and it is probable that the temporary differences will not reverse in the foreseeable future.

Deferred tax assets are recognised for all deductible temporary differences, the carry forward of unused tax credits and any unused tax losses. Deferred tax assets are recognised to the extent that it is probable that taxable profit will be available against which the deductible temporary differences, and the carry forward of unused tax credits and unused tax losses can be utilised, except when the deferred tax asset relating to the deductible temporary difference arises from the initial recognition of an asset or liability in a transaction that is not a business combination and, at the time of the transaction, affects neither the accounting profit nor taxable profit or loss and In respect of deductible temporary differences associated with investments in subsidiaries, associates and interests in joint ventures, deferred tax assets are recognised only to the extent that it is probable that the temporary differences will reverse in the foreseeable future and taxable profit will be available against which the temporary differences can be utilized.

The carrying amount of deferred tax assets is reviewed at each reporting date and reduced to the extent that it is no longer probable that sufficient taxable profit will be available to allow all or part of the deferred tax asset to be utilised. Unrecognised deferred tax assets are re-assessed at each reporting date and are recognised to the extent that it has become probable that future taxable profits will allow the deferred tax asset to be recovered.

Deferred tax assets and liabilities are measured at the tax rates that are expected to apply in the year when the asset is realized or the liability is settled, based on tax rates (and tax laws) that have been enacted or substantively enacted at the reporting date.

Deferred tax relating to items recognised outside Restated Consolidated Summary Statement of Profit and

## Annexure - V Significant Accounting Policies to the Restated Consolidated Summary Statements

(All amounts in Rs. lakhs, except for share data and if otherwise stated)

Loss is recognised outside Restated Consolidated Summary Statement of Profit and Loss (either in other comprehensive income or in equity). Deferred tax items are recognised in correlation to the underlying transaction either in OCI or directly in equity.

Tax benefits acquired as part of a business combination, but not satisfying the criteria for separate recognition at that date, are recognised subsequently if new information about facts and circumstances change. Acquired deferred tax benefits recognised within the measurement period reduce goodwill related to that acquisition if they result from new information obtained about facts and circumstances existing at the acquisition date. If the carrying amount of goodwill is zero, any remaining deferred tax benefits are recognised in OCI/ capital reserve depending on the principle explained for bargain purchase gains. All other acquired tax benefits realised are recognised in profit or loss.

The Group offsets deferred tax assets and deferred tax liabilities if and only if it has a legally enforceable right to set off current tax liabilities and assets and the deferred tax assets and deferred tax liabilities relate to income taxes levied by the same taxation authorities.

Sales tax/GST paid on acquisition of assets or on incurring expenses

Expenses and assets are recognised net of the amount of sales tax paid, except:

- When the tax incurred on a purchase of assets or services is not recoverable from the taxation authority, in which case, the tax paid is recognised as part of the cost of acquisition of the asset or as part of the expense item, as applicable.
- When receivables and payables are stated with the amount of tax included.

The net amount of tax recoverable from, or payable to, the taxation authority is included as part of receivables or payables in the balance sheet.

#### p. Leases

The group assesses at contract inception whether a contract is, or contains, a lease. That is, if the contract conveys the right to control the use of an identified asset for a period of time in exchange for consideration.

Group as a lessee

The Group applies a single recognition and measurement approach for all leases, except for short-term leases and leases of low-value assets. The Group recognises lease liabilities to make lease payments and right-of-use assets representing the right to use the underlying assets.

Right-of-use assets

The Group recognizes right-of-use assets at the commencement date of the lease (i.e., the date the underlying asset is available for use). Right-of-use assets are measured at cost, less any accumulated depreciation and accumulated impairment losses, and adjusted for any remeasurement of lease liabilities. The cost of right-of-use assets includes the amount of lease liabilities recognised, initial direct costs incurred, and lease payments made at or before the commencement date less any lease incentives received. Right-of-use assets are depreciated on a straight-line basis over the shorter of the lease term and the estimated useful lives of the assets, as follows:

Buildings 2 to 10 years

# Annexure - V Significant Accounting Policies to the Restated Consolidated Summary Statements

(All amounts in Rs. lakhs, except for share data and if otherwise stated)

If ownership of the leased asset transfers to the Group at the end of the lease term or the cost reflects the exercise of a purchase option, depreciation is calculated using the estimated useful life of the asset.

The right-of-use assets are also subject to impairment. Refer to the accounting policies in note no. 2.3(s) Impairment of non-financial assets.

### Lease Liabilities

At the commencement date of the lease, the Group recognises lease liabilities measured at the present value of lease payments to be made over the lease term. The lease payments include fixed payments (including in substance fixed payments) less any lease incentives receivable, variable lease payments that depend on an index or a rate, and amounts expected to be paid under residual value guarantees. The lease payments also include the exercise price of a purchase option reasonably certain to be exercised by the Group and payments of penalties for terminating the lease, if the lease term reflects the Group exercising the option to terminate. Variable lease payments that do not depend on an index or a rate are recognised as expenses (unless they are incurred to produce inventories) in the period in which the event or condition that triggers the payment occurs.

In calculating the present value of lease payments, the Group uses its incremental borrowing rate at the lease commencement date because the interest rate implicit in the lease is not readily determinable. After the commencement date, the amount of lease liabilities is increased to reflect the accretion of interest and reduced for the lease payments made. In addition, the carrying amount of lease liabilities is remeasured if there is a modification, a change in the lease term, a change in the lease payments (e.g., changes to future payments resulting from a change in an index or rate used to determine such lease payments) or a change in the assessment of an option to purchase the underlying asset.

### Short-term leases and leases of low-value assets

The Group applies the short-term lease recognition exemption to its short-term leases of machinery and equipment (i.e., those leases that have a lease term of 12 months or less from the commencement date and do not contain a purchase option). It also applies the lease of low-value assets recognition exemption to leases of office equipment that are considered to be low value. Lease payments on short-term leases and leases of low-value assets are recognised as expense on a straight-line basis over the lease term. The Group applies the short-term lease recognition exemption to its short-term leases except in case of lease contracts with related parties since there exist economic incentive for the Group to continue using the leased premises for a period longer than the 11 months and considering the contract is with the related parties, it does not foresee non-renewal of the lease term for future periods, thus basis the substance and economics of the arrangements, management believes that under Ind AS 116, the lease terms in the arrangements with related parties have been determined considering the period for which management has an economic incentive to use the leased asset (i.e. reasonable certain to use the asset for the said period of economic incentive). Such assessment of incremental period is based on management assessment of various factors including the remaining useful life of the asset as on the date of transition. Lease payments on short-term leases and leases of low-value assets are recognised as expense on a straight-line basis over the lease term.

# q. Financial instruments

A Financial instrument is any contract that gives rise to a financial asset of one entity and a financial liability or equity instrument of another entity.

# Annexure - V Significant Accounting Policies to the Restated Consolidated Summary Statements

(All amounts in Rs. lakhs, except for share data and if otherwise stated)

### Financial assets

### *Initial recognition and measurement*

Financial assets are classified, at initial recognition, as subsequently measured at amortised cost, fair value through other comprehensive income (OCI), and fair value through profit or loss. The classification of financial assets at initial recognition depends on the financial asset's contractual cash flow characteristics and the Group's business model for managing them. With the exception of trade receivables that do not contain a significant financing component or for which the Group has applied the practical expedient, all financial assets are recognised initially at fair value plus, in the case of financial assets not recorded at fair value through profit or loss, transaction costs that are attributable to the acquisition of the financial asset. Trade receivables that do not contain a significant financing component or for which the Group has applied the practical expedient are measured at the transaction price determined under Ind AS 115. Refer to the accounting policies in note no. 2.3(1) Revenue from contracts with customers. In order for a financial asset to be classified and measured at amortised cost or fair value through OCI, it needs to give rise to cash flows that are 'solely payments of principal and interest (SPPI)' on the principal amount outstanding. This assessment is referred to as the SPPI test and is performed at an instrument level. Financial assets with cash flows that are not SPPI are classified and measured at fair value through profit or loss, irrespective of the business model.

The Group's business model for managing financial assets refers to how it manages its financial assets in order to generate cash flows. The business model determines whether cash flows will result from collecting contractual cash flows, selling the financial assets, or both. Financial assets classified and measured at amortised cost are held within a business model with the objective to hold financial assets in order to collect contractual cash flows while financial assets classified and measured at fair value through OCI are held within a business model with the objective of both holding to collect contractual cash flows and selling.

Purchases or sales of financial assets that require delivery of assets within a time frame established by regulation or convention in the market place (regular way trades) are recognised on the trade date, i.e., the date that the Group commits to purchase or sell the asset.

### Subsequent measurement

For purposes of subsequent measurement, financial assets are classified in four categories:

- Debt instruments at amortised cost
- Debt instruments at fair value through other comprehensive income (FVOCI)
- Debt instruments, derivatives and equity instruments at fair value through profit or loss (FVPL)
- Equity instruments measured at fair value through other comprehensive income (FVOCI)

### Debt instruments at amortised cost

A 'debt instrument' is measured at the amortised cost if the asset is held within a business model whose objective is to hold assets for collecting contractual cash flows, and contractual terms of the asset give rise on specified dates to cash flows that are solely payments of principal and interest (SPPI) on the principal amount outstanding.

After initial measurement, such financial assets are subsequently measured at amortised cost using the effective interest rate (EIR) method. The effective interest rate is the rate that exactly discounts estimated future cash payments or receipts through the expected life of the financial instrument to the gross carrying amount of the financial asset or the amortised cost of the financial liability. Amortised cost is calculated by taking into account any discount or premium on acquisition and fees or costs that are an integral part of the EIR. The EIR amortisation is included in other income in the Restated Consolidated Summary

# Annexure – V Significant Accounting Policies to the Restated Consolidated Summary Statements

(All amounts in Rs. lakhs, except for share data and if otherwise stated)

Statement of Profit and Loss. The losses arising from impairment are recognised in the Restated Consolidated Summary Statement of Profit and Loss.

### Debt instrument at FVOCI

A 'debt instrument' is classified as at the FVOCI if the objective of the business model is achieved both by collecting contractual cash flows and selling the financial assets, and the asset's contractual cash flows represent SPPI.

Debt instruments included within the FVOCI category are measured initially as well as at each reporting date at fair value. Fair value movements are recognised in the other comprehensive income (OCI). On derecognition of the asset, cumulative gain or loss previously recognised in OCI is reclassified to the Restated Consolidated Summary Statement of Profit and Loss. Interest earned whilst holding FVTOCI debt instrument is reported as interest income using the EIR method.

### Debt instrument at FVPL

FVPL is a residual category for debt instruments. Any debt instrument, which does not meet the criteria for categorization as at amortised cost or as FVOCI, is classified as at FVPL. In addition, at initial recognition, the Group may irrevocably elect to designate a debt instrument, which otherwise meets amortised cost or FVOCI criteria, as at FVPL. However, such adoption is allowed only if doing so reduces or eliminates a measurement or recognition inconsistency (referred to as 'accounting mismatch').

Debt instruments included within the FVPL category are measured at fair value with all changes recognised in the Statement of Profit and Loss.

### Equity investments

All equity investments in scope of Ind AS 109 are measured at fair value. Equity instruments which are held for trading and contingent consideration recognised by an acquirer in a business combination to which Ind AS 103 applies are classified as at FVPL. For all other equity instruments, the Group may make an irrevocable adoption to present in other comprehensive income subsequent changes in the fair value. The Group makes such adoption on an instrument-by-instrument basis. The classification is made on initial recognition and is irrevocable.

If the Group decides to classify an equity instrument as at FVOCI, then all fair value changes on the instrument, excluding dividends, are recognised in the OCI. There is no recycling of the amounts from OCI to the Restated Consolidated Summary Statement of Profit and Loss, even on sale of investment. However, the Group may transfer the cumulative gain or loss to retained earnings.

Equity instruments included within the FVPL category are measured at fair value with all changes recognised in the Restated Consolidated Summary Statement of Profit and Loss.

### *Impairment of financial assets*

The Group recognises loss allowances for expected credit loss on financial assets measured at amortised cost. At each reporting date, the Group assesses whether financial assets carried at amortised cost are credit-impaired. A financial asset is 'credit-impaired' when one or more events that have detrimental impact on the estimated future cash flows of the financial assets have occurred.

Evidence that the financial asset is credit-impaired includes the following observable data:

- significant financial difficulty of the borrower or issuer;
- the breach of contract such as a default or being past due for 90 days or more;
- the restructuring of a loan or advance by the Group on terms that the Group would not consider otherwise;
- it is probable that the borrower will enter bankruptcy or other financial re-organisation; or

# Annexure – V Significant Accounting Policies to the Restated Consolidated Summary Statements

(All amounts in Rs. lakhs, except for share data and if otherwise stated)

- the disappearance of active market for a security because of financial difficulties.

The Group measures loss allowances at an amount equal to lifetime expected credit losses, except for the following, which are measured as 12 month expected credit losses:

- Bank balances for which credit risk (i.e. the risk of default occurring over the expected life of the financial instrument) has not increased significantly since initial recognition.

Loss allowances for trade receivables are always measured at an amount equal to lifetime expected credit losses. Lifetime expected credit losses are the expected credit losses that result from all possible default events over the expected life of a financial instrument.

12-month expected credit losses are the portion of expected credit losses that result from default events that are possible within 12 months after the reporting date (or a shorter period if the expected life of the instrument is less than 12 months). In all cases, the maximum period considered when estimating expected credit losses is the maximum contractual period over which the Group is exposed to credit risk.

When determining whether the credit risk of a financial asset has increased significantly since initial recognition and when estimating expected credit losses, the Group considers reasonable and supportable information that is relevant and available without undue cost or effort. This includes both quantitative and qualitative information and analysis, based on the Group's historical experience and informed credit assessment and including forward looking information.

# Measurement of expected credit losses

Expected credit losses are a probability-weighted estimate of credit losses. Credit losses are measured as the present value of all cash shortfalls (i.e. difference between the cash flow due to the Group in accordance with the contract and the cash flow that the Group expects to receive).

Presentation of allowance for expected credit losses in the balance sheet

Loss allowance for financial assets measured at the amortised cost is deducted from the gross carrying amount of the assets.

## Write-off

The gross carrying amount of a financial asset is written off (either partially or in full) to the extent that there is no realistic prospect of recovery. This is generally the case when the Group determines that the debtors do not have assets or sources of income that could generate sufficient cash flows to repay the amount subject to the write-off. However, financial assets that are written off could still be subject to enforcement activities in order to comply with the Group's procedure for recovery of amounts due.

# Derecognition of financial assets

A financial asset (or, where applicable, a part of a financial asset or part of a group of similar financial assets) is primarily derecognized (i.e., removed from the Group's balance sheet) when:

- The rights to receive cash flows from the asset have expired, or
- The Group has transferred its rights to receive cash flows from the asset or has assumed an obligation to pay the received cash flows in full without material delay to a third party under a 'pass-through' arrangement; and either (a) the Group has transferred substantially all the risks and rewards of the asset, or (b) the Group has neither transferred nor retained substantially all the risks and rewards of the asset, but has transferred control of the asset.

When the Group has transferred its rights to receive cash flows from an asset or has entered into a passthrough arrangement, it evaluates if and to what extent it has retained the risks and rewards of ownership. When it has neither transferred nor retained substantially all of the risks and rewards of the asset, nor

# Annexure - V Significant Accounting Policies to the Restated Consolidated Summary Statements

(All amounts in Rs. lakhs, except for share data and if otherwise stated)

transferred control of the asset, the Group continues to recognise the transferred asset to the extent of the Group's continuing involvement. In that case, the Group also recognises an associated liability. The transferred asset and the associated liability are measured on a basis that reflects the rights and obligations that the Group has retained.

#### Financial liabilities

## Initial recognition and measurement

Financial liabilities are classified, at initial recognition, as financial liabilities at fair value through profit or loss, loans and borrowings, payables as appropriate.

All financial liabilities are recognised initially at fair value and, in the case of loans and borrowings and payables, net of directly attributable transaction costs.

The Groups's financial liabilities include trade and other payables, loans and borrowings including bank overdrafts, financial guarantee contracts and derivative financial instruments.

### Subsequent measurement

For purposes of subsequent measurement, financial liabilities are classified in two categories:

- Financial liabilities at fair value through profit or loss (FVPL)
- Financial liabilities at amortised cost (loans and borrowings)

A financial liability is classified as at FVPL if it is classified as held-for-trading, or it is a derivative or it is designated as such on initial recognition. Financial liabilities at FVPL are measured at fair value and net gains and losses, including any interest expense, are recognised in Restated Consolidated Summary Statement of Profit and Loss.

Other financial liabilities are subsequently measured at amortised cost using the effective interest method. Interest expense and foreign exchange gains and losses are recognised in Restated Consolidated Summary Statement of Profit and Loss. Any gain or loss on derecognition is also recognised in Restated Consolidated Summary Statement of Profit and Loss.

# Derecognition of financial liabilities

A financial liability is derecognised when the obligation under the liability is discharged or cancelled or expires. When an existing financial liability is replaced by another from the same lender on substantially different terms, or the terms of an existing liability are substantially modified, such an exchange or modification is treated as the derecognition of the original liability and the recognition of a new liability. The difference in the respective carrying amounts is recognised in the Restated Consolidated Summary Statement of Profit and Loss.

# Derivative financial instruments

The Group uses various types of derivative financial instruments to hedge its currency and interest risk etc. Such derivative financial instruments are initially recognised at fair value on the date on which a derivative contract is entered into and are subsequently re-measured at fair value. Derivatives are carried as financial assets when the fair value is positive and as financial liabilities when the fair value is negative.

#### Offsetting

Financial assets and financial liabilities are offset and the net amount presented in the Restated Consolidated Summary Statement of Assets and Liabilities when, and only when, the Group currently has a legally enforceable right to set off the amounts and it intends either to settle them on a net basis or to realise the asset and settle the liability simultaneously.

# Annexure - V Significant Accounting Policies to the Restated Consolidated Summary Statements

(All amounts in Rs. lakhs, except for share data and if otherwise stated)

# r. Impairment of non-financial assets

The Group's non-financial assets other than inventories and deferred tax assets, are reviewed at each reporting date to determine if there is indication of any impairment. If any such indication exists, then the asset's recoverable amount is estimated. For impairment testing, assets that do not generate independent cash flows are grouped together into cash generating units (CGUs). Each CGU represents the smallest group of assets that generate cash inflows that are largely independent of the cash inflows of other assets or CGUs.

The recoverable amount of as CGU (or an individual asset) is the higher of its value in use and fair value less cost to sell. Value in use is based on the estimated future cash flows, discounted to their present value using a pre-tax discount rate that reflects current assessments of the time value of money and the risks specific to the CGU (or the asset).

The Group's corporate assets (e.g., central office building for providing support to various CGUs) do not generate independent cash inflows. To determine impairment of a corporate asset, recoverable amount is determined for the CGUs to which the corporate asset belongs.

An impairment loss is recognised whenever the carrying amount of an asset or its cash generating unit exceeds its recoverable amount. Impairment losses are recognised in Restated Consolidated Summary Statement of Profit and Loss. An impairment loss is reversed if there has been a change in the estimates used to determine the recoverable amount. Such a reversal is made only to the extent that the asset's carrying amount does not exceed the carrying amount that would have been determined net of depreciation or amortisation, if no impairment loss had been recognised.

# s. Foreign currency transactions

# Initial recognition

Transactions in foreign currencies are translated into the functional currency of the Group at the exchange rates at the dates of the transactions or an average rate if the average rate approximates the actual rate at the date of the transaction. The Restated consolidated summary statements are presented in INR, which is also the Parent Company's functional currency. Functional currency is the currency of the primary economic environment in which the Group operates and is normally the currency in which the Group primarily generates and expends cash.

# Measurement at the reporting date

Monetary assets and liabilities denominated in foreign currencies are translated into the functional currency at the exchange rate at the reporting date. Exchange differences arising on settlement or translation of monetary items are recognised in Restated Consolidated Summary Statement of Profit and Loss.

Non-monetary assets and liabilities that are measured at fair value in a foreign currency are translated into the functional currency at the exchange rate when the fair value was determined. Non-monetary assets and liabilities that are measured based on historical cost in a foreign currency are translated at the exchange rate at the date of the initial transaction.

# Annexure - V Significant Accounting Policies to the Restated Consolidated Summary Statements

(All amounts in Rs. lakhs, except for share data and if otherwise stated)

# t. Operating segments

An operating segment is a component of the Group that engages in business activities from which it may earn revenues and incur expenses, including revenues and expenses that relate to transactions with any of the Group's other components, and for which discrete financial information is available. All operating segments' operating results are reviewed regularly by the Group's Chief Operating Decision Maker (CODM) to make decisions about resources to be allocated to the segments and assess their performance.

### u. Cash and cash equivalents

Cash and cash equivalent in the balance sheet comprise cash at banks and on hand and short-term deposits with an original maturity of three months or less, that are readily convertible to a known amount of cash and subject to an insignificant risk of changes in value.

For the purpose of the statement of cash flows, cash and cash equivalents consist of cash and short-term deposits, as defined above, net of outstanding bank overdrafts as they are considered an integral part of the Group's cash management.

### v. Cash flow statement

Cash flows are reported using the indirect method, whereby profit for the period is adjusted for the effects of transactions of a non-cash nature, any deferrals or accruals of past or future operating cash receipts or payments and item of income or expenses associated with investing or financing cash flows. The cash flows from operating, investing and financing activities of the Group are segregated.

### w. Earnings per share

Basic earnings/ (loss) per share are calculated by dividing the net profit/ (loss) for the year attributable to equity shareholders by the weighted average number of equity shares outstanding during the year. The weighted average number of equity shares outstanding during the year is adjusted for events of bonus issue and share split. For the purpose of calculating diluted earnings/ (loss) per share, the net profit or loss for the year attributable to equity shareholders and the weighted average number of shares outstanding during the year are adjusted for the effects of all dilutive potential equity shares.

### x. Measurement of fair values

The Group measures financial instruments, such as, derivatives at fair value at each balance sheet date. Fair value is the price that would be received to sell an asset or paid to transfer a liability in an orderly transaction between market participants at the measurement date. The fair value measurement is based on the presumption that the transaction to sell the asset or transfer the liability takes place either:

- In the principal market for the asset or liability, or
- ► In the absence of a principal market, in the most advantageous market for the asset or liability The principal or the most advantageous market must be accessible by the Group.

The fair value of an asset or a liability is measured using the assumptions that market participants would use when pricing the asset or liability, assuming that market participants act in their economic best interest.

A fair value measurement of a non-financial asset takes into account a market participant's ability to generate economic benefits by using the asset in its highest and best use or by selling it to another market participant that would use the asset in its highest and best use.

# Annexure - V Significant Accounting Policies to the Restated Consolidated Summary Statements

(All amounts in Rs. lakhs, except for share data and if otherwise stated)

The Group uses valuation techniques that are appropriate in the circumstances and for which sufficient data are available to measure fair value, maximising the use of relevant observable inputs and minimising the use of unobservable inputs.

All assets and liabilities for which fair value is measured or disclosed in the financial statements are categorised within the fair value hierarchy, described as follows, based on the lowest level input that is significant to the fair value measurement as a whole:

- ▶ Level 1 Quoted (unadjusted) market prices in active markets for identical assets or liabilities
- ► Level 2 Valuation techniques for which the lowest level input that is significant to the fair value measurement is directly or indirectly observable
- ► Level 3 Valuation techniques for which the lowest level input that is significant to the fair value measurement is unobservable

For assets and liabilities that are recognised in the financial statements on a recurring basis, the Group determines whether transfers have occurred between levels in the hierarchy by re-assessing categorisation (based on the lowest level input that is significant to the fair value measurement as a whole) at the end of each reporting period.

For the purpose of fair value disclosures, the Group has determined classes of assets and liabilities on the basis of the nature, characteristics and risks of the asset or liability and the level of the fair value hierarchy as explained above.

Further information about the assumptions made in measuring fair values used in preparing these Restated Consolidated Summary Statements is included in the respective notes.

### y. Convertible preference shares

Convertible preference shares are separated into liability and equity components based on the terms of the contract.

On issuance of the convertible preference shares, the fair value of the liability component is determined using a market rate for an equivalent non-convertible instrument. This amount is classified as a financial liability measured at amortised cost (net of transaction costs) until it is extinguished on conversion or redemption.

The remainder of the proceeds is allocated to the conversion option that is recognised and included in equity since conversion option meets Ind AS 32 criteria for fixed to fixed classification. Transaction costs are deducted from equity, net of associated income tax. The carrying amount of the conversion option is not remeasured in subsequent years.

Transaction costs are apportioned between the liability and equity components of the convertible preference shares based on the allocation of proceeds to the liability and equity components when the instruments are initially recognised.

## 2.4 Changes in accounting policies and disclosures

## New and amended standards

# Annexure - V Significant Accounting Policies to the Restated Consolidated Summary Statements

(All amounts in Rs. lakhs, except for share data and if otherwise stated)

# a. Amendment to Ind AS 116 Leases: COVID-19 related Rent Concessions

The amendments are applicable for annual reporting periods beginning on or after the April 01, 2020. The Group has applied the practical expedient with effect from April 01, 2020. The amendments provide relief to lessees from applying Ind AS 116 guidance on lease modification accounting for rent concessions arising as a direct consequence of the Covid-19 pandemic received upto June 30, 2021. As a practical expedient, a lessee may elect not to assess whether a Covid-19 related rent concession from a lessor is a lease modification. A lessee that makes this election accounts for any change in lease payments resulting from the Covid-19 related rent concession the same way it would account for the change under Ind AS 116, if the change were not a lease modification.

The Group has accounted the unconditional rent concessions of Rs. 531.15 lakhs during the six months period ended September 30, 2021 (March 31, 2021: Rs. 1402.22 lakhs) in "other income" in the Restated Consolidated Summary Statement of Profit and Loss.

- b. The MCA has also carried out amendments to the following other accounting standards. The effect on adoption of following mentioned amendments were insignificant on the Restated Consolidated Summary Statements.
  - (i) Ind AS 103 Business Combination
  - (ii) Interest Rate Benchmark Reform Phase 2: Amendments to Ind AS 109, Ind AS 107, Ind AS 104 and Ind AS 116
  - (iii) Conceptual framework for financial reporting under Ind AS issued by ICAI
  - (iv) Amendment to Ind AS 105, Ind AS 16 and Ind AS 28
- c. On March 24, 2021, the Ministry of Corporate Affairs ("MCA") through a notification, amended schedule III of the Companies Act, 2013. The amendments revise Division I, II and III of schedule III and are applicable from April 1, 2021. Key amendments relating to Division II which relate to companies whose financial statements are required to comply with Companies (Indian Accounting Standards) Rule 2015 are:

# **Balance Sheet:**

Lease liabilities should be separately disclosed under the head 'financial liabilities', duly distinguished as current or non-current.

- Certain additional disclosures in the statement of changes in equity such as changes in equity share capital due to prior period errors and restated balances at the beginning of the current reporting period.
- Specified format for disclosure of shareholding of promoters.
- Specified format for ageing schedule of trade receivables, trade payables, capital work in-progress and intangible asset under development.
- If a company has not used funds for the specific purpose for which it was borrowed from banks and financial institutions, then disclosure of details of where it has been used.

# Annexure - V Significant Accounting Policies to the Restated Consolidated Summary Statements

(All amounts in Rs. lakhs, except for share data and if otherwise stated)

Specific disclosure under 'additional regulatory requirement' such as compliance with approved schemes
of arrangements, compliance with number of layers of companies, title deeds of immovable property not
held in name of company, loans and advances to promoters, directors, key managerial personnel (KMP)
and related parties, details of benami property held etc.

### **Statement of profit and loss:**

Additional disclosures relating to Corporate Social Responsibility (CSR), undisclosed income and crypto
or virtual currency specified under the head 'additional information' in the notes forming part of financial
statements.

The amendments are extensive and the group will evaluate the same to give effect to them as required by law.

# 2.5 Significant accounting judgements, estimates and assumptions

The preparation of the Group's Restated Consolidated Summary Statements requires management to make judgements, estimates and assumptions that affect the reported amounts of revenues, expenses, assets and liabilities, and the accompanying disclosures, and the disclosure of contingent liabilities. Uncertainty about these assumptions and estimates could result in outcomes that require a material adjustment to the carrying amount of assets or liabilities affected in future periods.

# Judgments

Information about judgments made in applying accounting policies that have the most significant effects on the amounts recognised in the Restated Consolidated Summary Statements is included in the following notes:

- Note 2.2(c) Assessment of useful life of Property, plant and equipment
- Note 2.2(d) Assessment of useful life of Intangible assets
- Note 2.2 (h) and (j) Provisions and contingent liabilities
- Note 2.2 (o) Income taxes

# Assumptions and estimation uncertainties

Information about assumptions and estimation uncertainties that have a significant risk of resulting in a material adjustment in the period ended 30 September 2021 and year ending 31 March 2021, 31 March 2020 and 31 March 2019 is included in the following notes:

# a) Revenue from contracts with customers

• The Group's contracts with customers could include promises to transfer multiple products and services to a customer. The Group assesses the products / services promised in a contract and identifies distinct performance obligations in the contract. Identification of distinct performance obligation involves judgement to determine the deliverables and the ability of the customer to benefit independently from such

# Annexure – V Significant Accounting Policies to the Restated Consolidated Summary Statements

(All amounts in Rs. lakhs, except for share data and if otherwise stated)

- Judgement is also required to determine the transaction price for the contract. The transaction price could be either a fixed amount of customer consideration or variable consideration with elements such as volume discounts and performance bonuses. The transaction price is also adjusted for the effects of the time value of money if the contract includes a significant financing component. Any consideration payable to the customer is adjusted to the transaction price, unless it is a payment for a distinct product or service from the customer. The estimated amount of variable consideration is adjusted in the transaction price only to the extent that it is highly probable that a significant reversal in the amount of cumulative revenue recognised will not occur and is reassessed at the end of each reporting period. The Group allocates the elements of variable considerations to all the performance obligations of the contract unless there is observable evidence that they pertain to one or more distinct performance obligations.
- The Group uses judgement to determine an appropriate standalone selling price for a performance obligation. The Group allocates the transaction price to each performance obligation on the basis of the relative standalone selling price of each distinct product or service promised in the contract.
- The Group exercises judgement in determining whether the performance obligation is satisfied at a point in time or over a period of time. The Group considers indicators such as how customer consumes benefits as services are rendered or who controls the asset as it is being created or existence of enforceable right to payment for performance to date and alternate use of such product or service, transfer of significant risks and rewards to the customer, acceptance of delivery by the customer, etc.
- Revenue for fixed-price contract is recognised using percentage-of-completion method. The Group uses judgement to estimate the future cost-to-completion of the contracts which is used to determine the degree of completion of the performance obligation.
- Contract fulfilment costs are generally expensed as incurred except for certain expenses which meet the criteria for capitalisation. Such costs are amortised over the contractual period. The assessment of this criteria requires the application of judgement, in particular when considering if costs generate or enhance resources to be used to satisfy future performance obligations and whether costs are expected to be recovered.

# b) Defined benefit plans

The present value of the gratuity is determined using actuarial valuations. An actuarial valuation involves making various assumptions that may differ from actual developments in the future. These include the determination of the discount rate, future salary increases and mortality rates. Due to the complexities involved in the valuation and its long-term nature, a defined benefit obligation is highly sensitive to changes in these assumptions. All assumptions are reviewed at each reporting date.

The parameter most subject to change is the discount rate. In determining the appropriate discount rate for plans operated in India, the management considers the interest rates of government bonds in currencies consistent with the currencies of the post-employment benefit obligation. The mortality rate is based on publicly available mortality tables for the specific countries. Those mortality tables tend to change only at interval in response to demographic changes. Future salary increases, and gratuity increases are based on expected future inflation rates for the respective countries.

#### c) Taxes

Uncertainties exist with respect to the interpretation of complex tax regulations, changes in tax laws, and the amount and timing of future taxable income. Given the wide range of business relationships and the long term nature and complexity of existing contractual agreements, differences arising between the actual results and the assumptions made, or future changes to such assumptions, could necessitate future adjustments to tax income and expense already recorded. The Group establishes provisions, based on reasonable estimates.

# Annexure - V Significant Accounting Policies to the Restated Consolidated Summary Statements

(All amounts in Rs. lakhs, except for share data and if otherwise stated)

The amount of such provisions is based on various factors, such as experience of previous tax audits and differing interpretations of tax regulations by the taxable entity and the responsible tax authority. Such differences of interpretation may arise on a wide variety of issues depending on the conditions prevailing in the respective domicile of the companies. Rfeer Note 2.2 (o) and 9 - Recognition of deferred tax assets: availability of future taxable profit against which tax losses carried forward can be used;

# d) Contingencies

Refer Note 36 – Recognition and measurement of provision and contingencies, key assumptions about the likelihood and magnitude of an outflow of resources;

# e) Impairment of non-financial assets

Refer Note 2.2 (r)— Impairment test of non-financial assets: key assumptions underlying recoverable amounts;

# f) Impairment of non-financial assets

Refer Note 2.2 (q)- Impairment of financial assets.

### g) Fair value measurement

Refer Note 2.2 (x) for Fair value measurement

### h) Share based payments

Refer Note 2.2 (g) for Share based payments

- i) Determining the lease term of contracts with renewal and termination options Group as lessee: The key assumptions concerning the future and other key sources of estimation uncertainty at the reporting date, that have a significant risk of causing a material adjustment to the carrying amounts of assets and liabilities within the next financial year. The Group based its assumptions and estimates on parameters available when the financial statements were prepared. Existing circumstances and assumptions about future developments, however, may change due to market changes or circumstances arising that are beyond the control of the Group. Such changes are reflected in the assumptions when they occur.
  - Leases Estimating the incremental borrowing rate: The Group cannot readily determine the interest rate implicit in the lease, therefore, it uses its incremental borrowing rate (IBR) to measure lease liabilities. The IBR is the rate of interest that the Group would have to pay to borrow over a similar term, and with a similar security, the funds necessary to obtain an asset of a similar value to the right-of-use asset in a similar economic environment. The IBR therefore reflects what the Group 'would have to pay', which requires estimation when no observable rates are available or when they need to be adjusted to reflect the terms and conditions of the lease. The Group estimates the IBR using observable inputs (such as market interest rates) when available and is required to make certain entity-specific estimates.
- j) Useful life of Property, plant and equipment and intangibles: The management estimates the useful life and residual value of property, plant and equipment and other intangible assets. These assumptions are reviewed at each reporting date.
- k) Provision for slow and obsolete inventory: The Parent Company is in business of trading of watches, accessories & luxury items and rendering of related after sale services and consists of inventory of watches at various stores of the Parent Company. The Parent Company on a periodic basis and at each reporting date assess the inventory age listing to identify slow-moving allowance and obsolete inventories and then estimates the amount of inventory provision. In doing so, it estimates the net relisable value of aged inventory based on current selling price of such/similar aged inventory and likely sales volume based discount offered and past sales trend. Also, the Parent Company reviews catalogues of various brands to verify whether all inventory items are appearing in them.

(All amounts in Rs. lakhs, except for share data and if otherwise stated)

### Part A: Statement of restatement adjustments to audited Consolidated Ind AS financial statements

### Reconciliation between audited equity and restated equity

	Note No	As at 30 September 2021	As at 31 March 2021	As at 31 March 2020	As at 31 March 2019
Total equity (as per audited financial statements) Restatement Adjustments A) Change in accounting policies		16,156.36	15,693.49	15,221.72	13,388.37
Ind AS 116- Leases	Annexure VI, Part A, Note 1	(105.91)	(132.13)	(234.94)	(347.95)
B) Adjustments due to prior period items / other adjustment					
Other Equity*		-	-	-	0.01
Total equity as per restated consolidated summary statement of assets and liabilities		16,050.45	15,561.36	14,986.78	13,040.43
* Pertains to difference in share options lapsed					
Reconciliation between audited profit/(loss) and restated profit/(loss)					
	Note No	Six months period ended 30 September 2021		Year ended 31 March 2020	Year ended 31 March 2019
Profit/(Loss) after tax (as per audited Consolidated Ind AS financial statements Restatement adjustments		349.19	475.72	(246.41)	1,336.85
A) Impact of Ind AS 116 and other adjustments Increase/(decrease) in total income	Annexure VI, Part A, Note 1				
Gain on termination of leases contracts		(13.04)	14.54	83.88	-
(Increase)/decrease in total expenses					
Depreciation of right-of-use assets		48.11	116.03	184.88	(2,081.69)
Interest on lease liability		-	5.22	(16.94)	(846.56)
Rent expense  Total impact on adjustments		35.07	1.60 <b>137.39</b>	(31.00) <b>220.82</b>	2,393.38 ( <b>534.87</b> )
Tax adjustment		(8.85)	(34.58)	(107.81)	186.90
Restated profit/(loss) after tax for the period / year		375.41	578.53	(133.40)	988.88

#### CIN No-U52300HP2007PLC030800

#### Annexure VI- Summary of Restatement Adjustments

(All amounts in Rs. lakhs, except for share data and if otherwise stated)

#### Note to adjustments:

1) Ind AS 116 - Leases has been notified and effective for financial statements from 01 April 2019 which prescribes the accounting of the lease contracts entered in the capacity of the lessee and a lessor. The Group has applied Ind AS 116 for preparing the audited consolidated Ind AS financial statements for the period beginning from 01 April 2019. For the purpose of preparing restated consolidated summary statements, Ind AS 116 has been applied retrospectively with effect from 01 April 2018 using same accounting policy choices (transition options as per Ind AS 116) as adopted on 01 April 2019 for transition to Ind AS 116.

Six months period anded Veer ended Veer ended

#### 2) Material restatement adjustments

		Six months period ended	r ear ended	y ear ended	r ear ended
Particulars	Note No	30 September 2021	31 March 2021	31 March 2020	31 March 2019
Provisions (Non current)	a	-	-	-	(128.39)
Provisions (Current)	a	-	-	-	128.39
Other Financial Asset (Non current)	b	-	-	-	120.97
Other Bank Balance	ь	-	-	-	(120.97)
Trade Receivables	e	-	-	-	(77.56)
Cash and cash equivalents	e, f	-	-	-	98.92
Other financial assets (Current)	c, f	-	-	-	(280.17)
Borrowings	d	-	-	-	210.81
Other financial liabilities (Non current)	g	-	-	-	48.86
Trade payables	c, h, i	-	-	-	207.00
Other financial liabilities (Current)	d, g, i	-	-	-	(235.50)
Other current liabilities	h	-	-	-	27.64
Revenue from operations	j	-	-	-	(58.87)
Other income	j		-	-	58.87
Total Adjustment		-	-	-	-

- a. Reclassification of Provision for compensated absences amounting Rs. 128.39 lakhs from non current provision to current provision.
- b. Reclassification of current fixed deposits with banks amounting Rs. 120.97 lakhs from other non current financial assets to other bank balances.
- c. Reclassification of reimbursment from vendors amounting Rs. 258.81 lakhs recoverable from trade payable to other current financial assets.
- d. Reclassification of long term loan amounting Rs. 210.81 lakhs from other financial liabilities to borrowings (non current).
- e. Reclassification of Rs. 77.56 lakhs from cash and cash equivalents to trade receivables.
- f. Reclassification of recoverable from bank amounting Rs. 21.36 lakhs from cash and cash equivalents to other financial asset (current).
- g. Reclassification of Interest payable on deposits of Rs. 48.86 lakhs from other financial liability (current) to other financial liability (non current).
- h. Reclassification of Security deposit of Rs. 27.64 lakhs from trade payables to other current liabilities.
- i. Reclassification of Interest payable of Rs. 24.17 lakhs from trade payable to other financial liability (current)
- j. Reclassification of liabilities no longer required written back of Rs. 58.87 lakhs from revenue from operations to other income.

#### Part B: Reconciliation of retained earnings as per audited consolidated Ind AS financial statements with retained earnings as per Restated Ind AS Summary Statements as at 31 March 2019

The Group has followed the same accounting policy choices (transition options as per Ind AS 116) as adopted on 01 April 2019 for transition to Ind AS 116, while preparing the restated consolidated summary Statements for each of the year ended 31 March 2019. As specified in the Guidance Note, the equity balance computed under Restated Ind AS summary statements for the year ended 31 March 2019 and equity balance computed on transition (using modified retrospective approach) to Ind AS 116 on 01 April 2019 differs due to restatement adjustments made for each of the year ended 31 March 2019. Accordingly, the closing equity balance as at 31 March 2019 of the restated consolidated summary statements has not been carried forward to opening balance sheet as at 01 April 2019. The reconciliation of the same is as follows:

Particulars	Amount
Other Equity	
Retained Earning	
Restated balance as at 31 March 2019	290.81
Add: Adjustment on account of transition to Ind AS 116	347.95
Add: Adjustments due to prior period items / other adjustment	0.01
Balance as at April 01, 2019 as per audited consolidated Ind	638.77
AS financial statements.	

#### Part C -Non adjusting events

Audit qualifications for the respective years, which do not require any adjustments in the restated consolidated summary statements are as follows

- a) Audit qualifications for the respective years, which do not require any adjustments in the restated consolidated summary statements are as follows:
- 1) There are no audit qualification in auditor's report for the six months period ended 30 September 2021 and financial year ended 31 March 2021, 31 March 2020 and 31 March 2019.

#### b) Emphasis of matter not requiring adjustment to restated consolidated summary statements:

1) In auditor's report interim financial statement for the six months period ended 30 September 2021, following emphasis of matter is given:-

We draw attention to Note 44 to the Interim consolidated Ind AS financial statements, which describes the uncertainties and impact of COVID-19 pandemic on the Group's operations and results as assessed by the management. Our opinion is not modified in respect of this matter.

2) In auditor's report for financial year ended 31 March 2021, following emphasis of matter is given:-

We draw attention to Note 41 to the Consolidated Ind AS Financial Statements, which describes the uncertainties and the impact of second wave of Covid-19 pandemic on the Group's operations and results as assessed by the management. Our opinion is not modified in respect of this matter.

3) In auditor's report for financial year ended 31 March 2020, following emphasis of matter is given:-

We draw attention to Note 42 to the Consolidated Ind AS Financial Statements, which describes the uncertainties and the impact of second wave of Covid-19 pandemic on the Group's operations and results as assessed by the management. Our opinion is not modified in respect of this matter.

- 4) There are no emphasis of matter in auditor's report for the financial year ended 31 March 2019.
- c) Other audit qualifications included in the Annexure to the auditors' reports issued under Companies (Auditor's Report) Order, 2016 issued by the Central Government of India in terms of sub section (11) of Section 143 of the Act, on the standalone Ind AS financial statements:

#### CIN No-U52300HP2007PLC030800

#### Annexure VI- Summary of Restatement Adjustments

(All amounts in Rs. lakhs, except for share data and if otherwise stated)

As at and for the year ended 31 March 2021

#### Clause (vii)(a)

Undisputed statutory dues including provident fund, employees' state insurance, income-tax, sales-tax, service tax, duty of custom, duty of excise, value added tax, goods and service tax, cess and other statutory dues have generally been regularly deposited with the appropriate authorities though there has been a slight delay in a few cases.

#### Clause (vii)(c)

According to the records of the Company, the dues of income-tax and value added tax on account of any dispute, are as follows:

Name of the statue	Nature of the Dues	Amount		Period to which the amount relates	Forum where dispute is pending
Income Tax Act, 1961	Income Tax	26.63	11.12	Assessment year 2012-13	Income Tax Appellate Tribunal
Income Tax Act, 1961	Income Tax	31.16	31.16	Accessment year 2013-14	Commissioner of Income tax (Appeals)
Income Tax Act, 1961	Income Tax	52.02	52.02	Assessment year 2014-15	Commissioner of Income tax (Appeals)
Income Tax Act, 1961	Income Tax	208.02	41.60	Assessment year 2017-18	Commissioner of Income tax (Appeals)
Income Tax Act, 1961	Income Tax	0.53	-	Assessment year 2018-19	Commissioner of Income tax
Delhi Value added tax Act, 2004	VAT and CST	3,330.03	-	Financial Vear 2016-17	Assistant Commissioner, Department of Trade and Taxes

#### Clause (viii)

In our opinion and according to the information and explanations given by the management, the Company has not defaulted in repayment of loans or borrowing to a financial institution, or banks. The Company did not have any loans or borrowings from government and has not issued any debentures during the year. The Reserve Bank of India vide its circular dated March 27, 2020 permitted the lenders to allow a moratorium for three months of EMI (Equated Monthly Instalments), falling due between March 01, 2020 and May 31, 2020 (later extended by an additional three months up to August 31, 2020) for various categories of loans. The Company had availed the permitted moratorium for some of its borrowings. The Company has paid all its due EMI's within the extended moratorium period.

#### Clause (x)

As more fully explained in Note 45, we have been informed that during the year ended 31 March 2021, the e-mail account of one of the Vendor of the Company was hacked and based on the communication received from the hacked account, the Company transferred an amount of CHF 56,833.45 i.e. Rs. 45.67 lakhs on October 01, 2020 to the fraudulent account personated to be the Vendor's bank account in Switzerland, held with UBS Switzerland AG Bank. The Company has filed a FIR cybercrime complaint (Ack. No. 20810200055209) on October 14, 2020 and also pursued with the banking channels to recover the amount, the management has made provision amounting to Rs. 22.85 lakhs against the total amount of Rs. 45.67 lakhs involved in the said fraud.

#### As at and for the year ended 31 March 2020

#### Clause (vii)(a)

Undisputed statutory dues including provident fund, employees' state insurance, income-tax, sales-tax, service tax, duty of custom, duty of excise, value added tax, goods and service tax, cess and other statutory dues have generally been regularly deposited with the appropriate authorities though there has been a slight delay in a few cases.

#### Clause (vii)(c)

According to the records of the Company, the dues of income-tax on account of any dispute, are as follows:

#### CIN No-U52300HP2007PLC030800

### Annexure VI- Summary of Restatement Adjustments

(All amounts in Rs. lakks, except for share data and if otherwise stated)

Name of the statue	Nature of the Dues	Amount	Amount Deposited	Period to which the amount	Forum where dispute is
				relates	pending
Income Tax Act, 1961	Income Tax	22.85	11.12	Assessment year 2012-13	Income Tax Appellate Tribunal
Income Tax Act, 1961	Income Tax	31.16	31.16	Assessment year 2013-14	Commissioner of Income tax (Appeals)
Income Tax Act, 1961	Income Tax	52.02	52.02	Assessment year 2014-15	Commissioner of Income tax (Appeals)
Income Tax Act, 1961	Income Tax	208.02	41.60	Assessment year 2017-18	Commissioner of Income tax (Appeals)

#### Clause (x)

As more fully explained in Note 46, we have been informed that during the year ended 31 March 2020, the store head of two stores have embezzled inventory of Rs. 60.79 lakhs by fictitiously billing watches under credit sale, reporting watches under layaway and pilfering physical inventory. The Company has lodged police complaint and initiated legal action to recover the loss, pending which, the Company has written off an amount of Rs. 33.25 lakhs, net of insurance claim recoverable of Rs. 27.54 lakhs under fidelity insurance cover. Further, the Company has withheld an amount of Rs. 6.47 lakhs payable to these employees as on date.

#### As at and for the year ended 31 March 2019

#### Clause (vii)(a)

Refer note 36(vi) wherein it is explained that on account of the undertainity with respect to the applicability of the Hon'ble Supreme Court judgement dated 28 February 2019 on provident fund matter, pending clarification from the department of PF, management has not recognized and deposited any additional provident fund amount with respect to the period prior to 28 February 2019.

#### Clause (vii)(b)

According to the information explanations given to us, there are no dues of Income tax, GST, Sales tax, Duty of excise, Duty of customs and Value added tax which have not been deposited with the appropriate authorities on account of any dispute, except as mentioned below:

Name of the statue	Nature of the Dues	Amount Disputed #	Amount Deposited	Period to which the amount	Forum where dispute is
				relates	pending
Income Tax Act, 1961	Income Tax	22.85	7.32	Assessment year 2012-13	Income Tax Appellate Tribunal
Income Tax Act, 1961	Income Tax	31.16	31.16	Assessment year 2013-14	Commissioner of Income tax
					(Appeals)
Income Tax Act, 1961	Income Tax	52.02	52.02	Assessment year 2014-15	Commissioner of Income tax
					(Appeals)
Finance Act, 1994	CENVAT credit (including	485.53	170.00*	Financial year 2008-09 to	Customs, Excise and Service
	penalty)			2010-11	Tax Appellate Tribunal
Delhi Value added tax Act, 2004	VAT	1,015.71	15.00	Financial Year 2013-14	Special Commissioner Appeal

<sup>#</sup> Amounts as per demand order including interest and penalty, whichever indicated in the order.

#### Part D: Material re-grouping

Appropriate re-groupings have been made in the restated consolidated summary statement of assets and liabilities, restated consolidated summary statement of profit and loss and restated consolidated summary statement of cash flows, wherever required, by reclassification of the corresponding items of income, expenses, assets, liabilities and cash flows, in order to bring them in line with the accounting policies and classification as per the Ind AS financial information of the Group for the six months period ended 30 September 2021 respectively prepared in accordance with Schedule III of Companies Act, 2013, requirements of Ind AS 1 and other applicable Ind AS principles and the requirements of the Securities and Exchange Board of India (Issue of Capital & Disclosure Requirements) Regulations, 2018, as amended.

<sup>\*</sup> Paid under protest by utilising the balance in Cenvat credit

# 3 Property, plant and equipment and capital work-in-progress

	Leasehold	Plant and	Furniture and	Office equipment	Vehicles	Total	Capital work- in-
Gross carrying amount (at cost)	improvements	equipment	fittings				progress
Balance as at 01 April 2018	1,025.88	101.13	914.39	106.01	198.44	2,345.85	64.44
Additions during the year	471.87	57.05	318.52	58.19	42.36	947.99	634.53
Disposals / capitalisation during the year	-	-	310.32	(1.29)	-	(1.29)	(258.95)
Balance as at 31 March 2019	1,497.75	158.18	1,232.91	162.91	240.80	3,292.54	440.02
Additions during the year	1,018.61	-	609.34	85.03	22.13	1,735.11	265.03
Disposals / capitalisation during the year	(135.95)	(16.12)	(84.01)	(53.88)	-	(289.96)	(635.17)
Balance as at 31 March 2020	2,380,41	142.06	1,758.24	194.05	262.94	4,737.69	69.88
Additions during the year	315.75	207.61	167.19	56.29	33.80	780.64	725.03
Disposals / capitalisation during the year	(335.62)	(0.28)	(151.38)	(9.58)	-	(496.86)	(419.18)
Balance as at 31 March 2021	2,360,53	349.39	1,774.05	240.76	296.74	5,021.47	375.73
Additions during the period	113.74	-	121.66	83.18	34.75	353.33	268.40
Disposals / capitalisation during the period	(36.58)	_	(28.89)	(1.73)	(22.89)	(90.09)	(328.97)
Balance as at 30 September 2021	2,437.69	349.39	1,866.83	322.21	308.60	5,284.71	315.16
Accumulated Depreciation							
Balance as at 01 April 2018	393.55	8.55	221.04	64.74	11.17	699.05	_
Depreciation charge for the year	267.50	7.13	135.95	36.98	24.81	472.37	_
Disposals for the year	-	-	-	(0.64)	-	(0.64)	_
Balance as at 31 March 2019	661.05	15.68	356.99	101.08	35.98	1,170.77	
Depreciation charge for the year	383.54	6.05	163.21	47.32	29.02	629.14	-
Disposals for the year	(61.30)	(5.12)	(37.12)	(18.04)	-	(121.58)	-
Balance as at 31 March 2020	983.29	16.61	483.09	130.36	65.00	1,678.34	-
Depreciation charge for the year	436.62	9.07	224.45	47.26	32.94	750.34	-
Disposals for the year	(335.62)	(0.25)	(130.61)	(9.05)	-	(475.53)	-
Balance as at 31 March 2021	1,084.29	25.43	576.93	168.57	97.94	1,953.14	-
Depreciation charge for the period	154.05	9.87	84.04	31.57	17.55	297.08	-
Disposals for the period	(36.58)	-	(22.30)	(1.44)	(7.26)	(67.58)	-
Balance as at 30 September 2021	1,201.76	35.30	638.67	198.70	108.22	2,182.64	_
Net carrying amount							
At 31 March 2019	836.70	142.50	875.92	61.83	204.82	2,121.77	440.02
At 31 March 2020	1,397.12	125.45	1,275.15	63.69	197.94	3,059.35	69.88
At 31 March 2021	1,276.25	323.97	1,197.13	72.19	198.80	3,068.32	375.73
At 30 September 2021	1,235.93	314.10	1,228.16	123.51	200.38	3,102.07	315.16

### **Annexure VII- Notes to Restated Consolidated Summary Statements**

(All amounts in Rs. lakhs, except for share data and if otherwise stated)

#### Notes:

- a. Refer note 18 for information on property, plant and equipment pledged as security by the Company.
- b. Refer note 38 (iii) for disclosure of contractual commitments for the acquisition of property, plant and equipments.
- c. Deletion amount includes re-imbursement received for property, plant and equipment of Rs. Nil as at 30 September 2021 (31 March 2021: Rs. 9.36 lakhs; 31 March 2020: Rs 49.58 lakhs; 31 March 2019: Nil.) from brands.
- d. The Group has capitalized the following expenses of revenue nature to the cost of property, plant and equipment/capital work-in-progress (CWIP) in relation to stores opened/in process of opening.

	As at	As at	As at	As at
	<b>September 30, 2021</b>	March 31, 2021	March 31, 2020	March 31, 2019
Opening balances brought forward	53.67	3.82	107.56	18.98
Rent	13.89	43.82	107.78	137.69
Power and fuel	0.27	0.33	3.50	0.94
Rates and taxes	3.67	14.94	10.53	20.30
Repiars and maintenance- Others	9.69	3.37	9.11	11.81
Miscellaneous expenses	-	4.49	3.60	13.32
Sub Total	81.19	70.77	242.08	203.04
Less: Allocated to property, plant & equipment	(69.65)	(17.10)	(238.26)	(95.48)
Closing balance included under Capital Work in Progress	11.54	53.67	3.82	107.56

Capital work in progress (CWIP) Ageing Schedule #

As at 20 Santambay 2021	Amount in CWIP for a period of						
As at 30 September 2021	<1 year	1-2 years	2-3 years	> 3 years	Total		
Projects in progress	257.35	57.81	-	-	315.16		
Total	257.35	57.81	-	-	315.16		
As at 31 March 2021							
Projects in progress	318.87	56.86	-	-	375.73		
Total	318.87	56.86	-	-	375.73		
As at 31 March 2020							
Projects in progress	69.88	-	-	-	69.88		
Total	69.88	-	-	-	69.88		
As at 31 March 2019							
Projects in progress	437.49	2.53	-	-	440.02		
Total	437.49	2.53	-	-	440.02		

<sup>#</sup> Based on requirements of Schedule III of Companies Act 2013

# 4 Intangible assets

	Business Intelligence	Website	Computer Softwares	Total	Intangible assets under development *
Gross carrying amount (at cost)					
Balance as at 01 April 2018	-	-	55.59	55.59	9.47
Additions during the year	-	41.90	0.26	42.16	28.73
Disposals/Capitalisation during the year	<del>_</del>	-	-	-	-
Balance as at 31 March 2019	<del>_</del>	41.90	55.85	97.75	38.21
Additions during the year	45.16	-	1.60	46.76	11.07
Disposals/Capitalisation during the year		-	(5.18)	(5.18)	(43.67)
Balance as at 31 March 2020	45.16	41.90	52.27	139.34	5.61
Additions during the year	0.37	-	1.50	1.87	-
Disposals/Capitalisation during the year	<del>_</del>	-	(0.10)	(0.10)	-
Balance as at 31 March 2021	45.53	41.90	53.68	141.11	5.61
Additions during the period	5.61	-	2.58	8.19	-
Disposals/Capitalisation during the period	<del>_</del>	-	(0.24)	(0.24)	(5.61)
Balance as at 30 September 2021	51.14	41.90	56.02	149.06	-
Accumulated Amortisation					
Balance as at 01 April 2018	-	-	28.15	28.15	-
Amortisation for the year	-	0.04	12.11	12.15	-
Disposals during the year	-	-	-	-	-
Balance as at 31 March 2019	-	0.04	40.26	40.30	-
Amortisation for the year	5.40	7.00	9.28	21.68	-
Disposals during the year	-		(3.57)	(3.57)	-
Balance as at 31 March 2020	5.40	7.04	45.96	58.40	-
Amortisation for the year	7.54	6.98	3.81	18.33	-
Disposals during the year	-		(0.10)	(0.10)	-
Balance as at 31 March 2021	12.94	14.02	49.67	76.63	-
Additions during the period	3.88	3.50	1.13	8.51	-
Disposals during the period	-	-	(0.24)	(0.24)	-
Balance as at 30 September 2021	16.82	17.52	50.56	84.90	-
Net carrying amount					
At 31 March 2019	<u>-</u>	41.86	15.59	57.45	38.21
At 31 March 2020	39.77	34.86	6.31	80.94	5.61
At 31 March 2021	32.59	27.88	4.01	64.48	5.61
At 30 September 2021	34.32	24.38	5.46	64.16	-

<sup>\*</sup> mainly includes development of business intelligence software.

# Intangible Asset under Development (IAUD) Ageing Schedule #

A = 420 C 4 2021	Amount in IAUD for a period of						
As at 30 September 2021	<1 year	1-2 years	2-3 years	> 3 years	Total		
Projects in progress	=	-	-	-	-		
Total	-	-	-	-	-		
As at 31 March 2021							
Projects in progress	-	5.61	-	-	5.61		
Total	-	5.61	-	-	5.61		
As at 31 March 2020							
Projects in progress	5.61	-	-	-	5.61		
Total	5.61	-	-	-	5.61		
As at 31 March 2019							
Projects in progress	28.73	9.48	-	-	38.21		
Total	28.73	9.48	-	-	38.21		

<sup>#</sup> Based on requirements of Schedule III of Companies Act 2013

#### 5. Investments\*

	As at	As at	As at	As at
	30 September 2021	31 March 2021	31 March 2020	31 March 2019
Non-current investments				
(Investment carried at equity method of accounting)				
In equity shares of Joint venture				
Unquoted, fully paid up				
- Pasadena Retail Private Limited of Rs.10 each	175.00	100.00	100.00	-
- Share of (Loss) in Joint Venture	(26.93)	(19.93)	(33.43)	-
	148.07	80.07	66.57	
*D C 4 47				

\*Refer note 47

		As	at	A	s at		As at		As at
		30 Septemb	er 2021	31 Marc	h 2021	31 N	Iarch 2020	31 M	arch 2019
6.	Loans* (at amortised cost)	Current	Non-current	Current	Non-current	Current	Non-current	Current	Non-current
	(unsecured, considered good)								
	Loan to employees								
	- to related party** (refer note no. 40)	8.14	3.59	6.16	6.81	-	-	-	-
	- to others	27.95	8.27	11.97	2.98	14.19	4.80	11.61	7.23
		36.09	11.86	18.13	9.79	14.19	4.80	11.61	7.23

<sup>\*</sup>The Group's exposure to credit and currency risk, and loss allowances related to other non current financial assets are disclosed in note 35.

<sup>\*\*</sup> represents loan to whole time director.

		As a	t	As	at		As at	A	s at
7.	Other financial assets (at amortised cost)	30 September	r 2021	31 March	ı 2021	31 N	1arch 2020	31 Ma	rch 2019
	(Unsecured, considered good)	Current	Non-current	Current	Non-current	Current	Non-current	Current	Non-current
	Security deposits								
	- to related party (refer note no. 40)	6.77	-	6.77	-	-	6.77	-	6.77
	- to others	439.45	1,138.84	632.57	889.10	706.85	793.33	393.93	1,010.27
	Fixed Deposits with maturity of more than 12 months from the Balance sheet date #	-	6.00	-	-	-	35.78	-	-
	Right of return assets	32.46	-	69.02	-	-	-	-	-
	Interest accrued but not due on fixed deposits	5.49	0.10	10.76	-	7.37	0.16	6.71	-
	Advances Recoverable	65.19	-	271.22	-	543.00	-	258.81	-
	Others*	21.36		21.36		21.36		21.36	
		570.72	1,144.94	1,011.70	889.10	1,278.58	836.04	680.81	1,017.04

<sup>#</sup> These deposits include restricted bank deposits amounting to Rs. Nil (31 March 2021: Rs. Nil; 31 March 2020: Rs. 28.67 lakhs; 31 March 2019: Rs. Nil) on account of deposits pledged as security for bank guarantees and for obtaining deposits from shareholders.

<sup>\*</sup> related to claim receivable for disputed bank charges

		As at	As at	As at	As at
		30 September 2021	31 March 2021	31 March 2020	31 March 2019
8.	Non-current tax assets (net)				
	Advance income tax (net of provision)	147.30	147.43	144.63	123.24
		147.30	147.43	144.63	123.24

**Ethos Limited** 

9.

# Annexure VII- Notes to Restated Consolidated Summary Statements (All amounts in Rs. lakhs, except for share data and if otherwise stated)

Deferred tax assets (net) Significant components of the Company's net deferred tax are as follows:	As at 30 September 2021	As at 31 March 2021	As at 31 March 2020	As at 31 March 2019
Deferred tax assets	944.11	873.52	806.98	818.82
Deferred tax liabilities	(7.27)	(7.27)		
Net deferred tax assets	936.85	866.25	806.98	818.82
Period ended September 30, 2021	Opening Balance	Recognised in profit or loss	Recognised in other comprehensive income	Closing Balance
Deferred tax assets:				
Deferred tax assets on				
Property, plant and equipments and Intangible assets	364.05	9.14	-	373.19
Allowance for bad and doubtful debts	25.79	(8.36)	-	17.44
Provision for employee benefits	124.17	10.51	0.91	135.60
Provision - others expenses	36.41	20.58	-	56.99
Carry forward loss and unabosorbed depreciation*	-	32.13	-	32.13
Lease liabilities and Right of use assets (Net)	302.53	21.76	-	324.29
Others #	20.56	(16.07)	-	4.49
Deferred tax liability on				
Claim receivable taxable on receipt basis under Income tax Act	(7.27)	<u> </u>		(7.27)
Net deferred tax asset	866.25	69.69	0.91	936.85

<sup>\*</sup> related to subsidiary for six months period ended 30 September 2021.

<sup>#</sup> includes primarily deposits amortisation and interest income there upon as per IND AS 109.

Year ended March 31, 2021	Opening Balance	Recognised in profit or loss	Recognised in other comprehensive income	Closing Balance
Deferred tax assets:				
Deferred tax assets on				
Property, plant and equipments and Intangible assets	303.16	60.88	-	364.05
Allowance for bad and doubtful debts	26.52	(0.73)	-	25.79
Provision for employee benefits	201.47	(78.33)	1.04	124.17
Provision - others expenses	31.30	5.11	-	36.41
Lease liabilities and Right of use assets (Net)	231.75	70.78	-	302.53
Others #	12.78	7.78	-	20.56
Deferred tax liability on				
Claim receivable taxable on receipt basis under Income tax Act		(7.27)		(7.27)
Net deferred tax asset	806.98	58.23	1.04	866.25

<sup>#</sup> includes primarily deposits amortisation and interest income there upon as per IND AS 109.

10.

11.

(All amounts in Rs. lakhs, except for share data and if otherwise stated)

	Year ended March 31, 2020	Opening Balance	Recognised in profit or loss	Recognised in other comprehensive income	Closing Balance
	Deferred tax assets:			income	
	Deferred tax assets on				
	Property, plant and equipments and Intangible assets	344.23	(41.07)	-	303.16
	Allowance for bad and doubtful debts	-	26.52	_	26.52
	Provision for employee benefits	194.86	5.89	0.72	201.47
	Provision - others	92.84	(61.54)	-	31.30
	Lease liabilities and Right of use assets (Net)	186.89	44.86	-	231.75
	Others #	-	12.78	-	12.78
	Net deferred tax asset	818.82	(12.56)	0.72	806.98
	# includes primarily deposits amortisation and interest income there upon as per IND AS 109	).			
	Year ended March 31, 2019	Opening Balance	Recognised in profit or loss	Recognised in other comprehensive	Closing Balance
				income	
	Deferred tax assets:				
	Deferred tax assets on	205 ***	26.50		244
	Property, plant and equipments and Intangible assets	307.64	36.59	-	344.23
	Provision for employee benefits	109.77	74.69	10.40	194.86
	Provision - others	22.45	70.39	-	92.84
	Lease liabilities and Right of use assets (Net) Others	- 42.70	186.89	-	186.89
	Net deferred tax asset	43.79 483.65	(43.79) 324.77	10.40	818.82
	Net deferred tax asset	463.03	324.77	10.40	010.02
		As at	As at	As at	As at
).	Other non-current assets (Unsecured, considered good)	30 September 2021	31 March 2021	31 March 2020	31 March 2019
	Capital advances Advances other than capital advances	15.64	11.79	83.40	79.57
	- Prepaid expenses	0.71	0.57	2.99	_
	- CENVAT credit receivable	104.13	104.13	128.33	218.56
		120.48	116.49	214.72	298.13
		As at	As at	As at	As at
•	Inventories (At lower of cost and net realisable value)	30 September 2021	31 March 2021	31 March 2020	31 March 2019
	Stock-in-trade [including goods-in-transit Rs. 85.70 lakhs (31 March 2021: Rs. 464.89 lakhs; 31 March 2020: Rs. 116.57 lakhs and 31 March 2019: Rs. 214.66 lakhs)]	21,151.81	19,777.12	21,859.01	20,556.94
	•	21,151.81	19,777.12	21,859.01	20,556.94
	-	21,131.01	17,111.12	21,037.01	20,550.74

Note:- During the six months period ended 30 September 2021, Rs. 17.04 lakhs (31 March 2021: Rs. 14.82 lakhs; 31 March 20: Rs. Nil; 31 March 19: Rs. Nil) was recognised as an expense for inventories carried at net realisable value.

(2100	amounts in ris. taints, except for share data and if other vise statea)				
		As at	As at	As at	As at
12.	Trade receivables	30 September 2021	31 March 2021	31 March 2020	31 March 2019
	(Unsecured, considered good unless otherwise stated)				
	Trade receivables #				
	- Related parties (refer to note 40)	308.80	282.49	354.01	417.77
	- Others	309.33	935.55	584.31	473.84
		618.13	1,218.04	938.32	891.61
	Break-up of trade receivables:				
	Trade Receivables				
	Considered good	618.13	1,218.04	938.32	891.61
	Significant increase in credit risk	69.29	102.48	105.38	-
		687.42	1,320.52	1,043.70	891.61
	Impairment Allowance (allowance for bad and doubtful debts)				
	Significant increase in credit risk	(69.29)	(102.48)	(105.38)	-
	-	618.13	1,218.04	938.32	891.61

Trade Receivables are non-interest bearing and are generally on terms of 0 to 120 days.

Trade Receivables Ageing Schedule

As At Sep 30, 2021	Outstanding for following periods from due date of payment*						
	< 6 months	6 months to 1 year	1 year to 2 years	2 year to 3 years	> 3 years	Total	
Undisputed Trade Receivable - considered good	315.84	22.41	11.70	-	268.18	618.13	
Udisputed Trade Receivable- which have significant increase in credit	49.48	8.49	2.12	1.33	1.72	63.14	
risk							
Disputed Trade Receivable- which have significant increase in credit							
risk	-	-	-	-	6.15	6.15	
Total	365.32	30.90	13.82	1.33	276.05	687.42	

As at March 31, 2021	Outstanding for following periods from due date of payment*						
	< 6 months	6 months to 1 year	1 year to 2 years	2 year to 3 years	> 3 years	Total	
Undisputed Trade Receivable - considered good	908.51	-	40.61	0.73	268.18	1,218.03	
Udisputed Trade Receivable- which have significant increase in credit	56.89						
risk		0.56	3.03	1.09	0.84	62.41	
Disputed Trade Receivable- which have significant increase in credit	-						
risk		-	7.57	-	32.50	40.07	
Total	965.40	0.56	51.21	1.82	301.53	1,320.52	

As at March 31, 2020		Outstanding for following periods from due date of payment*					
	< 6 months	6 months to 1 year	1 year to 2 years	2 year to 3 years	> 3 years	Total	
Undisputed Trade Receivable - considered good	569.77	38.80	0.73	329.02	-	938.32	
Udisputed Trade Receivable- which have significant increase in credit							
risk	70.42	-	1.28	1.17	-	72.87	
Disputed Trade Receivable- which have significant increase in credit							
risk	-	-	-	23.86	8.65	32.51	
Total	640.19	38.80	2.01	354.05	8.65	1,043.70	

As at March 31, 2019		Outstanding for following periods from due date of payment*						
	< 6 months	6 months to 1 year	1 year to 2 years	2 year to 3 years	> 3 years	Total		
Undisputed Trade Receivable - considered good	413.33	49.30	420.33	-	-	882.96		
Udisputed Trade Receivable- which have significant increase in credit	-							
risk		-	-	-	-	-		
Disputed Trade Receivable - considered good	-	-	-	4.60	4.05	8.65		
Total	413.33	49.30	420.33	4.60	4.05	891.61		

<sup>#</sup> The Group's exposure to credit and currency risk, and loss allowances related to trade receivables are disclosed in note 35.

<sup>\*</sup> Disputed amount mainly includes amount recoverable on account of open reconciliations items with e-commerce platforms.

13.	Cash and cash equivalents	As at 30 September 2021	As at 31 March 2021	As at 31 March 2020	As at 31 March 2019
	Balances with banks in				
	- Current accounts *	2,077.24	341.22	903.13	261.79
	- Fixed Deposit with original maturity of less than 3 months	1,000.00	1,399.00	-	-
	Cheques, drafts on hand	7.25	12.71	4.86	304.88
	Cash on hand	50.50	35.03	66.63	101.12
	Others				
	- Credit cards receivable	58.52	42.87	8.98	88.97
		3,193.51	1,830.83	983.60	756.76

<sup>\*</sup> includes Rs. Nil as at 30 September 2021 (31 March 2021: Rs. Nil; 31 March 2020: Rs. Nil and 31 March 2019: Rs. 18.00 lakhs) being the amount of equity shares pending allotment.

14.	Other bank balances	As at 30 September 2021	As at 31 March 2021	As at 31 March 2020	As at 31 March 2019
	Fixed Deposits with original maturity of more than 3 months and having remaining maturity of less than 12 months from the Balance				
	sheet date #	724.31	220.47	109.99	120.97
		724.31	220.47	109.99	120.97

<sup>#</sup> These deposits include restricted bank deposits amounting to Rs. 196.78 lakhs (31 March 2021 : Rs. 207.21 lakhs; 31 March 2020 : Rs. 92.99 lakhs; 31 March 2019 : Rs. 113.96 lakhs) on account of deposits pledged as security for bank guarantees and earmarked against deposits from shareholders.

**Ethos Limited** 

# Annexure VII- Notes to Restated Consolidated Summary Statements (All amounts in Rs. lakhs, except for share data and if otherwise stated)

(2111	umounts in Rs. takns, except for snare data and if otherwise statea)				
		As at	As at	As at	As at
15.	Other current assets	30 September 2021	31 March 2021	31 March 2020	31 March 2019
	(Unsecured, considered good unless otherwise stated)				
	Prepaid expenses	41.90	17.53	15.59	18.77
	Advances for supply of goods				
	- Related party (Refer note 40)	22.93	18.11	15.35	
	- Others	248.98	411.62	587.12	334.28
	Advances to employees	58.50	31.10	51.82	64.56
	GST credit receivable	1,211.57	1,013.29	1,629.33	1,632.03
	VAT recoverable	3.40	6.45	7.31	9.21
	Deposit under protest	49.69	49.69	47.50	101.96
	Other recoverable #	51.59	51.56	27.49	0.64
	Less: Provision for bad and doubtful advances				
	- Other recoverable	(22.85)	(22.85)	-	-
		1,665.71	1,576.50	2,381.52	2,161.45

<sup>#</sup> includes primarily claims receivable and includes Rs. 22.85 lakhs considered as allowance for bad and doubtful advances as at 30 September 2021 (31 March 2021: Rs. 22.85 lakhs; 31 March 2020: Nil; 31 March 2019: Nil)

16

(All amounts in Rs. lakhs, except for share data and if otherwise stated)

			As at 30 September 2	As at 30 September 2021		As at 31 March 2021		)20	As at 31 March 2019	
16.	Share capital		Number of shares	Amount	Number of shares	Amount	Number of shares	Amount	Number of shares	Amount
	Authorised									
	Equity shares of Rs. 10 each		3,07,00,000	3,070.00	3,07,00,000	3,070.00	3,07,00,000	3,070.00	3,07,00,000	3,070.00
	14% cumulative compulsory convertible preference shares of Rs. 130 each		5,76,924	750.00	5,76,924	750.00	5,76,924	750.00	5,76,924	750.00
	12% cumulative redeemable preference shares of Rs. 110 each		12,00,000	1,320.00	12,00,000	1,320.00	12,00,000	1,320.00	12,00,000	1,320.00
	12% non-cumulative redeemable preference shares of Rs. 100 each		10,00,000	1,000.00	10,00,000	1,000.00	10,00,000	1,000.00	10,00,000	1,000.00
			3,34,76,924	6,140.00	3,34,76,924	6,140.00	3,34,76,924	6,140.00	3,34,76,924	6,140.00
	Issued subscribed and fully paid up									
	Equity shares of Rs.10 each fully paid up	(i)	1,83,17,562	1,831.76	1,82,12,812	1,821.28	1,82,12,812	1,821.28	1,69,01,713	1,690.17
	14% cumulative compulsory convertible preference shares of Rs. 130 each	(ii)	-	-	-	-	-	-	5,76,923	750.00
			1,83,17,562	1,831.76	1,82,12,812	1,821.28	1,82,12,812	1,821.28	1,74,78,636	2,440.17

#### (a) Right preferences and restrictions attached to equity shares

- (i) The Parent Company has only one class of equity shares having a par value of Rs. 10 per share. Each holder of equity shares is entitled to one vote per share. The voting rights of an equity shareholder on show of hand or through proxy shall be in proportion to his share of the paid up capital of the Parent Company. The Parent Company declares and pays dividends in Indian Rupees. The Dividend proposed by the Board of Directors (Except for interim dividend) is subject to approval of shareholders in the ensuring Annual General Meeting. In the event of liquidation of the Parent Company the holders of equity shares will be entitled to receive the remaining assets of the Parent Company after distribution of all preferential amounts. The distribution will be in proportion to the number of equity shares held by the shareholders.
- (ii) The preference shareholders did not hold any voting rights. The Company declared and paid dividends in Indian Rupees. Where dividend on cumulative preference shares is not declared for a financial year the entitlement thereto was carried forward whereas in the case of non-cumulative preference shares the entitlement for that year lapses. In the event of liquidation of the Company the holders of preference shares will be entitled to receive the amount of their preference capital contribution before distribution of the remaining assets to the equity shareholders.

Conversion terms of 576,923 14% cumulative compulsorily convertible preference shares of Rs 130 each fully paid up was 5 (Five years from the date of allotment in equal number of equity shares of face value of Rs 10 each at a premium of Rs 120 (and any cumulative dividend remaining unpaid) at the end of 5 (Five) years. Accordingly, all these preference shares have been converted into 576,923 equity shares of Rs. 10 each at a premium of Rs. 120 per share.

The holder of 2,00,000 14% cumulative compulsorily convertible preference shares of Rs 130 each (converted into 2,00,000 equity shares on 14th November, 2019) had "tag along and put option rights". Tag along rights would be triggered in the event of promoter selling a substantial portion (more than 10% of combined shareholding of the promoter) of his shares in the Company to any person before the expiry of the term. The holder of equity shares would have the right to cause the promoter to ensure that the proposed transferce purchases all or part of its shares on a pro rata basis at the same terms and price as offered to the promoter. During the year ended March 31, 2021, the holder has exercised the put option right for 2,00,000 equity shares and as on March 31, 2021 no put option right is outstanding.

The holder of 77,000 14% cumulative compulsorily convertible preference shares of Rs 130 each (convered into 77,000 equity shares on 6th November, 2019) had "tag along and put option rights". Tag along rights would be triggered in the event of promoter selling a substantial portion (more than 10% of combined shareholding of the promoter) of his shares in the Company to any person before the expiry of the term. The holder of equity shares would have the right to cause the promoter to ensure that the proposed transferee purchases all or part of its shares on a pro rata basis at the same terms and price as offered to the promoter. During the year ended March 31, 2021, the holder has exercised the put option right for 77,000 equity shares and as on March 31, 2021 no put option right is outstanding.

(b)	Reconciliation of shares outstanding	As at 30 September 2021		As at 31 March 2021		As at 31 March 2020		As at 31 March 2019	
		Number of shares	Amount	Number of shares	Amount	Number of shares	Amount	Number of shares	Amount
	i) Equity shares of Rs. 10 each fully paid up								
	At the beginning of the period / year	1,82,12,812	1,821.28	1,82,12,812	1,821.28	1,69,01,713	1,690.17	1,59,08,594	1,590.86
	Add: issued during the period /year	-	-	-	-	7,19,176	71.92	9,93,149	99.31
	Add: issued pursuant to conversion of 14% cumulative compulsorily convertible preference shares	-	-	-	-	5,76,923	57.69	-	-
	Add: issued on exercise of employee stock options	1,04,750	10.48	-	-	15,000	1.50	-	
	At the end of the period /year	1,83,17,562	1,831.76	1,82,12,812	1,821.28	1,82,12,812	1,821.28	1,69,01,743	1,690.17
	ii) 14% cumulative compulsory convertible preference shares of Rs. 130 each fully paid up (Instruments entirely equity in nature)								
	At the beginning of the period /year	-	-	-	-	5,76,923	750.00	5,76,923	750.00
	Less: Converted into equity shares	-	-	-	-	(5,76,923)	(750.00)	-	-
	At the end of the period /year	-	_	-	-	-	-	5,76,923	750.00

(c) Shares held by ultimate holding company/holding company and their subsidiaries/associates

		As at 30 September 2	2021	As at 31 March 20	21	As at 31 March 2	020	As at 31 March 2	2019	
		Number of shares	Amount	Number of shares	Amount	Number of shares	Amount	Number of shares	Amount	
Equity shares of Rs. 10 each fully paid up										
KDDL Limited (holding company and ultimate holding	g company)	1,17,60,146	1,176.01	1,14,10,146	1,141.01	1,11,33,146	1,113.31	1,03,94,740	1,039.47	
Mahen Distribution Limited (fellow subsidiary)		22,93,150	229.32	22,93,150	229.32	22,93,150	229.32	22,93,150	229.32	
14% cumulative compulsory convertible preference sh	ares of Rs. 130 each fully paid up	-	-	-	-	-	-	-	-	
KDDL Limited (holding company and ultimate holding	g company)	-	-	-	-	-	-	19,230	25.00	
(d) Particulars of shareholders holding more than 5% sha	res of the Parent Company									
		As at		As at		As at		As at		
		30 September 2	2021	31 March 2021		31 March 2020		31 March 2	.019	
		Number of shares	% holding	Number of shares	% holding	Number of shares	% holding	Number of shares	% holding	
Equity shares of Rs. 10 each fully paid up held by										
KDDL Limited		1,17,60,146	64.20	1,14,10,146	62.65	1,11,33,146	61.13	1,03,94,740	61.50	
Mahen Distribution Limited		22,93,150	12.52	22,93,150	12.59	22,93,150	12.59	22,93,150	13.57	
Mr. Mukul Mahavir Agrawal		9,00,976	4.92	9,00,976	4.95	9,00,976	4.95	9,00,976	5.33	
14% cumulative compulsory convertible preference sh	ares of Rs. 130 each fully paid up held by									
-Sixth Sense India Opportunities – I		-	-	-	-	-	-	2,48,373	43.05	
-Mr. Nikhil Vora		-	-	-	-	-	-	1,15,462	20.00	
-Mr. R.K. Saboo		-	-	-	-	-	-	46,155	8.00	
-Mrs. Anuradha Saboo		-	-		-	-	-	42,308	7.33	

(e) Bonus shares, shares buyback and issue of shares without consideration being received in cash (during five years immediately preceding 30 September 2021).

During the five years immediately preceding 30 September 2021 ('the period'), neither any bonus shares have been issued nor any shares have been bought back. In addition, during the period, no shares have been issued for consideration other than cash except as follows:-

- (i) The Parent Company had, during the year ended 31 March 2018, converted 1,100,010 12% cumulative compulsory convertible preference shares of face value of Rs. 110 into 1,100,010 equity shares of Rs. 10 each at a premium of Rs. 100 each. Further, 21,250 equity shares of Rs. 10 each had been issued under employee stock option plan for which exercise price has been received in cash.
- (ii) During the year ended 31st March 2020, 576,293 14% cumulative compulsory convertible preference shares of Rs. 130 each were converted into 576,923 equity shares of Rs. 10 each at a premium of Rs. 120 per share. Further, 15,000 equity shares of Rs. 10 each had been issued under employee stock option plans for which only exercise price had been received in cash.
- (iii) During the six months period ended 30 September, 2021, 104,750 equity shares of Rs. 10 each had been issued under employee stock option plans for which only exercise price had been received in cash.
- (f) Employee stock options

Terms attached to stock options granted to employees of the parent company and its holding company are described in note 37(iv) regarding employee share based payments.

(g) Shares reserved for issue under options and contracts

Since reserved for issue under options and confidence	As at 30 September 2021		As at 31 March 2021		As at 31 March 2020		As at 31 March 2019	
Under Ethos Employee Stock Option Scheme - 2013; 350,000 equity shares of Rs. 10 each, at an exercise price of Rs. 120 per share [Refer	Number of shares	Amount -	Number of shares 1,31,250	Amount 13.13	Number of shares 1,31,250	Amount 13.13	Number of shares 1,54,250	Amount 15.43
note 37(iv)] For 14% compulsorily convertible preference shares into 576,923 equity shares of Rs. 10 each	-	-	-	-	-	-	5,76,923	57.69

# **Annexure VII- Notes to Restated Consolidated Summary Statements**

(All amounts in Rs. lakhs, except for share data and if otherwise stated)

# h) Promotors Shareholdings #

Equity shares of Rs. 10 each fully paid up held by

S.No	S.No. Promoter's name As at			As at		As at			As at				
		30 Sep	tember 202	21	31 March 2021		31 March 2020			31 March 2019			
		No. of shares	% of	%	No. of shares	% of total	% change	No. of shares	% of total	% change	No. of shares	% of total	% change
			total	change		shares	during the		shares	during the		shares	during the
			shares	during			year			year			year
				the year									
1	KDDL Limited	1,17,60,146	64.20%	1.55%	1,14,10,146	62.65%	1.52%	1,11,33,146	61.13%	-0.37%	1,03,94,740	61.50%	-2.76%
2	Mahen Distribution Limited	22,93,150	12.52%	-0.07%	22,93,150	12.59%	0.00%	22,93,150	12.59%	-0.98%	22,93,150	13.57%	-0.85%
3	Mr. Yashovardhan Saboo	3,71,428	2.03%	0.48%	2,81,428	1.55%	0.75%	1,44,362	0.79%	0.05%	1,25,131	0.74%	-0.05%
	Total	1,44,24,724	78.75%		1,39,84,724	76.79%		1,35,70,658	74.51%		1,28,13,021	75.81%	

14% Cumulative compulsorily convertible preference shares of Rs. 130 each fully paid up held by:-

			As at			As at			As at			As at	
		30 Sej	eptember 2021 31 March 2021				31 March 2020				31 March 2019		
S.No	. Promoter's name	No. of shares	% of total shares	% change during the year	No. of shares	% of total shares	% change during the year	No. of shares	% of total shares	% change during the year	No. of shares	% of total shares	% change during the year
1	KDDL Limited	-	-	-	-	-	-	-	-	-3.33%	19,230	3.33%	-
2	Mr. Yashovardhan Saboo	-	-	-	-	-	-	-	-	-3.33%	19,231	3.33%	-
	Total		-	-		-			-	6.67%	38,461	6.67%	-

<sup>#</sup> Based on requirements of Schedule III of Companies Act 2013

#### Annexure VII- Notes to Restated Consolidated Summary Statements

(All amounts in Rs. lakhs, except for share data and if otherwise stated)

#### 17. Other equity

(also refer to Statement of Changes in Equity)

#### (i) Compulsory convertible cumulative preference shares

Terms attached to the compulsory convertible cumulative preference shares are described in note 16(a)(ii) Equity share capital.

#### (ii) Deemed capital contribution

- a) Includes Rs. 14.51 lakhs towards fair value of guarantees given by the Parent Company in the earlier years.
- b) Includes Rs. 36.00 lakhs towards interest accrued on 12% cumulative redeemable preference shares, classified as finance cost, which is no longer payable at the time of redemption.

#### (iii) Share application money pending allotment

Share application money pending allotment represents monies received against shares to be issued under the employee stock option plan formulated by the Parent Company as at the year end.

Nature and purpose of reserves

#### (iv) Share options outstanding account

The fair value of the equity settled share based payment transactions with employees is recognised in Statement of Profit and Loss with corresponding credit to share option outstanding account.

#### (v) Capital reserve

Accumulated capital surplus not available for distribution and is expected to remain invested permanently.

#### (vi) Securities premium

Securities premium represents the excess consideration received by the Company over the face value of the shares issued to shareholders. This will be utilised in accordance with the provisions of the Companies Act, 2013.

#### (vii) Retained earnings

18.

Retained earnings are the profit that the Group has earned till date, less any transfers to general reserve, dividends or other distributions paid to shareholders. Retained earnings includes re-measurement (loss) / gain on defined benefit plans, net of taxes that will not be reclassified to restated consolidated summary statement of Profit and Loss. Retained earnings is a free reserve available to the Group and eligible for distribution to shareholders, in case where it is having positive balance representing net earnings till date.

8. Borrowings	Note	As at 30 September 2021	As at 31 March 2021	As at 31 March 2020 3	As at 31 March 2019
i) Non-current borrowings					
Term-loans From banks (secured) From others (Unsecured)	(a) (b)	1,008.35	843.90 -	138.91 254.24	157.60 294.18
Deposits Inter corporate deposits					
From related parties (unsecured) (refer to note 40) From others (unsecured)	(c) (d)		-	35.00 200.00	517.00 200.00
Deposits from shareholders (unsecured)	(e)	2,521.50	1,672.78	1,591.38	1,233.44
Total non-current borrowings (including current maturities)		3,529.85	2,516.68	2,219.54	2,402.22
Less: Current maturities of non-current borrowings (refer to note 18(ii))		(1,164.66)	(808.46)	(643.60)	(781.76)
		2,365.19	1,708.22	1,575.94	1,620.46

#### Annexure VII- Notes to Restated Consolidated Summary Statements

(All amounts in Rs. lakhs, except for share data and if otherwise stated)

#### Notes

a) Vehicle loans from banks amounting to Rs. 113.35 lakhs (31 March 2021: Rs.123.90 lakhs; 31 March 2020: Rs.138.91 lakhs; 31 March 2019: Rs.157.60 lakhs) are secured against hypothecation of the specified vehicle purchased from proceeds of the said loan. The rate of interest on vehicle loans varies from 7.10% to 9.25% per annum (31 March 2021: 8.23% to 11.76%; 31 March 2019: 8.23% to 11.76%; 31 March 2019: Rs.23% to 11.76%;

Term loan from Bank of Maharasthra amounting to Rs. 389.00 lakhs (31 March 2021: Rs. 389.00 lakhs; 31 March 2020: Nil; 31 March 2021: Nil). The Loan is availed under Gurantee Emergency Credit Line Scheme launched by the Government of India in light of the present outbreak of COVID-19. The same is secured by second charge by way of hypothecation on entire current assets on pair passu basis of the company. This is also secured by 360,000 shares of holding company held by Sh. Y. Saboo, Managing Director of the Parent Company and second charge on entire property, plant and equipment of the Company. Further, this is compulsorily covered under Guranteed Emergency credit line operated by National Credit Guarantee Trustee Company Limited. The loan is to be repaid in 48 equal monthly installments of Rs. 8.10 lakhs as per the repayment schedule commencing from 30 April 2022 with one year of moratorium from the drawdown. The last installment would be repaid on 30 April 2026.

Term loan from IDBI Bank Limited amounting to Rs. 330.00 lakhs (31 March 2021: Rs. 330.00 lakhs; 31 March 2020: Nii; 31 March

Term loan from the Jammu & Kashmir Bank Limited amounting to Rs.176.00 lakhs (31 March 2021: Rs. 1.00 lakhs; 31 March 2020: Nil; 31 March 2019: Nil) carrying interest rate equal to RLLR plus 1% (presently 8.20%) (31 March 2021: Rs. 2%; 31 March 2020: Nil; 31 March 2019: Nil) is secured by Second charge on the stock and receivables on pari passu basis of the Parent Company. These limits are also secured by second charge on assets of Ornapac unit at Chandigarh of KDDL Limited (Holding company). This is further secured by the second charge over land and building, machinery and office equipment of the Parento ounit of KDDL Limited. Further, this is compulsorily covered under Guranteed Emergency credit line operated by National Credit Guarantee Trustee Company Limited. The loan is to be repaid in 36 equal monthly installments commencing from 31 March 2022 with one year of moratorium from the first drawdown. The last installment would be repaid on 31 March 2025.

- b) Term loans from others include loan taken from Indiabulls Housing Finance Limited amounting to Rs. Nil (31 March 2021: Nil; 31 March 2020: Rs. 254.24 lakhs; 31 March 2019: Rs. 294.18 lakhs). The same was secured by exclusive mortgage and charge on personal property of the director and relatives of the director of the Parent Company. These limits were also guaranteed by the holding company, the director of the Company and relatives of the director. The rate of interest varied from 11% to 14.50% per annum. The original loan was taken in March 2014. The same was repayable in 120 equal installments and was repaid during the March 31, 2021.
- c) Inter corporate deposits from related parties amounting to Rs. Nil (31 March 2021: Nil; 31 March 2020: Rs. 35.00 lakhs; 31 March 2019: Rs. 517 lakhs) carried an interest rate ranging between Nil (31 March 2021: 8.50% to 16%; 31 March 2020: 8.50% to 16%; 31 March 2019: 8.50% to 16%) per annum. The same was repayable within Nil (31 March 2021: 12-24 months; 31 March 2020: 12-36 months; 31 March 2019: 12-36 months) and were repaid during the year ended March 31, 2021.
- d) Inter corporate deposit from others amounting to Nil (31 March 2021: Nil; 31 March 2020: Rs. 200 lakhs; 31 March 2019: Rs. 200 lakhs) carried an interest rate of Nil (31 March 2021: 13.5%, 31 March 2020: 13.5% to 14%, 31 March 2019: 13.5% to 14%) per annum. The same was repayable within 24 months and was repaid during the year ended March 31, 2021.
- e) Deposits from Shareholders carry an interest rate ranging between 8% to 11.25% (31 March 2021: 8% to 11.25%; 31 March 2020: 8% to 10.75%; 31 March 2019: 8% to 12.50%) per annum and carry a maturity period from 6 to 36 months from the respective date of deposits.

ii) Current borrowings		As at 30 September 2021	As at 31 March 2021	As at 31 March 2020 3	As at 1 March 2019
Loan repayable on demand - From banks (secured)	(f)	1,594.09	2,462.73	4,241.45	5,230.31
Other Loans -Inter-corporate deposits from others (unsecured) -Deposits from shareholders (unsecured)*	(g) (h)	605.00 116.16	- 219.42	500.00 613.70	- 73.99
Current maturities of non-current borrowings		1,164.66	808.46	643.60	781.76
		3,479.91	3,490.61	5,998.75	6,086.06

<sup>\*</sup> Including payable to related parties. Refer note 40

#### Annexure VII- Notes to Restated Consolidated Summary Statements

(All amounts in Rs. lakhs, except for share data and if otherwise stated)

#### Note

f) Loan repayable on demand from IDBI Bank Limited amounting to Rs. 612.92 lakhs (31 March 2021 : Rs. 698.14 lakhs; 31 March 2020 : Rs. 1,544.82 lakhs; 31 March 2019 : Rs. 2,386.71 lakhs) are repayable on demand and are secured by first pari passu charge on all the current assets of the Company both present and future and second parri passu charge on the fixed assets of the Parent Company both present and future. These limits are also secured by exclusive mortgage and charge on all the immovable fixed assets of the tool room unit (Eigen) of KDDL Limited (Holding Company) at Bangalore. These limits are guaranteed by the Holding Company (KDDL Limited), personal guarantees of director of the Parent Company and relative of the director. The rate of interest as on 30 September 2021 varies from 9.50% to 10.50% (31 March 2021 : 10.50% to 10.90%; 31 March 2020 : 10.75% to 11.50%; 31 March 2019 : 11.25% to 12%) per annum.

Loan repayable on demand from the Jammu & Kashmir Bank Limited amounting to Rs. 418.41 lakhs (31 March 2021: Rs. 536.69 lakhs; 31 March 2020: Rs. 859.29 lakhs; 31 March 2019: Rs. 874.89 lakhs) are repayable on demand and are secured by first pari passu charge on the stock and receivables of the Parent Company. These limits are also secured by exclusive first charge on assets of Ornapac unit at Chandigarh of KDDL Limited (Holding company). This is further secured by the first and exclusive charge over land and building, machinery and office equipment of the Parwanoo unit of KDDL Limited. These loans are also guaranteed by the Holding Company and personal guarantees of the director of the Parent Company. The rate of interest as on 30 September 2021 is at 8.35% (31 March 2021: 8.35% to 10.70%; 31 March 2020: 10.70% to 11.40%; by a company of the parent Company. The rate of interest as on 30 September 2021 is at 8.35% (31 March 2021: 8.35% to 10.70%; 31 March 2020: 10.70% to 11.40%; by a company of the parent Company. The rate of interest as on 30 September 2021 is at 8.35% (31 March 2021: 8.35% to 10.70%; 31 March 2020: 10.70% to 11.40%; by a company of the parent Company. The rate of interest as on 30 September 2021 is at 8.35% (31 March 2021: 8.35% to 10.70%; 31 March 2021: 8.35% to 10.70%;

Loan repayable on demand from Bank of Maharashtra amounting to Rs. 562.76 lakhs (31 March 2021: Rs. 1,227.90 lakhs; 31 March 2020: Rs. 1,837.34 lakhs; 31 March 2019: Rs. 1,968.71 lakhs) are repayable on demand and are secured by first parri passu charge by way of hypothecation on entire current assets of the Parent Company. These limits are also secured by 360,000 shares of holding company held by Sh. Y.Saboo, Managing Director of the Parent Company and second parri passu charge on entire fixed assets of the Parent Company. Further, these limits are also guaranteed by the Holding Company, personal guarantee of director of the Parent Company and relative of the director. The rate of interest as on 30 September 2021 is 11.00%; 31 March 2020: 11.00%; 31 March 2020: 11.50%) per annum.

- g) Inter corporate deposits from others amounting to Rs. 605 lakhs (31 March 2021: Nil; 31 March 2020: Rs. 500 lakhs; 31 March 2019: Rs. Nil) carry an interest rate of 10% to 12% (31 March 2021: 10.0%; 31 March 2020: 10.0% to 13.5%; 31 March 2019: Nil) per annum. The same is repayable within 12 months and was repaid during the year.
- h) The fixed rate of interest on deposit from shareholders for maturity period of one year in the six months period ended 30 September 2021 at 9.50% per annum; 31 March 2021: 9.50% to 10.00% per annum; 31 March 2020: 9.50% to 10.00% per annum; 31 March 2019: 10.00% to 10.50% per annum.
- i) The Reserve Bank of India vide its circular dated March 27, 2020 permitted the lenders to allow a moratorium for three months of EMI (Equated Monthly Instalments), falling due between March 01, 2020 and May 31, 2020 (later extended by an additional three months up to August 31, 2020) for various categories of loans. The Parent Company had availed the permitted moratorium for some of its borrowings. The Company has paid all its due EMI's within the extended moratorium period.
- j) The Parent Company has filed monthly statements of current assets with the banks in agreement with the books of accounts.

	Reonciliation of movement of liabilities to cash flows arising from financing activities	Six months Period Ending 30 September 2021	Year ended 31 March 2021	Year ended 31 March 2020	Year ended 31 March 2019
	Balance as at the beginning of the period /year (including current and non-current borrowings)	5,198.83	7,574.69	7,706.52	6,330.28
	Proceeds from non-current borrowings	1,265.85	1,145.89	602.17	384.10
	Repayment of non-current borrowings	(252.69)	(848.75)	(784.85)	(213.32)
	Proceeds from current borrowings having maturity period more than 3 months	56.82	218.30	237.11	73.99
	Repayment of current borrowing having maturity period more than 3 months	(160.08)	(212.60)	(97.40)	(64.26)
	Proceeds from/repayments of current borrowings (net)	(263.64)	(2,678.70)	(88.86)	1,195.73
	Balance as at the end of the period /year (including current and non-current borrowings)	5,845.10	5,198.83	7,574.69	7,706.52
	Movement of Interest accrued				
		Six months Period	Year ended	Year ended	Year ended
		30 September 2021	31 March 2021	31 March 2020	31 March 2019
	Balance as at the beginning of the period /year	252.87	208.45	134.29	122.98
	Interest Expense	754.57	1,689.95	1,962.89	1,611.95
	Interest Paid	(727.00)	(1,645.53)	(1,888.73)	(1,600.64)
	Balance as at the end of the period /year	280.44	252.87	208.45	134.29
	Note: Refer note no. 39 for movement of lease liabilities.				
		As at	As at	As at	As at
		30 September 2021	31 March 2021	31 March 2020	31 March 2019
19.	Other Non current financial Liabilities	52.01	00.00	04.52	40.06
	Interest Accrued but not due on deposits (Refer to note 40 for related parties disclosure)	52.81	90.00	94.52	48.86
		52.81	90.00	94.52	48.86

		As at		As a	t		As at		As at
20.	Provisions	30 September 2	021	31 March 2	021	31 N	1arch 2020	31 N	March 2019
		Current	Non-current	Current	Non-current	Current	Non-current	Current	Non-current
	Provision for employee benefits								
	Provision for gratuity (Refer note 37)	37.37	147.58	4.28	157.09	3.32	130.04	3.12	110.23
	Provision for compensated absences	267.78	-	245.17	-	234.04	-	132.41	-
		305.15	147.58	249.45	157.09	237.36	130.04	135.53	110.23
		As at	As at	As at	As at				
21	Trade payables*	30 September 2021	31 March 2021	31 March 2020	31 March 2019				
	- Micro enterprises and small enterprises #	52.96	0.72	1.93	-				
	- Trade payables to related parties (Refer to note 40)	29.99	65.72	382.88	338.54				
	- Other trade payables	8,209.32	7,132.91	6,858.46	6,422.51				
	_	8,292.27	7,199.35	7,243.27	6,761.05				
	=		· ·						

# There are no micro enterprises and small enterprises, to whom the group owes dues, which are outstanding for more than 45 days as at the end of the year. The information as required to be disclosed in relation to micro and small enterprises has been determined to the extent such parties have been identified on the basis of information available with the Group.

#### Trade Payables Ageing Schedule

Trade Layables righting schedule	Outstanding for following periods from due date of payment**							
As at 30 September 2021	Not Due ##	< 1 years	1 year to 2 years	2 year to 3 years	> 3 years	Total		
Total outstanding dues of micro enterprises and small enterprises	_	52.96	_	_	_	52.96		
Total outstanding dues of creditors other than micro enterprises and small enterprises	1,000.03	6,815.26	3.54	_	_	7,818.83		
Disputed dues of creditors other than micro enterprises and small enterprises	-	37.99	121.81	36.33	224.35	420.48		
Total	1,000.03	6,906.21	125.35	36.33	224.35	8,292.27		
	Outstanding for following periods from due date of payment**							
As at 31 March 2021	Not Due ##	< 1 years	1 year to 2 years	2 year to 3 years	> 3 years	Total		
Total outstanding dues of micro enterprises and small enterprises	_	0.72	_	_	_	0.72		
Total outstanding dues of creditors other than micro enterprises and small enterprises	1.057.56	5,468,60	_	-		6,526.16		
Disputed dues of creditors other than micro enterprises and small enterprises	-	22.85	257.33	123.47	268.83	672.48		
Total	1,057.56	5,492.16	257.33	123.47	268.83	7,199.35		
	Outstanding for following periods from due date of payment**							
		Outstanding for	following periods fro	m due date of payment	krskr			
As at 31 March 2020	Not Due ##		following periods fro 1 year to 2 years	m due date of payment 2 year to 3 years	> 3 years	Total		
	Not Due ##	< 1 years	01					
Total outstanding dues of micro enterprises and small enterprises	-	< 1 years	1 year to 2 years			1.93		
	Not Due ## 1,130.50	< 1 years	01					
Total outstanding dues of micro enterprises and small enterprises  Total outstanding dues of creditors other than micro enterprises and small enterprises	-	< 1 years	1 year to 2 years - 8.66	2 year to 3 years	> 3 years	1.93 6,813.93		
Total outstanding dues of micro enterprises and small enterprises  Total outstanding dues of creditors other than micro enterprises and small enterprises  Disputed dues of creditors other than micro enterprises and small enterprises	1,130.50	1.93 5,674.77 - 5,676.70	1 year to 2 years	2 year to 3 years - - 177.43	> 3 years - - - 111.81 111.81	1.93 6,813.93 427.41		
Total outstanding dues of micro enterprises and small enterprises  Total outstanding dues of creditors other than micro enterprises and small enterprises  Disputed dues of creditors other than micro enterprises and small enterprises	1,130.50	<1 years 1.93 5,674.77 - 5,676.70  Outstanding for	1 year to 2 years	2 year to 3 years	> 3 years - - - 111.81 111.81	1.93 6,813.93 427.41		
Total outstanding dues of micro enterprises and small enterprises  Total outstanding dues of creditors other than micro enterprises and small enterprises  Disputed dues of creditors other than micro enterprises and small enterprises  Total  As at 31 March 2019	1,130.50 1,130.50	<1 years 1.93 5,674.77 - 5,676.70  Outstanding for	1 year to 2 years	2 year to 3 years  -  177.43  177.43  m due date of payment	> 3 years 111.81 111.81	1.93 6,813.93 427.41 7,243.27		
Total outstanding dues of micro enterprises and small enterprises Total outstanding dues of creditors other than micro enterprises and small enterprises Disputed dues of creditors other than micro enterprises and small enterprises Total  As at 31 March 2019 Total outstanding dues of micro enterprises and small enterprises	1,130.50 1,130.50 Not Due ##	<1 years  1.93 5,674.77 - 5,676.70  Outstanding for <1 years	1 year to 2 years	2 year to 3 years  - 177.43 177.43 m due date of payment	> 3 years 111.81 111.81	1.93 6,813.93 427.41 7,243.27		
Total outstanding dues of micro enterprises and small enterprises  Total outstanding dues of creditors other than micro enterprises and small enterprises  Disputed dues of creditors other than micro enterprises and small enterprises  Total  As at 31 March 2019	1,130.50 1,130.50	<1 years 1.93 5,674.77 - 5,676.70  Outstanding for	1 year to 2 years	2 year to 3 years  - 177.43 177.43 m due date of payment	> 3 years 111.81 111.81	1.93 6,813.93 427.41 7,243.27		

## includes unbilled dues of Rs. 529.17 lakhs (31 March 2021: Rs. 404.92 lakhs; 31 March 2020: Rs. 407.36 lakhs and 31 March 2019: Rs. 416.34 lakhs).

<sup>\*\*</sup>Note: Disputed dues of creditors mentioned above includes certain balances which are not paid on account of pending reconciliation with vendor. Payment for these balances will be released after final reconciliation with vendors.

	Particulars	As at 30 September 2021	As at 31 March 2021	As at 31 March 2020	As at 31 March 2019
	<ul> <li>(a) The principal amount remaining unpaid to any supplier at the end of the year</li> <li>(b) The interest due on principal amount remaining unpaid to any supplier as at the end of year</li> <li>(c) The amount of interest paid by the Company in terms of section 16 of the Micro, Small and Medium Enterprises Development Act, 2006 ( "MSMED Act"); along with the amount of payment made to the supplier beyond the appointed day during the year</li> </ul>	52.96	0.72	1.93	-
	(d) The amount of interest due and payable for the period of delay in making payment (which have been paid but beyond the appointed day during the year) but without adding the interest specified under the MSMED act		_	_	_
	(e) The amount of interest accrued and remaining unpaid at the end of year				
	(f) The amount of further interest remaining due and payable even in the succeeding years, until such date when the interest dues above are actually paid to the small enterprise, for the purpose of disallowance as a deductible expense under the MSMED Act	-	- -	-	-
	* The Group's exposure to currency and liquidity risk related to trade payables is disclosed in note 35.				
		As at	As at	As at	As at
22.	Other financial liabilities	30 September 2021	31 March 2021	31 March 2020	
	Refund Liabilities	53.86	106.16	-	-
	Capital creditors	69.33	142.41	62.20	105.69
	Salaries, wages and bonus and other employee payable *	560.97	571.59	802.89	738.56
	Interest accrued but not due on borrowings *	213.47	150.87	109.58	70.15
	Interest payable-others	-	-	4.36	15.29
	* Refer note 40 for related parties disclosure	897.63	971.03	979.03	929.69
	Refer note 40 for related parties disclosure	As at	As at	As at	As at
23.	Other current liabilities	30 September 2021	31 March 2021	31 March 2020	
	Deferred revenue	235.54	213.28	246.09	222.57
	Statutory dues	123.77	189.31	130.54	116.49
	Advances from customers	622.50	474.66	653.57	287.59
	Interest payable-others	14.17	12.02	-	-
	Other Payables	27.64	27.64	27.64	27.64
		1,023.62	916.91	1,057.84	654.29
	Below is the movement of Deferred revenue:-				
		As at	As at	As at	As at
		30 September 2021	31 March 2021	31 March 2020	31 March 2019
	Balance as at the beginning of the year/period	213.28	246.09	222.57	181.71
	Add: Loyatly points created during the year/period	101.19	191.23	258.86	202.72
	Less: Loyalty points redeemed/expired during the year/period	(78.93)	(224.04)	(235.34)	(161.86)
	Balance as at the end of the year/period	235.54	213.28	246.09	222.57
		As at	As at	As at	As at
24.	Current tax liabilities (net)	30 September 2021	31 March 2021	31 March 2020	
24.	Current tax liabilities (net) Provision for income tax (net)			31 March 2020 38.00 38.00	31 March 2019 307.43 307.43

25.	Dovonio	from	operations

	Six months period ended	Year ended	Year ended	Year ended
	30 September 2021	31 March 2021	31 March 2020	31 March 2019
Sale of products (net of applicable tax) Sale of services	22,232.60	38,184.91	44,905.72	43,744.10
	98.80	472.16	879.19	547.16
Other operating revenues	22.331.40	38,657.07	45.784.91	61.64 44.352.90
	22,331.40	38,037.07	43,/64.91	44,332.90

Revenue from contract with the customers differ from the revenue as per contracted price due to factors such as taxes recovered. The timing of revenue recognition for sale of products is when goods are transferred at a point of time. Customers are entitled to loyalty points on purchase of products which results in allocation of a portion of the transaction price to the loyalty points. Revenue is recognised when the points are redeemed. The performance obligation in relation to sale of services is satisfied upon completion of service.

# Reconciliation of revenue recognised in the restated consolidated summary statement of profit and loss with the contracted price

Particulars	Six months period ended	Year ended	Year ended	Year ended
	30 September 2021	31 March 2021	31 March 2020	31 March 2019
Revenue as per contracted price	22,353.66	38,624.26	45,808.43	44,393.75
Less: (Creation)/Redemption of loyalty points	(22.26)	32.81	(23.52)	(40.86)
	22,331.40	38,657.07	45,784.91	44,352.90

#### Contract balances

The following table provides information about receivables, contract assets and contract liabilities from customers

Particulars	As at	As at	As at	As at
	30 September 2021	31 March 2021	31 March 2020	31 March 2019
Trade Receivables (Refer Note No. 12)	618.13	1,218.04	938.32	891.61
Deferred revenue (Refer Note No. 23)	235.54	213.28	246.09	222.57
Advances from customers (Refer Note No. 23)	622.50	474.66	653.57	287.59

## Other income

	Six months period ended	Six months period ended Year ended	Year ended	Year ended
	30 September 2021	31 March 2021	31 March 2020	31 March 2019
Interest income under the effective interest rate method on				
- Fixed Deposits	19.98	12.08	14.42	13.13
- Security deposits at amortised cost	85.19	91.58	96.60	83.71
- Others	1.54	6.68	2.91	-
Provisions/liabilities no longer required written back	82.46	75.64	110.59	58.87
Allowance for bad and doubtful debts written back	33.19	2.90	-	-
Profit on sale of property, plant & equipment	-	5.31	-	-
Rent waiver on lease liabilities (Refer note 2.4(a))	531.15	1402.22	-	-
Miscellaneous Income	1.09	60.75	91.13	1.02
	754.60	1657.16	315.65	156.73

#### Purchase of stock-in-trade

	Six months period ended	Year ended	Year ended	Year ended
	30 September 2021	31 March 2021	31 March 2020	31 March 2019
Purchases during the period / year	17,547.53	26,084.91	34,205.38	34,988.34
	17,547.53	26,084.91	34,205.38	34,988.34

# Changes in inventory of stock-in-trade

	Six months period ended 30 September 2021	Year ended 31 March 2021	Year ended 31 March 2020	Year ended 31 March 2019
Inventory at the beginning of the period / year	19,777.12	21,859.01	20,556.94	17,103.29
Inventory at the end of the period / year (Increase)/ Decrease in inventory	(21,151.81) (1,374.69)	(19,777.12) 2,081.89	(21,859.01) (1,302.07)	(20,556.94)

# Employee benefits expense

	30 September 2021	31 March 2021	31 March 2020	31 March 2019
Salaries, wages and bonus	1793.67	2,658.01	3,031.88	3,031.26
Contribution to provident and other funds	91.49	186.86	176.88	142.48
Share based payments	(9.41)	-	(18.11)	(7.81)
Staff welfare expenses	53.03	75.44	126.38	146.59
	1,928.78	2,920.31	3,317.02	3,312.52

#### 30. Finance costs

	Six months period ended 30 September 2021	Year ended 31 March 2021	Year ended 31 March 2020	Year ended 31 March 2019
Interest expense on financial liabilities	255.88	617.70	862.59	740.56
Interest on lease liabilities (Refer note 39)	496.08	1,056.90	1,072.25	846.56
Interest on delay in deposit of income tax	2.61	15.35	28.05	24.83
Other borrowing cost	5.77	8.26	-	-
	760.34	1,698.21	1,962.89	1,611.95

# Depreciation and amortisation expense

	Six months period ended 30 September 2021	Year ended 31 March 2021	Year ended 31 March 2020	Year ended 31 March 2019
Depreciation of property, plant and equipment (Refer note 3)	297.08	750.34	629.14	472.37
Amortisation of intangible assets (Refer note 4)	8.51	18.33	21.68	12.15
Depreciation of Right-of-use of assets (Refer note 39)	1,135.08	2,367.24	2,628.08	2,081.69
	1,440.67	3,135.91	3,278.90	2,566.21

### Other expenses

	Six months period ended 30 September 2021	Year ended 31 March 2021	Year ended 31 March 2020	Year ended 31 March 2019
Power and fuel	47.93	95.69	139.15	123.06
Service cost expense	68.12	53.65	110.20	51.43
Insurance	38.22	84.33	41.80	35.74
Rent (net of reimbursements of Rs. 4.14 (31 March 2021: Rs 53.22 lakhs; 31 March 2020: Rs. 171.78 lakhs; 31 March 2019: Rs 214.20 lakhs)) (Refer note 39)	199.21	195.10	105.11	390.97
Rates and taxes	9.56	26.22	25.23	66.26
Repair and maintenance - Others	252.37	495.72	532.05	414.81
Foreign exchange loss (net)	39.63	30.57	167.01	134.61
Travelling and conveyance	90.41	103.30	277.99	296.08
Advertisement and sales promotion (refer note 40)	952.68	1,470.39	1,406.30	1,277.74
Directors sitting fees	17.38	23.22	14.11	33.27
Printing and stationery	9.81	18.02	19.30	17.69
Recruitment expenses	11.26	33.43	26.67	17.56
Telephone and telex	29.58	60.05	72.91	70.28
Postage and telegram	97.20	190.14	216.68	188.20
Legal and professional fees *	72.84	154.45	227.62	251.91
Bank charges	191.99	287.31	415.76	341.33
Allowance for bad and doubtful debts	-	-	105.38	-
Advances/deposits/Bad debts written off	45.66	51.76	63.50	38.40
Provision for bad and doubtful advances	-	22.85	-	-
Loss on sale of property, plant & equipment	3.49	-	17.95	0.12
Property, plant and equipments written off (net)	11.82	34.60	73.43	-
Service tax deposit and credit written off (Refer note 46)	-	-	218.56	-
Corporate Social Responsibility expenditure (Refer note 43)	9.50	16.61	10.03	-
Donation	2.50	2.50	4.32	-
Miscellaneous expenses	75.66	146.86	115.35	87.01
- -	2,276.82	3,596.77	4,406.44	3,836.47

<sup>\*</sup>Includes payment to auditors (excluding taxes as applicable and including payment to former Statutory auditors of Parent Company)

	Six months period ended	Year ended	Year ended	Year ended
	30 September 2021	31 March 2021	31 March 2020	31 March 2019
As auditor				
Statutory audit	5.70	11.85	12.10	12.5
Limited review of special purpose quarterly results	4.00	6.00	7.35	6.75
In other capacity				
Certification work etc.	3.63	6.33	2.60	3.4
Reimbursement of expenses	0.36	0.96	2.95	1.85
Other services	<u> </u>	<u> </u>		2.25
	13.69	25.14	25.00	26.75

## Tax expense

Six months period ended 30 September 2021	Year ended 31 March 2021	Year ended 31 March 2020	Year ended 31 March 2019
193.83	288.49	296.13	1013.61
-	0.94	23.27	(29.93)
193.83	289.43	319.41	983.68
(69.69)	(64.89)	(198.48)	(324.77)
-	6.66	(24.45)	
-	-	235.49	
(69.69)	(58.23)	12.56	(324.77)
124.14	231.20	331.97	658.91
	193.83 	193.83 288.49 - 0.94 193.83 289.43  (69.69) (64.89) - 6.66 (69.69) (58.23)	193.83   288.49   296.13   - 0.94   23.27     193.83   289.43   319.41     (69.69)   (64.89)   (198.48)   - 0.666   (24.45)   - 235.49     (69.69)   (58.23)   12.56

The above tax expense for the year can be reconciled to the accounting profit as follows:

	Six months period ended 30 September 2021	Year ended 31 March 2021	Year ended 31 March 2020	Year ended 31 March 2019
Profit before tax	499.55	809.73	198.57	1,647.79
Tax at the Indian tax rate*	118.15	208.93	87.08	575.73
Effect of expenses that are not deductible in determining taxable profit	5.99	14.67	10.57	51.08
Effect of tax (benefit) / expense pertaining to prior period / years	-	7.60	(1.18)	29.93
Effect of decrease in tax rate	-	-	235.49	-
Others		<u> </u>	-	2.17
Income tax expenses recognised in statement of profit and loss	124.14	231.20	331.97	658.91

<sup>\*</sup> The tax rate used for the current tax reconciliation above is the corporate tax rate of 25.168% (31 March 2021: 25.168%: 31 March 2020: 25.168%; 31 March 2019: 34.944%) for Parent Company and 34.944% (31 March 2021: 34.944%: 31 March 2020: 34.944%; 31 March 2019: 34.944%) for subsidiary payable by corporate entities in India on taxable profits under the Indian tax law.

# b) Income tax expense recognised in other comprehensive income

	Six months period ended 30 September 2021	Year ended 31 March 2021	Year ended 31 March 2020	Year ended 31 March 2019
Deferred tax assets/(liabilities)				
Arising on income and expenses recognised in other comprehensive income				
-Remeasurement of defined benefit obligation	0.91	1.04	0.72	10.40
Total income tax recognised in other comprehensive income	0.91	1.04	0.72	10.40
Bifurcation of the income tax recognised in other comprehensive income into.	:-			
Items that will not be reclassified to profit or loss	0.91	1.04	0.72	10.40
Items that may be reclassified to profit or loss		=	=	
	0.91	1.04	0.72	10.40

# Earnings per share

	Six months period ended 30 September 2021	Year ended 31 March 2021	Year ended 31 March 2020	Year ended 31 March 2019
A. Basic earnings per share				
i Profit / (loss) for basic earning per share of Rs. 10 each				
Profit / (loss) for the year	375.41	578.53	(133.40)	988.88
Less: dividend on convertible preference shares, net of tax	-	<u> </u>	-	126.58
	375.41	578.53	(133.40)	862.30
ii Weighted average number of equity shares for (basic)				
Opening Balance	1,82,12,812	1,82,12,812	1,69,01,713	1,59,08,564
Effect of fresh issue of shares	15,321	-	8,00,532	6,06,492
	1,82,28,133	1,82,12,812	1,77,02,245	1,65,15,056
Basic Earnings/(loss) per share (face value of Rs 10 each)	2.06	3.18	(0.75)	5.22
B. Diluted earnings per share				
i Profit / (loss) for diluted earning per share of Rs. 10 each	375.41	578.53	(133.40)	988.88
ii Weighted average number of equity shares for diluted				
Opening Balance	1,82,12,812	1,82,12,812	1,69,01,713	1,59,08,564
Effect of fresh issue of shares *	15,321	1,31,250	9,31,782	13,37,665
	1,82,28,133	1,83,44,062	1,78,33,495	1,72,46,229
Diluted earnings/(loss) per share (face value of Rs 10 each)	2.06	3.15	(0.75)	5.22

<sup>\*</sup> includes Nil (March 2021 131,250, March 2020 131,250 & March 2019 154,250 options and 576,923 convertible preference shares in 31 March 2019) options under Ethos Employee Stock Option Plan – 2013. For the year ended 31 March 2020, 131,250 options were excluded from calculation of diluted weighted average number of equity shares as their effect would have been anti dilutive)

### 35. Financial instruments - fair values and risk management

#### I. Accounting classification & Fair values

Financial instruments by category and	Note	Level of		As at 30 September 202	1		As at 31 March 2021			As at 31 March 2020			As at 31 March 2019	
fair values	Note	hierarchy	FVTPL	Amortised cost	FVOCI	FVTPL	Amortised cost	FVOCI	FVTPL	Amortised cost	FVOCI	FVTPL	Amortised cost	FVOCI
Financial assets			•						•					
Non-current														
Loans		3	-	11.86	-	-	9.79	-	-	4.80	-	-	7.23	-
Other financial assets		3	-	1,144.94	-	-	889.10	-	-	836.04	-	-	1,017.04	-
Current														
Trade receivables	(a)	3	-	618.13	-	-	1,218.04	-	-	938.32	-	-	891.61	-
Cash and cash equivalents	(a)	3	-	3,193.51	-	-	1,830.83	-	-	983.60	-	-	756.76	-
Other bank balances	(a)	3	-	724.31	-	-	220.47	-	-	109.99	-	-	120.97	-
Loans		3	-	36.09	-	-	18.13	-	-	14.19	-	-	11.61	-
Other financial assets		2	-	570.72	-		1,011.70	-	-	1,278.58	-	-	680.81	-
Total			-	6,299.56	-	-	5,198.06	-	-	4,165.52	-	-	3,486.03	-
Financial liabilities														
Non-current														
Borrowings	(b)	3	-	2,365.19	-	-	1,708.22	-	-	1,575.94	-	-	1,620.46	-
Other Non current financial Liabilities			-	52.81	-	-	90.00	-	-	94.52	-	-	48.86	-
Current														
Borrowings (including current maturities)	(b)	3	-	3,479.91	-	-	3,490.61	-	-	5,998.75	-	-	6,086.06	-
Trade payables	(a)	3	-	8,292.27	-	-	7,199.35	-	-	7,243.27	-	-	6,761.05	-
Other financial liabilities	(a)	2		897.63	-	-	971.03	-	-	979.03	-	-	929.69	
Total				15,087.81	-	-	13,459.21	-	-	15,891.51	-	-	15,446.12	

#### Notes:

<sup>(</sup>a) Fair valuation of financial assets and liabilities with short term maturities is considered as approximate to respective carrying amount due to the short term maturities of these instruments.

<sup>(</sup>b) The fair value of borrowings is based upon a discounted cash flow analysis that used the aggregate cash flows from principal and finance costs over the life of the debt and current market interest rates.

There are no transfers between Level 1, Level 2 and Level 3 during the period/ year ended 30 September 2021, 31 March 2021, 31 March 2020 and 31 March 31, 2019.

### II. Financial risk management

#### (i) Risk management framework

The Parent Company's board of directors has overall responsibility for the establishment and oversight of the Group's risk management framework. The Group's risk management policies are established to identify and analyse the risk faced by the Group, to set appropriate risk limits and controls and to monitor risks and adherence to limits. Risk management policies and systems are reviewed regularly to effect changes in market conditions and Group's activities. The Group, through its training and management standards and procedures, aims to maintain discipline and constructive control environment in which all employees understand their roles and obligations.

The Parent Company's audit committee oversees how management monitors compliance with Group's risk management policies and procedures, and reviews the adequacy of the risk management framework in relation to risk faced by the Group. The audit committee is assisted in its oversight role by internal audit. Internal audit undertakes both regular and adhoc reviews of risk management controls and procedures, the result of which are reported to audit committee.

The Group has exposure to the following risks arising from financial instruments:

- -Credit risk (see (ii));
- -Liquidity risk (see (iii));and
- -Market risk (see (iv))

#### (ii) Credit risk

Credit risk is the risk of financial loss to the Group if a customer or counterparty to a financial instrument fails to meet its contractual obligations. The carrying amount of financial assets represents the maximum credit risk exposure and arises principally from the Group's receivable from customers and loans.

#### Trade receivables and Loans

The Group's retail business is pre-dominantly on cash and carry basis which is largely through credit-card collections. The credit risk on such collections is minimal, since they are primarily owned by customers' card issuing banks. The Group has adopted a policy of dealing with only credit worthin case of institutional customers and the credit risk exposure for institutional customers is managed by the Group by credit worthiness checks. The Group also carries credit risk on lease deposits with landlords for store properties taken on leases, for which agreements are signed and property possessions timely taken for store operations. The risk relating to refunds after store shut down is managed through successful negotiations or appropriate legal actions, where necessary.

The Group's experience of delinquencies and customer disputes have been minimal. Further, trade and other receivables consist of a large number of customers, across geographies within India, hence, the Group is not exposed to concentration risks.

The movement in the allowance for impairment in respect of trade receivables is as follows:

Balance as at the beginning of the year/ period	As at 30 September 2021 102.48	As at 31 March 2021 105.38	As at 31 March 2020	As at 31 March 2019
Provision created during the year/period	-	35.46	105.38	-
Provision utilised/reversed during the year/period	(33.19)	(38.36)	-	
Balance as at the end of the year/ period	69.29	102.48	105.38	-
The movement in the provision for bad and doubtful advances is as follows:	As at 30 September 2021	As at 31 March 2021	As at 31 March 2020	As at 31 March 2019
Balance as at the beginning of the year/ period	22.85	-	-	-
Provision created during the year/period	-	22.85	-	-
Provision utilised/reversed during the year/period	-	-	-	-
Balance as at the end of the year/ period	22.85	22.85	-	

#### Cash and cash equivalents

The Group holds cash and cash equivalents of Rs. 3,193.51 lakhs as at 30 September 2021 (31 March 2021:Rs 1,830.83 lakhs 31 March 2020: Rs. 983.60 lakhs; 31 March 2019: Rs 756.76 lakhs ). The cash and cash equivalents are mainly held with scheduled banks.

#### (iii) Liquidity risk

Liquidity risk is the risk that the Group will encounter difficulty in meeting the obligations associated with its financial liabilities that are settled by delivering cash or another financial assets. The Group's approach to manage liquidity is to have sufficient liquidity to meet its liabilities when they are due, under both normal and stressed circumstances, without incurring unacceptable losses or risking damage to the Group's reputation.

Management manages the liquidity risk by monitoring cash flow forecasts on a periodic basis and maturity profiles of financial assets and liabilities. This monitoring takes into account the accessibility of cash and cash equivalents and additional undrawn financing facilities. The Group will continue to consider various borrowings of leasing options to maximize liquidity and supplement cash requirements as necessary. As at 30 September 2021, the Group has available Rs. 3,506.91 lakhs (31 March 2021: Rs. 2,637.27 lakhs , 31 March 2020: Rs. 1,058.55 lakhs and 31 March 2019: Rs. 69.69 lakhs) in form of undrawn committed borrowing limits.

Exposure to liquidity risk

The following are the remaining contractual maturities of financial liabilities at the reporting date. The amounts are gross and undiscounted, and include contractual interest payments.

30 September 2021				Contractual cash flow	
	Carrying amount of liabilities	Total undiscounted contractual cash flows	Less than 1 year	1-5 years	More than 5 years
Non derivative financial liabilities					
- Borrowings	5,845.10	5,988.69	3,521.96	2,466.73	-
- Trade payables	8,292.27	8,292.27	8,292.27	-	-
- Lease liabilities	8,949.84	11,652.68	2,683.86	6,692.28	2,276.54
- Capital creditors	69.33	69.33	69.33	-	-
- Salaries, wages and bonus and other employee payable	560.97	560.97	560.97	-	-
- Interest accrued but not due on borrowings	266.28	266.28	213.47	52.81	-
- Refund Liabilities	53.86	53.86	53.86	-	-
	24.037.65	26.884.08	15.395.72	9.211.82	2.276.54

31 March 2021				Contractual cash flow	
	Carrying amount of	Total undiscounted	Less than 1 year	1-5 years	More than 5 years
	liabilities	contractual cash			
		flows			
Non derivative financial liabilities					
- Borrowings	5,198.83	5,320.24	3,501.50	1,818.74	-
- Trade payables	7,199.35	7,199.35	7,199.35	-	-
- Lease liabilities	8,802.26	11,958.94	2,760.18	6,629.21	2,569.55
- Capital creditors	142.41	142.41	142.41	-	-
- Salaries, wages and bonus and other employee payable	571.59	571.59	571.59	-	-
- Interest accrued but not due on borrowings	240.87	240.87	150.87	90.00	-
- Refund Liabilities	106.16	106.16	106.16	-	-
	22,261.48	25,539.56	14,432.06	8,537.95	2,569.55

31 March 2020				Contractual cash flow	
	Carrying amount of liabilities	Total undiscounted contractual cash	Less than 1 year	1-5 years	More than 5 years
		flows			
Non derivative financial liabilities					
- Borrowings	7,574.69	7,685.47	6,045.43	1,640.04	-
- Trade payables	7,243.27	7,243.27	7,243.26	-	-
- Lease liabilities	9,854.12	13,821.30	2,889.36	7,363.95	3,567.99
- Capital creditors	62.20	62.20	62.20	-	-
- Salaries, wages and bonus and other employee payable	802.89	802.89	802.89	-	-
- Interest accrued but not due on borrowings	204.10	204.10	109.58	94.52	-
- Interest Payable Others	4.36	4.36	4.36	-	-
- Refund Liabilities	-	-	-	-	-
	25,745.63	29,823.59	17,157.08	9,098.51	3,567.99

31 March 2019			(	Contractual cash flow	W	
	Carrying amount of liabilities	Total undiscounted contractual cash flows	Less than 1 year	1-5 years	More than 5 years	
Non derivative financial liabilities	1		Į			
- Borrowings	7,706.52	7,864.05	6,138.28	1,725.77	-	
-Trade payables	6,761.05	6,761.05	6,761.05	-	-	
- Lease liabilities	7,198.53	9,072.10	2,511.02	5,700.23	860.85	
-Capital creditors	105.69	105.69	105.69	-	-	
-Salaries, wages and bonus payable	738.56	738.56	738.56	-	-	
-Interest accrued but not due on borrowings	119.01	119.01	70.16	48.86	-	
-Interest payable-others	15.29	15.29	15.29	-	-	
	22,644.65	24,675.76	16,340.05	7,474.86	860.85	

# (iv) Market Risk

# a) Product price risk

In a potentially inflationary economy, the Group expects periodical price increases across its retail product lines. Product price increases which are not in line with the levels of customers' discretionary spends, may affect the business/retail sales volumes. Since the Group operates in luxury category, the demand is reasonably inelastic to changes in price. However, the Group continually monitor and compares prices of its products in other developed markets as its customers tend to compare prices across markets. In the event that prices deviate significantly unfavorably from the markets, the Group negotiates with its principals for change of prices. The Group also manages the risk by offering judicious product discounts to retail customers to sustain volumes. The Group negotiates with its vendors for purchase price rebates such that the rebates substantially absorb the product discounts offered to the retail customers. This helps the Group protect itself from significant product margin losses.

The Group is exposed to interest rate risk because funds are borrowed at both fixed and floating interest rates. Interest rate risk is measured by using the cash flow sensitivity for changes in variable interest rate. The borrowings of the Group are principally denominated in rupees with a mix of fixed and floating rates of interest. The risk is managed by the Group by maintaining an appropriate mix between fixed and floating rate borrowings. The exposure of the Group's borrowing to interest rate changes as reported to the management at the end of the reporting period are as follows:

	As at 30 September 2021	As at 31 March 2021	As at 31 March 2020	As at 31 March 2019
Fixed rate borrowings	4,251.01	2,736.10	3,333.24	2,476.21
Floating rate borrowings	1,594.09	2,462.73	4,241.45	5,230.31
	5 845 10	5 320 24	7 685 47	7 706 52

#### Interest rate sensitivity analysis

A reasonably possible change of 0.50 % in interest rates at the reporting date would have affected the profit or loss by the amounts shown below. This analysis has been determined based on the exposure to interest rates for floating rate liabilities assuming the amount of liability outstanding on the year-end was outstanding for the whole year.

	Profit / (Lo	oss) before tax
For the six months period ended 30 September 2021 Interest rate (0.5% movement)	Strengthening (3.99)	Weakening 3.99
For the year ended 31 March 2021 Interest rate (0.5% movement)	(12.31)	12.31
For the year ended 31 March 2020 Interest rate (0.5% movement)	(21.21)	21.21
For the year ended 31 March 2019 Interest rate (0.5% movement)	(26.15)	26.15

#### c) Currency risk

The Group is exposed to currency risk to the extent that there is mismatch between the currencies in which purchases are denominated and the functional currency of the Group. The currencies in the which the Group is exposed to risk are CHF, USD, GBP, SGD and EUR. The Group evaluates this risk on a regular basis and appropriate risk mitigating steps are taken, including but not limited, entering

Exposure to currency risk

 $The summary \ quantitative \ data \ about \ the \ Group's \ exposure \ to \ currency \ risk \ as \ reported \ to \ the \ management \ of \ the \ Group \ is \ as \ follows:$ 

30 September 2021	CHF	USD	GBP	SGD	EUR
Trade payables (net of receivable)	1,690.36	223.31	14.24	194.39	212.34
Net exposure of recognised financial liability	1,690.36	223.31	14.24	194.39	212.34
31 March 2021	CHF	USD	GBP	SGD	EUR
Trade payables (net of receivable)	1,370.88	222.06	41.34	172.52	179.77
Net exposure of recognised financial liability	1,370.88	222.06	41.34	172.52	179.77
31 March 2020					
Trade payables (net of receivable)	1,564.78	63.97	-	73.84	81.04
Net exposure of recognised financial liability	1,564.78	63.97	-	73.84	81.04
31 March 2019					
Trade payables (net of receivable)	1,595.25	18.38	-	5.86	28.80
Net exposure of recognised financial liability	1,595.25	18.38	-	5.86	28.80

A reasonably possible strengthening (weakening) of CHF, USD, GBP, SGD and EUR, against INR (₹) at the end of the year, would have affected the measurement of financial instruments denominated in a foreign currency and affected equity and profit or loss by the amount shown below. This analysis assumes that all other variables, in particular interest rates, remain constant and ignores any impact on forecast purchases.

		Profit / (Loss) (before tax)	Equity	(net of tax)
30 September 2021	Strengthening	Weakening	Strengthening	
CHF (1% movement)	(16.90)	16.90	(12.65)	12.65
SGD (1% movement)	(1.94)	1.94	(1.45)	1.45
EUR (1% movement)	(2.12)	2.12	(1.59)	1.59
USD (1% movement)	(2.23)	2.23	(1.67)	1.67
GBP (1% movement)	(0.14)	0.14	(0.11)	0.11
31 March 2021				
CHF (1% movement)	(13.71)	13.71	(10.26)	10.26
SGD (1% movement)	(1.73)	1.73	(1.29)	1.29
EUR (1% movement)	(1.80)	1.80	(1.35)	1.35
USD (1% movement)	(2.22)	2.22	(1.66)	1.66
GBP (1% movement)	(0.41)	0.41	(0.31)	0.31
31 March 2020				
CHF (1% movement)	(15.65)	15.65	(11.71)	11.71
SGD (1% movement)	(0.74)	0.74	(0.55)	0.55
EUR (1% movement)	(0.81)	0.81	(0.61)	0.61
USD (1% movement)	(0.64)	0.64	(0.48)	0.48
31 March 2019				
CHF (1% movement)	(15.95)	15.95	(10.38)	10.38
SGD (1% movement)	(0.06)	0.06	(0.04)	0.04
EUR (1% movement)	(0.29)	0.29	(0.19)	0.19
USD (1% movement)	(0.18)	0.18	(0.12)	0.12

CHF: Swiss Franc USD: US Dollar, GBP: Pound Sterling, SGD: Singapore Dollar, EUR: Euro.

#### Capital Management 36.

# (i) Risk management

The Group's policy is to maintain a strong capital base so as to maintain investor, creditor and market confidence and to sustain future development of the business. The management monitors the return on capital. The Group monitors capital using a ratio of 'adjusted net debt' to 'total equity'. For this purpose, adjusted net debt is defined as total borrowings including lease liabilities net of cash and cash equivalents. Equity comprises all components of equity (as shown in the Balance Sheet). The Group always tries to minimize its adjusted net debt to equity ratio.

The Group's adjusted net debt to equity ratio was as follows.

shares including dividend distribution taxes

	As at	As at	As at	As at
	30 September 2021	31 March 2021	31 March 2020	31 March 2019
Total Debt	14,794.94	14,001.09	17,428.81	14,905.05
Less: cash and cash equivalents	(3,193.51)	(1,830.83)	(983.60)	(756.76)
Adjusted net debt	11,601.43	12,170.26	16,445.21	14,148.29
Total equity	16,050.45	15,561.36	14,986.78	13,040.43
Adjusted net debt to equity ratio	0.72	0.78	1.10	1.08
(ii) Dividends not recognized at the end of reporting period				
	As at	As at	As at	As at
	30 September 2021	31 March 2021	31 March 2020	31 March 2019
Cumulative preference dividend not recognised on 12% cumulative Compulsory	-	-	-	553.12
convertible preference shares, 14% cumulative compulsory Convertible preference				

553.12

Annexure VII- Notes to Restated Consolidated Summary Statements (All amounts in Rs. lakhs, except for share data and if otherwise stated)

37 Employee benefits				
I. Assets and liabilities relating to employee benefits	As at 30 September 2021	As at 31 March 2021	As at 31 March 2020	As at 31 March 2019
Non-current				
Liability for gratuity	147.58	157.08	130.04	110.23
	147.58	157.08	130.04	110.23
Current				
Liability for gratuity	37.37	4.28	3.32	3.12
Liability for compensated absences	267.78	245.17	234.04	132.41
	305.15	249.45	237.36	135.53
For details about the related employee benefit expenses, refer to note no. 40.	452.73	406.53	367.40	245.76

#### II. Defined benefit plan - Gratuity

The employees' gratuity fund scheme managed by Life Insurance Corporation of India is a defined benefit plan. The present value of obligation is determined based on actuarial valuation using the Projected Unit Credit Method, which recognises each period of service as giving rise to additional unit of employee benefit entitlement and measures each unit separately to build up the final obligation. The Parent company made annual contributions to the LIC of India of an amount advised by the LIC.

The above defined benefit plan exposes the Group to following risks:

Interest rate risk:

The defined benefit obligation calculated uses a discount rate based on government bonds. If bond yields fall, the defined benefit obligation will tend to increase.

This is the risk of variability of results due to unsystematic nature of decrements that include mortality, withdrawal, disability and retirement. The effect of these decrements on the defined benefit obligation is not straight forward and depends upon the combination of salary increase, discount rate and vesting criteria. It is important not to overstate withdrawals because in the financial analysis the retirement benefit of a short career employee typically costs less per year as compared to a long service employee.

The Group actively monitors how the duration and the expected yield of the investments are matching the expected cash outflows arising from the employee benefit obligations. The Group has not changed the processes used to manage its risks from previous periods. The funds are managed by specialised team of Life Insurance Corporation of India.

#### a) Funding

Gratuity is a funded benefit plan for qualifying employees. 100% of the plan assets are managed by LIC. The assets managed are highly liquid in nature and the Group does not expect any significant liquidity risks.

b) Reconciliation of present value of defined benefit obligation	As at 30 September 2021	As at 31 March 2021	As at 31 March 2020	As at 31 March 2019
Balance at the beginning of the period / year	197.42	173.68	147.21	99.87
Benefits paid	(9.16) *	(31.03) *	(12.83) *	(11.47) *
Current service cost	14.57	40.72	27.74	22.80
Interest cost	6.71	12.39	11.04	7.49
Actuarial (gains) / losses on experience adjustments recognised in other comprehensive income	3.55	1.66	0.52	28.52
Balance at the end of the period / year	213.09	197.42	173.68	147.21
* Includes Rs. Nil (31 March 2021: Rs Nil; 31 March 2020: Rs. 8.98 lakhs; 31 March 2019: Rs Nil )	directly paid by the Company			
c) Reconciliation of the present value of plan assets	As at 30 September 2021	As at 31 March 2021	As at 31 March 2020	As at 31 March 2019
Balance at the beginning of the period / year	36.04	40.32	33.86	38.32
Contributions paid into the plan	-	27.30	10.10	5.38
Interest Income	1.23	2.78	2.54	2.87
Benefits paid	(9.16)	(31.03)	(3.85)	(11.47)
Return on plan assets recognised in other comprehensive income	0.03	(3.33)	(2.33)	(1.23)
Balance at the end of the period / year	28.14	36.04	40.32	33.87
d) Expense recognised in profit or loss	As at 30 September 2021	As at 31 March 2021	As at 31 March 2020	As at 31 March 2019
Current service cost	14.57	40.72	27.74	22.80
Interest Income	(1.23)	(2.78)	(2.54)	(2.87)
Interest cost	6.71	12.39	11.04	7.49
	20.05	50.33	36.24	27.42

e) Remeasurements recognised in other comprehensive income	As at 30 September 2021	As at 31 March 2021	As at 31 March 2020	As at 31 March 2019
Actuarial loss on defined benefit obligation	3.55	1.66	0.53	28.53
Return on plan assets less than discount rate	(0.02)	3.33	2.33	1.23
	3.53	4.99	2.85	29.76

#### f) Plan assets

100% of the plan assets are managed by LIC

g) Actuarial assumptions	As at 30 September 2021	As at 31 March 2021	As at 31 March 2020	As at 31 March 2019
Discount rate (per annum)	6.83% p.a.	6.80% p.a	6.91% p.a.	7.50% p.a.
Future salary growth rate (per annum)	5.00% p.a.	5.00% p.a.	5.00% p.a.	5.00% p.a.
Retirement age	55 years	55 years	55 years	55 years

Assumptions regarding future mortality are based on Indian Assured Lives Mortality (IALM) (2012-14) rates.

#### Sensitivity analysis

Reasonably possible changes at the reporting date to one of the relevant actuarial assumptions, holding other assumptions constant, would have affected the defined benefit obligation by the amounts shown below.

	As at	t	As at		As a	at	As a	ıt
	30 Septembe	30 September 2021		31 March 2021		31 March 2020		h 2019
	Increase	Decrease	Increase	Decrease	Increase	Decrease	Increase	Decrease
Discount rate (0.5% movement)	(9.49)	10.28	(9.61)	10.40	(9.12)	9.89	(19.82)	16.89
Future salary growth rate (0.5% movement)	9.73	(9.06)	9.44	(8.79)	8.94	(8.30)	19.82	(17.05)

The above sensitivity analysis are based on a change in an assumption while holding all other assumptions constant. In practice, this is unlikely to occur, and changes in some of the assumptions may be correlated. When calculating the sensitivity of the defined benefit obligation to significant actuarial assumptions the same methods (present value of defined benefit obligation calculated with the projected unit credit method at the end of the reporting period) has been applied as when calculating the defined benefit liability recognised in the balance sheet.

The methods and types of assumptions used in preparing the sensitivity analysis did not change compared to the prior period.

# h) Expected benefit payments

Undiscounted amount of expected benefit payments for next 10 years are as follows:

	As at 30 September 2021	As at 31 March 2021	As at 31 March 2020	As at 31 March 2019
Within 1 year	37.62	4.29	3.32	4.51
1-2 year	8.55	15.99	3.29	4.15
2-3 year	2.80	24.38	14.70	4.33
3-4 year	2.93	3.46	17.25	4.19
4-5 year	2.93	2.74	3.17	4.11
5-10 years	158.26	146.56	131.94	125.92
i) Weighted average duration of the defined benefit plan	As at	As at	As at	As at
Weighted average duration (in years)	<b>30 September 2021</b> 16.39	31 March 2021 16.54	31 March 2020 17.28	31 March 2019 12.40

#### III. Defined contribution plans

The Group makes contribution, determined as a percentage of employee salaries, in respect of qualifying employees towards Provident fund, which is a defined contribution plan. The Group has no obligation other than to make the specified contributions. The Group has recognised Rs 69.52 lakhs (31 March 2021: Rs. 131.67 lakhs; 31 March 2020: Rs. 135.90 lakhs; 31 March 2019: Rs. 106.10 lakhs) during the year as expense towards contribution to these plans.

#### IV. Share based payments

a) Description of share-based payment arrangement As at 30 September 2021, the Parent Company has the following share-based payment arrangements.

b) Employee Stock Option Scheme (equity-settled)

In the Extraordinary General Meeting held on 10.03.2014, the shareholders approved the issue of options not exceeding 3.50.000 options under the Scheme titled "Ethos Employee Stock Option Plan – 2013"

The ESOP allows the issue of options to eligible employees of the Parent Company. Each option comprises one underlying equity share.

As per the Scheme, the Performance Evaluation and Guidance-cum- Nomination and Remuneration Committee (formerly known as Compensation Committee) grants the options to the employees deemed eligible. The exercise price of each option shall be equal to the "Market Price" as defined in the Scheme. The options granted vest as follows. Options may be exercised within 3 years of vesting.

- 1. 50% of the options granted to the selected employee shall vest on 1st October, 2017 in case there is continuation of his service till the date of vesting.
- 2. 50% on the first day of the financial year subsequent to the achievement of billing of Rs. 50,000 lakhs in any financial year by the Parent Company, subject to the continuation of service till the date of vesting. However there shall remain a gap of minimum one year between the date of grant and the date of vesting under this clause. The Performance Evaluation and Guidance-cum-Nomination and Remuneration Committee (formerly known as Compensation Committee) shall declare such date as and when it is triggered.

The Parent Company has in its Performance Evaluation and Guidance-cum-Nomination and Remuneration Committee (formerly known as Compensation Committee) meeting on 04.08.2014 granted outstanding 3,500 options to employee of the holding Company. The above options have been issued by the Performance Evaluation and Guidance-cum-Nomination and Remuneration Committee (formerly known as Compensation Committee) in accordance with the terms & conditions of the "Ethos Employee Stock Option Plan – 2013"

The Company, at its 14th Annual General Meeting, approved variation/modification in the terms of 'Ethos Employee Stock Option Plan 2013 by allowing the option grantees to exercise their vested options as per Clause 7.1 and 7.2 of the scheme on or before 16th August, 2021. The aforesaid scheme expired on 16th August, 2021.

#### e) Reconciliation of outstanding share option

Particulars		For the period ending 30 September 2021		During the year ended 31 March 2021		During the year ended 31 March 2020		he year ended Iarch 2019
	Options (numbers)	Weighted average exercise price per option (Rs.)	Options (numbers)	Weighted average exercise price per option (Rs.)	Options (numbers)	Weighted average exercise price per option (Rs.)	Options (numbers)	Weighted average exercise price per option (Rs.)
Ethos Employee Stock Option Scheme - 2013								
Option outstanding at the beginning of the period / year	1,27,750	120	1,27,750	120	1,50,750	120	1,68,250	120
Exercised during the period / year	1,04,750	120	-	120	15,000	120	-	-
Lapsed during the period / year	23,000	120	-	120	8,000	120	17,500	120
Options outstanding at the end of the period / year	-	120	1,27,750	120	1,27,750	120	1,50,750	120
No. of shares arising out of the options outstanding	-	120	1,27,750	120	1,27,750	120	1,50,750	120
Ethos Employee Stock Option Scheme - 2013								
Option outstanding at the beginning of the period / year	3,500	-	3,500	120	3,500	120	3,500	120
Lapsed during the period / year	3,500	-	-	-	-	-	-	-
Options outstanding at the end of the period / year		-	3,500	120	3,500	120	3,500	120
No. of shares arising out of the options outstanding	-	-	3,500	120	3,500	120	3,500	120

#### d) Expense recognized in statement of profit and loss

Particulars	As at 30 September 2021	As at 31 March 2021	As at 31 March 2020	As at 31 March 2019
Expense arising from equity-settled share based payment transaction (including options				
lapsed during the period / year)	(9.41)	-	(18.11)	(7.81)

e) The fair value of the options has been determined under the Black-Scholes model and the inputs used in the measurement of the grant-date fair values of the equity settled share based payment plan are as follows:

Assumptions	As at 30 September 2021	As at 31 March 2021	As at 31 March 2020	As at 31 March 2019
Fair value at grant date	35.54/56.08	35.54/56.08	35.54/56.08	35.54/56.08
Share price at grant date	120.00	120.00	120.00	120.00
Exercise price	120.00	120.00	120.00	120.00
Risk Free Interest Rate-KRL1/KRL2/Ethos	7.60%/7.60%	7.60%/7.60%	7.60%/7.60%	7.60%/7.60%
Expected Life (years) -KRL1/KRL2/Ethos	4.56/4.16	4.56/4.16	4.56/4.16	4.56/4.16
Expected Annual Volatility of Shares	40%-60%	40%-60%	40%-60%	40%-60%
Expected dividend yield (in %)	1.58%	1.58%	1.58%	1.58%

<sup>\*</sup>Expected volatility has been based on an evaluation of the historical volatility of the Parent Company's share price, particularly over the historical period commensurate with the expected term.

### 38. Contingent liabilities, commitments and other matters

(to the extent not provided for)

i) Claims against the Group not acknowledged as debts, under dispute

1)	Ciaims against the Group not acknowleaged as debis, under dispute				
		As at	As at	As at	As at
		30 September 2021	31 March 2021	31 March 2020	31 March 2019
	a) Income Tax matters	328.18	310.30	314.05	106.03
	b) Excise Duty matters	47.08	-	-	-
	c) Value Added Tax matters	3,330.03	3,331.35	1.32	1,000.71
	d) Customs duty matters	12.90	12.90	17.85	-
		3,718.19	3,654.55	333.22	1,106.74
ii)	Arrears of fixed cumulative dividend on 12% cumulative compulsory convertible preference shares, 14% cumulative compulsory convertible preference shares including dividend distribution taxes	-	-	-	553.12
iii)	Commitments				
	-Estimated amount of contracts remaining to be executed on capital account and not provided for (net of advances)	50.05	122.45	306.82	188.96
	-amount payable under non- cancellable leases	-	-	-	7,241.80
		50.05	122.45	306.82	7,430.76

iv) In addition, the Group is subject to legal proceedings and claims, which have arisen in the ordinary course of business. The Group's management does not expect that these legal actions, when ultimately concluded and determined, will have a material and adverse effect on the Group's results of operations or financial condition.

v) Pursuant to recent judgement by the Hon'ble Supreme Court dated 28 February 2019, it was held that basic wages, for the purpose of provident fund, to include special allowances which are common for all employees. However, there is uncertainty with respect to the applicability of the judgement and period from which the same applies. Owing to the aforesaid uncertainty and pending clarification from the authorities in this regard, the Group has not recognised any provision for the periods prior to 28 February 2019. Further, management also believes that the impact of the same on the Group will not be material.

#### 39 Leases

#### A. Group as a lessee

The Group has lease contracts for various retail stores to be used for its operations. The Leases generally have lease terms 3 - 9 years. The Group's obligations under its leases are secured by the lessor's title to the leased assets. The Group is restricted from assigning or sub leasing the leased assets.

The Group has certain leases with lease terms of 12 months or less and leases with low value. The Group applies the 'short-term lease' and 'lease of low-value assets' recognition exemptions for these leases.

The carrying amounts of right-of-use assets recognised and the movements during the period/year:

Particulars	As at 30 September 2021		As at 31 March 2020	As at 31 March 2019
	T 020 22	0.240.02	C #00 #0	T 412.62
At the beginning of the year/period	7,928.32	9,340.92	6,790.50	7,412.63
Additions	1,015.89	1,281.41	5,754.40	1,286.71
Reclassified from prepaid expenses (if any)	-	-	-	172.85
Deletions	(135.41)	(326.77)	(575.90)	-
Depreciation expense	(1,135.08)	(2,367.24)	(2,628.08)	(2,081.69)
At the closing of the year/period	7,673.71	7,928.32	9,340.92	6,790.50

The carrying amounts of lease liabilities and the movements during the period/year:

Particulars	As at	As at	As at	As at
	30 September 2021	31 March 2021	31 March 2020	31 March 2019
At the beginning of the year/period	8,802.26	9,854.12	7,198.53	7,412.63
Additions	982.78	1,212.39	5,410.17	1,145.76
Accretion of interest	496.08	1,056.90	1,072.25	846.56
Deletions	(98.82)	(387.50)	(659.77)	-
Payments (Principal and interest)	(701.32)	(1,531.42)	(3,167.07)	(2,206.41)
Rent Concession	(531.15)	(1,402.22)	-	-
At the closing of the year/period	8,949.84	8,802.26	9,854.12	7,198.53
Current lease liabilities	2,118.71	1,913.60	1,890.74	1,903.13
Non-current lease liabilities	6,831.13	6,888.66	7,963.38	5,295.40
Total	8,949.84	8,802.26	9,854.12	7,198.53

The details regarding the maturity analysis of lease liabilities on an undiscounted basis:

Particulars	As at	As at	As at	As at
	31 September 2021	31 March 2021	31 March 2020	31 March 2019
Within one year	2,683.86	2,760.18	2,889.36	2,511.02
After one year but not more than five years	6,692.28	6,629.21	7,363.95	5,700.23
More than five years	2,276.54	2,569.55	3,567.99	860.85
Total	11,652.68	11,958.94	13,821.30	9,072.10

Considering the lease term of the leases, the effective interest rate for lease liabilities is 11.63%.

The Group does not face a significant liquidity risk with regard to its lease liabilities as the current assets are sufficient to meet the obligations related to lease liabilities as and when they fall due.

The following are the amounts recognised in restated consolidated summary statement of profit and loss:

Particulars	Six months period ended	Year ended	Year ended	Year ended
	30 September 2021	31 March 2021	31 March 2020	31 March 2019
Depreciation expense of right-of-use assets	1,135.08	2,367.24	2,628.08	2,081.69
Interest expense on lease liabilities	496.08	1,056.90	1,072.25	846.56
Expense relating to short-term leases (included in other expenses)*	203.35	248.32	276.89	605.17
Total amount recognised in profit or loss	1,834.52	3,672.46	3,977.22	3,533.42

The Group had total cash outflows for leases of Rs. 701.32 lakhs during the six months period ended 30 September 2021 (31 March 2021: Rs. 1,531.42 lakhs; 31 March 2020: Rs. 3,167.07 lakhs; 31 March 2019: Rs 2,206.41 lakhs).

The Group had non-cash additions to right of use assets and lease liabilities of Rs. 982.78 lakhs in 30 September 2021 (31 March 2021: Rs. 1,212.39 lakhs , 31 March 2020: Rs. 5,410.17 lakhs and 31 March 2019: Rs. 1,145.76 lakhs).

<sup>\*</sup> Gross of reimbursement received of Rs. 4.14 lakhs during the half year ended 30 Sep 2021 (31 March 2021: Rs. 53.22 lakhs; 31 March 2020: 171.78 lakhs; 31 March 2019: Rs 214.20 lakhs ).

### Annexure VII- Notes to Restated Consolidated Summary Statements

(All amounts in Rs. lakhs, except for share data and if otherwise stated)

#### 40 Related parties

#### (i) Holding Company

#### (ii) Joint venture

#### (iii) Entities under common control (where transactions have taken place during the period / balances outstanding):

Mahen Distribution Limited

Pylania SA

VBL Innovations Private Limited

Vardhan Properties & Investment Limited

Anacott Trading SA

#### (iv) Details of transactions entered into with the related parties:

#### **Key Managerial Personnels**

Mr.Y.Saboo (Managing Director)

Mr. Pranav Shankar Saboo (CEO)

Mr. Anil Khanna - Independent Director

Mr. N. Subramanian - Independent Director

Mr. Sundeep Kumar - Independent Director

Mrs. Neelima Tripathi - Independent Director

Mr. Dilpreet Singh - Independent Director

Mr. Mohaimin Altaf - Independent Director Mr. Patrik Paul Hoffman - Additional Director (w.e.f. 11 June 2021)

Mr. Manoj Gupta (Executive Director)

Mr. C. Raja Sekhar (CFO upto 16 August 2021)

Mr. Ritesh Kumar Agrawal (CFO w.e.f 17 August 2021)

Mr. Anil Dhiman (CS)

#### KDDL Limited (KDDL)

#### Pasadena Retail Private Limited

 $Dream\ Digital\ Technology\ Private\ Limited\ (DDTPL)$ 

Saboo Ventures LLP Saboo Housing Projects LLP

Saveeka Family Trust

#### Relative of Key Managerial Personnel

Mr. R K Saboo (Father)

Mr. Jai Vardhan Saboo (Brother)

Mrs. Usha Devi Saboo (Mother)

Mrs. Anuradha Saboo (Spouse)

Mrs. Satvika Suri (Daughter)

Mr. Pranav Shankar Saboo (CEO) (Son)

Mrs. Malvika Saboo (Spouse)

Mrs Alka Khanna (Spouse)

Mrs Poonam Prakash (Sister)

Mr. Saahil Khanan (Son)

Mr Apoorv P. Tripathi (Son)

Mrs Nighat Altaf (Mother)

Mrs. Lalit Gupta (Spouse)

Mr. Amol Gupta (Son)

Mrs. Saneh Lata (Mother)

Mr. Deepak Gupta (Brother)

Mrs. Anju Chilumuri (Spouse)

Mrs. Navita Verma (Spouse)

# Annexure VII- Notes to Restated Consolidated Summary Statements (All amounts in Rs. lakhs, except for share data and if otherwise stated)

Particulars	Joint Venture			Enti	ties under comm	on control		Key Managerial Personnel and their relatives			elatives	Holding Company				
For the Period Ended/ Year ended	30 September 2021	31 March 2021	31 March 2020	31 March 2019	30 September 2021	31 March 2021	31 March 2020	31 March 2019	30 September 2021	31 March 2021	31 March 2020	31 March 2019	30 September 2021	31 March 2021	31 March 2020	31 March 2019
Transactions :																
Sale of goods	-	_	-	_	_	_	_	58.07	85.77	45.88	55.65	12.66	_	3.94	4.54	6.70
Interest Income	1.53	6.44	-	_	_	_	_		_	-	_		_	_	_	-
Rent income	-	_	-	_	0.60	0.60	10.15	15.00	_	_	-	_	-	_	-	-
Purchases of stock-in-trade	-	-	-	_	2.10	59.40	268.41	1,593.39	64.25	_	5.00	_	-	_	-	-
Short term employee benefits	-	-	-	_	-	-	-	_	241.34	401.77	238.27	242.94	-	_	-	-
Legal and professional fees	=	-	=	-	-	-	-	-	6.61	0.45	4.29	2.64	-	-	-	-
Advertisement and sales promotion	-	-	-	-	15.00	22.50	-	24.13	-	-	-	-	-	-	5.20	6.00
Recovery of expenses incurred	10.88	26.49	13.65	-	0.60	0.09	8.12	24.97	-	-	-	-	1.04	2.07	0.62	-
Rent expenses	-	-	-	-	1.00	-	-	-	9.55	22.19	21.14	6.93	10.99	20.73	15.83	7.57
Directors sitting fees and commission	-	-	-	-	-	-	-	-	17.38	23.23	14.11	33.27	-	-	-	-
Reimbursement of expenses	-	-	-	-	1.32	-	-	-	-	-	-	-	0.83	1.01	9.98	184.23
Interest Expenses	-	-	-	-	11.75	61.77	53.05	53.95	47.08	75.04	38.79	17.17	-	-	-	-
Financial guarantee expenses	-	-	-	-	-	-	-	-	-	-	-	-	14.91	28.29	0.45	0.75
Sale of Property, Plant and Equipment	-	-	-	-	-	-	-	-	-	-	-	-	-	-	4.76	0.21
Purchase of Property, Plant and	-	-	-	-	-	-	-	4.41	-	-	-	-	0.96	-	0.09	41.90
Equipment																
Investment in subsidiaries / JVs	75.00	-	100.00	-	-	-	-	-	-	-	-	-	-	-	-	-
Share application money received	-	-	-	-	-	-	-	-	-	7.50	-	-	-	-	-	-
Share application money refunded	-	-	-	-	-	-	-	-	-	7.50	-	-	-	-	-	-
Loan taken	-	-	-	-	275.00	-	200.00	-	387.83	371.27	371.00	-	-	-	-	-
Loan repaid	-	-	-	-	-	685.00	82.00	-	184.24	196.54	-	70.00	-	-	-	-
Loan given	-	-	-	-	-	-	-	-	5.50	14.35	-	-	-	-	-	-
Security Premium received	-	-	-	-	-	-	9.23	-	78.37	-	168.82	-	-	-	2,051.15	482.87
Equity shares issued	-	-	-	-	-	-	-	-	7.13	-	14.19	-	-	-	73.84	17.12

# Annexure VII- Notes to Restated Consolidated Summary Statements (All amounts in Rs. lakhs, except for share data and if otherwise stated)

### Related party disclosure (continued)

Details of transactions entered into with the related parties (continued):

	Joint Venture			Entities under common control			Key Managerial Personnel and their relatives			Holding Company						
Balances outstanding:	30 September 2021	31 March 2021	31 March 2020	31 March 2019	30 September 2021	31 March 2021	31 March 2020	31 March 2019	30 September 2021	31 March 2021	31 March 2020	31 March 2019	30 September 2021	31 March 2021	31 March 2020	31 March 2019
Balances outstanding :																
Investments	175.00	100.00	100.00	-	-	-	-	-	-	-	-	-	-	-	-	-
Receivable against sale of goods	-	-	-	-	272.79	268.18	329.02	417.77	-	-	-	-	-	-	4.30	-
Receivable against reimbursement	22.93	18.11	15.35	-	-	-	-	-	-	-	-	-	-	-	-	-
Advances	-	-	-	_	-	-	-	-	47.74	27.28	24.70	-	-	-	-	-
Security deposits paid	-	-	=	-	-	-	-	-	-	-	-	-	6.77	6.77	6.77	6.77
Payable for Employee Benefits	-	-	-	_	_	_	_	-	58.83	63.16	4.82	71.50	-	_	-	-
Payable for Director Fees	-	-	=	-	-	-	-	-	5.00	7.31	1.97	-	-	-	-	-
Payable for services received	-	-	-	_	13.77	54.73	66.03	109.59	_	-	-	_	11.22	3.67	37.85	228.95
Interest accrued but not due	-	-	-	_	_	_	_	-	98.52	97.53	52.75	12.20	-	_	-	-
Guarantees taken by the company	_	_	_	_	_	_	_	_	10,320.00	9,370.00	11,082.72	11,202.54	5,635.00	5,635.00	5,889.24	5,929.18
Lease Liabilities	_	_	_	_	31.28	_	_	_	´ -	14.78	34.21	50.51	26.60	35.83	51.59	24.98
Unsecured loans	_	_	_	_	275.00	_	684.99	567.00	919.66	786.91	612.18	156.66		_		
Deemed capital contribution	_	_	_	_		_	-	-	-	-	-	_	50.51	50.51	50.51	50.51
12% Cumulative compulsory	_	_	_	_	_	_	_	36.00	_	_	_	140.00	_	_	_	25.00
convertible preference shares								, , , , ,								

The following are the details of transaction eliminated during the period ended 30 September 2021, 31 March 2021, 31 March 2020 and 31 March 2019:

Particulars	Su	Subsidiary controlled by the Company							
For the Period Ended/ Year ended	30 September 2021	31 March 2021	31 March 2020	31 March 2019					
Rent income	6.00	9.00	2.41	-					
Advertisement and sales promotion	51.79	473.48	802.81	697.57					
Reimbursement of expenses	60.07	265.95	392.21	460.58					
Sale of Property, Plant and Equipment	-	0.35	0.50	-					

The following are the details of balance eliminated as the period ended 30 September 2021, 31 March 2021, 31 March 2020 and 31 March 2019:

	Su	Subsidiary controlled by the Company							
Balances outstanding :	30 September 2021	31 March 2021	31 March 2020	31 March 2019					
Balances outstanding: Investment in partnership firm Payable for services received	272.91 149.80	335.74 260.27	277.44 290.83	42.94 175.55					

# Annexure VII- Notes to Restated Consolidated Summary Statements

(All amounts in Rs. lakhs, except for share data and if otherwise stated)

#### Notes:

- 1 The Group's principal related parties consist of KDDL Limited, its subsidiaries and key managerial personnel. The Group's material related party transactions and outstanding balances are with related parties with whom the Group routinely enters into transactions in the ordinary course of business.
- 2 Key Managerial Personnel are entitled to post-employment benefits and other long term employee benefits recognised as per Ind AS 19'- 'Employee Benefits' in the financial statements. As these employees benefits are lump sum amounts provided on the basis of actuarial valuation the same is not included above
- 3 Security being provided by Directors and relatives of directors for long term loan taken from India bulls Housing Finance Limited by providing exclusive mortgage and charge on their personal property for this loan. The loan is repaid during the year ended 31 March 2021.
- 4 Security being provided by KDDL Limited (Holding Company) for loans taken from IDBI Bank Limited by providing exclusive mortgage and charge on all the immovable property, plant and equipments of the tool room unit (Eigen) of KDDL Limited (Holding Company) at 408, 4th Main, 11th Cross, Peenya Industrial Area, Bangalore.
- 5 Security being provided by KDDL Limited (Holding Company) for loans taken from The Jammu & Kashmir Bank Limited by providing exclusive first charge on assets of Ornapac unit at Chandigarh of KDDL Limited (Holding Company). This is further secured by first and exclusive charge over land and building & specific machinery and office equipment of the Parwanoo unit of KDDL Limited.
- 6 Security being provided by Manging Director of the Company for loan taken from Bank of Maharashtra by pledging 3,60,000 shares of KDDL Limited held by him.
- 7 All transactions with related parties are made on terms equivalent to those that prevail in arm's length transactions and within the ordinary course of business.

#### 41. Additional information-Reconciling Gross Sales (including billing under consignment arrangement and Sales tax / Goods and services tax) with net sales:

	As at	As at	As at	As at
	30 September 2021	31 March 2021	31 March 2020	31 March 2019
Sales (gross including Sales tax / Goods and services tax)	26,081.33	45,327.53	53,190.39	51,531.13
Less: Sales tax / GST	(3,749.93)	(6,670.46)	(7,405.48)	(7,239.87)
Net sales	22,331.40	38,657.07	45,784.91	44,291.26

The Group's sales model comprises of outright sales of purchased goods to customers.

### 42 Segment information

#### Operating segments

Basis for segmentation

An operating segment is a component of the Group that engages in business activities from which it may earn revenues and incur expenses, including revenues and expenses that relate to transactions with any of the Group's other components, and for which discrete financial information is available. All operating segments' operating results are reviewed regularly by the Group's Chairman and Managing Director to make decisions about resources to be allocated to the segments and assess their performance.

The Group has two reportable segments, as described below, which are the Group's strategic business units. These business units offer different products and services, and are managed separately because they require different technology and marketing strategies. For each of the business units, the Group's Chairman and Managing Director reviews internal management reports at least on quarterly basis.

The Group does not have operating segments that are to be aggregated.

The following summary describes the operations in each of the Group's reportable segments:

 Reportable segments
 Operations

 Watch and accessories
 Trading of watches and accessories

 Marketing and other support services
 IT based business solutions

Information about reportable segments

Information regarding the results of each reportable segment is included below. Performance is measured based on segment profit (before tax), as included in the internal management reports that are reviewed by the Group's Chairman and Managing Director. Segment profit is used to measure performance as management believes that such information is the most relevant in evaluating the results of certain segments relative to other entities that operate within these industries. Inter-segment pricing is determined on an arm's length basis.

		Six months period ended	Year Ended	Year Ended	Year Ended
		30 September	31 March	31 March	31 March
S.No.	Particulars	2021	2021	2020	2019
1	Segment revenue				
	a) Watch and Watch Accessories	22,331.40	38,657.07	45,784.91	44,178.59
	b) Marketing Support and other Services	51.79	473.48	802.81	871.88
	Total	22,383.19	39,130.55	46,587.72	45,050.47
	Less: Inter segment revenue	(51.79)	(473.48)	(802.81)	(697.57)
	Revenue from operations	22,331.40	38,657.07	45,784.91	44,352.90
2	Segment results profit/(loss) before tax and interest from each segment				
	a) Watch and Watch Accessories	1,248.18	2,307.73	1,750.32	2,820.19
	b) Marketing Support and other Services	(95.01)	89.87	297.21	342.71
	Total	1,153.18	2,397.60	2,047.53	3,162.90
	Add: Interest Income	106.71	110.34	113.93	96.84
	Less: Finance costs	(760.34)	(1,698.21)	(1,962.89)	(1,611.95)
	Profit before tax	499.55	809.73	198.57	1,647.79
3	Segment Assets				
	a) Watch and Watch Accessories	38,528.91	36,345.95	40,981.27	35,632.83
	b) Marketing Support and other Services	127.85	134.44	42.90	189.99
	c) Unallocated assets*	2,968.12	2,723.99	1,171.48	1,069.74
	Total Segement assets	41,624.88	39,204.38	42,195.65	36,892.56
4	Segment liabilities				
	a) Watch and Watch Accessories	10,397.79	9,296.11	9,495.13	8,431.00
	b) Marketing Support and other Services	54.99	46.85	38.47	74.36
	c) Unallocated liabilities**	15,121.65	14,300.06	17,675.27	15,346.77
	Total Segement liabilities	25,574.43	23,643.02	27,208.87	23,852.13
5	Capital expenditure				
	a) Watch and Watch Accessories	297.32	1.016.53	1,381.96	1,299,26
	b) Marketing Support and other Services	7.35	0.35	0.98	_
		304.67	1,016.88	1,382.94	1,299.26
	Depreciation and amortisation		,	,	,
	a) Watch and Watch Accessories	1,438.64	3,131.31	3,272.68	2,559.03
	b) Marketing Support and other Services	2.03	4.60	6.22	7.18
	/ - 11	1,440.67	3,135.91	3,278.90	2,566.21
	Provision for doubtful debts	,	., , , , , , ,	-, -, -, -,	,
	a) Watch and Watch Accessories	(33.20)	(2.90)	105.38	_
	b) Marketing Support and other Services	-	-	-	-
	,	(33.20)	(2.90)	105.38	-
			( /		

<sup>\*</sup>Unallocated assets mainly includes deferred tax assets, non-current tax assets, investment in joint venture, other balance balance in the form of fixed deposit and interest thereon etc.

<sup>\*\*</sup>Unallocated liabilities mainly includes borrowings, lease liabilities, current tax liabilities and interest accrued on borrowings etc.

# **Annexure VII- Notes to Restated Consolidated Summary Statements**

(All amounts in Rs. lakhs, except for share data and if otherwise stated)

# 43 Corporate Social Responsibility

In light of Section 135 of the Companies Act, 2013, the Company has incurred expenses on Corporate Social Responsibility (CSR) aggregating to Rs. 9.50 lakhs (March 31, 2021: Rs 16.61 lakhs; March 31, 2020: Rs. 10.03 lakhs; 31 March 2019: Nil) for CSR activities carried out during the six months period ended 30 September 2021.

S.No.	Particulars	As at 30 September 2021	As at 31 March 2021	As at 31 March 2020	As at 31 March 2019
i	Amount required to be spent by the company during the period / year	9.50	16.61	9.85	-
ii	Amount of expenditure incurred	2.50	16.61	10.03	-
iii	Shortfall at the end of the period / year	7.00	-	-	-
iv	Total of previous years shortfall	-	-	-	ı
v	Reason for shortfall	-	-	-	1
vi	Nature of CSR activities	for a specific project for forestation of a waste area in Ghaziabad.	SVP Philanthropy Foundation, New Delhi - Purchase and distribution of PPE kits Namma Chethana Initiative, through Bombay International Airport Limited's cafeteria partner - M/s SATIS Dining, Bengaluru - Contribution for serving food packages for COVID suffering people Isha Foundation for their "Cauvery Calling" project, Coimbatore - Tree Plantation Bharatiyam, New Delhi - Support for a specific project for forestation of a waste area in Ghaziabad I am Gurgaon, Guragon (Haryana) - Champion projects for tree plantation and revival of the	Initial contribution of Rs. 10.03 lakhs to Khushii (an NGO registered at New Delhi) for sponsoring 59 (fifty nine) proposed children for their education, mid-day meal, counselling and medical support, stationary and uniform and internal recovery cost.	None
vii	Details of related party transactions, e.g. contribution to a trust controlled by the company in relation to CSR expenditure as per relevant Accounting Standard	Not applicable	environment Not applicable	Not applicable	Not applicable
viii	Where a provision is made with respect to a liability incurred by entering into a contractual obligation, the movements in the provision during the year shown be shown separately	Not applicable	Not applicable	Not applicable	Not applicable

#### 44 COVID-19 Impact

The Group's operations and revenue were impacted on account of disruption in economic activity due to Covid-19. The Group has made detailed assessment of its liquidity position and the recoverability of carrying value of its assets comprising property, plant and equipment, intangible assets, right of use assets, investments, inventory and trade receivables. Based on current indicators of future economic conditions, the Group expects to recover the carrying amount of these assets. The impact of the pandemic in the subsequent period is highly dependent on the situations as they evolve and hence may be different from that estimated as at the date of approval of these consolidated financial statements.

- 45 During the financial year 2019-20, the Parent Company had elected to exercise the option permitted under Section 115BAA of the Income Tax Act, 1961 as introduced by the Taxation Laws (Amendment) Ordinance, 2019. Accordingly, the Parent Company had recognised provision for taxation and re-measured its deferred tax assets basis the rate prescribed in the said Section. The impact of such change was recognized in statement of profit and loss of the financial year 2019-20.
- 46 Regarding service tax matter, the Parent Company had opted Sabka Vishwas (Legacy Dispute Resolution) Scheme during the financial year 2019-20. As per the scheme, keeping in view of the amount involved, 50% of the disputed amount was required to be deposited to avail immunity from interest & penalty. The Parent Company had written off the amount of payment made under the scheme of Rs 170 lakhs during the financial year 2019-20. In addition to this, Parent Company had provided Rs. 48.56 lakhs during the financial year 2019-20. Accordingly, profits in the financial year 2019-20 was reduced by Rs. 218.56 lakhs. The Parent Company, based on the opinion sought from a legal counsel, had filed a writ petition for the opening of TRAN-1 in the Punjab and Haryana High Court for the transition remaining credit and the next date of hearing is yet to be received.

#### 47 Interest in Joint Venture

The Group has a 50% interest in Pasadena Retail Private Limited, a joint venture. The Group's interest in Pasadena Retail Private Limited is accounted for using the equity method in the consolidated financial statements. Summarised financial information of the joint venture, based on its Ind AS financial statements, and reconciliation with the carrying amount of the investment in consolidated financial statements are set out below:

	As at	As at	As at	As at
	30 September 2021	31 March 2021	31 March 2020	31 March 2019
Non-Current Assets	143.02	160.60	199.11	-
Current Assets	357.20	286.90	281.53	
Non-Current Liabilities	(68.98)	(85.72)	(114.67)	
Current Liabilities	(283.17)	(281.71)	(299.40)	-
Equity	148.07	80.07	66.57	
Proportion of the Group's ownership				
Share in Equity	148.07	80.07	66.57	-
Add: Goodwill	_	-	_	-
Carrying value of the investment	148.07	80.07	66.57	-
	Six months period ended	Year ended	Year ended	Year ended
	30 September 2021	31 March 2021	31 March 2020	31 March 2019
Revenue from operations	299.84	644.68	291.68	-
Other income	23.81	42.88	1.54	-
	323.65	687.56	293.22	-
Purchase of stock-in-trade	254.39	455.52	699.51	-
Changes in inventory of stock-in-trade	(26.41)	30.03	(469.94)	-
Finance costs	24.70	53.44	35.71	-
Depreciation and amortization expense	43.93	87.21	47.37	-
Other expenses	45.76	41.29	47.42	
	342.37	667.50	360.07	-
Profit/Loss before income tax	(18.72)	20.06	(66.85)	-
Tax expense	(4.71)	(6.94)	-	-
Profit/(loss) for the period / year	(14.01)	27.00	(66.85)	-
Group's share of loss for the year (Share 50%)	(7.00)	13.50	(33.43)	

#### 48 Other Statutory Information

- 1) The Group do not have any Benami property, where any proceeding has been initiated or pending against the Group for holding any Benami property.
- 2) The Group do not have any transactions with companies struck off.
- 3) The Group do not have any charges or satisfaction which is yet to be registered with ROC beyond the statutory period.
- 4) The Group have not traded or invested in Crypto currency or Virtual Currency during the financial year.
- 5) The Group have not advanced or loaned or invested funds to any other person(s) or entity(ies), including foreign entities (Intermediaries) with the understanding that the Intermediary shall:
- a) directly or indirectly lend or invest in other persons or entities identified in any manner whatsoever by or on behalf of the Group (Ultimate Beneficiaries); or
- b) provide any guarantee, security or the like to or on behalf of the Ultimate Beneficiaries;
- 6) The Group have not received any fund from any person(s) or entity(ies), including foreign entities (Funding Party) with the understanding (whether recorded in writing or otherwise) that the Group shall:
- a) directly or indirectly lend or invest in other persons or entities identified in any manner whatsoever by or on behalf of the Funding Party (Ultimate Beneficiaries) or;
- b) provide any guarantee, security or the like on behalf of the Ultimate Beneficiaries,
- 7) The Group have not any such transaction which is not recorded in the books of accounts that has been surrendered or disclosed as income during the year in the tax assessments under the Income Tax Act, 1961 (such as, search or survey or any other relevant provisions of the Income Tax Act, 1961

49 The Company is in the process of purchasing its brand-name "Ethos" and "Summit" from its parent company i.e. KDDL Limited. The Company has entered into an agreement dated January 1, 2022 with KDDL Limited for transfer of brand names, trademarks, trade names, logos and all related rights for an amount of Rs. 3,900 lakhs. Out of Rs. 3,900 lakhs, 1/3rd amount need to be paid by the Company by March 31, 2021, 1/3rd of the payment will be made by the Company when trademark "Ethos" is transferred and remaining amount is to be paid when trade mark "Summit" is transferred and registered in the name of the Company.

50 Additional Information, As required under Schedule III to the Companies Act, 2013, of Entities Consolidated as Subsidiaries or Joint Venture

Name of the Entity in the Group		e. total assets		are in		in other		e in total
	minus tota	ıl liabilities	profit	t or loss	comprehe	nsive income		rehensive
							in	come
Parent company								
Ethos Limited								
As at September 30, 2021	99%	15,902.38	102%	382.27	94%	(2.47)	66%	379.80
As at March 31, 2021	99%	15,481.31	98%	566.48	136%	(5.38)	98%	561.10
As at March 31, 2020	100%	15,020.20	-88%	117.13	100%	(2.13)	-85%	115.00
As at March 31, 2019	98%	12,823.33	78%	771.53	100%	(19.36)	78%	752.17
Subsidiaries								
Cognition Digital LLP								
As at September 30, 2021	2%	272.91	-17%	(62.71)	6%	(0.15)	-11%	(62.86)
As at March 31, 2021	2%	335.72	10%	56.85	-36%	1.43	10%	58.28
As at March 31, 2020	2%	277.45	-143%	190.41	0%	-	-140%	190.41
As at March 31, 2019	2%	260.04	22%	217.33	0%	-	22%	217.33
Joint Venture (Investments as per the equity method)*								
Pasadena Retail Private Limited								
As at September 30, 2021	1%	148.07	-2%	(7.00)	0%	-	-2%	(7.00)
As at March 31, 2021	1%	80.07	2%	13.50	-	-	2%	13.50
As at March 31, 2020	0%	66.57	14%	(33.43)	-	-	25%	(33.43)
As at March 31, 2019	0%	-	0%	-	-	-	0%	-
Eliminations/adjustments								
As at September 30, 2021	-2%	(272.91)	17%	62.86	0%	-	17%	62.86
As at March 31, 2021	-2%	(335.74)	-10%	(58.30)	0%	-	-10%	(58.30)
As at March 31, 2020	-3%	(377.44)	305%	(407.51)	0%	-	301%	(407.51)
As at March 31, 2019	0%	(42.94)	0%	0.02	0%	-	0%	0.02
As at September 30, 2021	100%	16,050.45	100%	375.41	100%	(2.62)	65%	372.79
Total As at March 31, 2021	100%	15,561.36	100%	578.53	100%	(3.95)	100%	574.58
Total As at March 31, 2020	100%	14,986.78	100%	(133.40)	100%	(2.13)	100%	(135.53)
Total As at March 31, 2019	100%	13,040.43	100%	988.88	100%	(19.36)	100%	969.52

<sup>\*</sup> Amounts given here in respect of joint venture is the share of the Group in the net assets of the joint venture.

51 Details of subsidiary and joint venture with ownership % and place of business :

# Subsidiary

Name of the entity	Cognition Digital LLP
Principal Place of Business	India
Proportion of Ownership as at September 30, 2021	99.99%
Proportion of Ownership as at March 31, 2021	99.99%
Proportion of Ownership as at March 31, 2020	99.99%
Proportion of Ownership as at March 31, 2019	99.99%
Method used to account for the investment	At cost

## Joint venture

Name of the entity
Principal Place of Business
India
Proportion of Ownership as at September 30, 2021
Proportion of Ownership as at March 31, 2021
Proportion of Ownership as at March 31, 2020
Proportion of Ownership as at March 31, 2020
Proportion of Ownership as at March 31, 2019
Proportion of Ownership as at March 31, 2019

Method used to account for the investment

Pasadena Retail Private Limited
150.00%
Proportion of Ownership as at March 31, 2021

At cost

# Annexure VII- Notes to Restated Consolidated Summary Statements

(All amounts in Rs. lakhs, except for share data and if otherwise stated)

- The Code on Social Security, 2020 ('Code') relating to employee benefits during employment and post-employment benefits received Presidential assent in September 2020. The Code has been published in the Gazette of India. However, the date on which the Code will come into effect has not been notified. The Group will assess the impact of the Code when it comes into effect and will record any related impact in the period when the Code becomes effective.
- During the financial year 20-21, the Parent Company had reported a cyber fraud wherein the e-mail account of one of the Vendor of the Parent Company was hacked and based on the communication received from the hacked account, the Parent Company transferred an amount of CHF 56.833.45 i.e. Rs. 45.67 lakhs on October 01, 2020 to the fraudulent account personated to be the Vendor's bank account in Switzerland, held with UBS Switzerland AG Bank. Cyber criminals using the authentic e-mail addresses and back-up mails informed the Parent Company to send current money to an alternate bank account of ORIS SA a partner brands on September 28, 2020 to whom remittances are being made for the purchase of imported watches on a regular basis. Not suspecting anything wrong, the Parent Company had made payment of CHF 56,833.45 to such fraudulent account. Later on the Parent Company realized that it was a cyber crime and that the remittance was made to a fraudulent account. The Parent Company contacted ORIS SA to check the remittance made, however brand officials confirmed that there is no such amount credited in their bank accounts.

The Parent Company has filed a FIR cybercrime complaint (Ack. No. 20810200055209) on October 14, 2020 and also pursued with the banking channels to recover the amount involved. Though the Parent Company put in its best efforts to recover the amount but could not recover the same; however, the management is under discussion with the Vendor to bear 50% of the total loss of Rs. 45.67 lakhs, and for the balance amount of Rs. 22.85 lakhs the management has made provision.

- During the year ended 31 March 2020, the store heads of two stores operated by the Parent Company have embezzled inventory of Rs. 60.79 lakhs by fictitiously billing watches under credit sale, reporting watches under layaway and pilfering physical inventory. The Parent Company has discovered the fraud when it has decided to close down one of the store and at the time of shifting the physical stock from the store due for closure to another store the stock as per books did not tally with the physical stock available for transfer. The Parent Company has lodged police complaint and initiated legal action to recover the loss, pending which, the Parent Company has written off an amount of Rs. 33.25 lakhs, net of insurance claim recoverable of Rs. 27.54 lakhs under fidelity insurance cover. Further, the Parent Company has recovered Rs. 11.35 lakhs and withheld an amount of Rs. 3.37 lakhs payable to these employees as on date.
- The Board of Directors, at its meeting held on November 01, 2021, accorded its in-principle consent to offer, issue and allot upto 458,000 equity shares of face value Rs.10 each, to the existing shareholders of the Company as on the record date i.e. October 31, 2021, at a premium of Rs. 540 per share, on Rights Issue basis, aggregating to upto an amount not exceeding Rs. 2550.00 lakhs for raising funds for the Company in the ratio of 1 rights equity share of Rs. 10 each for every 40 equity shares of Rs. 10 each held by the eligible equity shareholder of the Company as on the record date with the right to renounce.

Based on above, the Board of Directors, at its meeting held on December 01, 2021, approved the allotment of 457,938 equity shares of Rs. 10 each at a premium of Rs. 540 per share for an amount totalling to Rs. 2518.66 lakhs after taking into consideration the share subscriptions and renunciations received from the existing shareholders of the Company upto November 24, 2021 (the date of close of offer), in pursuance to 'Ethos - Rights Issue 2021'.

As per our report of even date

For and on behalf of the Board of Directors of Ethos Limited

For S.R. Batliboi & Co. LLP

Chartered Accountants

ICAI firm registration no.: 301003E/E300005

Anil Khanna Y.Saboo Managing Director Director DIN 00012158 DIN 00012232

Anil Gupta Partner

Place: New Delhi

Date: 19 January 2022

Membership No. 87921

Ritesh Agrawal Chief Financial Officer Pranav Shankar Saboo Chief Executive Officer

**Anil Dhiman** Company Secretary

Place: Chandigarh Date: 19 January 2022

### OTHER FINANCIAL INFORMATION

The accounting ratios required under Paragraph 11 of Part A of Schedule VI of the SEBI ICDR Regulations are given below:

(In ₹)

Particulars	Six months period ended September 30, 2021	Fiscal 2021	Fiscal 2020	Fiscal 2019
Restated earnings/(loss) per Equity Share $(in \ \cline{\xi})$ – Basic <sup>1</sup>	2.06*	3.18	(0.75)	5.22
Restated earnings/(loss) per Equity Share (in ₹) – Diluted <sup>2</sup>	2.06*	3.15	(0.75)	5.22
Return on net worth $(\%)^3$	2.34%	3.72%	(0.89)%	7.58%
Net asset value per Equity Share (in ₹) <sup>4</sup>	87.61	85.43	82.28	77.14
EBITDA <sup>5</sup>	2,700.56	5,643.85	5,440.36	5,825.95

<sup>\*</sup>Not Annualised

The ratios have been computed as under:

- 1. Basic Earnings per share: Net profit as restated, attributable to equity shareholders divided by weighted average number of equity shares
- 2. Diluted Earnings per share: Net profit as restated, attributable to equity shareholders divided by weighted average number of dilutive equity
- 3. Return on net worth (%): Net profit after tax, as restated divided by net worth at the end of the period
- 4. Net Asset Value (NAV) per equity share (INR): Net Worth as restated at the end of the period divided by number of equity shares outstanding at the end of the period

Net Worth = Net worth is the aggregate value of the paid-up share capital and all reserves created out of the profits, securities premium account, Deemed capital contribution, compulsory convertible cumulative preference shares, share application money pending allotment, shares options outstanding and debit or credit balance of profit and loss account, after deducting the aggregate value of the accumulated losses, deferred expenditure and miscellaneous expenditure not written off, as per the Restated Consolidated Summary Statements, but does not include reserves created out of revaluation of assets, foreign currency translation reserve, capital reserve, write-back of depreciation and amalgamation. Return to be considered as profit or loss attributable to 'owners of the parent' and net worth should be considered as attributable to 'owners of the parent'

5. *EBITDA* = *Earnings before interest, taxes, depreciation and amortization.* 

The audited standalone financial statements of our Company and our Subsidiary for the Fiscals 2019, 2020 and 2021, respectively and six months period ended September 30, 2021 ("Audited Financial Statements") are available at https://www.ethoswatches.com/investors-information?dfsdf. Our Company is providing a link to this website solely to comply with the requirements specified in the SEBI ICDR Regulations. The audited financial statements and reports thereon do not constitute, (i) a part of this Draft Red Herring Prospectus; or (ii) a prospectus, a statement in lieu of a prospectus, an offering circular, an offering memorandum, an advertisement, an offer or a solicitation of any offer or an Offer Document to purchase or sell any securities under the Companies Act, 2013, the SEBI ICDR Regulations, or any other applicable law in India or elsewhere in the world. The Audited Financial Statements and reports thereon should not be considered as part of information that any investor should consider to subscribe for or purchase any securities of our Company, or any entity in which it or its shareholders have significant influence (collectively, the "Investors Group") and should not be relied upon or used as a basis for any investment decision. None of the Investors Group or any of its advisors, nor any BRLMs or the Selling Shareholders, nor any of their respective employees, directors, affiliates, agents or representatives accept any liability whatsoever for any loss, direct or indirect, arising from any information presented or contained in the Audited Financial Statements, or the opinions expressed therein.

# **Non-GAAP Measures**

Certain non-GAAP measures like net worth, return of net worth, net tangible assets, monetary assets, monetary assets

as a % of net tangible assets, monetary assets, as a percentage of net tangible assets, net asset value per equity share, earnings before interest, taxes, depreciation and amortization (EBITDA) etc. presented in this Draft Red Herring Prospectus are a supplemental measure of our performance and liquidity that are not required by, or presented in accordance with, Ind AS or Indian GAAP. Further, these Non-GAAP Measures are not a measurement of our financial performance or liquidity under Ind AS, Indian GAAP, or IFRS and should not be considered in isolation or construed as an alternative to cash flows, profit/ (loss) for the year/ period or any other measure of financial performance or as an indicator of our operating performance, liquidity, profitability or cash flows generated by operating, investing or financing activities derived in accordance with Ind AS or Indian GAAP. In addition, these Non-GAAP Measures are not a standardised term, hence a direct comparison of similarly titled Non-GAAP Measures between companies may not be possible. Other companies may calculate the Non-GAAP Measures differently from us, limiting its usefulness as a comparative measure. Although the Non-GAAP Measures are not a measure of performance calculated in accordance with applicable accounting standards, our Company's management believes that it is useful to an investor in evaluating us because it is a widely used measure to evaluate a company's operating performance. We have in this Draft Red Herring Prospectus included certain non-GAAP financial measures and certain other industry measures related to our operations and financial performance that may vary from any standard methodology that is applicable across the fintech industry. We rely on certain assumptions and estimates to calculate such measures, therefore such measures may not be comparable with financial, operational or industry related statistical information of similar nomenclature computed and presented by other similar companies.

# Reconciliation of net worth

(₹ in lakhs)

Particulars	For six months period		Year end	ded March 31,
	ended September 30,	Fiscal 2021	Fiscal 2020	Fiscal 2019
	2021			
Equity share capital (I)	1,831.76	1,821.28	1,821.28	1,690.17
Other equity (II)	14,218.69	13,740.08	13,165.50	11,350.26
Capital reserve (III)	1.67	1.67	1.67	1.67
Net worth (IV)= (I)+(II)-(III)	16,048.78	15,559.69	14,985.11	13,038.76

# Reconciliation of return on net worth

(₹ in lakhs)

Particulars	For six months period		Year en	ear ended March 31,	
	ended at September 30, 2021	Fiscal 2021	Fiscal 2020	Fiscal 2019	
Equity share capital (I)	1,831.76	1,821.28	1,821.28	1,690.17	
Other equity (II)	14,218.69	13,740.08	13,165.50	11,350.26	
Capital reserve (III)	1.67	1.67	1.67	1.67	
Net Worth (IV)=(I)+(II)-(III)	16,048.78	15,559.69	14,985.11	13,038.76	
Restated profit/loss for the period/year (V)	375.41	578.53	(133.40)	988.88	
Return on net worth (VI) = (V)/ (IV)	2.34%	3.72%	(0.89)%	7.58%	

# Reconciliation of Net Asset Value (per Equity Share)

(₹ in lakhs)

Particulars	For six months period	Year ended Ma		
	ended at September 30,	Fiscal 2021	Fiscal 2020	Fiscal 2019
	2021			
Equity share capital (I)	1,831.76	1,821.28	1,821.28	1,690.17
Other equity (II)	14,218.69	13,740.08	13,165.50	11,350.26
C '(1 (III)	1.67	1.67	1.67	1.67
Capital reserve (III)	1.67	1.67	1.67	1.67
Net Worth $(IV) = (I) + (II) - (III)$	16,048.78	15,559.69	14,985.11	13,038.76
Number of Equity Shares(V)	1,83,17,562	1,82,12,812	1,82,12,812	1,69,01,713
• •				
Net asset value per Equity	87.61	85.43	82.28	77.14
Share $(VI) = (IV)/(V)$				

# Reconciliation of Restated profit/(loss) for the period / year to earnings before interest, tax, depreciation and amortisations

(₹ in lakhs)

Computation of EBITDA	For the six months period ended September 30, 2021	For the year ended March 31, 2021	For the year ended March 31, 2020	For the year ended March 31, 2019
Restated profit/(loss) for the period / year (I)	375.41	578.53	(133.40)	988.88
Total tax expense (II)	124.14	231.20	331.97	658.91
Restated profit before tax (III)=(I)+(II)	499.55	809.73	198.57	1,647.79
Finance cost (IV)	760.34	1,698.21	1,962.89	1,611.95
Depreciation and amortization (V)	1,440.67	3,135.91	3,278.90	2,566.21
Earnings before interest, tax, depreciation and amortisations (EBITDA)(VI)=(III)+(IV)+(V)	2,700.56	5,643.85	5,440.36	5,825.95

# **Related Part Transactions**

For the details of related party transactions, as per the requirements under applicable Accounting Standards i.e. Ind AS 24 'Related Party Transactions' read with SEBI ICDR Regulations, for the six months period ended September 30, 2021 and Financial Year ended March 31, 2021, 2020 and 2019, and as reported in Restated Consolidated Summary Statements, see 'Financial Statements' on page 259.

# CAPITALISATION STATEMENT

The following table sets forth our Company's capitalization as at September 30, 2021, as derived from our Restated Consolidated Summary Statements. This table should be read in conjunction with the sections titled "Management's Discussion and Analysis of Financial Condition and Results of Operations", "Financial Statements" and "Risk Factors" beginning on pages 355, 259 and 32, respectively.

(₹ In lakhs)

	Pre-Issue as at September 30, 2021	As adjusted for the Offer#)
Total equity		
Equity share capital*	1,831.76	[•]
Other equity*	14,218.69	[•]
Total Equity (A)	16,050.45	[•]
Total borrowings		
Current borrowings*	3,479.91	[•]
Non-current borrowings* (B)	2,365.19	[•]
Total Borrowings (C)	5,845.10	[•]
Total (A+C)	21,895.55	[•]
Non-current borrowings /Total Equity (B/A)	0.15	[•]
Total borrowings/ Total Equity (C/A)	0.36	[•]

<sup>\*</sup> These terms shall carry the meaning as per Schedule III of the Companies Act 2013 (as amended). #To be populated upon finalization of the Offer Price.

Notes: 1) The above has been computed on the basis on amounts derived from the restated IndAS statement of assets and liabilities of the Company as on September 30, 2021.

- 2) The Company is proposing to have public issue of shares comprising of Offer for Sale by the Selling Shareholders and issue of new Equity Shares.
- 3) The corresponding post-Offer capitalisation data for each of the above amounts given in the table is not determinable at this stage pending the completion of Book Building Process and hence, the same have not been provided in the above statement.
- 4) The Company has also issued Equity Shares on rights basis on December 1, 2021. For details of the same, please see "Capital Structure" on page 81.

# FINANCIAL INDEBTEDNESS

Our Company avail credit facilities in their ordinary course of business for purposes such as meeting their working capital requirements, business requirements and other general corporate purposes.

As of the date of this Draft Red Herring Prospectus, we have applied for, and obtained, consents from the requisite lenders of our Company to permit the Offer.

Pursuant to the provisions of the Companies Act, 2013 and the rules framed thereunder, our Board is authorised to borrow such monies which together with the money already borrowed does not exceed the paid-up share capital and free reserves of our Company. Pursuant to our Articles of Association and the special resolution passed by our shareholders on August 6, 2014, our Board has been authorised to borrow sums of money does not exceed the amount of ₹ 5,000.00 lakhs over and above the aggregate of the paid-up share capital, free reserves and securities premium of our Company.

The following table sets forth the details of the aggregate outstanding borrowings of our Company as of January 13, 2022

(in ₹ lakhs)

Category of Borrowing	Sanctioned Amount (to the extent applicable)	Amount outstanding as on January 13, 2022*
Working Capital Loan		
Secured		
Fund based	5,100.00	2,177.56
Non-fund based	535.00	362.56
Unsecured	-	-
Term Loans		
Secured	895.00	895.00
Unsecured	-	-
Vehicle Loan	335.12	205.73
Total	6,865.12	3,640.85
Unsecured )		
Inter Corporate Deposits	605.00	525.00
Public Deposit**	5,440.00	2,451.41
Total borrowings	12,910.12	6,617.26

<sup>\*</sup>As certified by BKS & Co. Chartered Accountants, by way of their certificate dated January 21, 2022.

For further details, see "Risk Factors – Our Company has secured loans which are repayable on demand and have other restrictive conditions. Any demand from lenders for repayment of such secured loans or any breach in any restrictive conditions may adversely affect our cash flows." on page 48.

# Key terms of our secured borrowings are disclosed below:

The details provided below are indicative and there may be additional terms, conditions and requirements under the various borrowing arrangements entered by our Company.

- **Tenor**: The tenor of the working capital facilities availed by us is maximum up to 60 months.
- Interest/Commission: The interest rates for the facilities availed by our Company vary and are typically linked to: (a) the marginal cost of fund based lending rates ("MCLR") of a specific lender and spread per annum or rates, subject to a minimum interest rate; (b) the base rate of a specified lender and spread per annum, which varies among different loans for different lenders; and (c) the base repo rate fixed by the RBI and spread per annum, which varies among different loans for different lenders.

The commission or interest for the working capital facilities availed by our Company is typically based on the applicable rate of commission at the time of issuance of such facility or the underlying rate of the fixed deposit against which the loan has been sanctioned.

<sup>\*\*</sup> Deposits from shareholders of Ethos Limited.

- Security: In terms of our borrowings where security needs to be created, we are typically required to:
  - (a) create charge by way of hypothecation on entire current assets, both present and future;
  - (b) create charge by way of hypothecation over all moveable fixed assets, both present and future;
  - (c) create charge by way of lien on the fixed deposits of our Company; and
- **Penal Interest:** The terms of certain facilities availed by our Company prescribe penalties for non-payment of interest or repayment instalment, failure to create security within agreed timelines or any other breach of terms and conditions, which are as laid down in such facility documents or as may be stipulated by the concerned lender, as the case may be. The default interest payable on such facilities availed typically is additional 2% per annum on the outstanding loan.
- **Prepayment:** The terms of certain facilities availed by our Company typically have prepayment provisions which allow for pre-payment of the outstanding loan amount, subject to such prepayment penalties and such other conditions as laid down in the facility agreements, on giving notice and/or obtaining prior written approval from the concerned lender, as the case may be.
- Repayment: The working capital facilities availed by us are either repayable on demand or on their respective
  due dates within the maximum tenor.
- Restrictive covenants: Our loan documentation entail various restrictive covenants and conditions restricting
  certain corporate actions, and we are required to take lender's prior written consent and/or intimate the
  respective lender before carrying out such actions, including for:
  - entering into any scheme of merger, amalgamation, compromise or reconstruction, dissolution or
    permitting any change in capital structure, ownership, management or control of the borrower,
    including whereby the effective beneficial ownership, management or control of the borrower shall
    change;
  - (b) effect any change in the capital structure of the borrower;
  - (c) withdrawing profits or declaring dividend for any year, if any payment default has occurred;
  - (d) entering into any borrowing arrangement (secured or unsecured basis) with any other bank/financial institution;
  - (e) undertaking any new business, operations or projects or substantial expansion of any current business, operations or projects;
  - (f) permitting any transfer of the controlling interest or making any drastic change in the management set up;
  - (g) investing by way of share capital or lending or advancing funds to or placing deposits with any other concerns except in normal course of our business.
- Events of default: In terms of the borrowing arrangements for the facilities availed by us, the occurrence of any of the following, among others, constitute an event of default:
  - (a) suspension or cessation or threat of suspension or cessation to carry on business or fails to conduct our business to the satisfaction of the lender or change in the general nature or scope of the business, operations, management or ownership, which could have a material adverse effect;

- (b) failure or breach on borrower's part to perform any obligations or terms or conditions applicable under the loan documentation or any other agreement with any other bank, financial institution, creditor or any other person including non-payment in full of any part of the outstanding balance when due or demanded by the bank;
- (c) failure to pay/repay any monies in respect of the facilities on the due dates, whether at stated maturity, by acceleration or otherwise;
- in case of any attachment or distress or restraint being levied against our assets or any order being passed for recovery of dues and such order is not vacated or discharged;
- (e) failure to create and/or perfect security within such period as contemplated under the respective facility agreements;
- (f) any deterioration or impairment of the assets underlying the security or any part of such security which causes the security to become unsatisfactory as to character, including depreciation in the margin, value or market price of the assets;
- (g) if on business is being carried on at loss, as certified by accountant appointed by the lender;
- (h) if a receiver is appointed in respect of whole or any part of the property/assets;
- (i) utilization of a loan for purposes other than the sanctioned purpose;
- (j) creates any charge, mortgage, pledge, hypothecation, lien or other encumbrance over the secured properties, without prior written consent of the lenders;
- (k) breach of any statement, representation, warranty, covenant or confirmation; and
- (1) any other event or material change which may have a material adverse effect on the lenders.
- Consequences of occurrence of events of default: In terms of our borrowing arrangement for the facilities availed by us, upon the occurrence of events of default, our lenders may:
  - (a) declare the facilities, together with accrued interest and other monies, to be immediately due and payable and upon such declaration, the same shall become immediately payable;
  - (b) declare that all undisbursed portion of the sanctioned amount shall stand cancelled, whereupon the same shall be cancelled;
  - (c) exercise any or all rights and recourses available to the lender including enforcement of security under the respective facility agreement;
  - (d) impose of penal interest over and above the contracted rate on the amount in default;
  - (e) initiate legal proceedings for recovery of their dues;
  - (f) have a right to appointment its nominee and/or receiver; and
  - (g) exercise all other remedies as available under applicable law.

# MANAGEMENT'S DISCUSSION AND ANALYSIS OF FINANCIAL CONDITION AND RESULTS OF OPERATIONS

The following discussion is intended to convey the management's perspective on our financial condition and results of operations for Fiscals 2019, 2020, 2021, and six months period ended September 30, 2021 and should be read in conjunction with our Restated Consolidated Summary Statements on page 259.

We have included in this section a discussion of our financial statements on a restated consolidated basis.

Unless stated or the context requires otherwise, the financial information in this Section is derived from our Restated Consolidated Summary Statements, i.e. the restated consolidated statement of assets and liabilities as at six months period ended September 30, 2021 and Financial Years ended at March 31, 2021, March 31, 2020 and March 31, 2019, the restated consolidated statement of profit and loss, the restated consolidated statement of changes in equity and the restated consolidated statement of cash flows for and six months period ended September 30, 2021 and financial years ended for the years ended March 31, 2021, March 31, 2020 and March 31, 2019, together with the statement of significant accounting policies, and other explanatory information which is derived from audited financial statements at and the year ended March 31, 2021,2020 and 2019, each, prepared in accordance with Ind AS and our audited financial statement for as at and the six months period ended September 30, 2021 prepared in accordance with Ind AS 34 and restated in accordance with the SEBI ICDR Regulations and the SEBI circular no. SEBI/HO/CFD/DII/CIR/P/2016/47 dated March 31, 2016, and the Guidance Note on Reports in Company Prospectuses (Revised 2019) issued by the ICAI. Further, our financials for Fiscal 2019 were audited by our Predecessor Auditor. Financial information for September 30, 2021, are not indicative of full year results and are not comparable with annual financial information.

Our fiscal year ends on March 31 of each year, and references to a particular fiscal year are to the twelve months ended March 31 of that year. Unless otherwise stated, or the context otherwise requires, the financial information used in this section is derived from our Restated Consolidated Summary Statements included in this Draft Red Herring Prospectus on page 259.

Ind AS differs in certain respects from Indian GAAP, IFRS and US GAAP and other accounting principles with which prospective investors may be familiar. Please also see "Risk Factors — Significant differences exist between Ind AS and other accounting principles, such as Indian GAAP, U.S. GAAP and IFRS, which investors may be more familiar with and may consider material to their assessment of our financial condition" on page 62.

Some of the information contained in this section, including information with respect to our strategies, contain forward looking statements that involve risks and uncertainties. You should read the section titled "Forward Looking Statements" on page 20 of this Draft Red Herring Prospectus for a discussion of the risks and uncertainties related to those statements and also the section titled "Our Business" and "Risk Factors" on pages 186 and 32, respectively, of this Draft Red Herring Prospectus for a discussion of certain factors that may affect our business, results of operations and financial condition. The actual results of the Company may differ materially from those expressed in or implied by these forward-looking statements.

Unless otherwise indicated, industry and market data used in this section has been derived from industry publications, in particular, the report titled "Industry Report on Premium & Luxury Watch Retail in India" dated January 3, 2022 (the "Industry Report"), prepared and issued by Technopak, exclusively commissioned and paid for by our Company in connection with the Offer. Unless otherwise indicated, financial, operational, industry and other related information derived from the Industry Report and included herein with respect to any particular year refers to such information for the relevant calendar year. For more information, please see "Risk Factors – Industry information included in this Draft Red Herring Prospectus has been derived from a third party industry report, exclusively commissioned and paid for by us. There can be no assurance that such third party statistical, financial and other industry information is either complete or accurate" on page 52. Please also see, "Certain Conventions, Presentation of Financial, Industry and Market Data" on page 16.

# Overview

We are India's largest luxury and premium watch retail player (*Source: Technopak Report*) delivering a content-led luxury retail experience to our customers through our online and physical presence. In addition to our chain of 50 physical retail stores in 17 cities in India in a multi store format, we offer an Omnichannel experience to our customers through our website and social media platforms. We have the largest portfolio of premium and luxury watches in India enabling us to retail 50 premium and luxury watch brands like Omega, IWC Schaffhausen, Jaeger LeCoultre, Panerai, Bylgari, H. Moser & Cie, Rado, Longines, Baume & Mercier, Oris SA, Corum, Carl F. Bucherer, Tissot, Raymond Weil, Louis Moinet and Balmain. We enjoy a healthy market share of 20% in the luxury watch retail segment and 13% in the premium and luxury watch retail segment in India (*Source: Technopak Report*). In addition to our premium and luxury watch retail, we also undertake retail of certified pre-owned luxury watches since Fiscal 2019.

Our Omnichannel approach is premised on our endeavour to provide experience, content, customisation, reach and convenience to our customers. Our website "www.ethoswatches.com" is India's largest website for premium and luxury watches in terms in number of brands and watches offered (Source: Technopak Report). In our industry, watches are categorised on the basis of price segments ranging from the high luxury price point (₹ 10 lakhs and above per watch), luxury watch segment (₹2.5 lakhs - ₹10 lakhs per watch), bridge to luxury segment (₹1 lakh - ₹2.5 lakhs per watch), premium segment (₹0.25 lakhs -1 lakh per watch) and fashion and mass segment (upto ₹0.25 lakhs per watch) (Source: Technopak Report). On our website visitors can research about the latest watch launches, reviews and choose from over 7,000 premium, bridge to luxury, luxury and high luxury watches across 50 brands and as of the month ending December 31, 2021, our website had 32,20,614 number of sessions. On our website, visitors are assigned highly trained watch consultants, who help the customers to choose from the wide array of choices available. We give our customers the ability to shop online or to touch and feel their shortlisted watches in the comfort of their homes or at one of our 50 stores. As our offline and online channels are integrated, our customers can place orders for our products either offline or online and have the flexibility of buying products at one store and returning at another or browsing our product catalogues and placing orders online with doorstep delivery. Through our website, we are able to cater to our customers located in cities where we do not have any physical presence. We believe our Omnichannel model enables us in adding more customers, expanding our reach and providing better watch buying experience to our customers. We include research articles, independent reviews and guides on watch selection on our website to assist customers in making the right choice while purchasing luxury watches. We also have a luxury watch helpline for answering technical and other queries, along with live chat with luxury watch consultants on our website.

In addition to our premium and luxury watch retail, we also undertake retail of certified pre-owned luxury watches under 'Certified Pre-Owned' ("CPO") luxury watch lounge located at New Delhi. We started our pre-owned luxury watch retail business in Fiscal 2019. CPO is a destination for selling and buying pre-owned luxury watches under technical expert supervision providing a 360- degree physical inspection and verification of watches and certified with a two year warranty. We believe that the market for previously owned or "pre-owned" watches has become the best place to purchase after assessing the value of a watch over time and provide liquidity to watch owners who want to trade in their watch for a new one.

Our first luxury retail watch store was opened in January 2003 at Chandigarh by our Promoter, KDDL Limited, a company listed on the BSE and the NSE, under the brand name "ETHOS". Subsequently, the retail business of our Promoter was hived off into our Company under the name and style of Kamla Retail Limited in 2008 and our Company was renamed as Ethos Limited in 2012, in order to consolidate the business of luxury watch retail under one umbrella for better management and focussed approach. Our Promoter's experience in the watch industry has assisted us in establishing strong relationships with the global watch brands and further strengthening our business. For further details, please refer to "History and Certain Corporate Matters" on page 216 of this Draft Red Herring Prospectus.

As of December 31, 2021, we have an extensive network of 50 (fifty) retail stores spread across 17 cities of New Delhi Mumbai, Bengaluru, Hyderabad, Chennai, Kolkata, Chandigarh, Ahmedabad, Jaipur, Lucknow, Gurgaon, Guwahati, Ludhiana, Nagpur, Noida, Pune and Thane in India. Our 50 stores are categorised into 14 Ethos Summit Stores and one Airport store (that houses bridge to luxury, luxury and high luxury brands), 15 multi-brand outlets and 10 Ethos Boutiques both housing bridge to luxury and premium brands, 9 luxury segment mono-brand boutiques offering a single luxury watch brand, and 1 CPO luxury watch lounge for pre-owned watches. Our distinct retail formats address various market segments like luxury and high luxury, exclusive boutiques and airport boutique. Ethos Summit stores are our flagship and large stores, which gives a far superior experience to our customers on account of a wider range of products.

Our physical stores provide us the ability to interact with our consumers in person. Owners of major luxury watch brands invest heavily in marketing. As a luxury watch retailer, we benefit from the increased awareness generated by traditional marketing activities as well as promotional activities, such as watch fairs, exhibitions and flagship store openings. We often collaborate with luxury watch brands, holding events together and running cooperative marketing campaigns (where our brand is paired with the relevant third-party brand's name).

Our physical presence is leveraged by our strong digital platform with a frequently visited website, effective social media communication, a large database of HNI customers and an active program of home and office delivery of luxury products. Our digital platform had 2.2 million sessions in October 31, 2021. As of December 31, 2021, we had about 2.5 million website users, over 2,76,000 active email subscriptions, 1,67,000 Instagram followers, 1,57,000 Facebook followers, and 11,600 You Tube subscriptions. Our digital platform has created a niche in the online luxury watch market through various unique value-added services including a highly specialised team of luxury watch consultants, targeted content, watch insurance, easy instalments and dedicated after sales service to our customers. In addition to leveraging our strengths in comprehensive merchandising, brand relationships and delivery experience, we focus on educating consumers via digital content and newsletters, which is an integral part of our business model. 'The Watch Guide', our in-house digital magazine curates relevant and exclusive content for watch enthusiasts.

Our loyalty programme 'Club Echo' is a customer relationship management initiative for providing them with a rewarding experience in luxury retail category. Club Echo operates as a dynamic incentive scheme which provides benefits to repeat customers based on their cumulative purchasing over time. The database generated via Club Echo gives us access to important information on customers and their buying trends which further enables us to design appropriate reward and communication strategies leading to greater satisfaction and commitment. Our Club Echo outbound call centre stationed at marketing office at Mohali, Punjab, which helps us to establish direct contact with our customers and pitch occasion specific offers to them over the phone. As of December 31, 2021, we had over 2,76,000 registered members to our Club Echo. For the six months period ended September 30, 2021, Fiscals 2021, 2020 and 2019, we had new customer enrolment of 84.43%, 86.65%, 80.37% and 71.64% respectively in our loyalty programme Club Echo, of which repeat customers were responsible for 37.21%, 36.74%, 33.84% and 33.71% of our revenue from operations for the corresponding periods.

Our business is supported by our state of the art service centre which is equipped with latest machinery imported from Switzerland. Our service centre has engaged horological engineers having experience at leading global watch brands. Our expert watchmakers at the service centre have certifications from brands like Omega, Tissot, Longines, Rado among other global brands with a minimum work experience of 10 years. Our service centre has received authorisations from several leading global watch brands.

For the six months period ended September 30, 2021, Fiscals 2021, 2020 and 2019, our revenue from operations was ₹ 22,331.40 lakhs, ₹ 38,657.07 lakhs, ₹ 45,784.91 lakhs and ₹ 44,352.90 lakhs, respectively. Our average selling prices per watch in our retail business have increased on a YoY basis. In Fiscals 2019, 2020, 2021 and the six months period ended September 30, 2021 the average selling price of our watches moved up from ₹ 74,500 in Fiscal 2019 to ₹ 76,400 in Fiscal 2020, to ₹ 98,600 in Fiscal 2021 and ₹ 1,35,300 for the six months period ended September 30, 2021. The luxury and high luxury watch sales constituted 46.06%, 48.09%, 58.00% and 65.33% during Fiscals 2019, 2020, 2021 and the six months period ended September 30, 2021, respectively, of our sale of products. For the six months period ended September 30, 2021, Fiscals 2021, 2020 and 2019, our online sales have gradually increased and comprised of 36.65%, 37.64%, 29.40% and 27.01% of our revenue from operations. All our sales, which are initiated on our website, irrespective of whether the sale concludes on our website or retail store are categorised by us as 'online sales'.

# Principal Factors affecting our Financial Condition and Results of Operations

Our business, financial condition and results of operations have been, and are expected to be, influenced by numerous factors. A summary of the most important factors that have had, and that we expect will continue to have, a significant impact on our business, results of operations and financial condition follows below:

# Watch industry

India has seen very good growth and the demand for luxury watch segment in recent years. Watch Market in India was valued at ~₹ 13,500 crores in Fiscal 2020 and is expected to grow at a CAGR of 10.6% to reach ~ ₹ 22,300 crores by FY 2025, on back of factors like increased discretionary spend on watches category, opening of more organized channels of purchase like MBOs and online marketplaces & vertical specialists, increased penetration of smartwatches in mid to premium category and omnichannel market organization (*Source: Technopak Report*). Any changes in demand for watches in India especially for the watches in premium and luxury segment could affect our results of operation. Significant majority of our revenues are derived from retailing of watch wherein we require an arrangement with the owner of the luxury watch brand to carry a particular product on a store-by-store basis, rather than being allowed to distribute products across an entire business. In the event of any slowdown in the watch industry or any other factors adversely affecting the sale of watches may adversely affect our business.

# The impact of Covid-19 on our results of operations and financial condition

The ongoing Covid-19 pandemic and efforts to mitigate its impact have significantly curtailed the movement of people, goods and services worldwide, including in the geographic areas in which we conduct our business operations and from which we generate our revenue. It has also caused societal and economic disruption and financial market volatility, resulting in business shutdowns and reduced business activity. We believe that the Covid-19 pandemic has had a negative impact on our business, financial condition, and results of operations. The Covid-19 pandemic may cause us to continue to experience the foregoing challenges in our business in the future and could have other effects on our business, including disrupting our ability to develop new offerings and enhance existing offerings, market and sell our products and conduct business activities generally. Covid-19 impacted the aspiration merchandise or luxury merchandise market severely across the globe, including India. Consumer confidence was hit owing to the loss of livelihood and life due to Covid-19. Lockdowns and restrictions in meeting people and travel meant significantly reduced occasions to wear and use luxury products. As the rate of vaccinations increased across nations, and countries saw a road to recovery, the demand for luxury products increased significantly, and reached to Pre-Covid-19 levels for many categories. The urge to get back to 'normalcy', lifted restrictions, meeting friends & family, and holiday season led to increase in demand for aspiration merchandise. (Source: Technopak Report)

Our Company has made detailed assessment of its liquidity position and the recoverability of carrying value of its assets comprising property, plant and equipment, intangible assets, right of use assets, investments, inventory and trade receivables. Based on current indicators of future economic conditions, the Company expects to recover the carrying amount of these assets. Also, in the long term, we expect some positive impacts on our business as a result of the Covid-19 pandemic. We believe the Covid-19 pandemic has accelerated the trend of enterprises pursuing digital transformation initiatives in order to remain competitive, with identity being a key enabler of such transformation. Further, the Covid-19 pandemic has led to a rapid expansion of digital identities, as more customer transactions are being undertaken over the internet and more employees are working remotely. For the six months period ended September 30, 2021, Fiscals 2021, 2020 and 2019, our online sales have gradually increased and comprised of 36.65%, 37.64%, 29.40% and 27.01% of our revenue from operations. We believe that these impacts of the Covid-19 pandemic will benefit our business in the future. The Covid-19 pandemic has also driven some temporary cost savings to our business. We do not yet have visibility into the full impact that the Covid-19 pandemic will have on our future business or results of operations, particularly if the Covid-19 pandemic continues and persists for an extended period of time. Given the uncertainty, we cannot reasonably estimate the impact on our future financial condition, results of operations or cash flows. Please see the section titled "Risk Factors - Pandemic like Covid-19 or any future pandemic or any widespread health or other emergency could adversely affect our business, results of operations, financial condition and cash flows" on page 32 for more information regarding risks related to the Covid-19 pandemic.

# Our Ability to attract New Customers, Retain Existing Customers and Increase Repeat Purchases

Our success, and our revenue growth in particular, is significantly dependent on our ability to continually attract new customers, retain existing customers and cultivate loyalty, including through increasing repeat purchases. We observe a good degree of loyalty for our platform among customers, with our repeat customers being responsible for 37.21%, 36.74%, 33.84% and 33.71% of our revenue from operations for the six months period ended September 30, 2021, Fiscals 2021, 2020 and 2019. Our high customer centricity is reflected in our strong customer retention and their contribution to our revenues. These indicators have led to an increase in our revenue from operations over the years, and their respective growth rates have primarily been driven by the growing popularity and recognition of brands at our stores online as well as offline, increasing assortment of products and stronger customer engagement. We expect

continued growth in our customer base and purchasing activities, as well as increased overall customer engagement with our product offerings, which we expect will contribute to increase in our total income in absolute terms in the foreseeable future.

# Renewal of Contractual Agreements

As on December 31, 2021, we have 50 retail stores across geographies in India. All the property on which our stores and offices are situated are taken by us on lease / contractual arrangements basis either from third parties or from our Promoters. We may in future also enter into such transactions with third parties and / or our Promoters or our Group Companies for the proposed new stores or offices. Any adverse impact on the title / ownership rights / development rights of the owner of the properties where our stores are situated, may impede our Company's effective operations.

# Our Ability to Attract and Maintain Brand Relationships and Manage Our Mix of Product Offerings

The number and diversity of our brand relationships whose products are sold at our store online as well as offline platform directly affects our revenue from operations. Our product positioning and merchandising strategy are guided by the brands, through our team of brand managers who work closely with the brands. We advise brands that sell their products on our managed marketplace on pricing and commercial strategies including discounting, sampling, gifting and couponing to meet customer demand while respecting each brand's desired positioning in the market. We need to continue to maintain and expand our brand relationships base to maintain and grow our revenues. The combination of wide selection of products offered by us, competitive prices and convenient shopping experience, coupled with our strong brand awareness and commitment to authenticity, enables us to attract more customers, which, in turn, draws more brand relationships, resulting in an expansion of our product portfolio and increased customer retention. As a result, we have seen a consistent increase in the number of brand relationships and the number of product offerings at our stores in the Fiscals 2019, 2020, 2021 and during the six months period ended September 30, 2021. As of December 31, 2021, we offered approximately 7,000 watches from international brands to our customers across premium and luxury segment. Our portfolio includes international brands, in Premium, bridge to luxury, luxury and high luxury.] As of September 30, 2021, Ethos housed over 50 premium and luxury watch brands across customer divisions: women and men. Having an attractive and updated range of watches helps to maintain the popularity of our stores, increases customer loyalty and encourages customer purchases.

# Competition and Pricing

Our business is competitive, and our success is dependent upon our ability to compete against others, including some that have greater resources than we have. Our company faces some competition from various domestic as well as international players that may have some effect on our competitive position and profitability. Some of our competitors may have longer operating histories, greater financial and technical support, product development and marketing resources and greater name recognition and hence they may be able to compete more effectively. As a result of increasing competition in the retail watch segment our pricing could be adversely impacted. Even though, we intend to continue to distinguish our offerings by providing quality range of watches at competitive prices, we may face pressures to provide higher sales incentive to our channel partners or increase our advertising and sales promotion expenses significantly, which would adversely affect our profitability.

# Timely Execution of Projects

The expansion of our retail store network is to be funded partly by way of internal accruals and partly from the Net Proceeds of the Offer. Hence any failure or delay on our part to mobilize the required resources or any shortfall in the Offer proceeds may delay the implementation schedule. We, therefore, cannot assure that, we would be able to execute the expansion of our retail store network within the given time frame, or within the costs as originally estimated by us. Further, the cost overruns may adversely affect our growth plans and profitability.

# **Our Significant Accounting Policies**

# **Basis of preparation of Restated Consolidated Summary Statements**

The Restated Consolidated Summary Statement of Assets and Liabilities for period ended September 30, 2021, year ended March 31, 2021, March 31, 2020 and March 31, 2019, the Restated Consolidated Summary Statement of Profit and Loss (including Other Comprehensive Income), the Restated Consolidated Summary Statement of Cash flows, the Restated Consolidated Summary Statement of Changes in Equity for the six months period ended September 30, 2021, year ended March 31, 2021, March 31, 2020 and March 31, 2019, and the Summary of Significant Accounting Policies and Other Explanatory Information of the Group (collectively, the "Restated Consolidated Summary Statements").

The Statements have been prepared by the Management specifically for the purpose of preparation of Restated Consolidated Summary Statements to be filed by the Company with the Securities and Exchange Board of India ("SEBI") in connection with its proposed initial public offering of equity shares of face value of ₹ 10 each of the Company comprising a fresh issue of equity shares and an offer for sale of equity shares held by the selling shareholders (collectively, the "Offering"). The Restated Consolidated Summary Statements have been prepared to comply in all material respects with the requirements of:

- (i) Section 26 of Part I of Chapter III of the Companies Act, 2013 (the "Act");
- (ii) Relevant provisions of the Securities and Exchange Board of India (Issue of Capital and Disclosure Requirements) Regulations, 2018, as amended ("the SEBI ICDR Regulations") issued by the Securities and Exchange Board of India ('SEBI') on September 11, 2018 as amended from time to time in pursuance of the Securities and Exchange Board of India Act, 1992; and
- (iii) the Guidance Note on Reports in Company Prospectuses (Revised 2019) issued by the Institute of Chartered Accountants of India ("ICAI"), as amended from time to time (the "Guidance Note")

The Restated Consolidated Summary Statements have been prepared after incorporating adjustments for the changes in accounting policies and regrouping/reclassifications retrospectively in the financial year ended March 31, 2021, March 31, 2020 and March 31, 2019 respectively to reflect the same accounting treatment as per the accounting policies and grouping/classifications followed as at and for the six months period ended September 30, 2021.

The Restated Consolidated Summary Statements have been compiled by the management from the audited Consolidated Ind AS Financial Statements of the Group for the period ended September 30,2021 and year March 31, 2021, March 31, 2020 and March 31, 2019 prepared in accordance with Indian Accounting Standards (referred to as "Ind AS") as prescribed under Section 133 of the Act read with the Companies (Indian Accounting Standards) Rules, 2015 (as amended from time to time), other accounting principles generally accepted in India and presentation requirements of Division II of Schedule III to the Companies Act, 2013, (Ind AS compliant Schedule III), as applicable, which have been approved by the Board of Directors at their meetings held on January 19, 2022, June 11, 2021, June 25, 2020 and May 4, 2019 respectively. The Restated Consolidated Summary Statements are based on the classification provisions contained in Ind AS 1, 'Presentation of Financial Statements' and division II of Schedule III of the Companies Act 2013.

The accounting policies have been consistently applied by the Group in preparation of Restated Consolidated Summary Statements and are consistent with those adopted in the preparation of audited consolidated Ind AS financial statements for the six months period ended September 30, 2021.

The functional currency of the Group is the Indian rupee. The Restated Consolidated Summary Statements are presented in Indian rupees. All amounts have been rounded-off to the nearest lakhs, up to two places of decimal, unless otherwise indicated.

#### **Basis of measurement**

The Restated Consolidated Summary Statements have been prepared on the historical cost basis except for the following assets and liabilities which have been measured at fair value or revalued amount:

Items	Measurement basis
-------	-------------------

Certain financial assets and liabilities	Fair value
(including derivative instruments)	

(Refer accounting policy regarding financial instruments)

The Company has prepared the Restated Consolidated Summary Statements on the basis that it will continue to operate as a going concern.

#### 1. Basis of Consolidation

The Restated Consolidated Summary Statements comprise the financial statement of the Group, and the entities controlled by the Group including its subsidiary and its joint venture for the six months period ended 30 September 2021 and year ended March 31, 2021, March 31, 2020 and March 31, 2019. Control is achieved when the Group is exposed, or has rights, to variable returns from its involvement with the investee and has the ability to affect those returns through its power over the investee.

Specifically, the Group controls an investee if and only if the Group has:

- Power over the investee (i.e. existing rights that give it the current ability to direct the relevant activities of the investee)
- Exposure, or rights, to variable returns from its involvement with the investee, and
- The ability to use its power over the investee to affects its returns.

Generally, there is a presumption that a majority of voting rights result in control. To support this presumption and when the Group has less than a majority of the voting or similar rights of an investee, the Group considers all relevant facts and circumstances in assessing whether it has power over an investee, including:

- The contractual arrangement with the other vote holders of the investee.
- Rights arising from other contractual arrangements.
- The Group's voting rights and potential voting rights.

The size of the group's

- holding of voting rights relative to the size and dispersion of the holdings of the other voting holders.

The Group re-assesses whether or not it controls an investee if facts and circumstances indicate that there are changes to one or more of the three elements of control. Consolidation of a subsidiary begins when the Group obtains control over the subsidiary and ceases when the Group loses control of the subsidiary. Assets, liabilities, income and expenses of a subsidiary acquired or disposed of during the year are included in the restated consolidated summary statements from the date the Group gains control until the date the Group ceases to control the subsidiary.

The Restated Consolidated Summary Statements are prepared using uniform accounting policies for like transactions and other events in similar circumstances. If a member of the Group uses accounting policies other than those adopted in the restated consolidated summary statements for like transactions and events in similar circumstances, appropriate adjustments are made to that Group member's financial statements in preparing the restated consolidated summary statements to ensure conformity with the Group's accounting policies.

The restated consolidated summary statements of all entities used for the purpose of consolidation are drawn up to same reporting date as that of the parent company, i.e. six months period ended September 30, 2021 and year ended on March 31, 2021, March 31, 2020 and March 31, 2019

. When the end of the reporting period of the parent is different from that of a subsidiary, the subsidiary prepares, for consolidation purposes, additional financial information as of the same date as the financial statements of the parent to enable the parent to consolidate the financial information of the subsidiary, unless it is impracticable to do so.

#### Consolidation procedure:

- Combine like items of assets, liabilities, equity, income, expenses and cash flows of the parent with those of its subsidiaries. For this purpose, income and expenses of the subsidiary are based on the

amounts of the assets and liabilities recognised in the consolidated financial statements at the acquisition date.

Offset (eliminate) the carrying amount of the parent's investment in each subsidiary and the parent's portion of equity of each subsidiary.

- Business combinations policy explains how to account for any related goodwill.
- Eliminate in full intragroup assets and liabilities, equity, income, expenses and cash flows relating to transactions between entities of the group (profits or losses resulting from intragroup transactions that are recognised in assets, such as inventory and fixed assets, are eliminated in full). Intragroup losses may indicate an impairment that requires recognition in the consolidated financial statements. Ind AS 12 Income Taxes applies to temporary differences that arise from the elimination of profits and losses resulting from intragroup transactions.

Restated Consolidated Summary Statement of Profit and loss and each component of other comprehensive income (OCI) are attributed to the equity holders of the parent of the Group and to the non-controlling interests, even if this results in the non-controlling interests having a deficit balance. When necessary, adjustments are made to the summary statements of subsidiaries to bring their accounting policies into line with the Group's accounting policies. All intragroup assets and liabilities, equity, income, expenses and cash flows relating to transactions between members of the Group are eliminated in full on consolidation.

The details of the consolidated entities are as follows:

Name of the Entity	Relationship	Country of	% of holding	% of holding	% of holding	% of holding
		incorporation	(September 30	( March 31,	(March 31,	(March 31,
			2021)	2021)	2020)	2019)
Cognition Digital	Subsidiary	India	99.99%	99.99%	99.99%	99.99%
LLP*						
Pasadena Retail	Joint Venture	India	50.00%	50.00%	50.00%	Nil
Private Limited**						

<sup>\*</sup> The percentage of holding denotes the Share of Profits in LLP.

A change in the ownership interest of a subsidiary, without a loss of control, is accounted for as an equity transaction.

If the Group loses control over a subsidiary, it:

- Derecognises the assets (including goodwill) and liabilities of the subsidiary at their carrying amounts at the date when control is lost
- Derecognises the carrying amount of any non-controlling interests
- Derecognises the cumulative translation differences recorded in equity
- Recognises the fair value of the consideration received
- Recognises the fair value of any investment retained
- Recognises any surplus or deficit in profit or loss
- Recognise that distribution of shares of subsidiary to Group in Group's capacity as owners
- Reclassifies the parent's share of components previously recognised in OCI to profit or loss or transferred directly to retained earnings, if required by other Ind ASs as would be required if the Group had directly disposed of the related assets or liabilities

# 2. Summary of significant accounting policies

# a. Investment in Joint Venture

A joint venture is a type of joint arrangement whereby the parties that have joint control of the arrangement have rights to the net assets of the joint venture. Joint control is the contractually agreed sharing of control of an arrangement, which exists only when decisions about the relevant activities require unanimous consent of the parties sharing control.

<sup>\*\*</sup> w.e.f. May 3, 2019

The considerations made in determining whether significant influence or joint control are similar to those necessary to determine control over the subsidiaries.

The Group's investments in its joint venture are accounted for using the equity method. Under the equity method, the investment in a joint venture is initially recognised at cost. The carrying amount of the investment is adjusted to recognise changes in the Group's share of net assets of the joint venture since the acquisition date. Goodwill relating to the joint venture is included in the carrying amount of the investment and is not tested for impairment individually.

The Restated Consolidated Summary Statement of Profit and loss reflects the Group's share of the results of operations of the joint venture. Any change in OCI of those investees is presented as part of the Group's OCI. In addition, when there has been a change recognised directly in the equity of the joint venture, the Group recognises its share of any changes, when applicable, in the Restated Consolidated Summary Statement of Changes in Equity.

Unrealised gains and losses resulting from transactions between the Group and the joint venture are eliminated to the extent of the interest in the joint venture.

If an entity's share of losses of a joint venture equals or exceeds its interest in the joint venture (which includes any long-term interest that, in substance, form part of the Group's net investment in the joint venture), the entity discontinues recognising its share of further losses.

Additional losses are recognised only to the extent that the Group has incurred legal or constructive obligations or made payments on behalf of the joint venture. If the joint venture subsequently reports profits, the entity resumes recognising its share of those profits only after its share of the profits equals the share of losses not recognised.

The aggregate of the Group's share of profit or loss of a joint venture is shown on the face of the Restated Consolidated Summary Statement of Profit and loss outside the operating profit.

The financial statements of the joint venture are prepared for the same reporting period as the Group. When necessary, adjustments are made to bring the accounting policies in line with those of the Group.

After application of the equity method, the Group determines whether it is necessary to recognise an impairment loss on its investment in its joint venture. At each reporting date, the Group determines whether there is objective evidence that the investment in the joint venture is impaired. If there is such evidence, the Group calculates the amount of impairment as the difference between the recoverable amount of the joint venture and its carrying value, and then recognises the loss as 'Share of profit of a joint venture' in the statement of profit and loss.

Upon loss of joint control over the joint venture, the Group measures and recognises any retained investment at its fair value. Any difference between the carrying amount of the joint venture upon loss of joint control and the fair value of the retained investment and proceeds from disposal is recognised in profit or loss

# b. Current versus non-current classification

The Group presents assets and liabilities in the Restated Consolidated Summary Statement of Assets and Liabilities based on current/non-current classification.

An asset is treated as current when it is:

- Expected to be realised or intended to be sold or consumed in normal operating cycle.
- Held primarily for the purpose of trading.
- Expected to be realised within twelve months after the reporting period, or
- Cash or cash equivalent unless restricted from being exchanged or used to settle a liability for at least twelve months after the reporting period.

All other assets are classified as non-current.

A liability is current when:

- It is expected to be settled in normal operating cycle.
- It is held primarily for the purpose of trading.
- It is due to be settled within twelve months after the reporting period, or
- There is no unconditional right to defer the settlement of the liability for at least twelve months after the reporting period.

The terms of the liability that could, at the option of the counterparty, result in its settlement by the issue of equity instruments do not affect its classification.

The Group classifies all other liabilities as non-current.

Deferred tax assets and liabilities are classified as non-current assets and liabilities.

The operating cycle is the time between the acquisition of assets for processing and their realisation in cash and cash equivalents. The group has identified twelve months as its operating cycle.

# c. Property, plant and equipment ('PPE')

Recognition and measurement

Capital work-in-progress is stated at cost, net of accumulated impairment loss, if any.

Property, plant and equipment is stated at cost of acquisition or construction which includes capitalised finance costs less accumulated depreciation and/or accumulated impairment loss, if any.

Cost of an item of PPE comprises its purchase price, including import duties and non-refundable purchase taxes, after deducting trade discounts and rebates, any directly attributable cost of bringing the item to its working condition for its intended use. The cost of a self-constructed item of property, plant and equipment comprises the cost of materials and direct labour, any other costs directly attributable to bringing the item to working condition for its intended use, and estimated costs of dismantling and removing the item and restoring the site on which it is located. If significant parts of an item of property, plant and equipment have different useful lives, then they are accounted for as separate items (major components) of property, plant and equipment.

# Recognition criteria

The cost of an item of property, plant and equipment is recognised as an asset if and only if,

- It is probable that future economic benefits associated with the item will flow to the entity, and
- The cost of the item can be measured reliably.

Capital work-in-progress comprises the cost of fixed assets that are not ready for their intended use at the reporting date, net of accumulated impairment loss, if any. Advances paid towards acquisition of PPE outstanding at each Balance sheet date, are shown under other non-current assets.

Any gain or loss on disposal of an item of property, plant and equipment is recognised in the Restated Consolidated Summary Statement of Profit and Loss.

Subsequent expenditure

Subsequent expenditure is capitalised only if it is probable that the future economic benefits associated with the expenditure will flow to the Group and its cost can be measured reliably with the carrying amount of the replaced part getting derecognised.

Depreciation

Depreciation is calculated on cost of items of PPE less their estimated residual values over their estimated useful lives using the straight-line method and is recognised in the Restated Consolidated Summary Statement of Profit and Loss. Depreciation on items of PPE is provided as per rates corresponding to the useful life specified in Schedule II to the Companies Act, 2013 of the Ministry of Corporate Affairs except for office equipments being mobile phones which are depreciated over the estimated life of two years from the date of capitalization on the basis of internal evaluation by the management basis which the management believes that this useful life best represents the period over which these asset will be used.

Depreciation on improvements carried out on buildings taken on lease is provided over the period of the lease or useful life of assets, whichever is lower. Refer lease policy at point 'p' below for period of leases.

On an item of property, plant and equipment discarded during the year, accelerated depreciation is provided upto the date on which such item of property, plant and equipment is discarded.

Depreciation method, useful lives and residual values are reviewed at each financial year-end and adjusted if appropriate.

Depreciation on additions (disposal) is provided on a pro-rata basis i.e from (upto) the date on which asset is ready for use (disposed of).

# Derecognition

An item of property, plant and equipment is derecognised upon disposal or when no future economic benefits are expected from its use and disposal. Any gain or loss arising on derecognition of the asset is measured as the difference between the net disposal proceeds and the carrying amount of the asset and is recognised in the Restated Consolidated Summary Statement of Profit and Loss.

# d. Intangible assets

#### Acquired Intangible

Intangible assets that are acquired by the Group are measured initially at cost. Cost of an item of Intangible asset comprises its purchase price, including import duties and non-refundable purchase taxes, after deducting trade discounts and rebates, any directly attributable cost of bringing the item to its working condition for its intended use. After initial recognition, an intangible asset is carried at its cost less any accumulated amortisation and any accumulated impairment loss.

# Subsequent expenditure

Subsequent expenditure is capitalised only when it increases the future economic benefits embodied in the specific asset to which it relates. All other expenditure is recognised in Restated Consolidated Summary Statement of Profit and Loss as incurred.

#### Amortisation

Amortisation is calculated to write off the cost of intangible assets over their estimated useful lives using the straight-line method and is included in depreciation and amortisation expense in Restated Consolidated Summary Statement of Profit and Loss. The estimated useful life of Computer Software (ERP), Business Intelligence software and Website is 6 years.

#### Amortisation

method, useful life and residual values are reviewed at the end of each financial year and adjusted if appropriate.

#### Derecognition

Intangible assets are derecognised on disposal or when no future economic benefits are expected from its use and disposal.

#### e. Inventories

Inventories which comprise traded goods which are valued at the lower of cost and net realisable value. The cost of inventories is based on the weighted average cost method, and includes expenditure incurring in acquiring the inventories, and other costs incurred in bringing them to their present location and condition.

Net realisable value is the estimated selling price in the ordinary course of business, less the estimated costs necessary to make the sale.

The comparison of cost and net realisable value is made on an item-by-item basis.

#### f. Retirement and other employee benefits

Short-term employee benefits

Short-term employee benefit obligations are measured on an undiscounted basis and are expensed as the related service is provided. A liability is recognised for the amount expected to be paid e.g., salaries and wages, short term compensated absences and bonus etc., if the Group has a present legal or constructive obligation to pay this amount as a result of past service provided by the employee, and the amount of obligation can be estimated reliably.

Post-employment benefits

# Defined contribution plans

A defined contribution plan is a post-employment benefit plan under which an entity pays specified contributions to a separate entity and will have no legal or constructive obligation to pay further amounts. The Group makes specified monthly contributions towards employee provident fund and employee state insurance scheme ('ESI') to Government administered scheme which is a defined contribution plan. The Group's contribution is recognised as an expense in the Restated Consolidated Summary Statement of Profit and Loss during the period in which the employee renders the related service.

# Defined benefit plans

A defined benefit plan is a post-employment benefit plan other than a defined contribution plan. Gratuity is a defined benefit plan. The administration of the gratuity scheme has been entrusted to the Life Insurance Corporation of India ('LIC'). The Group's net obligation in respect of gratuity is calculated separately by estimating the amount of future benefit that employees have earned in the current and prior periods, discounting that amount and deducting the fair value of any plan assets.

The calculation of defined benefit obligation is performed annually by a qualified actuary using the projected unit credit method.

Re-measurements of the net defined benefit liability i.e. Gratuity, which comprise actuarial gains and losses are recognised in Other Comprehensive Income (OCI). Remeasurements are not reclassified to Restated Consolidated Summary Statement of Profit and Loss in subsequent periods. The Group determines the net interest expense (income) on the net defined benefit liability for the period by applying the discount rate used to measure the defined benefit obligation at the beginning of the annual period to the then- net defined benefit liability, taking into account any changes in the net defined benefit liability during the period as a result of contributions and benefit payments. Net interest expense and other expenses related to defined benefit plans are recognised in the Restated Consolidated Summary Statement of Profit and Loss.

When the benefits of a plan are changed or when a plan is curtailed, the resulting change in benefit that relates to past service ('past service cost' or 'past service gain') or the gain or loss on curtailment is recognised immediately in the Restated Consolidated Summary Statement of Profit and Loss. The Group recognises gains and losses on the settlement of a defined benefit plan when the settlement occurs.

#### Compensated absences

The Group's net obligation in respect of long-term employee benefits other than post-employment benefits is the amount of future benefit that employees have earned in return for their service in the current and prior periods; that benefit is discounted to determine its present value, and the fair value of any related assets is deducted. Such obligation such as those related to compensate absences is measured on the basis of an annual independent actuarial valuation using the projected unit cost credit method. Remeasurements gains or losses are recognised in Restated Consolidated Summary Statement of Profit and Loss in the period in which they arise. The Group presents the leave liability as a current liability in the balance sheet; to the extent it does not have an unconditional right to defer its settlement for 12 months after the reporting date. Where Group has the unconditional legal and contractual right to defer the settlement for a period beyond 12 months, the same is presented as non-current liability.

# g. Shared-based payments

Employees (including senior executives) of the Company receive remuneration in the form of share-based payments, whereby employees render services as consideration for equity instruments (equity-settled transactions). The cost of equity-settled transactions is determined by the fair value at the date when the grant is made using an appropriate valuation model. Further details are given in Note 37(iv).

That cost is recognised, together with a corresponding increase in share-based payment (SBP) reserves in equity, over the period in which the performance and/or service conditions are fulfilled in employee benefits expense. The cumulative expense recognised for equity-settled transactions at each reporting date until the vesting date reflects the extent to which the vesting period has expired and the Company's best estimate of the number of equity instruments that will ultimately vest. The expense or credit in the statementRestated Consolidated Summary Statement of Profit and Loss for a period represents the movement in cumulative expense recognised as at the beginning and end of that period and is recognised in employee benefits expense.

Service and non-market performance conditions are not taken into account when determining the grant date fair value of awards, but the likelihood of the conditions being met is assessed as part of the Company's best estimate of the number of equity instruments that will ultimately vest. Market performance conditions are reflected within the grant date fair value. Any other conditions attached to an award, but without an associated service requirement, are considered to be non-vesting conditions. Non-vesting conditions are reflected in the fair value of an award and lead to an immediate expensing of an award unless there are also service and/or performance conditions.

No expense is recognised for awards that do not ultimately vest because non-market performance and/or service conditions have not been met. Where awards include a market or non-vesting condition, the transactions are treated as vested irrespective of whether the market or non-vesting condition is satisfied, provided that all other performance and/or service conditions are satisfied.

When the terms of an equity-settled award are modified, the minimum expense recognised is the grant date fair value of the unmodified award, provided the original vesting terms of the award are met. An additional expense, measured as at the date of modification, is recognised for any modification that increases the total fair value of the share-based payment transaction, or is otherwise beneficial to the employee. Where an award is cancelled by the entity or by the counterparty, any remaining element of the fair value of the award is expensed immediately through profit or loss.

The dilutive effect of outstanding options is reflected as additional share dilution in the computation of diluted earnings per share.

#### h. Provisions

A provision is recognised if, as a result of a past event, the Group has a present legal or constructive obligation that can be estimated reliably, and it is probable that an outflow of economic benefits will be required to settle the obligation. Provisions are determined by discounting the expected future cash flows (representing the best estimate of the expenditure required to settle the present obligation at the balance sheet date) at a pre-tax rate that reflects current market assessments of the time value of money and the risks specific to the liability. The unwinding of the discount is recognised as finance cost. Expected future losses are not provided for.

# i. Financial guarantee contracts

Financial guarantee contracts are recognised as a deemed equity contribution if no premium was paid when guarantee is received. Deemed equity contribution is initially measured at fair value.

The fair value of financial guarantees is determined as the present value of the difference in net cash flows between the contractual payments under the debt instrument and the payments that would be required without the guarantee, or the estimated amount that would be payable to a third party for assuming the obligations.

# j. Contingent liabilities and contingent assets

A contingent liability exists when there is a possible but not probable obligation, or a present obligation that may, but probably will not, require an outflow of resources, or a present obligation whose amount cannot be estimated reliably. Contingent liabilities do not warrant provisions, but are disclosed unless the possibility of outflow of resources is remote.

Contingent assets usually arise from unplanned or other unexpected events that give rise to the possibility of an inflow of economic benefits to the entity. Contingent assets are recognized when the realisation of income is virtually certain, then the related asset is not a contingent asset and its recognition is appropriate.

A contingent asset is disclosed where an inflow of economic benefits is probable.

# k. Commitments

Commitments include the amount of purchase order (net of advances) issued to parties for completion of assets. Provisions, contingent liabilities, contingent assets and commitments are reviewed at each reporting date.

## 1. Revenue from contract with customers

The Group earns revenue primarily from trading of watches, accessories and luxury items, marketing and support services and rendering of related after sale services. The Group has generally concluded that it is the principal in its revenue arrangement because it typically controls goods or services before transferring them to the customers.

Revenue is recognized upon transfer of control of promised products sold or services to customers in an amount that reflects the consideration the Group expects to receive in exchange for those products or services. To recognize revenues, the Group applies the following five step approach: (1) identify the contract with a customer, (2) identify the performance obligations in the contract, (3) determine the transaction price, (4) allocate the transaction price to the performance obligations in the contract, and (5) recognize revenues when a performance obligation is satisfied.

At contract inception, the Group assesses its promise to transfer products or services to a customer to identify separate performance obligations. The Group applies judgement to determine whether each product or services promised to a customer are capable of being distinct, and are distinct in the context of the contract, if not, the promised product or services are combined and accounted as a single performance obligation. The Group allocates the arrangement consideration to separately identifiable performance obligation based on their relative stand-alone selling price or residual method. Stand-alone selling prices are determined based on sale prices for the components when it is regularly sold separately, in cases where the Group is unable to determine the stand-alone selling price the Group uses third-party prices for similar deliverables or the Group uses expected cost plus margin approach in estimating the stand-alone selling price.

For performance obligations where control is transferred over time, revenues are recognized by measuring progress towards completion of the performance obligation. The selection of the method to measure progress towards completion requires judgment and is based on the nature of the promised products or services to be provided.

The method for recognizing revenues and costs depends on the nature of the products sold and services rendered.

# Sale of goods

Revenue on sale of goods is recognized when the customer obtains control of the specified goods. The Group considers whether there are other promises in the contract that are separate performance obligations to which a portion of the transaction price needs to be allocated (e.g., warranties, customer loyalty points).

#### Variable Consideration

If the consideration in a contract includes the variable amount, the Group estimates the amount of consideration to which it will be entitled in exchange for transferring the goods to the customer. The variable consideration is estimated at contract inception and constrained until it is highly probable that a significant revenue reversal in the amount of cumulative revenue recognised will not occur when the associated uncertainty with the variable consideration is subsequently resolved. Some contracts for the sale of goods provide the customers with a right of return the goods within a specified period.

The Group uses the expected value method to estimate the variable consideration given the large number of contracts that have similar characteristics. The Group then applies the requirements on constraining estimates of variable consideration in order to determine the amount of variable consideration that can be included in the transaction price. A refund liability is recognized for the goods that are expected to be returned (i.e., the amount not included in the transaction price). A right of return asset (and corresponding adjustment to cost of sales) is also recognised for the right to recover the goods from a customer.

# Right of return assets

A right-of-return asset is recognised for the right to recover the goods expected to be returned by customers. The asset is measured at the former carrying amount of the inventory, less any expected costs to recover the goods and any potential decreases in value. The Group updates the measurement of the asset recorded for any revisions to its expected level of returns, as well as any additional decreases in the value of the returned products.

#### Refund liabilities

A refund liability is recognised for the obligation to refund some or all of the consideration received (or receivable) from the customer. The Group's refund liabilities arise from customers' right of return. The Group updates its estimates of refund liabilities (and the corresponding change in the transaction price) at the end of each reporting period.

# Customer loyalty programmes

For customer loyalty programmes, the fair value of the consideration received or receivable in respect of initial sale is allocated between the award credits and the other components of the sale. The amount allocated to award credits is deferred and is recognised as revenue when the award credits are redeemed and the Group has fulfilled its obligations to supply the discounted products under the terms of the programme or when it is no longer probable that the award credits will be redeemed.

#### Cost to obtain a contract

The group pays sales incentive to its employees for each contract that they obtain for sale of watches, accessories and luxury items. Sales incentive are immediately recognised as an expense and included as part of employee benefits.

# Sale of services

Revenue from services rendered is recognised in Restated Consolidated Summary Statement of Profit and Loss as they are rendered based on agreements/ arrangements with the concerned parties, and recognised net of goods and services tax/ applicable taxes.

#### Contract balances

#### Trade Receivable

A receivable is recognised if an amount of consideration that is unconditional (i.e. only the passage of time is required before payment of the consideration is due). Refer to accounting policies of financial assets in Section of Financial instruments – initial recognition and subsequent measurement.

#### Contract liabilities

A contract liability is recognised if a payment is received or a payment is due (whichever is earlier) from a customer before the Group transfers the related goods or services. Contract liabilities are recognised as revenue when the Group performs under the contract (i.e. transfers control of the related goods or services to the customer).

# m. Recognition of interest income or expense

Interest income or expense is recognised using the effective interest method.

The 'effective interest rate' is the rate that exactly discounts the estimated future cash payments or receipts through the expected life of the financial instrument to:

- The gross carrying amount of the financial asset; or
- The amortised cost of the financial liability.

In calculating interest income and expense, the effective interest rate is applied to the gross carrying amount of the asset (when the asset is not credit-impaired) or to the amortised cost of the liability. However, for financial assets that have become credit-impaired subsequent to initial recognition, interest income is calculated by applying the effective interest rate to the amortised cost of the financial asset. If the asset is no longer credit-impaired, then the calculation of interest income reverts to the gross basis.

# n. Borrowing costs

Borrowing costs are interest and other costs (including exchange differences arising from foreign currency borrowings to the extent that they are regarded as an adjustment to interest costs) incurred by the Group in connection with the borrowing of funds. Borrowing costs directly attributable to acquisition or construction of an asset which necessarily take a substantial period of time to get ready for their intended use are capitalized as a part of cost of the asset. Other borrowing costs are recognised as an expense in the period in which they are incurred. Borrowing cost also includes exchange differences to the extent regarded as an adjustment to the borrowing costs.

#### o. Taxes

Income tax comprises current and deferred tax. It is recognised in Restated Consolidated Summary Statement of Profit and Loss except to the extent that it relates to a business combination or an item recognised directly in equity or in other comprehensive income.

# Current tax

Current tax comprises the expected tax payable or receivable on the taxable income or loss for the year and any adjustment to the tax payable or receivable in respect of previous years. The amount of current tax reflects the best estimate of the tax amount expected to be paid or received after considering the uncertainty, if any, related to income taxes. It is measured using tax rates (and tax laws) enacted or substantively enacted by the reporting date.

Current tax assets and current tax liabilities are offset only if there is a legally enforceable right to set off the recognised amounts, and it is intended to realise the asset and settle the liability on a net basis or simultaneously.

Current income tax relating to items recognized outside Restated Consolidated Summary Statement of Profit and Loss is recognized outside Restated Consolidated Summary Statement of Profit and Loss (either in other comprehensive income (OCI) or in equity). Current tax items are recognized in correlation to the underlying transaction either in OCI or directly in equity. Management periodically evaluates positions taken in the tax returns with respect to situations in which applicable tax regulations are subject to interpretation and considers whether it is probable that a taxation authority will accept an uncertain tax treatment. The Group shall reflect the effect of uncertainty for each uncertain tax treatment by using either most likely method or expected value method, depending on which method predicts better resolution of the treatment.

#### Deferred tax

Deferred tax is provided using the liability method on temporary differences between the carrying amounts of the assets and liabilities for financial reporting purposes and the corresponding amounts used for taxation purposes.

Deferred tax liabilities are recognized for all temporary differences, except when the deferred tax liability arises from the initial recognition of goodwill or an asset or liability in a transaction that is not a business combination and, at the time of the transaction, affects neither the accounting profit nor taxable profit or loss and In respect of taxable temporary differences associated with investments in subsidiaries, associates and interests in joint ventures, when the timing of the reversal of the temporary differences can be controlled and it is probable that the temporary differences will not reverse in the foreseeable future.

Deferred tax assets are recognised for all deductible temporary differences, the carry forward of unused tax credits and any unused tax losses. Deferred tax assets are recognised to the extent that it is probable that taxable profit will be available against which the deductible temporary differences, and the carry forward of unused tax credits and unused tax losses can be utilised, except when the deferred tax asset relating to the deductible temporary difference arises from the initial recognition of an asset or liability in a transaction that is not a business combination and, at the time of the transaction, affects neither the accounting profit nor taxable profit or loss and In respect of deductible temporary differences associated with investments in subsidiaries, associates and interests in joint ventures, deferred tax assets are recognised only to the extent that it is probable that the temporary differences will reverse in the foreseeable future and taxable profit will be available against which the temporary differences can be utilized.

The carrying amount of deferred tax assets is reviewed at each reporting date and reduced to the extent that it is no longer probable that sufficient taxable profit will be available to allow all or part of the deferred tax asset to be utilised. Unrecognised deferred tax assets are re-assessed at each reporting date and are recognised to the extent that it has become probable that future taxable profits will allow the deferred tax asset to be recovered.

Deferred tax assets and liabilities are measured at the tax rates that are expected to apply in the year when the asset is realized or the liability is settled, based on tax rates (and tax laws) that have been enacted or substantively enacted at the reporting date.

Deferred tax relating to items recognised outside Restated Consolidated Summary Statement of Profit and Loss is recognised outside Restated Consolidated Summary Statement of Profit and Loss (either in other comprehensive income or in equity). Deferred tax items are recognised in correlation to the underlying transaction either in OCI or directly in equity.

Tax benefits acquired as part of a business combination, but not satisfying the criteria for separate recognition at that date, are recognised subsequently if new information about facts and circumstances change. Acquired deferred tax benefits recognised within the measurement period reduce goodwill related to that acquisition if they result from new information obtained about facts and circumstances existing at the acquisition date. If the carrying amount of goodwill is zero, any remaining deferred tax benefits are recognised in OCI/ capital reserve depending on the principle explained for bargain purchase gains. All other acquired tax benefits realised are recognised in profit or loss.

The Group offsets deferred tax assets and deferred tax liabilities if and only if it has a legally enforceable right to set off current tax liabilities and assets and the deferred tax assets and deferred tax liabilities relate to income taxes levied by the same taxation authorities.

Sales tax/GST paid on acquisition of assets or on incurring expenses

Expenses and assets are recognised net of the amount of sales tax paid, except:

- When the tax incurred on a purchase of assets or services is not recoverable from the taxation authority, in which case, the tax paid is recognised as part of the cost of acquisition of the asset or as part of the expense item, as applicable.
- When receivables and payables are stated with the amount of tax included.

The net amount of tax recoverable from, or payable to, the taxation authority is included as part of receivables or payables in the balance sheet.

#### p. Leases

The group assesses at contract inception whether a contract is, or contains, a lease. That is, if the contract conveys the right to control the use of an identified asset for a period of time in exchange for consideration.

# Group as a lessee

The Group applies a single recognition and measurement approach for all leases, except for short-term leases and leases of low-value assets. The Group recognises lease liabilities to make lease payments and right-of-use assets representing the right to use the underlying assets.

# Right-of-use assets

The Group recognizes right-of-use assets at the commencement date of the lease (i.e. the date the underlying asset is available for use). Right-of-use assets are measured at cost, less any accumulated depreciation and accumulated impairment losses, and adjusted for any remeasurement of lease liabilities. The cost of right-of-use assets includes the amount of lease liabilities recognised, initial direct costs incurred, and lease payments made at or before the commencement date less any lease incentives received. Right-of-use assets are depreciated on a straight-line basis over the shorter of the lease term and the estimated useful lives of the assets, as follows:

# • Buildings 2 to 10 years

If ownership of the leased asset transfers to the Group at the end of the lease term or the cost reflects the exercise of a purchase option, depreciation is calculated using the estimated useful life of the asset.

The right-of-use assets are also subject to impairment. Refer to the accounting policies in Section (s) Impairment of non-financial assets.

#### Lease Liabilities

At the commencement date of the lease, the Group recognises lease liabilities measured at the present value of lease payments to be made over the lease term. The lease payments include fixed payments (including in substance fixed payments) less any lease incentives receivable, variable lease payments that depend on an index or a rate, and amounts expected to be paid under residual value guarantees. The lease payments also include the exercise price of a purchase option reasonably certain to be exercised by the Group and payments of penalties for terminating the lease, if the lease term reflects the Group exercising the option to terminate. Variable lease payments that do not depend on an index or a rate are recognised as expenses (unless they are incurred to produce inventories) in the period in which the event or condition that triggers the payment occurs.

In calculating the present value of lease payments, the Group uses its incremental borrowing rate at the lease commencement date because the interest rate implicit in the lease is not readily determinable. After the commencement

date, the amount of lease liabilities is increased to reflect the accretion of interest and reduced for the lease payments made. In addition, the carrying amount of lease liabilities is remeasured if there is a modification, a change in the lease term, a change in the lease payments (e.g. changes to future payments resulting from a change in an index or rate used to determine such lease payments) or a change in the assessment of an option to purchase the underlying asset.

Short-term leases and leases of low-value assets

The Group applies the short-term lease recognition exemption to its short-term leases of machinery and equipment (i.e. those leases that have a lease term of 12 months or less from the commencement date and do not contain a purchase option). It also applies the lease of low-value assets recognition exemption to leases of office equipment that are considered to be low value. Lease payments on short-term leases and leases of low-value assets are recognised as expense on a straight-line basis over the lease term. The Group applies the short-term lease recognition exemption to its short-term leases except in case of lease contracts with related parties since there exist economic incentive for the Group to continue using the leased premises for a period longer than the 11 months and considering the contract is with the related parties, it does not foresee non-renewal of the lease term for future periods, thus basis the substance and economics of the arrangements, management believes that under Ind AS 116, the lease terms in the arrangements with related parties have been determined considering the period for which management has an economic incentive to use the leased asset (i.e. reasonable certain to use the asset for the said period of economic incentive). Such assessment of incremental period is based on management assessment of various factors including the remaining useful life of the asset as on the date of transition. Lease payments on short-term leases and leases of low-value assets are recognised as expense on a straight-line basis over the lease term.

#### q. Financial instruments

A Financial instrument is any contract that gives rise to a financial asset of one entity and a financial liability or equity instrument of another entity.

#### Financial assets

Initial recognition and measurement

Financial assets are classified, at initial recognition, as subsequently measured at amortised cost, fair value through other comprehensive income (OCI), and fair value through profit or loss. The classification of financial assets at initial recognition depends on the financial asset's contractual cash flow characteristics and the Group's business model for managing them. With the exception of trade receivables that do not contain a significant financing component or for which the Group has applied the practical expedient, all financial assets are recognised initially at fair value plus, in the case of financial assets not recorded at fair value through profit or loss, transaction costs that are attributable to the acquisition of the financial asset. Trade receivables that do not contain a significant financing component or for which the Group has applied the practical expedient are measured at the transaction price determined under Ind AS 115. Refer to the accounting policies in section (l) Revenue from contracts with customers. In order for a financial asset to be classified and measured at amortised cost or fair value through OCI, it needs to give rise to cash flows that are 'solely payments of principal and interest (SPPI)' on the principal amount outstanding. This assessment is referred to as the SPPI test and is performed at an instrument level. Financial assets with cash flows that are not SPPI are classified and measured at fair value through profit or loss, irrespective of the business model.

The Group's business model for managing financial assets refers to how it manages its financial assets in order to generate cash flows. The business model determines whether cash flows will result from collecting contractual cash flows, selling the financial assets, or both. Financial assets classified and measured at amortised cost are held within a business model with the objective to hold financial assets in order to collect contractual cash flows while financial assets classified and measured at fair value through OCI are held within a business model with the objective of both holding to collect contractual cash flows and selling.

Purchases or sales of financial assets that require delivery of assets within a time frame established by regulation or convention in the market place (regular way trades) are recognised on the trade date, i.e. the date that the Group commits to purchase or sell the asset.

## Subsequent measurement

For purposes of subsequent measurement, financial assets are classified in four categories:

- Debt instruments at amortised cost
- Debt instruments at fair value through other comprehensive income (FVOCI)
- Debt instruments, derivatives and equity instruments at fair value through profit or loss (FVPL)
- Equity instruments measured at fair value through other comprehensive income (FVOCI)

# Debt instruments at amortised cost

A 'debt instrument' is measured at the amortised cost if the asset is held within a business model whose objective is to hold assets for collecting contractual cash flows, and contractual terms of the asset give rise on specified dates to cash flows that are solely payments of principal and interest (SPPI) on the principal amount outstanding.

After initial measurement, such financial assets are subsequently measured at amortised cost using the effective interest rate (EIR) method. The effective interest rate is the rate that exactly discounts estimated future cash payments or receipts through the expected life of the financial instrument to the gross carrying amount of the financial asset or the amortised cost of the financial liability. Amortised cost is calculated by taking into account any discount or premium on acquisition and fees or costs that are an integral part of the EIR. The EIR amortisation is included in other income in the Restated Consolidated Summary Statement of Profit and Loss. The losses arising from impairment are recognised in the Restated Consolidated Summary Statement of Profit and Loss.

#### Debt instrument at FVOCI

A 'debt instrument' is classified as at the FVOCI if the objective of the business model is achieved both by collecting contractual cash flows and selling the financial assets, and the asset's contractual cash flows represent SPPI.

Debt instruments included within the FVOCI category are measured initially as well as at each reporting date at fair value. Fair value movements are recognised in the other comprehensive income (OCI). On derecognition of the asset, cumulative gain or loss previously recognised in OCI is reclassified to the Restated Consolidated Summary Statement of Profit and Loss. Interest earned whilst holding FVTOCI debt instrument is reported as interest income using the EIR method.

# Debt instrument at FVPL

FVPL is a residual category for debt instruments. Any debt instrument, which does not meet the criteria for categorization as at amortised cost or as FVOCI, is classified as at FVPL. In addition, at initial recognition, the Group may irrevocably elect to designate a debt instrument, which otherwise meets amortised cost or FVOCI criteria, as at FVPL. However, such adoption is allowed only if doing so reduces or eliminates a measurement or recognition inconsistency (referred to as 'accounting mismatch').

Debt instruments included within the FVPL category are measured at fair value with all changes recognised in the Statement of Profit and Loss.

# Equity investments

All equity investments in scope of Ind AS 109 are measured at fair value. Equity instruments which are held for trading and contingent consideration recognised by an acquirer in a business combination to which Ind AS 103 applies are classified as at FVPL. For all other equity instruments, the Group may make an irrevocable adoption to present in other comprehensive income subsequent changes in the fair value. The Group makes such adoption on an instrument-by-instrument basis. The classification is made on initial recognition and is irrevocable.

If the Group decides to classify an equity instrument as at FVOCI, then all fair value changes on the instrument, excluding dividends, are recognised in the OCI. There is no recycling of the amounts from OCI to the Restated Consolidated Summary Statement of Profit and Loss, even on sale of investment. However, the Group may transfer the cumulative gain or loss to retained earnings.

Equity instruments included within the FVPL category are measured at fair value with all changes recognised in the Restated Consolidated Summary Statement of Profit and Loss.

# Impairment of financial assets

The Group recognises loss allowances for expected credit loss on financial assets measured at amortised cost. At each reporting date, the Group assesses whether financial assets carried at amortised cost are credit-impaired. A financial asset is 'credit-impaired' when one or more events that have detrimental impact on the estimated future cash flows of the financial assets have occurred.

Evidence that the financial asset is credit-impaired includes the following observable data:

- significant financial difficulty of the borrower or issuer;
- the breach of contract such as a default or being past due for 90 days or more;
- the restructuring of a loan or advance by the Group on terms that the Group would not consider otherwise:
- it is probable that the borrower will enter bankruptcy or other financial re-organisation; or
- the disappearance of active market for a security because of financial difficulties.

The Group measures loss allowances at an amount equal to lifetime expected credit losses, except for the following, which are measured as 12 month expected credit losses:

- Bank balances for which credit risk (i.e. the risk of default occurring over the expected life of the financial instrument) has not increased significantly since initial recognition.

Loss allowances for trade receivables are always measured at an amount equal to lifetime expected credit losses. Lifetime expected credit losses are the expected credit losses that result from all possible default events over the expected life of a financial instrument.

12-month expected credit losses are the portion of expected credit losses that result from default events that are possible within 12 months after the reporting date (or a shorter period if the expected life of the instrument is less than 12 months). In all cases, the maximum period considered when estimating expected credit losses is the maximum contractual period over which the Group is exposed to credit risk.

When determining whether the credit risk of a financial asset has increased significantly since initial recognition and when estimating expected credit losses, the Group considers reasonable and supportable information that is relevant and available without undue cost or effort. This includes both quantitative and qualitative information and analysis, based on the Group's historical experience and informed credit assessment and including forward looking information.

#### Measurement of expected credit losses

Expected credit losses are a probability-weighted estimate of credit losses. Credit losses are measured as the present value of all cash shortfalls (i.e. difference between the cash flow due to the Group in accordance with the contract and the cash flow that the Group expects to receive).

Presentation of allowance for expected credit losses in the balance sheet

Loss allowance for financial assets measured at the amortised cost is deducted from the gross carrying amount of the assets.

## Write-off

The gross carrying amount of a financial asset is written off (either partially or in full) to the extent that there is no realistic prospect of recovery. This is generally the case when the Group determines that the debtors do not have assets or sources of income that could generate sufficient cash flows to repay the amount subject to the write-off. However, financial assets that are written off could still be subject to enforcement activities in order to comply with the Group's procedure for recovery of amounts due.

# Derecognition of financial assets

A financial asset (or, where applicable, a part of a financial asset or part of a group of similar financial assets) is primarily derecognized (i.e. removed from the Group's balance sheet) when:

- The rights to receive cash flows from the asset have expired, or
- The Group has transferred its rights to receive cash flows from the asset or has assumed an obligation to pay the received cash flows in full without material delay to a third party under a 'pass-through' arrangement; and either (a) the Group has transferred substantially all the risks and rewards of the asset, or (b) the Group has neither transferred nor retained substantially all the risks and rewards of the asset, but has transferred control of the asset.

When the Group has transferred its rights to receive cash flows from an asset or has entered into a pass-through arrangement, it evaluates if and to what extent it has retained the risks and rewards of ownership. When it has neither transferred nor retained substantially all of the risks and rewards of the asset, nor transferred control of the asset, the Group continues to recognise the transferred asset to the extent of the Group's continuing involvement. In that case, the Group also recognises an associated liability. The transferred asset and the associated liability are measured on a basis that reflects the rights and obligations that the Group has retained.

#### Financial liabilities

Initial recognition and measurement

Financial liabilities are classified, at initial recognition, as financial liabilities at fair value through profit or loss, loans and borrowings, payables as appropriate.

All financial liabilities are recognised initially at fair value and, in the case of loans and borrowings and payables, net of directly attributable transaction costs.

The Group's financial liabilities include trade and other payables, loans and borrowings including bank overdrafts, financial guarantee contracts and derivative financial instruments.

Subsequent measurement

For purposes of subsequent measurement, financial liabilities are classified in two categories:

- Financial liabilities at fair value through profit or loss (FVPL)
- Financial liabilities at amortised cost (loans and borrowings)

A financial liability is classified as at FVPL if it is classified as held-for-trading, or it is a derivative or it is designated as such on initial recognition. Financial liabilities at FVPL are measured at fair value and net gains and losses, including any interest expense, are recognised in Restated Consolidated Summary Statement of Profit and Loss.

Other financial liabilities are subsequently measured at amortised cost using the effective interest method. Interest expense and foreign exchange gains and losses are recognised in Restated Consolidated Summary Statement of Profit and Loss. Any gain or loss on derecognition is also recognised in Restated Consolidated Summary Statement of Profit and Loss.

# Derecognition of financial liabilities

A financial liability is derecognised when the obligation under the liability is discharged or cancelled or expires. When an existing financial liability is replaced by another from the same lender on substantially different terms, or the terms of an existing liability are substantially modified, such an exchange or modification is treated as the derecognition of the original liability and the recognition of a new liability. The difference in the respective carrying amounts is recognised in the Restated Consolidated Summary Statement of Profit and Loss.

Derivative financial instruments

The Group uses various types of derivative financial instruments to hedge its currency and interest risk etc. Such derivative financial instruments are initially recognised at fair value on the date on which a derivative contract is entered into and are subsequently re-measured at fair value. Derivatives are carried as financial assets when the fair value is positive and as financial liabilities when the fair value is negative.

# Offsetting

Financial assets and financial liabilities are offset and the net amount presented in the Restated Consolidated Summary Statement of Assets and Liabilities when, and only when, the Group currently has a legally enforceable right to set off the amounts and it intends either to settle them on a net basis or to realise the asset and settle the liability simultaneously.

# r. Impairment of non-financial assets

The Group's non-financial assets other than inventories and deferred tax assets, are reviewed at each reporting date to determine if there is indication of any impairment. If any such indication exists, then the asset's recoverable amount is estimated. For impairment testing, assets that do not generate independent cash flows are grouped together into cash generating units (CGUs). Each CGU represents the smallest group of assets that generate cash inflows that are largely independent of the cash inflows of other assets or CGUs.

The recoverable amount of as CGU (or an individual asset) is the higher of its value in use and fair value less cost to sell. Value in use is based on the estimated future cash flows, discounted to their present value using a pre-tax discount rate that reflects current assessments of the time value of money and the risks specific to the CGU (or the asset).

The Group's corporate assets (e.g., central office building for providing support to various CGUs) do not generate independent cash inflows. To determine impairment of a corporate asset, recoverable amount is determined for the CGUs to which the corporate asset belongs.

An impairment loss is recognised whenever the carrying amount of an asset or its cash generating unit exceeds its recoverable amount. Impairment losses are recognised in Restated Consolidated Summary Statement of Profit and Loss. An impairment loss is reversed if there has been a change in the estimates used to determine the recoverable amount. Such a reversal is made only to the extent that the asset's carrying amount does not exceed the carrying amount that would have been determined net of depreciation or amortisation, if no impairment loss had been recognised.

# s. Foreign currency transactions

# Initial recognition

Transactions in foreign currencies are translated into the functional currency of the Group at the exchange rates at the dates of the transactions or an average rate if the average rate approximates the actual rate at the date of the transaction. The Restated consolidated summary statements are presented in INR, which is also the Parent Company's functional currency. Functional currency is the currency of the primary economic environment in which the Group operates and is normally the currency in which the Group primarily generates and expends cash.

#### Measurement at the reporting date

Monetary assets and liabilities denominated in foreign currencies are translated into the functional currency at the exchange rate at the reporting date. Exchange differences arising on settlement or translation of monetary items are recognised in Restated Consolidated Summary Statement of Profit and Loss.

Non-monetary assets and liabilities that are measured at fair value in a foreign currency are translated into the functional currency at the exchange rate when the fair value was determined. Non-monetary assets and liabilities that are measured based on historical cost in a foreign currency are translated at the exchange rate at the date of the initial transaction.

#### t. Operating segments

An operating segment is a component of the Group that engages in business activities from which it may earn revenues and incur expenses, including revenues and expenses that relate to transactions with any of the Group's other components, and for which discrete financial information is available. All operating segments' operating results are reviewed regularly by the Group's Chief Operating Decision Maker (CODM) to make decisions about resources to be allocated to the segments and assess their performance.

# u. Cash and cash equivalents

Cash and cash equivalent in the balance sheet comprise cash at banks and on hand and short-term deposits with an original maturity of three months or less, that are readily convertible to a known amount of cash and subject to an insignificant risk of changes in value.

For the purpose of the statement of cash flows, cash and cash equivalents consist of cash and short-term deposits, as defined above, net of outstanding bank overdrafts as they are considered an integral part of the Group's cash management.

# v. Cash flow statement

Cash flows are reported using the indirect method, whereby profit for the period is adjusted for the effects of transactions of a non-cash nature, any deferrals or accruals of past or future operating cash receipts or payments and item of income or expenses associated with investing or financing cash flows. The cash flows from operating, investing and financing activities of the Group are segregated.

# w. Earnings per share

Basic earnings/ (loss) per share are calculated by dividing the net profit/ (loss) for the year attributable to equity shareholders by the weighted average number of equity shares outstanding during the year. The weighted average number of equity shares outstanding during the year is adjusted for events of bonus issue and share split. For the purpose of calculating diluted earnings/ (loss) per share, the net profit or loss for the year attributable to equity shareholders and the weighted average number of shares outstanding during the year are adjusted for the effects of all dilutive potential equity shares.

## x. Measurement of fair values

The Group measures financial instruments, such as, derivatives at fair value at each balance sheet date.

Fair value is the price that would be received to sell an asset or paid to transfer a liability in an orderly transaction between market participants at the measurement date. The fair value measurement is based on the presumption that the transaction to sell the asset or transfer the liability takes place either:

- In the principal market for the asset or liability, or
- In the absence of a principal market, in the most advantageous market for the asset or liability

The principal or the most advantageous market must be accessible by the Group.

The fair value of an asset or a liability is measured using the assumptions that market participants would use when pricing the asset or liability, assuming that market participants act in their economic best interest.

A fair value measurement of a non-financial asset takes into account a market participant's ability to generate economic benefits by using the asset in its highest and best use or by selling it to another market participant that would use the asset in its highest and best use.

The Group uses valuation techniques that are appropriate in the circumstances and for which sufficient data are available to measure fair value, maximising the use of relevant observable inputs and minimising the use of unobservable inputs.

All assets and liabilities for which fair value is measured or disclosed in the financial statements are categorised within the fair value hierarchy, described as follows, based on the lowest level input that is significant to the fair value measurement as a whole:

- Level 1 Quoted (unadjusted) market prices in active markets for identical assets or liabilities
- Level 2 Valuation techniques for which the lowest level input that is significant to the fair value measurement is directly or indirectly observable
- Level 3 Valuation techniques for which the lowest level input that is significant to the fair value measurement is unobservable

For assets and liabilities that are recognised in the financial statements on a recurring basis, the Group determines whether transfers have occurred between levels in the hierarchy by re-assessing categorisation (based on the lowest level input that is significant to the fair value measurement as a whole) at the end of each reporting period.

For the purpose of fair value disclosures, the Group has determined classes of assets and liabilities on the basis of the nature, characteristics and risks of the asset or liability and the level of the fair value hierarchy as explained above.

Further information about the assumptions made in measuring fair values used in preparing these Restated Consolidated Summary Statements is included in the respective notes.

# y. Convertible preference shares

Convertible preference shares are separated into liability and equity components based on the terms of the contract.

On issuance of the convertible preference shares, the fair value of the liability component is determined using a market rate for an equivalent non-convertible instrument. This amount is classified as a financial liability measured at amortised cost (net of transaction costs) until it is extinguished on conversion or redemption.

The remainder of the proceeds is allocated to the conversion option that is recognised and included in equity since conversion option meets Ind AS 32 criteria for fixed to fixed classification. Transaction costs are deducted from equity, net of associated income tax. The carrying amount of the conversion option is not remeasured in subsequent years.

Transaction costs are apportioned between the liability and equity components of the convertible preference shares based on the allocation of proceeds to the liability and equity components when the instruments are initially recognised.

# 2.1 Principal Components of Statement of Profit and Loss

# Total Income

Our total income comprises revenue from operations and other income.

*Revenue from operations:* Revenue from operations comprises income from the sale of products, sale of services and other operating revenues.

Other income: Other income primarily comprises Interest income under effective interest rate method on fixed deposits and Security deposits at amortised cost, provisions/liabilities no longer required written back, provision for doubtful debts written back, profit on sale of property, plant & equipment, rent waiver on lease liabilities and miscellaneous income.

# **Total Expenses**

Expenses consist of purchase of stock-in-trade, changes in inventory of stock-in-trade, employee benefits expense, depreciation and amortization expense, finance costs and other expenses.

*Purchases of stock-in-trade*: Purchases of stock-in-trade relates to costs incurred for the procurement of inventories primarily comprising premium and luxury watches and other related luxury products.

Changes in inventory of stock-in-trade: Changes in inventory of stock-in-trade comprises net increase or decrease in the inventory of stock-in-trade.

*Employee benefits expense*: Employee benefits expense comprise salaries, wages and bonus, contribution to provident and other funds, share based payments and staff welfare expenses.

*Finance costs*: Financial cost comprises interest expense on financial liabilities; interest accrued on lease liabilities, interest on delay in deposit of income tax and other borrowing cost.

Depreciation and amortization expense: Depreciation and amortization expense relate to depreciation of property, plant and equipment, depreciation on right-of-use assets and amortization of intangible assets. Intangible assets include our business intelligence, website and computer software.

Other expenses: Other expenses primarily comprise expenses relating to rent, rates & taxes, legal and professional fees, advertisement and sales promotion, printing & stationery, power and fuel, repairs & maintenance others, travelling and conveyance, telephone and telex, postage and telegram, insurance, recruitment expenses, service cost expenses, director seating fees, bank charges and miscellaneous expenses.

# Tax Expense

Tax expense consists of current tax and deferred tax.

# **Results of Operations**

The following table sets forth selected financial data from our restated consolidated statement of profit and loss for Fiscal 2019, 2020 and 2021, and six months period ended September 30, 2021, the components of which are also expressed as a percentage of total income for such years.

(₹ in lakhs)

Particulars Six months period ended 30 September 2021			r ended h 31, 2021	Year ended March 31, 2020		Year ended March 31, 2019		
	Amount	% of Total Income	Amount	% of Total Income	Amount	% of Total Income	Amount	% of Total Income
Revenue from operations	22,331.40	96.73%	38,657.07	95.89%	45,784.91	99.32%	44,352.90	99.65%
Other income	754.60	3.27%	1,657.16	4.11%	315.65	0.68%	156.73	0.35%
Total Income (I)	23,086.00	100.00%	40,314.23	100.00%	46,100.56	100.00%	44,509.63	100.00%
Expenses								
Purchase of stock-in-trade	17,547.53	76.01%	26,084.91	64.70%	34,205.38	74.20%	34,988.34	78.61%
Changes in inventory of stock-in-trade	(1,374.69)	-5.95%	2,081.89	5.16%	(1,302.07)	-2.82%	(3,453.65)	-7.76%
Employee benefits expense	1,928.78	8.35%	2,920.31	7.24%	3,317.02	7.20%	3,312.52	7.44%
Finance costs	760.34	3.29%	1,698.21	4.21%	1,962.89	4.26%	1,611.95	3.62%
Depreciation and amortization expense	1,440.67	6.24%	3,135.91	7.78%	3,278.90	7.11%	2,566.21	5.77%
Other expenses	2,276.82	9.86%	3,596.77	8.92%	4,406.44	9.56%	3,836.47	8.62%
Total expenses (II)	22,579.45	97.81%	39,518.00	98.02%	45,868.56	99.50%	42,861.84	96.30%
Restated profit before share of joint venture and tax (III= I-II)	506.55	2.19%	796.23	1.98%	232.00	0.50%	1,647.79	3.70%
Share of Profit/(Loss) of joint venture (net of income tax) (IV)	(7.00)	-0.03%	13.50	0.03%	(33.43)	-0.07%	-	0.00%
Restated Profit before tax (V= III-IV)	499.55	2.16%	809.73	2.01%	198.57	0.43%	1,647.79	3.70%
Tax expense, comprising:								
- Current tax	193.83	0.84%	289.43	0.72%	319.41	0.69%	983.68	2.21%
- Deferred tax (credit)/charge	(69.69)	-0.30%	(58.23)	-0.14%	12.56	0.03%	(324.77)	-0.73%
Total tax expense (VI)	124.14	0.54%	231.20	0.57%	331.97	0.72%	658.91	1.48%
Restated Profit/(loss) for the period / year (VII = V-VI)	375.41	1.63%	578.53	1.44%	(133.40)	-0.29%	988.88	2.22%
Other comprehensive income								
Items that will not be reclassified to profit or loss								
- Re-measurement of loss on defined benefit plans	(3.53)	-0.02%	(4.99)	-0.01%	(2.85)	-0.01%	(29.76)	-0.07%

(₹ in lakhs)

Particulars	Six months period ended September 30, 2021		Year ended March 31, 2021		Year ended March 31, 2020		Year ended March 31, 2019	
	Amount	% of Total Income		% of Total		% of Total		% of Total
			Amount	Income	Amount	Income	Amount	Income
- Income tax relating to items that will not be	0.91	0.00%	1.04	0.00%	0.72	0.00%	10.40	0.02%
re-classified to profit and loss								
Restated other comprehensive (loss) for the	(2.62)	-0.01%	(3.95)	-0.01%	(2.13)	0.00%		-0.04%
period / year							(19.36)	
Restated total comprehensive Income/(loss)	372.79	1.61%	574.58	1.43%		-0.29%	969.52	2.18%
for the period / year					(135.53)			
Restated earnings/loss per equity share								
Basic (₹)*	2.06		3.18		(0.75)		5.22	
Diluted (₹)*	2.06		3.15		(0.75)		5.22	

<sup>\*</sup>not annualized for six months period ended September 30, 2021.

# Six months period ended September 30, 2021

#### **Total Income**

Our total income was ₹23,086.00 lakhs for six months period ended September 30, 2021, primarily driven by organic growth in business.

# Revenue from operations

Our revenue from sale of products (net of applicable tax) stood at ₹ 22,232.60 lakhs for six months period ended September 30, 2021 representing 96.30% of our Total Income for the six months period ended September 30, 2021.

Our revenue from sale of services stood at ₹ 98.80 lakhs for six months period ended September 30, 2021 representing 0.43% of our Total Income for the six months period ended September 30, 2021.

#### Other income

Our other income stood at ₹754.60 lakhs for six months period ended September 30, 2021 representing 3.27% of our Total Income for the six months period ended September 30, 2021.

#### **Total Expenses**

Our total expenses stood at ₹22,579.45 lakhs for six months period ended September 30, 2021, representing 97.81% of our Total Income for the six months period ended September 30, 2021.

# Purchase of stock-in-trade

Purchase of stock in trade for the six-month period ended September 30, 2021 stood at ₹ 17,547.53 lakhs, representing 76.01% of our Total Income for the six months period ended September 30, 2021.

#### Changes in inventory of stock-in-trade

Changes in inventory of stock-in-trade for the six-month period ended September 30, 2021 stood at  $\mathbb{Z}(1,374.69)$  lakhs, representing (5.95)% of our Total Income for the six months period ended September 30, 2021. For the six-month period ended September 30, 2021, inventory at the beginning of the period  $\mathbb{Z}(1,777.12)$  lakhs and inventory at the end of the period of  $\mathbb{Z}(1,151.81)$  lakhs.

# Employee benefits expense

Our employee benefit expenses for the six months period ended September 30, 2021 stood at ₹ 1,928.78 lakhs, representing 8.35% of our Total Income for the six months period ended September 30, 2021 consisted primarily of expenses towards salaries, wages and bonus of ₹ 1,793.67 lakhs along with contribution to provident and other funds of ₹ 91.49 lakhs, share based payments of ₹ (9.41) lakhs and staff welfare expense of ₹ 53.03 lakhs. As on September 30, 2021, we had 386 employees on our rolls, which had increased from 372 employees on our rolls as of March 31, 2021.

# Finance costs

Our finance costs for the six months period ended September 30, 2021 stood at ₹ 760.34 lakhs representing 3.29% of our total Income for the period. This consisted primarily of interest expense on financial liabilities of ₹ 255.88 lakhs, and ₹ 496.08 lakhs towards interest on lease liabilities and our other borrowing cost for the six months period ended September 30, 2021 was ₹ 5.77 lakhs.

#### Depreciation and amortization expense

Our depreciation and amortization expenses for the six-month period ended September 30, 2021 stood at ₹1,440.67 lakhs representing 6.24% of our Total Income for the period. These mainly consist of depreciation of property, plant and equipment of ₹297.08 lakhs and amortization of intangible assets of ₹8.51 lakhs and depreciation of right to use assets amounting to ₹1,135.08 lakhs.

# Other expenses

Our other expenses for the six-month period ended September 30, 2021 were ₹ 2,276.82 lakhs. Representing 9.86% of our Total Income for the period These primarily comprise advertisement and sales promotion expense of ₹ 952.68 lakhs, repair and maintenance-other expense of ₹ 252.37 lakhs, bank charges of ₹ 191.99 lakhs, postage and telegram of ₹97.20 lakhs, legal and professional fees of ₹72.84 lakhs, travelling and conveyance of ₹90.41 lakhs and rent of ₹ 199.21 lakhs.

# Profit before tax

Primarily on account of the reasons described above, our restated profit before tax stood at ₹ 499.55 lakhs for the six months period ended September 30, 2021, which was 2.16% of our Total Income for the six-month period ended September 30, 2021.

# Tax expense

Our tax expense for the six-month period ended September 30, 2021 was ₹ 124.14 lakhs which was 0.54% of our Total Income for the six months period ended September 30, 2021. It comprised current tax of ₹ 193.83 lakhs and deferred tax credit of ₹ (69.69) lakhs. Deferred tax expense represent changes in deferred tax assets and deferred tax liabilities.

# Profit for the period

On account of the above, our restated profit for the period was ₹ 375.41 lakhs for the six-month period ended September 30, 2021, which was 1.63% of our Total Income for the six months period ended September 30, 2021.

# Fiscal 2021 compared to Fiscal 2020

Because of the disproportionate impact of Covid-19 on both Fiscals, the figures for Fiscal 2021 are not comparable to those for Fiscal 2020.

Our results of operations for the Fiscal 2021 were particularly affected by the following factors:

- We had experienced the loss of business days during the first two quarters of Fiscal 2021 due to lockdown restrictions imposed by the Government Agencies on account of the Covid-19 pandemic.
- Despite the adverse conditions on account of the Covid-19 pandemic, we continued to maintain the same level of ineluctable fixed overheads. Because of the budgetary constraints of our customers and imposition of lockdown, there were delays in decision making by several customers, thereby having an adverse effect on our business during the first two quarters of Fiscal 2021.

## **Total Income**

Our total income decreased by 12.55 % to ₹ 40,314.23 lakhs in Fiscal 2021 from ₹ 46,100.56 lakhs in Fiscal 2020. The decrease was primarily attributable to loss of revenue due to lockdown restrictions imposed by the Government Agencies on account of Covid-19 in the first two quarters of Fiscal 2021.

Revenue from Operations

Our revenue from the sale of products (net of applicable tax) decreased by 14.97% to ₹ 38,184.91 lakhs in Fiscal 2021 from ₹ 44,905.72 lakhs in Fiscal 2020. This decrease was primarily attributable to loss of revenue due to lockdown restrictions imposed by the Government Agencies on account of the Covid-19 pandemic in the first two quarters of Fiscal 2021

Our revenue from the sale of services decreased by 46.30% to ₹ 472.16 lakhs in Fiscal 2021 from ₹ 879.19 lakhs in Fiscal 2020. This decrease was primarily attributable to a decrease in business promotion services to brands on account of the Covid-19 pandemic.

#### Other Income

• Our other income increased by 425.00% to ₹ 1,657.16 lakhs in Fiscal 2021 from ₹ 315.65 lakhs in Fiscal 2020. This increase was primarily attributable to rent waiver on lease liabilities on account of the Covid-19 pandemic.

# **Total Expenses**

Our total expenses decreased by 13.85% to ₹39,518.00 lakhs for Fiscal 2021 from ₹45,868.56 lakhs for Fiscal 2020, primarily due to decrease in the purchase of stock-in-trade, changes in inventory of stock-in-trade corresponding to a decrease in sales, employee benefits expense and other expenses.

Purchase of stock-in-trade and changes in inventory of stock-in-trade

Our cost of goods sold comprises purchase of stock-in-trade and changes in inventory of stock-in-trade. The purchase of stock-in-trade decreased by 23.74% to ₹ 26,084.91 lakhs for Fiscal 2021 from ₹ 34,205.38 lakhs for Fiscal 2020 and changes in inventory of stock-in-trade increased to ₹ 2,081.89 lakhs for Fiscal 2021 from ₹ (1,302.07) lakhs for Fiscal 2020. Primarily due to corresponding decrease in sales on account of Covid-19 pandemic.

Employee benefits expense

Employee benefit expense decrease by 11.96%% to ₹ 2,920.31 lakhs for the Fiscal 2021 from ₹ 3,317.02 lakhs for the Fiscal 2020, primarily due to decrease in sales on account of Covid-19 pandemic and a corresponding decrease/reduction in the remuneration paid to the employees.

Finance costs

Our finance costs decreased by 13.48% to ₹ 1,698.21 lakhs in Fiscal 2021 from ₹ 1,962.89 lakhs in Fiscal 2020. This decrease was primarily attributable to decrease in short-term borrowings.

Depreciation and amortization expense

Our depreciation and amortization expense decreased by 4.36% to ₹ 3,135.91 lakhs in Fiscal 2021 from ₹ 3,278.90 lakhs in Fiscal 2020. This decrease was primarily attributable to depreciation of right-of-use of assets.

Other expenses

Our other expenses decreased by 18.37% to ₹ 3,596.77 lakhs in Fiscal 2021 from ₹ 4,406.44 lakhs in Fiscal 2020. This decrease was primarily on account of decrease in travelling and conveyance, bank charges, foreign exchange loss, legal and professional fees and others.

# Profit before tax

Primarily on account of the reasons described above, our restated profit before tax increased by 307.78 % to ₹ 809.73 lakhs in Fiscal 2021 from ₹ 198.57 lakhs in Fiscal 2020.

# Tax expense

Our total tax expenses decreased by 30.36% to ₹ 231.20 lakhs for the Fiscal 2021 from ₹ 331.97 lakhs for the Fiscal 2020 due to decrease in deferred tax expenses primarily on account of right-of-use assets.

# Profit/(loss) for the year

Our restated Profit for the period, increased to ₹ 578.53 lakhs in Fiscal 2021 from ₹ (133.40) lakhs in Fiscal 2020, as a result of the factors described above.

# Fiscal 2020 compared to Fiscal 2019

Our results of operations for the Fiscal 2020 were affected in the last quarter of the Fiscal 2020 due to the following factors:

- Due to the outbreak of Covid-19 pandemic in different countries during the last quarter of Fiscal 2020, the logistics were affected along with our ability to deliver to our customers and realize revenue.
- Due to imposition of a complete lockdown in the second half of March 2020 in India as well as in overseas locations, the business almost came to a standstill in the second fortnight of March 2020.

#### Total Income

Our total income increased by 3.57% to ₹ 46,100.56 lakhs in Fiscal 2020 from ₹ 44,509.63 lakhs in Fiscal 2019. This increase was primarily due to increase in sale of services, new store openings and addition of few new brands in Fiscal 2020.

# Revenue from Operations

Our revenue from sale of products (net of applicable taxes) increased by 2.66% to ₹ 44,905.72 lakhs in Fiscal 2020 from ₹ 43,744.10 lakhs in Fiscal 2019. This increase was primarily attributable to increase in sales on account of new store openings and addition of few new brands in Fiscal 2020.

Our revenue from sale of services increased by 60.68% to ₹879.19 lakhs in Fiscal 2020 from ₹547.16 lakhs in Fiscal 2019. This increase was primarily attributable to increase in sale of services.

# Other Income

Our other income increased by 101.40% to ₹315.65 lakhs in Fiscal 2020 from ₹156.73 lakhs in Fiscal 2019. This increase was primarily attributable to miscellaneous Income and provisions/liabilities no longer required written back.

# **Total Expenses**

Our total expenses increased by 7.01% to ₹ 45,868.56 lakhs for the Fiscal 2020 from ₹ 42,861.84 lakhs for the Fiscal 2019, primarily due to increase in finance costs, depreciation and amortization expense and other expenses.

Purchase of stock-in-trade and changes in inventories of stock-in-trade

Our purchase of stock-in-trade decreased by 2.24% to ₹ 34,205.38 lakhs for the Fiscal 2020 from ₹ 34,988.34 lakhs for the Fiscal 2019 and changes in inventory of stock-in-trade increased by 62.30% to ₹ (1,302.07) lakhs for the Fiscal 2020 from ₹ (3,453.65) lakhs for the Fiscal 2019 primarily due to increase in the revenue from operations

Employee benefits expense

Our employee benefits expense marginally increased by 0.14% to ₹ 3,317.02 lakhs in Fiscal 2020 from ₹ 3,312.52 lakhs in Fiscal 2019 due to certain new hirings.

# Finance costs

Our finance costs increased by 21.77% to ₹ 1,962.89 lakhs in Fiscal 2020 from ₹ 1,611.95 lakhs in Fiscal 2019. This increase was primarily attributable to interest on lease liabilities and interest expense on financial liabilities.

#### Depreciation and amortization expense

Our depreciation and amortization expense increased by 27.77% to ₹ 3,278.90 lakhs in Fiscal 2020 from ₹ 2,566.21 lakhs in Fiscal 2019. This increase was primarily attributable to depreciation of right-of-use of assets and depreciation of property, plant and equipment.

# Other expenses

Our other expenses increased by 14.86% to ₹ 4,406.44 lakhs in Fiscal 2020 from ₹ 3,836.47 lakhs in Fiscal 2019. This increase was primarily attributable to increase in running expenses of the stores and advertisement and sales promotion and service tax expenses.

#### Profit before tax

Primarily on account of the reasons described above, our restated profit before tax decreased by 87.95% to ₹ 198.57 lakhs in Fiscal 2020 from ₹ 1,647.79 lakhs in Fiscal 2019.

# Tax expense

Our total tax expenses decreased by 49.62% to  $\stackrel{?}{\sim} 331.97$  lakhs for Fiscal 2020 from  $\stackrel{?}{\sim} 658.91$  lakhs for Fiscal 2019 due to decreased taxable income and cascading impact of the reduction in the corporate tax rate. Our effective tax rate was 34.94% and 25.17% for Fiscal 2020 and 2019, respectively.

# Profit/(loss) for the period

Our Restated Profit/(loss) for the period, decreased to ₹ (133.40) lakhs in Fiscal 2020 from ₹988.88 lakhs in Fiscal 2019, as a result of increase in new store opened during the year which takes some time to mature.

# **Liquidity and Capital Resources**

Historically, our primary liquidity and capital requirements have been to finance our capital expenditure and working capital needs for our operations. We have met these requirements through cash flows from operations, equity infusions from shareholders and borrowings. As of September 30, 2021, we had ₹ 3,193.51 lakhs in cash and cash equivalents, ₹ 724.31 lakhs in other bank balances (other than cash and cash equivalents) and ₹ 618.13 lakhs in trade receivables.

We believe that after considering the expected cash to be generated from operations, our borrowings and the proceeds from the Offer, we will have sufficient liquidity for our present requirements and anticipated requirements for capital expenditure and working capital for the next 12 months.

In the Fiscals 2019, 2020 and 2021, and for the six months period ended September 30, 2021, our total liabilities based on our Restated Consolidated Summary Statements amounted to ₹23,852.13 lakhs, ₹27,208.87 lakhs, ₹23,643.02 lakhs, and ₹25,574.43 lakhs, respectively.

There has been no incident of default of loans by the Company in the Fiscals 2019, 2020 and 2021, and during the six months period ended September 30, 2021. We have availed the permitted moratorium for some of our borrowings pursuant to the Reserve Bank of India circular dated March 27, 2020 which permitted the lenders to allow a moratorium for three months of equated monthly instalments, falling due between March 01, 2020 and May 31, 2020 (later extended by an additional three months up to August 31, 2020).

Our Company has been rated by ICRA Limited for its banking facilities. Set out below are the details of our current ratings:

Instrument	Rating Agency	Rating	Outlook	Date of Rating	Remarks
				Letter	
Short-Term Bank Facilities	ICRA Limited	ICRA	Positive	December 8,	It includes
		BBB+		2021	Working
		(Positive)			Capital (Fund
					Based and
					Non- Fund
					Based)

In order to mitigate the impact of the Covid-19 pandemic on our operations, we have proactively taken various steps such as reducing some of our administrative and other fixed expenses and arranging for additional liquidity through working capital loans to manage our expenses and liquidity.

# **Cash Flows**

The following table sets forth selected information from our statement of cash flows for the periods indicated:

(₹ in lakhs)

Particulars	Six months period ended September 30, 2021	Financial Year 2021	Financial Year 2020	Financial Year 2019
Net cash flow from/(used in) operating activities	2,446.20	6,346.82	3,698.32	(115.64)
Net cash (used in) investing activities	(923.24)	(1,003.68)	(1,456.10)	(1,190.24)
Net cash flow from / (used in) financing activities	(160.28)	(4,495.91)	(2,015.38)	1,333.73
Net increase in cash and cash equivalents	1,362.68	847.23	226.84	27.85

# Cash flow from operating activities

Net cash flow from operating activities for the six months period ended September 30, 2021, was ₹2,446.20 lakhs. Though our restated profit before tax was ₹499.55 lakhs, we had cash generated from operations before working capital changes of ₹1,973.31 lakhs, primarily due to adjustments for depreciation and amortization expense of ₹1,440.67 lakhs and interest expense of ₹754.57 lakhs, which was partially offset by rent waiver on lease liabilities of ₹531.15 lakhs and interest income of ₹106.71 lakhs. Net cash generated from working capital changes are mainly attributable to increase in trade payable by ₹ 1,178.66 lakhs, decrease in trade receivables by ₹606.94 lakhs, and decrease in other financial assets by ₹272.47 lakhs, which was partially offset by increase in inventories by ₹1,374.69 lakhs, increase in other assets by ₹(105.59) lakhs and income tax paid (net) ₹(191.37) lakhs.

Net cash flow from operating activities for Fiscal 2021, was ₹6,346.82 lakhs. Though our restated profit before tax was ₹809.73 lakhs, we had cash generated from operations before working capital changes of ₹4,019.10 lakhs, primarily due to adjustments for depreciation and amortization expenses of ₹3,135.91 lakhs and interest expenses of ₹1,689.95 lakhs, which was partially offset by rent waiver on lease liabilities of ₹(1402.22) lakhs and interest income of ₹(110.34) lakhs. Net cash generated from working capital changes are mainly attributable to decrease in inventories by ₹2,081.89 lakhs, decrease in other assets by ₹808.79 lakhs, and decrease in other financial assets by ₹190.49lakhs which was partially offset by increase in trade receivables by ₹(315.19) lakhs, decrease in other financial liabilities by ₹(125.14) lakhs and income tax paid (net) of ₹(272.13) lakhs

Net cash flow from operating activities for Fiscal 2020, was ₹ 3,698.32 lakhs. Though our restated profit before tax was ₹198.57 lakhs, we had cash generated from operations before working capital changes of ₹5,476.21 lakhs,

primarily due to adjustments for depreciation and amortization expenses of ₹3,278.90 lakhs and interest expenses of ₹1,962.89 lakhs, which was partially offset by provisions/liabilities no longer required written back of ₹(110.59) lakhs and interest income of ₹(113.93) lakhs. Net cash used in working capital changes are mainly attributable to increase in inventories by ₹(1,302.07) lakhs, increase in trade receivables by ₹(152.10) lakhs, increase in other financial assets by ₹(347.07) lakhs, and increase in other assets by ₹(477.07) lakhs, which was partially offset by increase in trade payable by ₹426.32 lakhs, increase in other current liabilities by ₹501.35 lakhs and income tax paid(net) ₹(610.23) lakhs.

Net cash used in operating activities for Fiscal 2019, was  $\[ 15.64 \]$  lakhs. Though our restated profit before tax was  $\[ 1.647.79 \]$  lakhs, we had cash generated from operations before working capital changes of  $\[ 5.678.08 \]$  lakhs, primarily due to adjustments for depreciation and amortization expenses of  $\[ 5.66.21 \]$  lakhs and finance costs of  $\[ 1.611.95 \]$  lakhs, which was partially offset by provisions/liabilities no longer required written back of  $\[ 5.8.87 \]$  lakhs and interest income of  $\[ 6.84 \]$  lakhs. Net cash used in working capital changes are mainly attributable to increase in inventories by  $\[ 6.84 \]$  lakhs, increase in trade receivables by  $\[ 6.84 \]$  lakhs, increase in other financial assets by  $\[ 6.84 \]$  lakhs, decrease in trade payable by  $\[ 6.84 \]$  lakhs, decrease in other current liabilities by  $\[ 6.84 \]$  lakhs, and net of payment of taxes of  $\[ 6.84 \]$  lakhs which was partially offset by increase in other financial liabilities by  $\[ 6.84 \]$  409.89 lakhs.

# Cash flow from investing activities

Our net cash used in investing activities for the six months period ended September 30, 2021, were (923.24) lakhs, which was primarily due to acquisition of property, plant and equipment (including intangible assets, capital work-in-progress, intangible assets under development and capital advance) of (377.75) lakhs, investment in bank deposits (having original maturity of more than three months) of (509.84) lakhs, payment towards purchase of investments of (75.01) lakhs which was partially offset by proceeds from sale of property, plant and equipment 12.67 lakhs and Interest received of 26.69 lakhs.

Our net cash used in investing activities for Fiscal 2021, were ₹(1,003.68) lakhs, which was primarily due to acquisition of property, plant and equipment acquisition of property, plant and equipment (including intangible assets, capital work-in-progress, intangible assets under development and capital advance) of ₹(959.51) lakhs, investment in bank deposits (having original maturity of more than three months) of ₹ (74.70) lakhs which was partially offset by proceeds from sale of property, plant and equipment ₹15.00 lakhs and Interest received of ₹ 15.53 lakhs.

Our net cash used in investing activities for Fiscal 2020, were  $\mathbb{Z}(1,456.10)$  lakhs, which was primarily due to acquisition of property, plant and equipment (including intangible assets, capital work-in-progress, intangible assets under development and capital advance) of  $\mathbb{Z}(1,426.43)$  lakhs, payment towards purchase of investment of  $\mathbb{Z}(100.00)$  lakhs which was partially offset by proceeds from sale of property, plant and equipment  $\mathbb{Z}78.61$  lakhs and Interest received of  $\mathbb{Z}16.52$  lakhs.

Our net cash used in investing activities for Fiscal 2019, were  $\stackrel{?}{=}$  (1,190.24) lakhs, which was primarily due to acquisition of property, plant and equipment (including other intangible assets, capital work-in-progress, intangible assets under development and capital advance) of  $\stackrel{?}{=}$  (1,298.09) lakhs, which is partially set off by release of bank deposits (having original maturity of more than three months) of  $\stackrel{?}{=}$  94.06 lakhs and Interest received of  $\stackrel{?}{=}$  13.14 lakhs.

# Cash flow from financing activities

Net cash used in financing activities for the six months period ended September 30, 2021, were  $\mathfrak{T}$  (160.28) lakhs, which was primarily due to repayment of current borrowing having maturity period more than 3 months  $\mathfrak{T}$  (160.08), proceeds from/repayments of current borrowing (net) of  $\mathfrak{T}$  (263.64) lakhs, repayment of non-current borrowings  $\mathfrak{T}$  (252.69) lakhs, interest paid on lease liabilities of  $\mathfrak{T}$  (496.08) lakhs, interest paid- others of  $\mathfrak{T}$  (230.92) lakhs, and payment of principal portion of lease liabilities of  $\mathfrak{T}$  (205.24) lakhs, which was partially offset by proceeds from non-current borrowings of  $\mathfrak{T}$ 1,265.85 lakhs, proceeds from issue of equity share capital (including premium) of  $\mathfrak{T}$ 125.70 and Proceeds from current borrowings having maturity period more than 3 months of  $\mathfrak{T}$ 56.82 lakhs.

Net cash used in financing activities for Fiscal 2021, were ₹ (4,495.91) lakhs, which was primarily due to repayments of current borrowing having maturity period more than 3 months ₹ (212.60) lakhs, proceeds from/repayments of current borrowing (net) of ₹ (2,678.70) lakhs, repayment of non-current borrowings ₹ (848.75) lakhs, interest paid on lease liabilities of ₹ (1,056.90) lakhs, interest paid – others of ₹ (588.63) lakhs, and payment of principal portion of lease liabilities of ₹ (474.52) lakhs, which was partially offset by proceeds from non-current borrowings of ₹ 1,145.89 lakhs and proceeds from current borrowings having maturity period more than 3 months ₹218.30 lakhs.

Net cash used in financing activities for Fiscal 2020, were  $\mathbb{Z}(2,015.38)$  lakhs, which was primarily due to repayments of current borrowing having maturity period more than 3 months  $\mathbb{Z}(97.40)$  lakhs, proceeds from/repayments of current borrowing (net) of  $\mathbb{Z}(88.86)$  lakhs, repayment of non-current borrowings  $\mathbb{Z}(784.85)$  lakhs, interest paid on lease liabilities of  $\mathbb{Z}(1,072.25)$  lakhs, interest paid – others of  $\mathbb{Z}(816.48)$  lakhs, and payment of principal portion of lease liabilities of  $\mathbb{Z}(2,094.82)$  lakhs, which was partially offset by proceeds from non-current borrowings of  $\mathbb{Z}(80.17)$  lakhs, proceeds from current borrowings having maturity period more than 3 months  $\mathbb{Z}(237.11)$  lakhs and proceeds from issue of equity share capital of  $\mathbb{Z}(2,100.00)$  lakhs.

Net cash generated from financing activities for Fiscal 2019, were ₹ 1,333.73 lakhs, which was primarily due to, proceeds from non-current borrowings of ₹ 384.10 lakhs, proceeds from current borrowings having maturity period more than 3 months ₹ 73.99 lakhs, proceeds from current borrowing (net) of ₹ 1,195.73 lakhs and proceeds from issue of equity share capital of ₹ 2,917.98 lakhs which was partially offset by repayments of current borrowing having maturity period more than 3 months ₹ (64.26) lakhs, repayment of non-current borrowings ₹ (213.32) lakhs, interest paid on lease liabilities of ₹ (846.56) lakhs interest paid – others of ₹ (754.08), and payment of principal portion of lease liabilities of ₹ (1,359.85) lakhs.

# **Indebtedness**

As on January 13, 2022, our total borrowings were ₹ 6,617.26 lakhs for details of the same please refer to 'Financial Indebtedness' on page 352.

# **Contractual Obligations and Commitments**

As on September 30, 2021, our estimated amount of contracts remaining to be executed on capital account and not provided for (net of advances) was ₹50.05 lakhs.

The following table summarizes the maturity profile of our financial liabilities based on contractual undiscounted payments as of September 30, 2021:

(₹ in lakhs)

				( the terrors)
Particulars	Total	Less than 1 year	1 year to 5 years	More than 5 years
Non-current borrowings	2,365.19	-	2,365.19	-
Current borrowings	3,479.91	3,479.91	-	-
Trade payables	8,292.27	8,292.27	-	-
Other financial liabilities	950.44	897.63	52.81	-
Lease liabilities	11,652.68	2,683.86	6,692.28	2,276.54
Total	26,740.49	15,353.67	9,110.28	2,276.54

# **Capital Expenditure**

Our capital expenditures primarily relate to the purchase of furniture and fittings, office equipment, leasehold improvements, plant and equipment, vehicles, computer software, business Intelligence and website. Our acquisition of property, plant and equipment (including intangible assets, capital work in progress, intangible assets under development and capital advances) net of Proceeds from sale of property, plant and equipment were ₹1,297.44 lakhs, ₹1,347.82 lakhs, ₹944.51 lakhs and ₹365.08 lakhs for the Fiscals 2019, 2020, 2021 and six months period ended September 30, 2021, respectively.

# **Contingent Liabilities**

As of September 30, 2021, March 31, 2021, March 31, 2020 and March 31, 2019, we did not have any material contingent liabilities as per Ind AS 37 other than those disclosed below, which are also disclosed in our Restated Consolidated Summary Statements:

(₹ in lakhs)

S. No.	Particulars	As at September	March 31,	March 31,	March 31,
		30, 2021	2021	2020	2019
A	Claims against the us not				
	acknowledged as debts, under				
	dispute				
	Income Tax matters	328.18	310.30	314.05	106.03
	Value Added Tax matters	3,330.03	3,330.03	1.32	1,000.71
	Customs duty matters	12.90	12.90	17.85	0.00
	Excise Duty matters	47.08	-	-	-
В	Arrears of fixed cumulative	-	-	-	553.12
	dividend on 12% cumulative				
	compulsory convertible preference				
	shares, 14% cumulative				
	compulsory convertible preference				
	shares including dividend				
	distribution taxes				

In addition, the Group is subject to legal proceedings and claims, which have arisen in the ordinary course of business. The Group's management does not expect that these legal actions, when ultimately concluded and determined, will have a material and adverse effect on the Company's results of operations or financial condition.

Pursuant to the judgement by the Supreme Court dated February 28, 2019, it was held that basic wages, for the purpose of provident fund, to include special allowances which are common for all employees. However, there is uncertainty with respect to the applicability of the judgement and period from which the same applies. Owing to the aforesaid uncertainty and pending clarification from the authorities in this regard, the Group has not recognized any provision for the periods prior to February 28, 2019. Further, management also believes that the impact of the same on the Group will not be material.

# **Off-Balance Sheet Commitments and Arrangements**

We do not have any off-balance sheet arrangements, derivative instruments, swap transactions or other relationships with affiliates or other unconsolidated entities or financial partnerships that would have been established for the purpose of facilitating off-balance sheet arrangements

# **Related Party Transactions**

We have engaged in the past, and may engage in the future, in transactions with related parties. All the transactions with related parties are in compliance with the Companies Act, 2013, SEBI Listing Regulations, relevant accounting standards and other statuary compliances. For details of our related party transactions, please see "Offer Document Summary – Summary of Related Party Transactions" on page 22.

# **Quantitative and Qualitative Analysis of Market, Credit and Liquidity Risks**

Our Board has overall responsibility for the establishment and oversight of our risk management framework. We are exposed to the following risks:

# Credit Risk

Credit risk is the risk of financial loss to the Group if a customer or counterparty to a financial instrument fails to meet its contractual obligations. The carrying amount of financial assets represents the maximum credit risk exposure and arises principally from the Group's receivable from customers and loans.

The Group's retail business is pre-dominantly on cash and carry basis which is largely through credit-card collections. The credit risk on such collections is minimal, since they are primarily owned by customers' card

issuing banks. The Group has adopted a policy of dealing with only credit worthy counterparties in case of institutional customers and the credit risk exposure for institutional customers is managed by the Group by credit worthiness checks. The Group also carries credit risk on lease deposits with landlords for store properties taken on leases, for which agreements are signed and property possessions timely taken for store operations. The risk relating to refunds after store shut down is managed through successful negotiations or appropriate legal actions, where necessary.

The Group's experience of delinquencies and customer disputes have been minimal. Further, trade and other receivables consist of a large number of customers, across geographies within India, hence, the Group is not exposed to concentration risks.

# Liquidity Risk

Liquidity risk is the risk that the Group will encounter difficulty in meeting the obligations associated with its financial liabilities that are settled by delivering cash or another financial assets. The Group's approach to manage liquidity is to have sufficient liquidity to meet its liabilities when they are due, under both normal and stressed circumstances, without incurring unacceptable losses or risking damage to the Group's reputation.

Management manages the liquidity risk by monitoring cash flow forecasts on a periodic basis and maturity profiles of financial assets and liabilities. This monitoring takes into account the accessibility of cash and cash equivalents and additional undrawn financing facilities. The Group will continue to consider various borrowings of leasing options to maximize liquidity and supplement cash requirements as necessary.

#### Market risk

It is the risk that the fair value of future cash flows of a financial instrument will fluctuate because of changes in market prices. Market risk comprises three types of risk: interest rate risk, foreign currency risk and other risks, such as price risk, commodity risk, etc. Financial instruments affected by market risk include loans and borrowings, deposits, foreign currency hedging instruments such as forward contracts and options. We have put in place appropriate risk management policies to limit the impact of these risks on its financial performance. The company ensures optimization of cash through fund planning and robust cash management practices.

# Interest Rate Risk

The Group is exposed to interest rate risk because funds are borrowed at both fixed and floating interest rates. Interest rate risk is measured by using the cash flow sensitivity for changes in variable interest rate. The borrowings of the Group are principally denominated in rupees with a mix of fixed and floating rates of interest. The risk is managed by the Group by maintaining an appropriate mix between fixed and floating rate borrowings.

# Price risk

In a potentially inflationary economy, the Group expects periodical price increases across its retail product lines. Product price increases which are not in line with the levels of customers' discretionary spends, may affect the business/retail sales volumes. Since the Group operates in luxury category, the demand is reasonably inelastic to changes in price. However, the Group continually monitor and compares prices of its products in other developed markets as its customers tend to compare prices across markets. In the event that prices deviate significantly unfavorably from the markets, the Group negotiates with its principals for change of prices. The Group also manages the risk by offering judicious product discounts to retail customers to sustain volumes. The Group negotiates with its vendors for purchase price rebates such that the rebates substantially absorb the product discounts offered to the retail customers. This helps the Group protect itself from significant product margin losses.

# Foreign Currency Risk

It is the risk that the fair value or future cash flows of an exposure will fluctuate because of changes in foreign exchange rates. Our exposure to the risk of changes in foreign exchange rates relates primarily to our Company's operating activities (when revenue or expense is denominated in a foreign currency). We procure our products from global watch companies and a large portion of the business is transacted mainly in CHF (Swiss frank) and Euros ( $\epsilon$ ) and consequently we are exposed to foreign exchange risk through purchases from overseas suppliers in various foreign currencies. Our exposure to other foreign currencies is not material.

# Significant Economic Changes that Materially affect or are likely to affect Income from Continuing Operations

Our business has been subject, and we expect it to continue to be subject, to significant economic changes that materially affect or are likely to affect our income from continuing operations identified above in "Principal Factors Affecting our Financial Condition and Results of Operations" and the uncertainties described in "Risk Factors" on page 357 and 32, respectively.

# **Unusual or Infrequent Events of Transactions**

Except as described in this Draft Red Herring Prospectus, there have been no other events or transactions that, to our knowledge, may be described as "unusual" or "infrequent".

# **Known Trends or Uncertainties**

Our business has been affected and we expect will continue to be affected by the trends identified above in the heading titled "Principal Factors Affecting our Financial Condition and Results of Operations" on page 357 and the uncertainties described in the section titled "Risk Factors" beginning on page 32. To our knowledge, except as described or anticipated in this Draft Red Herring Prospectus, there are no known factors which we expect will have a material adverse impact on our revenues or income from continuing operations.

# **Future Relationship Between Cost and Income**

Other than as described in this Draft Red Herring Prospectus, including disclosure regarding the impact of Covid-19 on our operations, to the knowledge of our management, there are no known factors that might affect the future relationship between costs and revenues. Please see "Risk Factor – The Covid-19 pandemic, or a similar public health threat, could adversely affect our business, financial condition, and results of operations" on page 32 for risks of the Covid-19 outbreak on our operations and financial condition.

# **New Products or Business Segments**

Other than as described in "Our Business" on page 186 of this Draft Red Herring Prospectus, there are no new products or business segments in which we operate.

# **Seasonality of Business**

We are impacted by seasonal variations in sales volumes, which may cause our revenues to vary significantly between different quarters in a Fiscal. Typically, we see an increase in our business before Diwali and during festive season sales. Therefore, our results of operations and cash flows across quarters in a Fiscal may not be comparable and any such comparisons may not be meaningful, or may not be indicative of our annual financial results or our results in any future quarters or periods

#### **Suppliers or Customer Concentration**

Our sales for the six months period ended September 30, 2021 are concentrated in certain Tier I cities in India in a relatively small number of stores. Our top three stores are located at Delhi and Bengaluru. Stores at Chankyapuri, Select City Walk and UB City Bengaluru stores contributed to 13.56%, 13.37% and 6.78% of our revenues from operations. Purchases from our top five suppliers represented 66.58.%, 63.35%, 68.00%, 72.35% of our revenue from operations in the six months period ended September 30,2021, Fiscals 2021, 2020 and 2019 respectively. If sales in these stores or supplies from these suppliers are affected, or if any of these locations are affected it may impact result of our operations.

## **Competitive Conditions**

We operate in a competitive environment. Please refer to "Our Business", "Industry Overview" and "Risk Factors" on pages 186, 128 and 32, respectively for further information on our industry and competition.

# **Recent Accounting Pronouncements**

As of the date of this Draft Red Herring Prospectus, there are no recent accounting pronouncements which would have a material effect on our financial condition or results of operations.

# Summary of reservations or qualifications or adverse remarks or matters of emphasis by the auditors

There are no auditors qualifications which have not been given effect to in the Restated Consolidated Summary Statements. Other than as specified below, there are no reservations, qualifications, adverse remarks or matters of emphasis highlighted by the statutory auditors in their reports to our audited consolidated financial statements for Fiscals 2019, 2020 and 2021, and six months period ended September 30, 2021:

## **Emphasis of Matter**

- 1) The auditors have drawn attention to a note in the interim consolidated Ind AS financial statements for the six months period ended September 30, 2021, which describes the uncertainties and impact of Covid-19 pandemic on the Group's operations and results as assessed by the management
- 2) The auditors have drawn attention to a note in the consolidated Ind AS financial statements for the year ended March 31, 2020, which describes the uncertainties and impact of Covid-19 pandemic on the Group's operations and results as assessed by the management.
- 3) The auditors have drawn attention to a note in the consolidated Ind AS financial statements for the year ended March 31, 2020, which describes the uncertainties and impact of Covid-19 pandemic on the Group's operations and results as assessed by the management

#### Significant Developments after September 30, 2021 that may affect our results of operations

Except as discussed above and mentioned below, and as otherwise stated in this Draft Red Herring Prospectus, to our knowledge, no circumstances have arisen after September 30, 2021 which materially and adversely affects or is likely to affect, our profitability, or the value of our assets or our ability to pay our liabilities.

Our Company has made a right issue of Equity Shares on December 21, 2021 and entered into an agreement for sale for transfer of 'Ethos and Summit' trademarks with KDDL Limited. For details of the same please refer to 'Outstanding Litigation and Material Developments' on page 395.

# SECTION VI : LEGAL AND OTHER INFORMATION OUTSTANDING LITIGATION AND MATERIAL DEVELOPMENTS

Except as stated in this section, there are no outstanding (i) criminal proceedings (ii) actions taken by regulatory or statutory authorities; (iii) claims related to any direct or indirect taxes; (iv) other pending litigation as determined to be material by our Board as per the materiality policy, in each case involving our Company, our Subsidiary, Promoters or Directors (collectively, "Relevant Parties"); or (v) litigation involving each of our Group Companies which has a material impact on our Company. Further, except as stated in this section, there are no disciplinary actions or penalties imposed by SEBI or stock exchanges against our Promoters in the last five Financial Years including any outstanding action.

For the purposes of (iv) above, in terms of the for the purposes of disclosing in the Offer Document, our Board has passed the following resolution on December 30, 2021:

- A. Any pending litigation / arbitration proceedings (other than litigations mentioned in point (i) to (iii) above) involving the Relevant Parties shall be considered "material" for the purposes of disclosure in this Draft Red Herring Prospectus, if:
  - a) the aggregate monetary claim made by or against the Relevant Party, in any such pending litigation / arbitration proceeding is equal to or in excess of 5% of profit after tax, as per the Restated Consolidated Summary Statements of the Company as on March 31, 2021, being ₹ 28.93 lakhs; or
  - b) any such litigation wherein a monetary liability is not quantifiable, or which does not fulfil the threshold as specified in (a) above, but the outcome of which could, nonetheless, directly or indirectly, or together with other similar proceedings, have a material adverse effect on the business, operations, performance, prospects, financial position or reputation of our Company.
- B. Any pending litigation / arbitration proceedings (other than litigations mentioned in points (i) to (iii) above) involving any person other than the Relevant Parties shall be considered "material" for the purposes of disclosure in the Offer Documents, if, the outcome of such litigation could have a material adverse effect on the business, operations, performance, prospects, financial position or reputation of our Company.

It is clarified that for the purposes of the above, pre-litigation notices received by the Relevant Parties from third parties (other than notices issued by statutory / regulatory / tax authorities or notices threatening criminal action) have not and shall not, unless otherwise decided by our Board, be considered as material litigation until such time that a Relevant Party is impleaded as a defendant in proceedings before any judicial / arbitral forum.

Further, creditors of our Company to whom amount due by our Company is equal to or in excess of ₹ 414.61 lakhs, which is 5% of the trade payable of our Company as of the end of the most recent period covered in the Restated Consolidated Summary Statements,

Unless stated to the contrary, the information provided below is as of the date of this Draft Red Herring Prospectus. All terms defined herein in a particular litigation disclosure pertain to that litigation only.

## Litigation involving our Company

# Litigation filed against our Company

A. Outstanding criminal proceedings

Nil

B. Actions initiated by regulatory or statutory authorities

Nil

# C. Outstanding civil proceedings

1. Matrix Distributor Private Limited ("Plaintiff Company"), one of the distributors of Vertu phones and accessories and Montegrappa pens in India supplied phones to our Company for our business. In the course of business, certain disputes arose regarding payment of dues by our Company. The Plaintiff Company stated that our Company has from time to time made on account payments towards part payment of various dues and ₹ 64.43 lakhs are pending from our Company. The Parties tried to solve the matter amicably however the parties failed to reach any negotiation. The Plaintiff Company issued a legal notice dated December 26, 2017, to our Company directing our Company to pay an amount of ₹ 70.95 lakhs together with interest @ 2% per annum. Our Company through its lawyer's replied to the said legal notice of the Plaintiff Company vide letter dated January 9, 2018. The Plaintiff Company through its lawyer issued a rejoinder dated February 10, 2018. Thereafter, the Plaintiff Company filed a commercial suit bearing number 317 of 2020, against our Company and all its Directors and KMP namely at the relevant time, Yashovardhan Saboo, Anil Khanna, Rajat Kakar, Nagarajan Subramanian, Sundeep Kumar, Neelima Tripathi, C Raja Sekhar, and Anil Kumar, before the High Court of Judicature at Bombay, claiming an amount of Rs 110.22 lakhs towards its dues together with interest @ 21% per annum on ₹ 64.43 lakhs from the date of filing the suit till passing of the decree and thereafter interest @ 21% per annum on ₹ 64.43 lakhs till payment or realization. Our Company has filed a written statement in the said matter. This matter is currently pending before the High Court of Judicature at Bombay.

# Litigation by our Company

#### A. Outstanding criminal proceedings

- Our Company received an email on September 18, 2020, from the official email ID of one of our vendors i.e. Oris ("Vendor") to make payment of pending invoices amounting to CHF 56,833.45 equivalent to ₹ 45.66 lakhs/-. Our Company sought the pdf copy of the invoices on same date. Thereafter, on September 21, 2020, the Vendor supplied the copies of relevant invoices. Our Company received another email from our Vendor, sharing the details of their new bank account and requested our Company to remit the funds to the new bank account. Our Company paid the amount to the new account as informed by the Vendor. Thereafter, our Company asked the Vendor to dispatch the spares, as ordered by our Company. However, the Vendor replied that they cannot dispatch the spares as the payment is still pending. On further discussion, it was informed by the Vendor that a spam mail has been circulated from its email ID stating that a new bank account has been created to receive funds. On this our Company, filed an online complaint with the Cyber Crime Cell of Delhi Police on October 15, 2020. However, the Delhi Police failed to take any action in respect of the said matter. Our Company thereafter filed a Criminal Complaint number 6384 of 2020 under Section 156(3) of the Criminal Procedure Code, 1973, before the Chief Metropolitan Magistrate, Saket Court, New Delhi, praying for direction to Delhi Police for registration of F.I.R. under Section 415 and 420 of the Indian Penal Code and Section 66 (a) & (d) of the Information Technology Act, 2000. The matter is currently pending.
- 2. Our Company has filed an FIR against Leonard Thomas ("Accused"), manager of Infinity Mall store in Mumbai for duping 97 watches amounting to ₹ 60.79 lakhs. Our Company decided to close the stores as there were not expected sales. Our management directed the Accused to transfer all watches to Inorbit Mall. He informed on the email that he has lost some of watches during transit in rikshaw. Police arrested the accused, during investigation the accused submitted that he has given watches to regular customers of without bill. The charge sheet has been filed against the Accused. The matter is currently pending.

# B. Outstanding civil proceedings

Our Company availed financial facilities from Federal Bank ("Appellant Bank") in form of maintaining current accounts with the Appellant Bank. Appellant Bank vide its letter dated July 13, 2010, sanctioned the use of point of sale ("POS") machines at various locations for receiving payments. At the time of sanctioning the said facilities no monthly rent was envisaged by the Appellant Bank. Our Company was availing the cash credit limits renewed every year from Financial Year 2013-14 regularly till Financial

Year 2015-16. The Appellant Bank was deducting various charges from the current accounts of the Company on cash transactions, POS rent, anywhere banking charges, charges for making demand drafts and other miscellaneous charges since 2011 till 2015-16. On representations made by our Company, the Appellant Bank kept on reversing the said charges. Dissatisfied with the services of the Appellant Bank, our Company started to avail facilities from Bank of Maharashtra. When our Company sought a no objection certificate ("NOC") in respect of the same, the Appellant Bank raised a demand of ₹ 21.08 lakhs for issuance of NOC. Against the said demand, our Company paid an amount of ₹ 21.08 lakhs under protest. Dissatisfied with the services of the Bank, our Company filed a consumer complaint before the State Consumer Dispute Redressal Forum, Chandigarh ("SCDRC") praying for refund of the said amount along with compensation. SCDRC on March 3, 2020, decided the matter in favor of our Company by ordering the refund of ₹ 21.08 lakhs along with compensation amounting to ₹ 2.50 lakhs for deficiency in service and unfair trade practice. Additionally, the SCDRC awarded compensation for cost of litigation amounting to ₹ 0.25 lakhs. Against the said order of the SCDRC, the Appellant has filed an appeal no. 566/2020 before the National Consumer Disputes Redressal Forum. This matter is currently pending.

## Litigation involving our Subsidiary

## Litigation against our Subsidiary

A. Outstanding criminal proceedings

Nil

B. Actions initiated by regulatory or statutory authorities

Nil

C. Outstanding civil proceedings

Nil

### Litigation by our Subsidiary

A. Outstanding criminal proceedings

Nil

B. Outstanding civil proceedings

Nil

#### **Litigation involving our Promoters**

#### Litigation against our Promoters

A. Outstanding criminal proceedings

Nil

B. Actions initiated by regulatory or statutory authorities

The executive engineer (enforcement) of the Punjab State Electricity Board ("PSEB") visited the premises of our Promoter, KDDL Limited at Dera Bassi and alleged to have detected connected load of 1271.42 KW as against the sanctioned load of 598.830 KW. Accordingly, PSEB issued a demand notice to KDDL Limited for depositing a load surcharge of ₹ 5.04 lakhs. KDDL Limited made representation before the Zonal Dispute Settlement Committee ("ZDSC"). The ZDSC decided the matter against KDDL Limited. Aggrieved by the decision of the ZDSC, KDDL Limited filed an appeal before the Electricity Grievances Redressal Forum,

Patiala ("EGRF"). The EGRF dismissed the appeal filed by KDDL. Aggrieved by the decision passed by EGRF, KDDL Limited filed an appeal before the Ld. Ombudsman (Electricity) Punjab, Chandigarh, which granted relied to the extent of 175.50 KW amounting to ₹ 1.32 lakhs, however declined to grant entire relief. KDDL. Thereafter, KDDL Limited filed an appeal before High Court of Punjab and Haryana for quashing the order by PSEB, ZDSC, and EGRF. The presently disputed amount to an extent of Rs. 3.72 lakhs is involved in the matter. The matter is currently pending.

#### C. Outstanding civil proceedings

- 1. The workers union ("Claimant") of KDDL Limited filed a claim petition dated September 11, 2011, before the Labour Court cum Industrial Tribunal, Shimla, stating that the workers of KDDL Limited have been illegally transferred from Parwanoo to Baddi without any reason. The Claimant claimed that the workers were transferred with an intention to deprive them from taking benefits of the settlement arrived between the Claimant and management of KDDL Limited at Parwanoo and that due to the transfer, the workers have been harassed mentally as well as financially. KDDL Limited in its written reply to the claim petition stated that the said claim petition is neither competent nor maintainable since transfer is an incidence of service and that there was no change in service condition of workers when transferred. KDDL Limited prayed for the dismissal of the petition.
- 2. The workers union ("Claimant") of KDDL Limited filed a claim petition dated September 11, 2011, before the Labour Court cum Industrial Tribunal, Shimla, stating that the Workers Union had approached the management of KDDL Limited for settlement of their demands including demand for increase in salary in the last week of October, 2009, as the settlement entered earlier between the Claimant and the management of Promoter was about to expire in October 31, 2009. The Claimant has stated that the management of KDDL Limited intentionally did not accept their demands to increase salary and transferred some of the workers to Baddi with an intention to deprive them from taking benefits of settlement arrived. KDDL Limited in its written reply to the claim petition stated that after expiry of the settlement, a fresh settlement was entered into considering the financial health of the workers. KDDL Limited prayed for the dismissal of the claim petition. The matter is currently pending.

## Litigation by our Promoters

A. Outstanding criminal proceedings

Nil

B. Outstanding civil proceedings

Nil

# Outstanding litigation involving our Group Company which has a material impact on our Company

As on the date of this Draft Red Herring Prospectus, our Group Company is not party to any pending litigation which will have a material impact on our Company.

## Litigation involving our Directors (other than our Promoters)

Except as disclosed in 'Litigation filed against our Company-Outstanding civil proceedings' above there are no other outstanding no other outstanding civil, criminal or tax litigations involving our Directors.

Further, no actions have been initiated against our Directors by any regulatory / statutory authorities.

#### **Tax Proceedings**

(in ₹ lakhs)

Nature of cases	Number of cases	Amount involved
Company		
Direct Tax	7	328.18

Nature of cases	Number of cases	Amount involved
Company		
Indirect Tax	6	3,390.01
Subsidiary		
Direct Tax	Nil	Nil
Indirect Tax	Nil	Nil
Directors (other than our Promoters)		
Direct Tax	Nil	Nil
Indirect Tax	Nil	Nil
Promoter		
Direct Tax	8	46.97
Indirect Tax	Nil	Nil
Total	21	3,765.17

Material tax proceedings

### **Outstanding dues to Creditors**

As per the Materiality Policy, creditors to whom an amount exceeding ₹ 414.61 lakhs, which is 5% of the trade payable of our Company as of the end of the most recent period covered in the Restated Consolidated Summary Financial Statements, i.e. as of September 30, 2021, were considered 'material' creditors. Based on the above, there are 3 material creditors of our Company as on September 30, 2021, to whom an aggregate amount of ₹ 3,930.21 lakhs were outstanding. Based on this criterion, details of outstanding dues (trade payables) owed to micro, small and medium enterprises (as defined under Section 2 of the Micro, Small and Medium Enterprises Development Act, 2006), material creditors and other creditors, as at September 30, 2021, by our Company, are set out below:

Type of creditors	Number of creditors	Amount involved (in ₹ lakhs)
Micro, small and medium enterprises	2	52.96
Material creditors	3	3,930.21
Other creditors	273	4,309.09
Total	278	8,292.27

The details pertaining to net outstanding dues and overdues towards our material creditors are available on the website of our Company at <a href="https://www.ethoswatches.com/investors-information?dfsdf">https://www.ethoswatches.com/investors-information?dfsdf</a>.

It is clarified that such details available on our Company's website do not form a part of this Draft Red Herring Prospectus and should not be deemed to be incorporated by reference. Anyone placing reliance on any source of information including our Company's website would be doing so at their own risk.

# **Material Developments**

Other than as stated below, there have not arisen, since the date of the last financial information disclosed in this Draft Red Herring Prospectus, any circumstances which materially and adversely affect, or are likely to affect, our operations, our profitability taken as a whole or the value of our consolidated assets or our ability to pay our liabilities within the next 12 months.

## **Right Issue:**

The Board of Directors, at its meeting held on November 01, 2021, accorded its in-principle consent to offer, issue and allot upto 458,000 equity shares of face value ₹10 each, to the existing shareholders of the Company as on the record date i.e. October 31, 2021, at a premium of ₹ 540 per share, on Rights Issue basis, aggregating to upto an amount not exceeding ₹ 2,550.00 lakhs for raising funds for the Company in the ratio of 1 rights equity share of ₹ 10 each for every 40 equity shares of ₹ 10 each held by the eligible equity shareholder of the Company as on the record date with the right to renounce. Based on above, the Board of Directors, at its meeting held on December 01, 2021, approved the allotment of 457,938 equity shares of ₹ 10 each at a premium of ₹ 540 per share for an amount totalling to ₹ 2,518.66 lakhs after taking into consideration the share subscriptions and renunciations received from the existing shareholders of the Company up to November 24, 2021 (the date of close of offer), in pursuance to 'Ethos – Rights Issue 2021'.

# **Brand purchase:**

The Company is in the process of purchasing its brand-name "ETHOS" and "SUMMIT" from its parent company i.e. KDDL Limited. The Company has entered into an agreement dated January 1, 2022 with KDDL Limited for transfer of brand names, trademarks, trade names, logos and all related rights for an amount of ₹ 3,900 lakhs. Out of ₹ 3,900 lakhs, one third amount need to be paid by the Company by March 31, 2021, one third of the payment will be made by the Company when trademark "Ethos" is transferred and remaining amount is to be paid when trade mark "Summit" is transferred and registered in the name of the Company.

#### GOVERNMENT AND OTHER APPROVALS

We have set out below an indicative list of approvals obtained by our Company which are considered material and necessary for the purpose of undertaking its business activities. In view of these key approvals, our Company can undertake this Offer, and our Company can undertake their respective business activities. Other than as stated below, no further material approvals from any regulatory authority are required to undertake the Offer or continue such business activities. Unless otherwise stated, these approvals or licenses are valid as of date of this Draft Red Herring Prospectus. In addition, certain of our key approvals may have expired or may expire in the ordinary course of business, from time to time and our Company has either already made an application to the appropriate authorities for renewal of such key approvals or is in the process of making such renewal applications. In relation to the business activities and operations of our Company, we have disclosed below (i) approvals applied for but not received; (ii) approvals that have expired and renewal to be applied for; (iii) approvals required but not obtained or applied for; (iv) approvals applied for and rejected by the relevant authorities. For details in connection with the applicable regulatory and legal framework, see "Risk Factors" and "Key Regulations and Policies" on page 32 and page 206, respectively.

#### I. Incorporation details of our Company

- 1. Certificate of incorporation dated November 5, 2007, issued by the Assistant Registrar of Companies, Punjab, Himachal Pradesh, and Chandigarh, to our Company, under the name Kamla Retail Limited.
- 2. Certificate for Commencement of Business dated November 16, 2007, issued by the Assistant Registrar of Companies, Punjab, Himachal Pradesh, and Chandigarh, to our Company, under the name Kamla Retail Limited.
- 3. Fresh certificate of incorporation dated March 5, 2012, issued by the RoC, consequent upon change in our name from Kamla Retail Limited to Ethos Limited.
- 4. The CIN of our Company is U52300HP2007PLC030800.

# II. Approvals in relation to the Offer

For details regarding the approvals and authorizations obtained by our Company in relation to the Offer, see "The Offer" and "Other Regulatory and Statutory Disclosures – Authority for the Offer" on pages 64 and 408, respectively.

## III. Approvals in relation to operations of our Company

## A. Tax related approvals

- 1. The permanent account number of our Company is AADCK2345N.
- 2. The tax deduction account number of our Company is PTLK11757E.
- 3. The GST registrations obtained by our Company, Ethos Limited as per the states where our business operations are conducted are as follows:

State	Registration Number
Assam	18AADCK2345N1Z9
Chandigarh	04AADCK2345N1ZI
Delhi	07AADCK2345N1ZC
Gujarat	24AADCK2345N1ZG
Haryana	06AADCK2345N1ZE
Karnataka	29AADCK2345N1Z6
Maharashtra	27AADCK2345N1ZA
Madhya Pradesh	23AADCK2345N1ZI
Punjab	03AADCK2345N1ZK
Rajasthan	08AADCK2345N1ZA
Telangana	36AADCK2345N1ZB
Tamil Nadu	33AADCK2345N1ZH

State	Registration Number
Uttar Pradesh	09AADCK2345N1Z8
West Bengal	19AADCK2345N1Z7

# B. Labour related approvals

- 1. Certificate of registration for employees' provident fund issued by the Employees' Provident Fund Organization under the Employees' Provident Funds and Miscellaneous Provisions Act, 1952. Our Company has been allotted EPF code number PB / CHD 21485.
- 2. Registration for employees' insurance issued by the Regional Office, Employees State Insurance Corporation, Chandigarh under the Employees' State Insurance Act, 1948. Our Company has been allotted the Employees' State Insurance code number 17/41999/101/527.

## C. Key approvals obtained for business operations

1. In order to operate as commercial establishments, our Company has obtained the necessary registrations under the respective shops and commercial establishment acts of those states, wherever enacted or in force which is as follows:

S. No.	State	Location	Registration Number
1.	Assam	Ethos Limited, GF 32, City Center Mall, G.S. Road, Guwahati – 781 005	SEA/S105/1603
2.	Chandigarh	Ethos Summit, Unit G-10, Elante Mall, Indl & Business Park, Phase 1, Chandigarh – 160 002	CH/I.A.PHASE-I(ID-1)/2021-22/459
		Ethos Limited, Rado Boutique, Unit G-16, Elante Mall, Indl & Business Park, Phase 1, Chandigarh – 160 002	CH/I.A.PHASE-I(ID-1)/2021-22/473
		Kamla Centre, S.C.O. 88-89, Sector 8-C, Madhya Marg, Chandigarh – 160 009	CH/SECTOR-8/2019-20/51
3.	Delhi	Ethos Limited, Unit No. 18, Ground Floor, Square One Mall, Saket, New Delhi – 110 017	2021172876
		Ethos Limited, Girard Perregaux Boutique, Shop G- 4, The Chanakya DLF Mall, Yashwant Place, Community Centre, African Avenue, Chanakyapuri, New Delhi – 110 021	2021172981
		Ethos Limited, Rolex Boutique, Shop G-12, The Chanakya DLF Mall, Yashwant Place, Community Centre, African Avenue, Chanakyapuri, New Delhi — 110 021	2017099021
		Ethos Limited, Jaeger LeCoultre & Panerai Boutiques, Shop G-11, The Chanakya DLF Mall, Yashwant Place, Community Centre, African Avenue, Chanakyapuri, New Delhi –	2018025240

S. No.	State	Location	Registration Number
		110 021	2019010219
		Ethos Limited, Jaeger LeCoultre & Panerai	2018019218
		Boutiques, Shop G-11, The	
		Chanakya DLF Mall,	
		Yashwant Place, Community	
		Centre, African Avenue,	
		Chanakyapuri, New Delhi –	
		110 021	2010000462
		Ethos Limited, Shop 111, The Chanakya DLF Mall.	2019090462
		Chanakya DLF Mall, Yashwant Place, Community	
		Centre, African Avenue,	
		Chanakyapuri, New Delhi -	
		110 021	
		Ethos Summit, Unit G-14,	2013027601
		Select City Walk, A-3, Distt	
		Centre, Saket, New Delhi –	
		Ethos Limited, Rado	2013000853
		Boutique, Unit G-15, Select	2013000833
		City Walk, A-3, Distt Centre,	
		Saket, New Delhi – 110 017	
		Ethos Limited, Tissot	2015035526
		Boutique, Unit F-73, Select	
		City Walk, A-3, Distt Centre,	
		Saket, New Delhi – 110 017 Ethos Limited, G-52 (Ground	2021172347
		Floor), Vegas Mall, Plot No.	2021172347
		06, Sector 14, Dwarka, New	
		Delhi – 110 078	
4.	Gujarat	Ethos Limited, Unit G-8/9,	PII/VST/22/0000282
		Ahmedabad One Mall, TP No.	
		1, FP 216, Near Vastrapur	
		Lake, Ahmedabad – 380 054 Ethos Limited, Rado	PEC010673001574
		Boutique, Unit G-30,	12010073001374
		Ahmedabad One Mall, TP No.	
		1, FP 216, Near Vastrapur	
		Lake, Ahmedabad – 380 054	
5.	Haryana	Ethos Limited, Unit G-21,	PSA/REGIGI GN/LI-GGN-3/0095172
		Ambience Mall, NH-8,	
6.	Karnataka	Gurgaon – 122 002 Ethos Limited, Unit 35, GF,	14/152/CE/1798/2008
0.	1xumuunu	The Forum Mall, Adugudi	1.,102,02,1,70,2000
		Main Road, Koramangla,	
		Bangalore – 560 095	
		Ethos Limited, Seiko	41/111/CE/6889/2011
		Boutique, Unit F-106, UB	
		City, Vittal Mallya Road, Bangalore – 560 001	
		Ethos Limited, Unit 8-A, GF,	21/151/S/2755/2014
		The Forum Mall, Adugudi	
		Main Road, Koramangla,	
		Bangalore – 560 095	
		Ethos Limited, Shop G37-A,	1/43/CE/0588/2012
		Orion Mall, 26/1, Dr.	
		Rajkumar Road, Malleswaram West,	
		Bangalore – 560 055	
		Ethos Limited, Hugo Boss	1/43/CE/0589/2012
		Boutique, Shop # 1, UG,	
		Orion Mall, 26/1, Dr.	
		Rajkumar Road,	
		Malleswaram West,	_

S. No.	State	Location	Registration Number
		Bangalore – 560 055	
		Ethos Summit, Touchstone	9/110/S/0107/2012
		Annexe, Next to Safina Plaza,	
		Hospital Road, Bangalore – 560 001	
		Ethos Limited – Rolex	41/111/S/6888/2011
		Boutique, Unit G-4, UB City,	11/111/5/3000/2011
		Vittal Mallya Road,	
		Bangalore – 560 001	
		Ethos Limited, Unit G-02/03,	41/111/CE/0419 /2012
		UB City, Vittal Mallya Road, Bangalore – 560 001	
7.	Maharashtra	Ethos Limited, Unit G-28	890074917 / PS Ward / Shop I
, ·	TVIMIMI MOTIVI M	(Ground Floor), Inorbit Mall,	osos istr, is waid, shop i
		Link Road, Malad (West),	
		Mumbai – 400 064	
		Ethos Summit, Unit G-9A,	890088488 / GS Ward / Shop I
		Palladium Mall, High Street	
		Phoenix, 462 S.B. Marg,	
		Lower Parel, Mumbai – 400	
		013 Ethos Summit, Hublot	890270137 / GS Ward / Shop I
		Boutique, Unit G-5B,	890270137 / GS Ward / Shop I
		Palladium Mall, High Street	
		Phoenix, 462 S.B. Marg,	
		Lower Parel, Mumbai – 400	
		013	
		Ethos Limited, Unit No. UGF-	1952300313585470
		09, Trilium Mall, Rambagh	
		Layout, Untkhana, Nagpur –	
		440 003	107104101002
		Ethos Limited, Unit No. GF-32B, The Pavillion, 430A/1,	107184101903
		Senapati Bapat Road, Shivaji	
		Nagar, Pune – 411 005	
		Ethos Limited, UG-32,	107562102003
		Phoenix Market City, 207,	
		Viman Nagar Road, Pune –	
		411 014	107267742002
		Ethos Limited, Shop 73, GF, Viviana Mall, Next to Jupiter	107267742003
		Hospital, Near Eastern	
		Express Highway, Thane –	
		400 610	
		Ethos Limited, Rado	101101811903
		Boutique, GF-60A, Viviana Mall, Next to Jupiter Hospital,	
		Near Eastern Express	
		Highway, Thane – 400 610	
8.	Rajasthan	Ethos Limited, Omega	SCA/2019/14/144529
		Boutique, Unit 34 (W1-W2),	
		Block A, Upper Ground Floor,	
		World Trade Park, JLN Marg,	
		Malviya Nagar, Jaipur – 302 017	
		V-1	
		Ethos Limited, Rado	SCA/2019/14/144525
		Boutique, Unit 34 (W1-W2),	
		Block A, Upper Ground Floor, World Trade Park, JLN Marg,	
		Malviya Nagar, Jaipur – 302	
		017	
9.	Telangana	Ethos Limited, Unit G-03 &	SEA/HYD/ALO/03/0156018/2019
· · · · · · · · · · · · · · · · · · ·	· · · · · · · · · · · · · · · · · · ·		·

S. No.	State	Location	Registration Number
		103, Roxana Fortune, Road No. 12, Banjara Hills, Hyderabad – 500 034	
10.	Uttar Pradesh	Ethos Summit, Unit No. G-78 & 79, Palassio Mall, Sector 7, Gomti Nagar Extension, Shaheed Path, Lucknow – 226 010	UPSA28739595
		Ethos Limited – Rado Boutique, Unit No. G-7, Palassio Mall, Sector 7, Gomti Nagar Extension, Shaheed Path, Lucknow – 226 010	UPSA28739596
		Ethos Limited, E-152, GF, Mall of India, Plot M-03, Sector 18, Noida – 201 301	UPSA10000753
11.	West Bengal	Ethos Limited, Orbit Victoria, No. 30, Shakespeare Sarani, P.S. Shakespeare Sarani, Kolkata – 700 017	KL04181N0219000015

2. Trade licenses issued under various state municipal corporations under applicable state specific laws as follows:

S. No.	State	Location	Registration Number
1.	Assam	Ethos Limited, GF 32, City	245 / 1035 (3)
		Center Mall, G.S. Road, Guwahati – 781 005	
2.	Delhi	Ethos Limited, Unit No. 18,	SGTL0721109578
		Ground Floor, Square One Mall, Saket, New Delhi – 110 017	
		Ethos Limited, Girard Perregaux	SGTL1021263965
		Boutique, Shop G-4, The	56111021203703
		Chanakya DLF Mall, Yashwant	
		Place, Community Centre,	
		African Avenue, Chanakyapuri,	
		New Delhi – 110 021	
		Ethos Limited, Rolex Boutique,	SGTL0721285219
		Shop G-12, The Chanakya DLF Mall. Yashwant Place.	
		Community Centre, African	
		Avenue, Chanakyapuri, New	
		Delhi – 110 021	
		Ethos Limited, Jaeger LeCoultre	SGTL0721244088
		& Panerai Boutiques, Shop G-11,	
		The Chanakya DLF Mall,	
		Yashwant Place, Community	
		Centre, African Avenue, Chanakyapuri, New Delhi – 110	
		021	
		021	
		Ethos Limited, Shop 111, The	SGTL0721123590
		Chanakya DLF Mall, Yashwant Place, Community Centre,	
		African Avenue, Chanakyapuri,	
		New Delhi – 110 021	
		Ethos Summit, Unit G-14, Select	SGTL0721481611
		City Walk, A-3, Distt Centre,	
		Saket, New Delhi – 110 017	
		Ethos Limited, Rado Boutique,	SGTL0721287229
		Unit G-15, Select City Walk, A-3,	
		Distt Centre, Saket, New Delhi – 110 017	
		Ethos Limited, Tissot Boutique,	SGTL0721121570
-	ı	builded, 110000 Boundae,	

S. No.	State	Location	Registration Number
		Unit F-73, Select City Walk, A-3,	
		Distt Centre, Saket, New Delhi –	
		110 017	SCTI 0721201700
		Ethos Limited, G-52 (Ground Floor), Vegas Mall, Plot No. 06,	SGTL0721291799
		Sector 14, Dwarka, New Delhi –	
		110 078	
3.	Karnataka	Ethos Limited, Unit 35, GF, The	SO23151645147923677
		Forum Mall, Adugudi Main	
		Road, Koramangla, Bangalore –	
		560 095	
		Ethos Limited, Unit 8-A, GF, The	SO23146645148928028
		Forum Mall, Adugudi Main	
		Road, Koramangla, Bangalore – 560 095	
		Ethos Limited, Shop G37-A,	WE08066645148413768
		Orion Mall, 26/1, Dr. Rajkumar	WE0000043140413700
		Road, Malleswaram West,	
		Bangalore – 560 055	
		Ethos Limited, Hugo Boss	WE08066645148413769
		Boutique, Shop # 1, UG, Orion	
		Mall, 26/1, Dr. Rajkumar Road,	
		Malleswaram West, Bangalore – 560 055	
		Ethos Limited – Rolex Boutique,	EA14111645148928080
		Unit G-4, UB City, Vittal Mallya	2411111101311092000
		Road, Bangalore – 560 001	
		Ethos Limited, Seiko Boutique,	EA14111645148930775
		Unit F-106, UB City, Vittal	
		Mallya Road, Bangalore – 560	
4.	Punjab	001 Ethos Limited, Unit G-4, MBD	PB-TL-2021-10-06-072234
4.	r unjao	Mall, Rajguru Nagar, Ludhiana –	1 B-1L-2021-10-00-072234
		141 012	
5.	Tamil Nadu	Ethos Limited, Unit UG-011, The	10-130-001409/2021-22
		Forum Mall, 183, NSK Salai,	
		Vdapalani, Chennai – 600 026	
		Ethos Limited, G-27, Palladium	13-174-004432/2021-22
		Mall, 142, Velachery Main Road,	
		Velachery, Chennai – 600 042	13-174-006552/2021-22
		Ethos Limited, Oris Boutique, UG-8, Palladium Mall, 142,	13-174-000332/2021-22
		Velachery Main Road, Velachery,	
		Chennai – 600 042	
		Ethos Limited, UG-16, Palladium	13-174-006552/2021-22
		Mall, 142, Velachery Main Road,	
		Velachery, Chennai – 600 042	10 151 005010/2021 22
		Ethos Limited, Omega Boutique,	13-174-007812/2021-22
		UG-12A, Upper Ground Floor, Palladium Mall, 142, Velachery	
		Main Road, Velachery, Chennai,	
		-600042	
6.	West Bengal	Ethos Limited, Orbit Victoria,	026831046835
		No. 30, Shakespeare Sarani, P.S.	
		Shakespeare Sarani, Kolkata –	
ē-		700 017	

3. Certificate of Importer-Exporter Code dated February 22, 2008, granting the IEC number 2207005267 issued by the Office of the Joint Director General of Foreign Trade, Ministry of Commerce and Industry, Government of India, under the Foreign Trade (Development and Regulation) Act, 1992, to enable our Company to carry out its export and import operations.

# IV. Approvals applied for but not received

As on the date of this Draft Red Herring Prospectus, the following approvals have been applied for by our Company but not received.

S. No.	State	Location	Particulars of License
1.	Karnataka	Ethos Limited, Unit G-02/03, UB City, Vittal Mallya Road, Bangalore – 560 001	Trade License N21222910992135
		Ethos Summit, Touchstone Annexe, Next to Safina Plaza, Hospital Road, Bangalore – 560 001	Trade License N21222910992137
2.	Rajasthan	Ethos Limited, Unit No. 12, Block A, Upper Ground Floor, World Trade Park, JLN Marg, Malviya Nagar, Jaipur – 302 017	Shops & Establishment SCA/2017/14/144270
3.	Punjab	Ethos Limited, Unit G-4, MBD Mall, Rajguru Nagar, Ludhiana – 141 012	Shops & Establishment EMBD 22011417729
4.	Telangana	Ethos Limited, Unit G-03 & 103, Roxana Fortune, Road No. 12, Banjara Hills, Hyderabad – 500 034	Trade License 171823182022

# V. Approvals expired and renewal to be applied for

As on the date of this Draft Red Herring Prospectus, there are no approvals that have expired but have not been renewed by our Company except as disclosed herein

Nil

# VI. Approvals required but not obtained or applied for

As on the date of this Draft Red Herring Prospectus, there are no approvals which our Company was required to obtain or apply for but have not been obtained or been applied for.

# VII. Approvals applied for and rejected by the relevant authorities

As on the date of this Draft Red Herring Prospectus, there are no approvals which our Company has applied for and the same have been rejected by the relevant authorities.

# VIII. Intellectual property

We are in the process of buying brand-name "ETHOS" and "SUMMIT" from our promoter, KDDL Limited. We have entered into an agreement to sell dated January 1, 2022, with KDDL Limited, for the transfer of brand names, trademarks, trade names logos and all related rights to "ETHOS" and "SUMMIT" in our name for an amount of ₹ 3,900.00 lakhs. Out of ₹ 3,900.00 lakhs, one third need to be paid by us by March 31, 2021, one third of the payment will be made by us to KDDL Limited when trademark "Ethos" is transferred and remaining amount is to be paid when trade mark "Summit" is transferred and registered in our favor.

#### OTHER REGULATORY AND STATUTORY DISCLOSURES

## Authority for the Offer

## Corporate Approvals

- Our Board of Directors has authorized the Offer pursuant to resolution passed at its meetings held on December 1, 2021.
- Our shareholders have approved and authorized the Fresh Issue by way of a special resolution passed at their extraordinary general meeting held on January 18, 2022.
- IPO Committee has approved this Draft Red Herring Prospectus for filing with SEBI and the Stock Exchanges by way of resolutions passed dated January 21, 2022.
- The shareholders of KDDL Limited, pursuant shareholder resolution dated January 18, 2022, approved the change in capital structure of our Company, a material subsidiary of KDDL Limited.

# **Authorization by the Selling Shareholders**

The Selling Shareholders have, severally and not jointly, confirmed and approved their participation in the Offer for Sale in relation to their respective portion of Offered Shares as follows:

S. no.	Name of the Shareholder	Number of Equity Shares offered in the Offer for Sale	Date of the consent letter to participate in the Offer for Sale	Date of corporate action / board resolution / power of attorney		
1	Yashovardhan Saboo	Up to 2,75,000	December 22, 2021	-		
2	KDDL Limited	Up to 5,00,000	December 22, 2021	December 21, 2021		
3	Mahen Distribution Limited	Up to 50,000	December 22, 2021	December 22, 2021		
4	Saboo Ventures LLP	Up to 1,50,000	December 22, 2021	December 22, 2021		
5	Anuradha Saboo	ha Saboo Up to 60,000 December 22, 2021				
6	Jai Vardhan Saboo	Up to 15,000	December 31, 2021			
7	VBL Innovations Private Limited	Up to 10,500	December 22, 2021	December 29, 2021		
8	Anil Khanna	Anil Khanna Up to 6,250		January 07, 2022		
9	Nagarajan Subramanian	Up to 19,231	December 22, 2021	January 06, 2022		
10	C. Raja Sekhar	Up to 10,556	December 18, 2021	January 06, 2022		
11	Karan Singh Bhandari	Up to 3,000	December 22, 2021	January 07, 2022		
12	Harsh Vardhan Bhuwalka	Up to 2,125	December 22, 2021	January 07, 2022		
13	Anand Vardhan Bhuwalka	Up to 2,125	December 22, 2021	January 07, 2022		
14	Shalini Bhuwalka	Up to 2,125	December 22, 2021	January 07, 2022		
15	Manju Bhuwalka	Up to 2,125	December 22, 2021	January 07, 2022		
	Total	Up to <b>11,08,037</b>				

Our Board Committee has taken on record the approval for the Offer for Sale by the Selling Shareholders pursuant to a resolution passed at its meeting held on December 30, 2021.

## In - principle Listing Approvals

Our Company has received in-principle approvals from BSE and NSE for the listing of our Equity Shares pursuant to letters dated  $[\bullet]$  and  $[\bullet]$ , respectively.

### **Prohibition by SEBI or other Governmental Authorities**

Our Company, our Promoters, our Directors, the members of the Promoter Group, the persons in control of our Company and the persons in control of our Promoters, have not been prohibited from accessing the capital markets and have not been debarred from buying, selling or dealing in securities under any order or direction passed by SEBI or any securities market regulator in any jurisdiction or any other authority/court.

None of the companies with which our Promoters and Directors are associated with as promoters, directors or persons in control have been debarred from accessing capital markets under any order or direction passed by SEBI or any other authorities.

Our Company, Promoters or Directors have not been declared as wilful defaulters by any bank or financial institution or consortium thereof in accordance with the guidelines on wilful defaulters issued by the RBI.

Our Promoters or Directors have not been declared as fugitive economic offenders under section 12 of the Fugitive Economic Offenders Act, 2018.

The Equity Shares of our Company held by our Promoters and Selling Shareholders are in dematerialised form except as follows:

except as follows.			
Name	Number of	Distinctive Numbers	Folio Numbers
	Shares		
Nagarajan Subramanian	28,666*	6867531to 6894196 (both inclusive) and	ETH0000011
		10940304 to 10942303 (both inclusive)	
Saboo Housing Projects LLP	1^	10939400	ETH0000233
Satvika Saboo	1^	1000000	ETH0000007
Usha Devi Saboo	1^	999997	ETH0000004
Pranav Shankar Saboo	1^	999999	ETH0000006
Pushpa Manjari Mohatta	1^	10939513	ETH0000050
Alok Mohatta	1^	10939486	ETH0000123

<sup>\*</sup>Equity shares are not offered as part of the Offered Shares.

The Equity Shares are fully paid-up and there are no partly paid-up Equity Shares as on the date of filing of this Draft Red Herring Prospectus.

Each Selling Shareholder, severally and not jointly, confirms that it has not been prohibited from accessing the capital market or debarred from buying, selling or dealing in securities under any order or direction passed by SEBI or any securities market regulator in any other jurisdiction or any other authority/court.

## Compliance with the Companies (Significant Beneficial Owners) Rules, 2018

Our Company, our Promoters and the members of the Promoter Group and the Selling Shareholders (to the extent applicable), severally and not jointly, confirm that they are in compliance with the Companies (Significant Beneficial Owners) Rules, 2018, to the extent in force and applicable.

#### Directors associated with the Securities Market in any manner

None of our Directors or entities with which our Directors are associated, are associated with the securities market in any manner including securities market related business. There have been no actions initiated by SEBI against any of our Directors in the five years preceding the date of this Draft Red Herring Prospectus.

#### Eligibility for the Offer

Our Company confirms that it is eligible to make the Offer in terms of the SEBI ICDR Regulations, to the extent applicable. Our Company is eligible for undertaking the Offer in accordance with Regulation 6(1) of the SEBI

<sup>^</sup>Equity shares will be converted into dematerialised form

ICDR Regulations, which states the following:

"An issuer shall be eligible to make an initial public offer only if:

a) it has net tangible assets of at least three crore rupees, calculated on a restated and consolidated basis, in each of the preceding three full years (of twelve months each), of which not more than fifty per cent. Are held in monetary assets:

Provided that if more than fifty per cent. Of the net tangible assets are held in monetary assets, the issuer has utilised or made firm commitments to utilise such excess monetary assets in its business or project;

Provided further that the limit of fifty per cent. On monetary assets shall not be applicable in case the initial public offer is made entirely through an offer for sale.

- b) it has an average operating profit of at least fifteen crore rupees, calculated on a restated and consolidated basis, during the preceding three years (of twelve months each), with operating profit in each of these preceding three years;
- c) it has a net worth of at least one crore rupees in each of the preceding three full years (of twelve months each), calculated on a restated and consolidated basis;
- d) if it has changed its name within the last one year, at least fifty per cent. Of the revenue, calculated on a restated and consolidated basis, for the preceding one full year has been earned by it from the activity indicated by its new name.".

We are an unlisted company, satisfying the conditions specified in Regulation 6(1) of the SEBI ICDR Regulations in the following manner:

- (a) Our Company has had net tangible assets of at least ₹3 crores, calculated on a restated and consolidated basis, in each of the preceding three full years (of 12 months each), of which not more than 50% are held in monetary assets;
- (b) Our Company has an average operating profit of at least ₹ 15 crores, calculated on a restated and consolidated basis, during the preceding three years (of 12 months each), with operating profit in each of these preceding three years;
- (c) Our Company has a net worth of at least ₹ 1 crore in each of the preceding three full years (of 12 months each), calculated on a restated and consolidated basis; and
- (d) Our Company has not changed its name in the last one year.

Our Company's net tangible assets, monetary assets, monetary assets as a percentage of the net tangible assets, operating profits and net worth, derived from the Restated Consolidated Summary Statements included in this Draft Red Herring Prospectus as at, and for the last three Financial Years ended March 31, 2019, 2020 and 2021 and six months period ended September 30, 2021, are set forth below:

(₹ in lakhs)

Particulars	Financial Year 2019	Financial Year 2020	Financial Year 2021	
Net tangible assets, as restated <sup>(1)</sup>	12,944.77	14,900.23	15,491.27	
Monetary assets, as restated <sup>(2)</sup>	3,486.03	4,165.52	5,198.06	
Monetary assets, as a percentage of net tangible assets, as restated	26.93%	27.96%	33.55%	
Pre-tax operating profits (excluding other income	3,103.01	1,845.81	850.78	

and finance costs) (3)			
Net worth, as restated <sup>(4)</sup>	13,038.76	14,985.11	15,559.69

#### Notes:

- (1) Net tangible assets have been computed as sum of total assets less total current liabilities less total non-current liabilities and less Intangible Assets (Including intangible assets under development) as defined in Indian Accounting Standard (Ind AS) 38 'Intangible Assets', issued by the Institute of Chartered Accountants of India.
- (2) Monetary Assets have been computed as all items of assets, which are receivable in cash, as defined in 'Ind AS 21- effects of changes in foreign exchange rates'.
- (3) Operating Profit has been computed as restated profit before tax after excluding finance cost and other income.
- (4) Net worth is the aggregate value of the paid-up share capital and all reserves created out of the profits, securities premium account, Deemed capital contribution, compulsory convertible cumulative preference shares, share application money pending allotment, shares options outstanding and debit or credit balance of profit and loss account, after deducting the aggregate value of the accumulated losses, deferred expenditure and miscellaneous expenditure not written off, as per the Restated Consolidated Summary Statements, but does not include reserves created out of revaluation of assets, foreign currency translation reserve, capital reserve, writeback of depreciation and amalgamation. Return to be considered as profit or loss attributable to 'owners of the parent' and net worth should be considered as attributable to 'owners of the parent'.

We are eligible to undertake the Offer as per Rule 19(2)(b) of the SCRR read with Regulation 6(1) of the SEBI ICDR Regulations. Accordingly, in accordance with Regulation 32(1) of the SEBI ICDR Regulations we are required to allocate not more than 50% of the Offer to QIBs. Further, not less than 15% of the Offer shall be available for allocation on a proportionate basis to Non-Institutional Bidders and not less than 35% of the Offer shall be available for allocation to RIBs in accordance with the SEBI ICDR Regulations, subject to valid Bids being received at or above the Offer Price. In the event we fail to do so, the full application money shall be refunded to the Bidders .

Further, in terms of Regulation 49(1) of the SEBI ICDR Regulations, our Company shall ensure that the number of Bidders to whom the Equity Shares will be allotted will be not less than 1,000.

Further, our Company confirms that it is in compliance with the conditions specified in Regulation 7(1) of the SEBI ICDR Regulations, to the extent applicable, and will ensure compliance with the conditions specified in Regulation 7(2) of the SEBI ICDR Regulations, to the extent applicable.

Further, our Company confirms that it is not ineligible to make the Offer in terms of Regulation 5 of the SEBI ICDR Regulations, to the extent applicable. The details of our compliance with Regulation 5 of the SEBI ICDR Regulations are as follows:

- (a) Neither our Company nor the Promoters, members of the Promoter Group, the Directors or the Selling Shareholders are debarred from accessing the capital markets by the SEBI.
- (b) None of the Promoters or Directors are promoters or directors of companies which are debarred from accessing the capital markets by the SEBI.
- (c) Neither our Company nor the Promoters or Directors is a wilful defaulter.
- (d) None of our Promoters or Directors is a fugitive economic offender, under Section 12 of the Fugitive Economic Offenders Act, 2018.
- (e) There are no outstanding warrants, options, or rights to convert debentures, loans or

other instruments convertible into, or any other right which would entitle any person any option to receive Equity Shares, as on the date of this Draft Red Herring Prospectus.

Each of the Selling Shareholders confirm that they are in compliance with Regulation 8 of the SEBI ICDR Regulations.

## DISCLAIMER CLAUSE OF SEBI

IT IS TO BE DISTINCTLY UNDERSTOOD THAT SUBMISSION OF THIS DRAFT RED HERRING PROSPECTUS TO SEBI SHOULD NOT, IN ANY WAY, BE DEEMED OR CONSTRUED THAT THE SAME HAS BEEN CLEARED OR APPROVED BY SEBI. SEBI DOES NOT TAKE ANY RESPONSIBILITY EITHER FOR THE FINANCIAL SOUNDNESS OF ANY SCHEME OR THE PROJECT FOR WHICH THE OFFER IS PROPOSED TO BE MADE OR FOR THE CORRECTNESS OF THE STATEMENTS MADE OR OPINIONS EXPRESSED IN THIS DRAFT RED HERRING PROSPECTUS. THE BOOK RUNNING LEAD MANAGERS, EMKAY GLOBAL FINANCIAL SERVICES LIMITED AND INCRED CAPITAL WEALTH PORTFOLIO MANAGERS PRIVATE LIMITED HAVE CERTIFIED THAT THE DISCLOSURES MADE IN THIS DRAFT RED HERRING PROSPECTUS ARE GENERALLY ADEQUATE AND ARE IN CONFORMITY WITH THE SECURITIES AND EXCHANGE BOARD OF INDIA (ISSUE OF CAPITAL AND DISCLOSURE REQUIREMENTS) REGULATIONS, 2018. THIS REQUIREMENT IS TO FACILITATE INVESTORS TO TAKE AN INFORMED DECISION FOR MAKING AN INVESTMENT IN THE PROPOSED OFFER.

IT SHOULD ALSO BE CLEARLY UNDERSTOOD THAT WHILE THE COMPANY IS PRIMARILY RESPONSIBLE FOR THE CORRECTNESS, ADEQUACY AND DISCLOSURE OF ALL RELEVANT INFORMATION IN THIS DRAFT RED HERRING PROSPECTUS, THE SELLING SHAREHOLDERS WILL BE RESPONSIBLE ONLY FOR THE STATEMENTS SPECIFICALLY CONFIRMED OR UNDERTAKEN BY IT IN THE DRAFT RED HERRING PROSPECTUS IN RELATION TO ITSELF FOR ITS RESPECTIVE PORTION OF OFFERED SHARES. THE BOOK RUNNING LEAD MANAGERS ARE EXPECTED TO EXERCISE DUE DILIGENCE TO ENSURE THAT THE COMPANY DISCHARGES ITS RESPONSIBILITY ADEQUATELY IN THIS BEHALF AND TOWARDS THIS PURPOSE, THE BOOK RUNNING LEAD MANAGERS HAVE FURNISHED TO SEBI, A DUE DILIGENCE CERTIFICATE DATED JANUARY 21, 2022 IN THE FORMAT PRESCRIBED UNDER SCHEDULE V(A) OF THE SECURITIES AND EXCHANGE BOARD OF INDIA (ISSUE OF CAPITAL AND DISCLOSURE REQUIREMENTS) REGULATIONS, 2018, AS AMENDED.

THE FILING OF THIS DRAFT RED HERRING PROSPECTUS DOES NOT, HOWEVER, ABSOLVE OUR COMPANY FROM ANY LIABILITIES UNDER THE COMPANIES ACT, 2013 OR FROM THE REQUIREMENT OF OBTAINING SUCH STATUTORY AND/OR OTHER CLEARANCES AS MAY BE REQUIRED FOR THE PURPOSE OF THE PROPOSED OFFER. SEBI FURTHER RESERVES THE RIGHT TO TAKE UP, AT ANY POINT OF TIME, WITH THE BOOK RUNNING LEAD MANAGERS, ANY IRREGULARITIES OR LAPSES IN THIS DRAFT RED HERRING PROSPECTUS.

All legal requirements pertaining to the Offer will be complied with at the time of filing of the Red Herring Prospectus with the RoC in terms of Section 32 of the Companies Act, 2013. All legal requirements pertaining to the Offer will be complied with at the time of filing of the Prospectus with the RoC in terms of Sections 26, 32, 33(1) and 33(2) of the Companies Act, 2013.

# Disclaimer from our Company, our Directors, the Selling Shareholders and the Book Running Lead Managers

Our Company, our Directors, the Selling Shareholders and the Book Running Lead Managers accept no responsibility for statements made otherwise than in this Draft Red Herring Prospectus or in the advertisements or any other material issued by or at our Company's instance and anyone placing reliance on any other source of information, including our Company's website www.ethoswatches.com or the respective website of our Subsidiary or Group Companies or members of the Promoter Group and affiliates (each as applicable) would be doing so at his or her own risk. The Selling Shareholders, their respective directors, affiliates, associates, and officers, as applicable, accept no responsibility for any statements made in this Draft Red Herring Prospectus other than those statements or undertakings specifically made or confirmed by such Selling Shareholders in relation to

themselves and their respective proportion of the Offered Shares.

The Book Running Lead Managers accept no responsibility, save to the limited extent as provided in the Offer Agreement and as will be provided for in the Underwriting Agreement.

All information shall be made available by our Company, Selling Shareholders and the Book Running Lead Managers to the Bidders and the public at large and no selective or additional information would be available for a section of the investors in any manner whatsoever, including at road show presentations, in research or sales reports, at Bidding Centers or elsewhere.

Bidders will be required to confirm and will be deemed to have represented to our Company, the Selling Shareholders and the Underwriters and each of their respective directors, partners, designated partners, officers, agents, affiliates, and representatives that they are eligible under all applicable laws, rules, regulations, guidelines and approvals to acquire the Equity Shares and will not issue, sell, pledge, or transfer the Equity Shares to any person who is not eligible under any applicable laws, rules, regulations, guidelines and approvals to acquire the Equity Shares. Our Company, the Selling Shareholders and the Underwriters and each of their respective directors, partners, designated partners, officers, agents, affiliates, and representatives accept no responsibility or liability for advising any investor on whether such investor is eligible to acquire the Equity Shares.

The Book Running Lead Managers and their respective associates and affiliates may engage in transactions with, and perform services for, our Company, its Subsidiary, the Selling Shareholders and its respective group companies, affiliates or associates or third parties in the ordinary course of business and have engaged, or may in the future engage, in commercial banking and investment banking transactions with our Company, its Subsidiary, the Selling Shareholders, their respective group companies, affiliates or associates or third parties, for which they have received, and may in the future receive, compensation.

## Disclaimer in respect of Jurisdiction

Any dispute arising out of the Offer will be subject to the jurisdiction of appropriate court(s) in Mumbai only.

The Offer is being made in India to persons resident in India (who are competent to contract under the Indian Contract Act, 1872, as amended, including Indian nationals resident in India, HUFs, companies, other corporate bodies and societies registered under the applicable laws in India and authorised to invest in shares, domestic Mutual Funds registered with the SEBI, Indian financial institutions, commercial banks, regional rural banks, cooperative banks (subject to RBI permission), or trusts under applicable trust law and who are authorised under their constitution to hold and invest in equity shares, multilateral and bilateral development financial institutions, state industrial development corporations, insurance companies registered with IRDAI, provident funds (subject to applicable law) and pension funds, National Investment Fund, insurance funds set up and managed by army, navy or air force of Union of India, insurance funds set up and managed by the Department of Posts, GoI, NBFC-Sis and permitted Non-Residents including FPIs and Eligible NRIs, AIFs, FVCIs (under Schedule I of the FEMA Non-debt Rules, and other eligible foreign investors, if any, provided that they are eligible under all applicable laws and regulations to subscribe or purchase the Equity Shares.

This Draft Red Herring Prospectus does not constitute an offer to sell or an invitation to subscribe to or purchase the Equity Shares in the Offer in any jurisdiction, including India. Invitations to subscribe to or purchase the Equity Shares in the Offer will be made only pursuant to the Red Herring Prospectus if the recipient is in India or the preliminary offering memorandum for the Offer, which comprises the Red Herring Prospectus and the preliminary international wrap for the Offer, if the recipient is outside India. Any person who possesses this Draft Red Herring Prospectus is required to keep themselves informed and observe and comply with to the extent applicable, any restrictions under the applicable legal requirements of any jurisdiction. No person outside India is eligible to bid for Equity Shares in the Offer unless that person has received the preliminary offering memorandum for the Offer, which contains the selling restrictions for the Offer outside India.

No action has been or will be taken to permit a public offering in any jurisdiction where action would be required for that purpose, except that this Draft Red Herring Prospectus has been filed with SEBI for its observations. Accordingly, the Equity Shares represented hereby may not be offered or sold, directly or indirectly, and this Draft Red Herring Prospectus may not be distributed, in any jurisdiction, except in accordance with the legal requirements applicable in such jurisdiction. Neither the delivery of this Draft Red Herring Prospectus, nor any offer or sale hereunder, shall, under any circumstances, create any implication that there has been no change in our affairs from the date hereof or that the information contained herein is correct as of any time subsequent to

this date.

#### **Eligibility and Transfer Restrictions**

The Equity Shares offered in the Offer have not been and will not be registered under the U.S. Securities Act or any state securities laws in the United States, and unless so registered, may not be offered or sold within the United States, except pursuant to an exemption from, or in a transaction not subject to, the registration requirements of the U.S. Securities Act and in accordance with any applicable U.S. state securities laws. Accordingly, the Equity Shares are being offered and sold outside the United States in 'offshore transactions' in reliance on Regulation S under the U.S. Securities Act and the applicable laws of the jurisdictions where such offers and sales are made.

## Important Information for Investors – Eligibility and Transfer Restrictions

Until the expiry of 40 days after the commencement of the Offer, an offer or sale of the Equity Shares within the United States by a dealer (whether or not it is participating in the Offer) may violate the registration requirements of the U.S. Securities Act, unless made pursuant to available exemptions from the registration requirements of the U.S. Securities Act and in accordance with applicable securities laws of any state or other jurisdiction of the United States.

The Equity Shares have not been recommended by any U.S. federal or state securities commission or regulatory authority. Furthermore, the foregoing authorities have not confirmed the accuracy or determined the adequacy of this Draft Red Herring Prospectus or approved or disapproved the Equity Shares. Any representation to the contrary is a criminal offence in the United States. In making an investment decision, investors must rely on their own examination of our Company and the terms of the Offer, including the merits and risks involved.

## All Other Equity Shares Offered and Sold in this Offer

Each purchaser that is acquiring the Equity Shares offered pursuant to this Offer outside the United States, by its acceptance of the Red Herring Prospectus and the purchase of the Equity Shares offered pursuant to this Offer, will be deemed to have acknowledged, represented to and agreed with our Company and the Book Running Lead Managers that it has received a copy of the Red Herring Prospectus and such other information as it deems necessary to make an informed investment decision and that:

- (1) the purchaser is authorized to consummate the purchase of the Equity Shares offered pursuant to this Offer in compliance with all applicable laws and regulations;
- (2) the purchaser acknowledges that the Equity Shares offered pursuant to this Offer have not been and will not be registered under the U.S. Securities Act or with any securities regulatory authority of any state of the United States and accordingly may not be offered or sold within the United States except pursuant to an exemption from, or in a transaction not subject to, the registration requirements of the U.S. Securities Act;
- (3) the purchaser is purchasing the Equity Shares offered pursuant to this Offer in an offshore transaction meeting the requirements of Rule 903 of Regulation S under the U.S. Securities Act;
- (4) the purchaser is not purchasing the Equity Shares as a result of any "directed selling efforts" (as such term is defined in Rule 902 of Regulation S under the U.S. Securities Act);
- (5) the purchaser and the person, if any, for whose account or benefit the purchaser is acquiring the Equity Shares offered pursuant to this Offer, was located outside the United States at the time (i) the offer of such Equity Shares was made to it and (ii) when the buy order for such Equity Shares was originated and continues to be located outside the United States and has not purchased such Equity Shares for the account or benefit of any person in the United States or entered into any arrangement for the transfer of such Equity Shares or any economic interest therein to any person in the United States;
- (6) the purchaser is not an affiliate of our Company or a person acting on behalf of an affiliate;
- (7) if, in the future, the purchaser decides to offer, resell, pledge or otherwise transfer such Equity Shares,

or any economic interest therein, such Equity Shares or any economic interest therein may be offered, sold, pledged or otherwise transferred only (A) pursuant to an exemption from, or in a transaction not subject to, the registration requirements of the U.S. Securities Act and (B) in accordance with all applicable laws, including the securities laws of the States of the United States.;

- (8) the purchaser agrees that neither the purchaser, nor any of its affiliates (as defined in Rule 405 of the U.S. Securities Act), nor any person acting on behalf of the purchaser or any of its affiliates (as defined in Rule 405 of the U.S. Securities Act), will make any "directed selling efforts" as defined in Regulation S under the U.S. Securities Act in the United States with respect to the Equity Shares;
- (9) the purchaser acknowledges that our Company and the Book Running Lead Managers, their respective affiliates and others will rely upon the truth and accuracy of the foregoing acknowledgements, representations and agreements and agreements and agreements deemed to have been made by virtue of its purchase of such Equity Shares are no longer accurate, it will promptly notify our Company, and if it is acquiring any of such Equity Shares as a fiduciary or agent for one or more accounts, it represents that it has sole investment discretion with respect to each such account and that it has full power to make the foregoing acknowledgements, representations and agreements on behalf of such account.

Bidders are advised to ensure that any Bid from them does not exceed investment limits or maximum number of Equity Shares that can be held by them under applicable law. Further, each Bidder where required must agree in the Allotment Advice that such Bidder will not sell or transfer any Equity Shares or any economic interest therein, including any off-shore derivative instruments, such as participatory notes, issued against the Equity Shares or any similar security, other than in accordance with applicable laws.

#### **Disclaimer Clause of BSE**

As required, a copy of this Draft Red Herring Prospectus has been submitted to BSE. The disclaimer clause as intimated by BSE to our Company, post scrutiny of this Draft Red Herring Prospectus, shall be included in the Red Herring Prospectus and the Prospectus prior to the RoC filing.

#### **Disclaimer Clause of NSE**

As required, a copy of this Draft Red Herring Prospectus has been submitted to NSE. The disclaimer clause as intimated by NSE to our Company, post scrutiny of this Draft Red Herring Prospectus, shall be included in the Red Herring Prospectus and the Prospectus prior to the RoC filing.

## Listing

Applications will be made to the Stock Exchanges for permission to deal in and for listing and trading of the Equity Shares. [•] will be the Designated Stock Exchange with which the Basis of Allotment will be finalised.

Our Company shall ensure that all steps for the completion of the necessary formalities for listing and commencement of trading of Equity Shares at the Stock Exchanges are taken within six Working Days of the Bid/Offer Closing Date or such other period as may be prescribed by SEBI. If our Company does not Allot Equity Shares pursuant to the Offer within six Working Days from the Bid/Offer Closing Date or within such timeline as prescribed by SEBI, it shall repay without interest all monies received from Bidders, failing which interest shall be due to be paid to the Bidders at the rate prescribed under the Companies Act, 2013, the SEBI ICDR Regulations and other applicable law for the delayed period.

Other than the listing fees for the Offer, which will be borne by our Company, and the fees and expenses of the legal counsel and the chartered accountants to the Selling Shareholders, which will be borne by the Selling Shareholders, all cost, fees and expenses in respect of the Offer will be shared amongst our Company and the Selling Shareholders on a pro-rata basis, in proportion to the Equity Shares issued and allotted by our Company in the Fresh Issue and the Offered Shares sold by the Selling Shareholders in the Offer for Sale, upon successful completion of the Offer. Upon successful completion of the Offer, any payments by our Company in relation to the Offer expenses on behalf of any of the Selling Shareholders shall be reimbursed by such Selling Shareholder to our Company inclusive of taxes.

#### **Consents**

Consents in writing of each of the Selling Shareholders, our Directors, our Company Secretary and Compliance Officer, Legal Counsel to Offer, Legal Counsel to Selling Shareholder, Bankers to our Company, the Book Running Lead Managers, the Registrar to the Offer, have been obtained; and consents in writing of the Syndicate Members, Monitoring Agency and the Banker(s) to the Offer to act in their respective capacities, will be obtained and filed along with a copy of the Red Herring Prospectus with the RoC as required under the Companies Act and all such consents, as applicable, shall not be withdrawn up to the time of delivery of the Red Herring Prospectus for filing with the RoC.

## **Expert to the Offer**

Except as stated below, our Company has not obtained any expert opinions:

Our Company has received written consent dated January 21, 2022, from S.R. Batliboi & Co. LLP, Chartered Accountants, to include their name as required under section 26 (1) of the Companies Act, 2013 read with SEBI ICDR Regulations, in this Draft Red Herring Prospectus, and as an "expert" as defined under section 2(38) of the Companies Act to the extent and in their capacity as our Statutory Auditor, and in respect of their (i) examination report, dated January 19, 2022, on our Restated Consolidated Summary Statements; and (ii) their report dated January 19, 2022 on the Statement of Special Tax Benefits in this Draft Red Herring Prospectus and such consent has not been withdrawn as on the date of this Draft Red Herring Prospectus.

However, the term 'expert' shall not be construed to mean an 'expert' as defined under the U.S. Securities Act

Our Company has received written consent dated January 21, 2022 from Predecessor Auditor i.e. B S R & Co. LLP, Chartered Accountants, to include their name as required under section 26 (1) of the Companies Act, 2013 read with SEBI ICDR Regulations, in this Draft Red Herring Prospectus, and as an "expert" as defined under section 2(38) of the Companies Act to the extent and in their capacity as our Predecessor Auditor, and in respect of their (i) examination report, dated January 19, 2022 on our Restated Consolidated Summary Statements for Financial Year, 2018-19; and such consent has not been withdrawn as on the date of this Draft Red Herring Prospectus.

Our Company has received written consent dated January 15, 2022, from B K S & Co., Chartered Accountant, to include its name as an expert.

However, the term 'expert' shall not be construed to mean an 'expert' as defined under the U.S. Securities Act

## Particulars regarding public or rights issues by our Company during the last five years

Our Company has not made any public or rights issue during the five years preceding the date of this Draft Red Herring Prospectus, except as provided below:

S. No.	Closing date	Date of allotment	Date of refunds	Date of listing on stock exchanges	If issue was at premium or discount, the amount thereof	
1	November 24, 2021	December 1, 2021	December 9, 2021	Not Applicable	₹ 2,472.86 lakhs	

# Commission or brokerage on previous issues in the last five years

Since this is the initial public issue of Equity Shares, no sum has been paid or has been payable as commission or brokerage for subscribing to or procuring or agreeing to procure subscription for the Equity Shares since our Company's incorporation.

# Capital issue during the previous three years by our Company, the listed Group Companies, subsidiaries and associates of our Company

Except as disclosed in "Capital Structure – Notes to the capital structure" on page 81, our Company has not made any capital issues during the previous three years.

Further, except as disclosed below, our listed Group Companies / Subsidiaries / Associates have not made any capital issues during the previous three years.

Name of the Company	Year of Issue	Types of Issue(public/right composite)	Amount of issue	Date of closure of issue	Date of allotment and date of credit of securities to demat account.	Date of completion of the project, where objects of the issue was financing the project	Rate of dividend paid
KDDL Limited	2021	Rights Issue	₹ 2,500.00 lakhs	May 7, 2021	May 17, 2021	As per terms of issue	NA
KDDL Limited	2018	Preferential Issue	₹ 2,000.00 lakhs	N.A.	October 8, 2018	As per terms of issue	15% (as on March 31, 2021)
KDDL Limited	2018	Conversion of warrants	₹ 700.00 lakhs	N.A.	June 15, 2018	As per terms of issue	15% (as on March 31, 2021)
KDDL Limited	2018	Conversion of warrants	₹ 300.00 lakhs	N.A.	March 15, 2018	As per terms of issue	15% (as on March 31, 2021)

# Performance vis-à-vis objects – Public/ rights issue of our Company

Except as disclosed below, our Company has not undertaken any public issue or rights issue in the five years preceding the date of this Draft Red Herring Prospectus.

Year of Issue	Types of Issue (public/right composite)	Amount of issue	Date of closure of issue	Date of allotment and date of credit of securities to demat account.	Date of completion of the project, where objects of the issue was financing the project	Rate of dividend paid
2021	Rights Issue	₹ 2,518.65 lakhs	November 24, 2021	December 1, 2021	As per terms of issue	Nil

Our Company has not done public issue of Equity Shares in past. Our Company has not done any right issues except as disclosed the "*History of Equity Share Capital of our Company*" under 'Capital Structure on page 81. The Company has allotted the Equity Shares through right issue on December 1, 2021. The funds raised from the said issue are pending utilisation and will be utilised towards our business.

# Performance vis-à-vis objects – last one Public/ rights issue of the listed Subsidiaries/Promoters of our Company

Except as disclosed below, our listed Subsidiaries / Promoters have not undertaken any public issue or rights issue in the last five years, preceding the date of this Draft Red Herring Prospectus.

Name of	Year of	Types of Issue	Amount	Date of	Date of	Date oof	Rate of
the	Issue	(public/right	of issue	closure	allotment	completion	dividend
Company		composite)		of issue	and date	of the	paid
					of credit	project,	
					of	where	
					securities	objects of	
					to demat	the issue	

					account.	was financing the project	
KDDL	2021	Right Issue	₹ 2,500	May 7,	May 17,	As per terms	NA
Limited			lakhs	2021	2021	of issue	

The funds raised from the said issue have been utilised towards the relevant purpose and there has been no delay in the utilisation of the same.

# Price information of past issues handled by the Book Running Lead Managers

# A. Emkay Global Financial Services Limited

1. Price information of past issues (during the current Financial Year and two Financial Years preceding the current Financial Year) handled by Emkay Global Financial Services Limited

S. No	Issue Name	Issue Size (₹ in Cr.)	Designate d Stock Exchange	Issu e Pric e (₹)	Listin g date	Openin g price on listing date	+/-% change in closing price, [+/- % change in closing benchmark ]-30 <sup>th</sup> calendar days from listing	+/-% change in closing price, [+/- % change in closing benchmark ]-90 <sup>th</sup> calendar days from listing	+/-% change in closing price, [+/- % change in closing benchmark ]-180 <sup>th</sup> calendar days from listing
1.	Heranba	625.2	BSE	627	5 <sup>th</sup>	900	-0.38%, [-	20.89%,	27.03%,
1.	Industri	4	DSL	027	March	750	2.01%]	[5.04%]	[14.31%]
	es				, 2021		2.0170]	[8.01/0]	[1
	Limited				, = 3=1				

Summary statements of price information of past issues handled by Emkay Global Financial Services Limited

Finan	Tot	Total	N	o. of IPC	)s	N	o. of IPC	S	N	o. of IPC	)s	No. of IPOs		
cial	al	amo	t	rading a	t	t	trading at		trading at		t	t	trading at	
Year	no.	unt	dis	count – 3	30 <sup>th</sup>	pre	mium – 3	30 <sup>th</sup>	discount – 180 <sup>th</sup>			premium – 180 <sup>th</sup>		
	of	of	cal	endar da	ays	cal	calendar days		cal	calendar days			endar da	ays
	IP	fund	fr	om listin	ıg	fr	om listin	g	fr	from listing			om listin	ıg
	Os	S	Ov	Betw	Le	Ov	Betw	Le	Ov	Betw	Le	Ov	Betw	Ov
		raise	er	een	SS	er	een	SS	er	een	SS	er	een	er
		d (₹	50	25-	tha	50	25-	tha	50	25-	tha	50	25-	50
		Cr.)	%	50%	n	%	50%	n	%	50%	n	%	50%	<b>%</b>
					25			25			25			
					%			%			%			
2021-	-	-	-	-	-	-	-	-	-	-	-	-	-	-
22														
2020-	1	625.2	-	-	1	-	-	-	-	-	-	-	1	-
21		4												

# B. InCred Capital Wealth Portfolio Managers Private Limited

2. Price information of past issues (during the current Financial Year and two Financial Years preceding the current Financial Year) handled by InCred Capital Wealth Portfolio Managers Private Limited

S.	Issue	Issue Size	Issue	Listing	Opening	+/-% change	+/-% change	+/-% change
No.	Name	(₹)	Price	date	price on	in closing	in closing	in closing
			(₹)		listing	price, [+/-%	price, [+/-%	price, [+/-%
					date	change in	change in	change in
						closing	closing	closing
						benchmark]-	benchmark]-	benchmark]-
						30 <sup>th</sup> calendar	90 <sup>th</sup> calendar	180 <sup>th</sup>

						days from listing	days from listing	calendar days from listing
Nil	Nil	Nil						

Summary statement of price information of past issues handled by InCred Capital Wealth Portfolio Managers
Private Limited

Financ ial Year	Tot al no. of	Total amou nt of funds	No. of IPOs trading at discount – 30 <sup>th</sup> calendar days from listing		No. of IPOs trading at premium – 30 <sup>th</sup> calendar days from listing		No. of IPOs trading at discount – 180 <sup>th</sup> calendar days from listing		No. of IPOs trading at premium – 180 <sup>th</sup> calendar days from listing					
	IPO s	raise d (₹ Cr.)	Ov er 50 %	Betwe en 25- 50%	Les s tha n	Ov er 50 %	Betwe en 25- 50%	Les s tha n	Ov er 50 %	Betwe en 25- 50%	Les s tha n	Ov er 50 %	Betwe en 25- 50%	Les s tha n
			/0		25 %	70		25 %	/0		25 %	70		25 %
Nil	Nil	Nil	Nil			Nil			Nil			Nil		

#### Track record of past issues handled by the Book Running Lead Managers

For details regarding the track record of the Book Running Lead Managers, as specified in Circular reference CIR/MIRSD/1/2012 dated January 10, 2012, issued by SEBI, please see the websites of the Book Running Lead Managers as set forth in the table below:

S. No.	Name of the BRLMs	Website		
1.	Emkay Global Financial Services Limited	www.emkayglobal.com		
2.	InCred Capital Wealth Portfolio Managers Private Limited	www.incredsecurities.com		

#### **Stock Market Data of Equity Shares**

This being an initial public offer of the Equity Shares of our Company, the Equity Shares are not listed on any stock exchange and accordingly, no stock market data is available for the Equity Shares.

# **Mechanism for Redressal of Investor Grievances**

The Registrar Agreement provides for the retention of records with the Registrar to the Offer for a period of at least 8 years from the date of listing and commencement of trading of the Equity Shares on the Stock Exchanges, to enable the investors to approach the Registrar to the Offer for redressal of their grievances. Anchor Investors are required to address all grievances in relation to the Offer to the BRLMs. Further, the Bidder was required to enclose a copy of the Acknowledgment Slip duly received from the concerned Designated Intermediary in addition to the information mentioned hereinabove.

All grievances in relation to the Bidding process may be addressed to the Registrar to the Offer with a copy to the relevant Designated Intermediary to whom the Bid cum Application Form was submitted. The Bidder should give full details such as name of the sole or first Bidder, Bid cum Application Form number, Bidder DP ID, UPI ID, Client ID, PAN, date of the submission of Bid cum Application Form, address of the Bidder, number of the Equity Shares applied for and the name and address of the Designated Intermediary where the Bid cum Application Form was submitted by the Bidder.

The Registrar to the Offer shall obtain the required information from the SCSBs and Sponsor Bank for addressing any clarifications or grievances of ASBA Bidders. Our Company, the Book Running Lead Managers and the Registrar to the Offer accept no responsibility for errors, omissions, commission or any acts of SCSBs including any defaults in complying with its obligations under applicable SEBI ICDR Regulations. Bidders can contact our Company Secretary and Compliance Officer or the Registrar to the Offer in case of any pre-Offer or post-Offer related problems such as non-receipt of letters of Allotment, non-credit of allotted Equity Shares in the respective

beneficiary account, non-receipt of refund intimations and non-receipt of funds by electronic mode and ASBA Account number (for Bidders other than RIBs using the UPI Mechanism) in which the amount equivalent to the Bid Amount was blocked or the UPI ID in case of RIBs using the UPI Mechanism. The Registrar to the Offer shall obtain the required information from the SCSBs for addressing any clarifications or grievances of ASBA Bidders

In terms of SEBI circular SEBI/HO/CFD/DIL2/CIR/P/2018/22 dated February 15, 2018, the Refund Circulars and subject to applicable law, any ASBA Bidder whose Bid has not been considered for Allotment, due to failure on the part of any SCSB, shall have the option to seek redressal of the same by the concerned SCSB within three months of the date of listing of the Equity Shares. SCSBs are required to resolve these complaints within 15 days, failing which the concerned SCSB would have to pay interest at the rate of 15% per annum for any delay beyond this period of 15 days. Further, the investors shall be compensated by the SCSBs in accordance with SEBI circular SEBI/HO/CFD/DIL2/CIR/P/2021/2480/1/M dated March 16, 2021, in the events of delayed unblock for cancelled/withdrawn/deleted applications, blocking of multiple amounts for the same UPI application, blocking of more amount than the application amount, delayed unblocking of amounts for nonallotted/partially-allotted applications, for the stipulated period. In an event there is a delay in redressal of the investor grievance in relation to unblocking of amounts, the BRLMs shall compensate the investors at the rate higher of ₹ 100 or 15% per annum of the application amount for the period of such delay.

Further, helpline details of the BRLMs pursuant to the SEBI/HO/CFD/DIL2/CIR/P/2021/2480/1/M dated March 16, 2021, see, "General Information – Details of the Book Running Lead Managers" on page 72.

The Registrar to the Offer is required to obtain the required information from the SCSBs for addressing any clarifications or grievances of ASBA Bidders.

Our Company, the Selling Shareholders, the Book Running Lead Managers and the Registrar to the Offer accept no responsibility for errors, omissions, commission or any act of the SCSBs, including any default in complying with their obligations under the applicable SEBI ICDR Regulations.

Anchor Investors are required to address all grievances in relation to the Offer to the Book Running Lead Managers.

Further, the Bidder shall also enclose a copy of the Acknowledgment Slip duly received from the concerned Designated Intermediary in addition to the information mentioned hereinabove.

Our Company has not received investor complaints during the period of three years preceding the date of this Draft Red Herring Prospectus, hence no investor complaint in relation to our Company is pending as on the date of filing of this Draft Red Herring Prospectus.

## Disposal of Investor Grievances by our Company

Our Company shall obtain the authentication on the SCORES and will comply with the SEBI circular no. CIR/OIAE/1/2013 dated April 17, 2013, SEBI Circular number no. CIR/OIAE/1/2014 dated December 18, 2014, and SEBI Circular no. SEBI/HO/OIAE/IGRD/CIR/P/2021/642 dated October 14, 2021, in relation to redressal of investor grievances through SCORES.

Our Company has also constituted a Stakeholder's Relationship Committee to review and redress the Shareholders and investor grievances such as transfer of Equity Shares declared dividends, approve subdivision, consolidation, transfer and issue of duplicate shares. For further details on the Stakeholders' Relationship Committee, see "Our Management – Committees of the Board – Stakeholders' Relationship Committee" on page 238.

Our Company has also appointed Anil Kumar, our Company Secretary, as the Compliance Officer for the Offer. For details, see "*General Information*" on page 72.

Our Company estimates that the average time required by our Company or the Registrar to the Offer or the relevant Designated Intermediary, for the redressal of routine investor grievances shall be 10 Working Days from the date of receipt of the complaint. In case of non-routine complaints and complaints where external agencies are involved, our Company will seek to redress these complaints as expeditiously as possible.

#### Exemption from complying with any provisions of securities laws, if any,

Nil

# Other confirmations

No person connected with the Offer, except for fees or commission for services rendered in relation to the Offer, shall offer any incentive, whether direct or indirect, in any manner, whether in cash or kind or services or otherwise to any Bidder for making a Bid.

[THE REMAINDER OF THIS PAGE IS INTENTIONALLY LEFT BLANK]

# SECTION VII OFFER RELATED INFORMATION TERMS OF THE OFFER

The Equity Shares being issued, offered and Allotted pursuant to the Offer shall be subject to the provisions of the Companies Act, SEBI ICDR Regulations, SCRA, SCRR, the MoA, AoA, SEBI Listing Regulations, the terms of the Red Herring Prospectus, the Prospectus, the abridged prospectus, Bid cum Application Form, the Revision Form, the CAN/Allotment Advice and other terms and conditions as may be incorporated in other documents/certificates that may be executed in respect of the Offer. The Equity Shares shall also be subject to laws as applicable, guidelines, rules, notifications and regulations relating to the issue of capital and listing and trading of securities issued from time to time by SEBI, the Government of India, the Stock Exchanges, the RBI, RoC and/or other authorities, as in force on the date of the Offer and to the extent applicable or such other conditions as may be prescribed by the SEBI, the Government of India, the Stock Exchanges, the RoC and/or any other authorities while granting its approval for the Offer.

The Equity Shares being offered pursuant to the Offer shall be subject to the provisions of the Companies Act, the Memorandum of Association and Articles of Association and shall rank pari-passu in all respects with the existing Equity Shares including in respect of voting and the right to receive dividend. In addition, the Allottees upon Allotment of Equity Shares under the Offer, will be entitled to dividend and other corporate benefits, if any, declared by our Company after the date of Allotment. For details, see "Description of Equity Shares and Terms of Articles of Association" on page 455.

## **Ranking of the Equity Shares**

The Equity Shares being Allotted pursuant to the Offer shall be subject to the provisions of the Companies Act, our Memorandum of Association and our Articles of Association and shall rank *pari passu* in all respects with the existing Equity Shares, including in respect of the right to receive dividend and voting. The Allottees, upon Allotment of Equity Shares under the Offer, will be entitled to dividend and other corporate benefits, if any, declared by our Company after the date of Allotment. For further details, see "*Description of Equity Shares and Terms of the Articles of Association*" beginning on page 455.

# **Mode of Payment of Dividend**

Our Company shall pay dividends, if declared, to the Shareholders in accordance with the provisions of the Companies Act, the Memorandum and Articles of Association and provisions of the SEBI Listing Regulations and any other guidelines or directions which may be issued by the Government in this regard. Dividends, if any, declared by our Company after the date of Allotment (pursuant to the transfer of Equity Shares from the Offer for Sale), will be payable to the Bidders who have been Allotted Equity Shares in the Offer, for the entire year, in accordance with applicable laws. For details, in relation to dividends, see "Dividend Policy" and "Description of Equity Shares and Terms of Articles of Association" beginning on pages 258 and 455, respectively.

#### Face Value, Offer Price, Floor Price and Price Band

The face value of each Equity Share is ₹ 10 and the Offer Price at the lower end of the Price Band is ₹ [•] per Equity Share and at the higher end of the Price Band is ₹ [•] per Equity Share. The Anchor Investor Offer Price is ₹ [•] per Equity Share. Cap Price shall be minimum 105% of the Floor Price and shall not exceed 120% of the Floor Price.

The Price Band and the minimum Bid Lot size for the Offer will be decided by our Company and the Selling Shareholders, in consultation with the BRLMs, as per applicable law and advertised in [●] editions of [●], an English national daily newspaper, [●] editions of [●], a Hindi daily newspaper, Hindi being the regional language of Himachal Pradesh, where our Registered Office is located, each with wide circulation, at least two Working Days prior to the Bid/Offer Opening Date and shall be made available to the Stock Exchanges for the purpose of uploading the same on their websites. The Price Band, along with the relevant financial ratios calculated at the Floor Price and at the Cap Price, shall be pre-filled in the Bid cum Application Forms available on the respective websites of the Stock Exchanges. The Offer Price shall be determined by our Company and the Selling Shareholders in consultation with the BRLMs after the Bid/ Offer Closing Date, on the basis of assessment of market demand for the Equity Shares issued and offered by way of Book Building Process.

At any given point of time, there shall be only one denomination for the Equity Shares.

#### The Offer

The Offer comprises a Fresh Issue and an Offer for Sale by the Selling Shareholders Expenses for the Offer shall be shared amongst our Company and the Selling Shareholders in the manner specified in "Objects of the Offer – Offer Expenses" on page 114.

## **Rights of the Equity Shareholders**

Subject to applicable laws, rules, regulations and guidelines and the Articles of Association, our equity Shareholders shall have the following rights:

- Right to receive dividends, if declared;
- Right to attend general meetings and exercise voting rights, unless prohibited by law;
- Right to vote on a poll either in person or by proxy, in accordance with the provisions of the Companies Act;
- Right to receive offers for rights shares and be allotted bonus shares, if announced;
- Right to receive surplus on liquidation, subject to any statutory and preferential claim being satisfied;
- Right of free transferability, subject to applicable laws including any RBI rules and regulations; and
- Such other rights, as may be available to a Shareholder of a listed public company under the Companies Act, the SEBI Listing Regulations and the Articles of Association of our Company.

For a detailed description of the main provisions of the Articles of Association of our Company relating to voting rights, dividend, forfeiture and lien, transfer, transmission and/or consolidation/splitting, see "Description of Equity Shares and Terms of Articles of Association" on page 455.

#### Allotment only in dematerialised form

Pursuant to Section 29 of the Companies Act, 2013 the Equity Shares shall be Allotted only in dematerialised form. As per the SEBI ICDR Regulations, the trading of the Equity Shares shall only be in dematerialised form on the Stock Exchanges.

In this context, our Company has entered into the following agreements with the respective Depositories and Registrar to the Offer:

- Tripartite Agreement dated March 18, 2019, among CDSL, our Company and the Registrar to the Offer
- Tripartite Agreement dated January 12, 2019, among NSDL, our Company and the Registrar to the Offer

# **Market Lot and Trading Lot**

Since trading of the Equity Shares on the Stock Exchanges shall only be in dematerialised form, the tradable lot is one Equity Share. Allotment in this Offer will be only in dematerialised form in multiples of one Equity Share subject to a minimum Allotment of  $[\bullet]$  Equity Shares.

## Compliance with disclosure and accounting norms

Our Company shall comply with all applicable disclosure and accounting norms as specified by SEBI from time to time.

#### Joint Holders

Subject to the provisions of the Articles of Association, where two or more persons are registered as the holders of the Equity Shares, they will be deemed to hold such Equity Shares as joint tenants with benefits of survivorship.

#### Jurisdiction

The courts of Mumbai, India will have exclusive jurisdiction in relation to this Offer.

#### Period of operation of subscription list

See "Bid/Offer Programme" on page 425.

# Nomination facility to Investors

In accordance with Section 72 of the Companies Act, 2013, read with the Companies (Share Capital and Debentures) Rules, 2014, the sole Bidder, or the first Bidder along with other joint Bidders, may nominate any one person in whom, in the event of the death of sole Bidder or in case of joint Bidders, death of all the Bidders, as the case may be, the Equity Shares Allotted, if any, shall vest. A person, being a nominee, entitled to the Equity Shares by reason of the death of the original holder(s), shall be entitled to the same advantages to which he or she would be entitled if he or she were the registered holder of the Equity Share(s). Where the nominee is a minor, the holder(s) may make a nomination to appoint, in the prescribed manner, any person to become entitled to Equity Share(s) in the event of his or her death during the minority. A nomination shall stand rescinded upon a sale/transfer/alienation of Equity Share(s) by the person nominating. A buyer will be entitled to make a fresh nomination in the manner prescribed. Fresh nomination can be made only on the prescribed form available on request at our Registered and Corporate Office or to the registrar and transfer agents of our Company.

Any person who becomes a nominee by virtue of the provisions of Section 72 of the Companies Act, 2013 shall upon the production of such evidence as may be required by the Board, elect either:

- a) to register himself or herself as the holder of the Equity Shares; or
- b) to make such transfer of the Equity Shares, as the deceased holder could have made.

Further, the Board may at any time give notice requiring any nominee to choose either to be registered himself or herself or to transfer the Equity Shares, and if the notice is not complied with within a period of 90 days, the Board may thereafter withhold payment of all dividends, bonuses or other monies payable in respect of the Equity Shares, until the requirements of the notice have been complied with.

Since the Allotment of Equity Shares in the Offer will be made only in dematerialized mode, there is no need to make a separate nomination with our Company. Nominations registered with respective Depository Participant of the Bidder would prevail. If the Bidder wants to change the nomination, they are requested to inform their respective Depository Participant.

Our Company shall comply with such disclosure and accounting norms as may be specified by SEBI from time to time.

#### Withdrawal of the Offer

Our Company and Selling Shareholders, in consultation with the BRLMs, reserve the right to not proceed with the Offer, in whole or part thereof, after the Bid/Offer Opening Date but before the Allotment. In the event that our Company and Selling Shareholder, in consultation with the BRLMs, decide not to proceed with the Offer, our Company shall issue a public notice in the newspapers in which the pre-Offer advertisements were published, within two days of the Bid/Offer Closing Date or such other time as may be prescribed by the SEBI, providing reasons for not proceeding with the Offer. In such event, the BRLMs through the Registrar to the Offer shall notify the SCSBs and the Sponsor Bank, to unblock the bank accounts of the ASBA Bidders within one Working Day from the date of receipt of such notification and also inform the Bankers to the Offer to process refunds to the Anchor Investors, as the case may be. Our Company shall also inform the same to the Stock Exchanges on which

the Equity Shares are proposed to be listed.

Notwithstanding the foregoing, the Offer is also subject to obtaining (i) the final listing and trading approvals of the Stock Exchanges, which our Company shall apply for after Allotment, and (ii) the final RoC approval of the Prospectus after it is filed with the RoC. If our Company and Selling Shareholders, in consultation with the Book Running Lead Managers withdraw the Offer after the Bid/Offer Closing Date and thereafter determines that it will proceed with a public offering of Equity Shares, our Company shall file a fresh draft red herring prospectus with the SEBI.

## **Bid/Offer Programme**

BID/OFFER OPENS ON	$[ullet]^{(1)}$
BID/OFFER CLOSES ON	$[\bullet]^{(2)}$

- (1) Our Company and Selling Shareholders, in consultation with the BRLMs, may consider participation by Anchor Investors. The Anchor Investor Bid/Offer Period shall be one Working Day prior to the Bid/Offer Opening Date in accordance with the SEBI ICDR Regulations
- (2) Our Company and Selling Shareholders, in consultation with the BRLMs, may consider closing the Bid/Offer Period for QIBs one day prior to the Bid/Offer Closing Date in accordance with the SEBI ICDR Regulations.

# An indicative timetable in respect of the Offer is set out below:

Event	Indicative Date
Finalisation of Basis of Allotment with the Designated Stock Exchange	On or about [●]
Initiation of refunds (if any, for Anchor Investors)/unblocking of funds from ASBA Account*	On or about [●]
Credit of Equity Shares to demat accounts of Allottees	On or about [●]
Commencement of trading of the Equity Shares on the Stock Exchanges	On or about [●]

\* In case of (i) any delay in unblocking of amounts in the ASBA Accounts (including amounts blocked through the UPI Mechanism) for cancelled/ withdrawn/ deleted ASBA Forms, the Bidder shall be compensated at a uniform rate of ₹100 per day or 15% per annum of the Bid Amount, whichever is higher from the date on which the request for cancellation/withdrawal/ deletion is placed in the Stock Exchanges bidding platform until the date on which the amounts are unblocked (ii) any blocking of multiple amounts for the same ASBA Form (for amounts blocked through the UPI Mechanism), the Bidder shall be compensated at a uniform rate ₹100 per day or 15% per annum of the total cumulative blocked amount except the original application amount, whichever is higher from the date on which such multiple amounts were blocked till the date of actual unblock; (iii) any blocking of amounts more than the Bid Amount, the Bidder shall be compensated at a uniform rate of ₹100 per day or 15% per annum of the difference in amount, whichever is higher from the date on which such excess amounts were blocked till the date of actual unblock; (iv) any delay in unblocking of non-allotted/partially allotted Bids, exceeding four Working Days from the Bid/Offer Closing Date, the Bidder shall be compensated at a uniform rate of ₹100 per day or 15% per annum of the Bid Amount, whichever is higher for the entire duration of delay exceeding four Working Days from the Bid/ Offer Closing Date by the SCSB responsible for causing such delay in unblocking. The post Offer BRLMs shall, in their sole discretion, identify and fix the liability on such intermediary or entity responsible for such delay in unblocking. The Bidder shall be compensated in the manner specified in the SEBI circular no. SEBI/HO/CFD/DIL1/CIR/P/2021/47 dated March 31, 2021 and SEBI circular no. SEBI/HO/CFD/DIL2/CIR/P/2021/2480/1/M dated March 16, 2021, as amended pursuant to SEBI circular no. SEBI/HO/CFD/DIL2/P/CIR/2021/570 dated June 2, 2021, which for the avoidance of doubt, shall be deemed to be incorporated in the deemed agreement of the Company with the SCSBs, to the extent applicable.

The above timetable, other than the Bid/Offer Closing Date, is indicative and does not constitute any obligation or liability on our Company, our Selling Shareholders or the BRLMs.

Whilst our Company shall ensure that all steps for the completion of the necessary formalities for the listing and the commencement of trading of the Equity Shares on the Stock Exchanges are taken within six Working Days of the Bid/Offer Closing Date, the timetable may be extended due to various factors, such as extension of the Bid/Offer Period by our Company and Selling Shareholders, in consultation with the

BRLMs, revision of the Price Band or any delay in receiving the final listing and trading approval from the Stock Exchanges. In terms of the SEBI circular SEBI/HO/CFD/DIL1/CIR/P/2021/47 dated March 31, 2021, and SEBI Notification No. No. SEBI/LAD-NRO/GN/ 2022/ 63 dated January 14, 2022, our Company shall within four days from the closure of the Offer, refund the subscription amount received in case of non – receipt of minimum subscription. In case our Company fails to obtain listing or trading permission from the Stock Exchanges for the Equity Shares it shall refund the entire money received on application within 4 days of receipt of intimation of such rejection. The commencement of trading of the Equity Shares will be entirely at the discretion of the Stock Exchanges and in accordance with the applicable laws. The Selling Shareholders confirms that it shall extend such reasonable support and co-operation required by our Company and the BRLMs for completion of the necessary formalities for listing and commencement of trading of the Equity Shares at the Stock Exchanges within six Working Days from the Bid/Offer Closing Date or such other period as may be prescribed by SEBI.

In terms of the UPI Circulars, in relation to the Offer, the Book Running Lead Managers will be required to submit reports of compliance with timelines and activities prescribed by SEBI in connection with the allotment and listing procedure within six Working Days from the Bid/ Offer Closing Date, identifying non-adherence to timelines and processes and an analysis of entities responsible for the delay and the reasons associated with it.

#### **Submission of Bids (other than Bids from Anchor Investors):**

Bid/Offer Period (except the Bid/Offer Closing Date)					
Submission and Revision in Bids	Only between 10.00 a.m. and 5.00 p.m. (Indian				
	Standard Time ("IST")				
Bid/Offer Closing Date*					
Submission and Revision in Bids	Only between 10.00 a.m. and 3.00 p.m. IST				

<sup>\*</sup>UPI mandate end time and date shall be at 12.00 pm on [•].

#### On the Bid/ Offer Closing Date, Bids shall be uploaded until:

- (i) 4.00 p.m. IST in case of Bids by QIBs and Non-Institutional Bidders, and
- (ii) until 5.00 p.m. IST or such extended time as permitted by the Stock Exchanges, in case of Bids by RIBs.

On Bid/Offer Closing Date, extension of time may be granted by Stock Exchanges only for uploading Bids received by Retail Individual Bidders, after taking into account the total number of Bids received and as reported by the BRLMs to the Stock Exchanges.

The Registrar to the Offer shall submit the details of cancelled/withdrawn/deleted applications to the SCSB's on daily basis within 60 minutes of the Bid closure time from the Bid/Offer Opening Date till the Bid/Offer Closing Date by obtaining the same from the Stock Exchanges. The SCSB's shall unblock such applications by the closing hours of the Working Day.

To avoid duplication, the facility of re-initiation provided to Syndicate Members shall preferably be allowed only once per bid/batch and as deemed fit by the Stock Exchanges, after closure of the time for uploading Bids.

It is clarified that Bids not uploaded on the electronic bidding system or in respect of which the full Bid Amount is not blocked by SCSBs or not blocked under the UPI Mechanism in the relevant ASBA Account, as the case may be, would be rejected.

Due to limitation of time available for uploading the Bids on the Bid/Offer Closing Date, Bidders are advised to submit their Bids one day prior to the Bid/Offer Closing Date. Any time mentioned in this Draft Red Herring Prospectus is IST. Bidders are cautioned that, in the event a large number of Bids are received on the Bid/Offer Closing Date, some Bids may not get uploaded due to lack of sufficient time. Such Bids that cannot be uploaded will not be considered for allocation under this Offer. Bids will be accepted only during Working Days during the Bid / Offer Period.

Investors may please note that as per letter no. List/SMD/SM/2006 dated July 3, 2006 and letter no. NSE/IPO/25101-6 dated July 6, 2006 issued by BSE and NSE respectively, Bids and any revision in Bids shall not be accepted on Saturdays and public holidays as declared by the Stock Exchanges. Bids and revisions by

ASBA Bidders shall be uploaded by the relevant Designated Intermediary in the electronic system to be provided by the Stock Exchanges. It is clarified that Bids not uploaded on the electronic bidding system or in respect of which the full Bid Amount is not blocked by SCSBs or not blocked under the UPI Mechanism in the relevant ASBA Account, as the case may be, would be rejected Our Company and Selling Shareholders, in consultation with the BRLMs, reserves the right to revise the Price Band during the Bid/Offer Period. The revision in the Price Band shall not exceed 20% on either side, i.e. the Floor Price can move up or down to the extent of 20% of the Floor Price and the Cap Price will be revised accordingly. Provided that Cap Price shall remain minimum 105% of the Floor Price and shall not exceed 120% of the Floor Price.

In case of revision in the Price Band, the Bid/Offer Period shall be extended for at least three additional Working Days after such revision, subject to the Bid/Offer Period not exceeding 10 Working Days. In cases of force majeure, banking strike or similar circumstances, our Company and Selling Shareholders, in consultation with the BRLMs, for reasons to be recorded in writing, extend the Bid/Offer Period for a minimum of three Working Days, subject to the Bid/Offer Period not exceeding 10 Working Days. Any revision in Price Band, and the revised Bid/Offer Period, if applicable, shall be widely disseminated by notification to the Stock Exchanges, by issuing a press release and also by indicating the change on the terminals of the Syndicate Members and by intimation to the Designated Intermediaries.

In case of discrepancy in data entered in the electronic book vis-vis data contained in the Bid cum Application Form for a particular Bidder, the details as per the Bid file received from the Stock Exchanges shall be taken as the final data for the purpose of Allotment.

## **Minimum Subscription**

If our Company does not receive the minimum subscription in the Offer equivalent to at least 10% post Offer paid up Equity Share capital of our Company (the minimum number of securities as specified under Rule 19(2)(b) of the SCRR), including through devolvement of Underwriters, as applicable, within 60 days from the date of Bid/ Offer Closing Date on the date of closure of the Offer or; the minimum subscription of 90% of the Fresh Issue on the date of closure of the Offer; or withdrawal of applications; or after technical rejections; or if the listing or trading permission is not obtained from the Stock Exchanges for the Equity Shares so offered under the Offer Document, our Company shall forthwith refund the entire subscription amount received. In terms of the SEBI circular SEBI/HO/CFD/DIL1/CIR/P/2021/47 dated March 31, 2021, and SEBI notification No. SEBI/LAD-NRO/GN/ 2022/ 63 dated January 14, 2022, our Company shall within four days from the closure of the Offer or within 4 days of receipt of intimation of rejection of listing by the stock exchange and refund the subscription amount received in case of non – receipt of minimum subscription or in case our Company fails to obtain listing or trading permission from the Stock Exchanges for the Equity Shares, as may be applicable. If there is a delay beyond the prescribed time, the Selling Shareholders, to the extent applicable, and our Company shall pay interest prescribed under the applicable law.

In the event of undersubscription in the Offer, subject to receiving minimum subscription for 90% of the Fresh Issue and compliance with Rule 19(2)(b) of the Securities Contracts (Regulation) Rules, 1957, Equity Shares will be Allotted first towards the Fresh Issue from the valid bid followed by Allotment of Equity Shares offered by Selling Shareholders proportion of Equity Shares offered by them in the Offer for Sale. The Selling Shareholders shall reimburse, in proportion to the portion of its Offered Shares, any expenses and interest incurred by our Company on behalf of such Selling Shareholders for any delays in making refunds as required under the Companies Act and any other applicable law, provided that such Selling Shareholders shall not be responsible or liable for payment of such expenses or interest, unless such delay is solely and directly attributable to an act or omission of such Selling Shareholders.

Further, in terms of Regulation 49(1) of the SEBI ICDR Regulations, our Company shall ensure that the number of Bidders to whom the Equity Shares will be Allotted will be not less than 1,000.

In the event of undersubscription in the Offer, subject to receiving minimum subscription for 90% of the Fresh Issue and compliance with Rule 19(2)(b) of the Securities Contracts (Regulation) Rules, 1957, Equity Shares will be Allotted first towards the Fresh Issue from the valid bid followed by Allotment of Equity Shares offered by Selling Shareholders proportion of Equity Shares offered by them in the Offer for Sale.

## **Arrangements for Disposal of Odd Lots**

There are no arrangements for disposal of odd lots since our Equity Shares will be traded in dematerialised form

only and market lot for our Equity Shares will be one Equity Share.

#### **New Financial Instruments**

Our Company is not issuing any new financial instruments through this Offer.

## Restrictions, if any on Transfer and Transmission of Equity Shares

Except for lock-in of the pre-Offer capital of our Company, lock-in of the Promoters' minimum contribution under the SEBI ICDR Regulations and the Anchor Investor lock-in as provided in "Capital Structure" on page 81 and except as provided under the Articles of Association, there are no restrictions on transfer of the Equity Shares.

Further, there are no restrictions on transmission of any shares of our Company and on their consolidation or splitting, except as provided in the Articles of Association. For details, see "Description of Equity Shares and Terms of Articles of Association" beginning on page 455.

## **Allotment only in Dematerialized Form**

Pursuant to Section 29 of the Companies Act, 2013, the Equity Shares in the Offer shall be Allotted only in dematerialised form. Further, as per the SEBI ICDR Regulations, the trading of the Equity Shares shall only be in dematerialised form on the Stock Exchanges.

### **OFFER STRUCTURE**

Initial public Offer of up to [●] Equity Shares for cash at a price of ₹ [●] per Equity Share (including a premium of ₹[●] per Equity Share) aggregating to ₹ [●] comprising of a Fresh Issue of up to [●] Equity Shares aggregating up to ₹ 40,000 lakhs and an Offer for Sale of up to 11,08,037 Equity Shares aggregating up to ₹ [●] by the Selling Shareholders, comprising of up to 2,75,000 Equity Shares aggregating up to ₹ [●] lakhs by Yashovardhan Saboo, up to 5,00,000 Equity Shares aggregating up to ₹ [●] lakhs by Mahen Distribution Limited, up to 1,50,000 Equity Shares aggregating up to ₹ [●] lakhs by Saboo Ventures LLP, up to 60,000 Equity Shares aggregating up to ₹ [●] lakhs by Anuradha Saboo, up to 15,000 Equity Shares aggregating up to ₹ [●] lakhs by Jai Vardhan Saboo, , up to 10,500 Equity Shares aggregating up to ₹ [●] lakhs by Anil Khanna, up to 19,231 Equity Shares aggregating up to ₹ [●] lakhs by Nagarajan Subramanian, up to 10,556 Equity Shares aggregating up to ₹ [●] lakhs by Karan Singh Bhandari, up to 2,125 Equity Shares aggregating up to ₹ [●] lakhs by Harsh Vardhan Bhuwalka, up to 2,125 Equity Shares aggregating up to ₹ [●] lakhs by Anand Vardhan Bhuwalka, up to ₹ [●] lakhs by Manju Bhuwalka. The Offer shall constitute [●] % of the post-Offer paid-up Equity Share capital of our Company.

Our Company, in consultation with the BRLMs, may consider a Pre-IPO Placement. If the Pre-IPO Placement is completed, the Fresh Issue will be reduced to the extent of such Pre-IPO Placement, subject to the Offer constituting at least [•]% of the post-Offer paid up Equity Share capital of our Company.

The face value of the Equity Shares is ₹ 10 each.

The Offer is being made through the Book Building Process:

Particulars	QIBs	Non-Institutional Bidders	Retail Individual Bidders
Number of Equity Shares available for Allotment/ allocation (2)	Not more than [●] Equity Shares	Not less than [●] Equity Shares available for allocation or Offer less allocation to QIB Bidders and Retail Individual Bidders	Not less than [●] Equity Shares available for allocation or Offer less allocation to QIB Bidders and Non-Institutional Bidders
Percentage of Offer size available for Allotment/allocation	Not more than 50% of the Offer shall be available for allocation to QIBs. However, 5% of the QIB Portion (excluding the Anchor Investor Portion) shall be available for allocation proportionately to Mutual Funds only. Mutual Funds participating in the Mutual Fund Portion will also be eligible for allocation in the remaining balance QIB Portion (excluding the Anchor Investor Portion). The unsubscribed portion in the Mutual Fund Portion will be available for allocation to other	Not less than 15% of the Offer or the Offer less allocation to QIBs and Retail Individual Bidders will be available for allocation.	Not less than 35% of the Offer or Offer less allocation to QIBs and Non-Institutional Bidders will be available for allocation

Particulars	QIBs	Non-Institutional Bidders	Retail Individual Bidders
	QIBs		
Basis of Allotment/allocation if respective category is oversubscribed*	Proportionate as follows (excluding the Anchor Investor Portion): (a) up to [●] Equity Shares shall be available for allocation on a proportionate basis to Mutual Funds only; and (b) [●] Equity Shares shall be available for allocation on a proportionate basis to all QIBs, including Mutual Funds receiving allocation as per (a) above. Up to 60% of the QIB Portion (of up to [●] Equity Shares) may be allocated on a discretionary basis to Anchor Investors of which one-third shall be available for allocation to Mutual Funds only, subject to valid Bid received from Mutual Funds at or above the Anchor Investor Allocation Price	Proportionate	Allotment to each Retail Individual Bidder shall not be less than the minimum Bid lot, subject to availability of Equity Shares in the Retail Portion and the remaining available Equity Shares if any, shall be allotted on a proportionate basis. For details see, "Offer Procedure" on page 433.
Minimum Bid	Such number of Equity Shares and in multiples of [•] Equity Shares so that the Bid Amount exceeds ₹200,000	Such number of Equity Shares and in multiples of [●] Equity Shares so that the Bid Amount exceeds ₹200,000	[•] Equity Shares
Maximum Bid	Such number of Equity Shares in multiples of [●] Equity Shares so that the Bid does not exceed the size of the Offer, subject to applicable limits	Such number of Equity Shares in multiples of [•] Equity Shares so that the Bid does not exceed the size of the Offer (excluding the QIB Portion), subject to applicable limits	Such number of Equity Shares in multiples of [•] Equity Shares so that the Bid Amount does not exceed ₹200,000
Mode of Allotment	Compulsorily in demateria	lized form	<u> </u>
Bid Lot	[•] Equity Shares and in m	nultiples of [•] Equity Shares	s thereafter
Allotment Lot	A minimum of [●] Equity	Shares and thereafter in mul-	tiples of one Equity Share
Trading Lot	One Equity Share		
Who can apply <sup>(3) (4)</sup>	Public financial institutions as specified in Section 2(72) of the	Resident Indian individuals, Eligible NRIs on a non-	Resident Indian individuals, Eligible NRIs and HUFs (in the

Particulars	QIBs	Non-Institutional Bidders	Retail Individual Bidders
	Companies Act 2013, scheduled commercial banks, mutual funds registered with SEBI, FPIs (other than individuals, corporate bodies and family offices), VCFs, AIFs, state industrial development corporation, insurance company registered with IRDAI, provident fund with minimum corpus of ₹2,500 lakhs, pension fund with minimum corpus of ₹2,500 lakhs National Investment Fund set up by the Government, insurance funds set up and managed by army, navy or air force of the Union of India, insurance funds set up and managed by the Department of Posts, India and Systemically Important NBFCs	repatriable basis, HUFs (in the name of Karta), companies, corporate bodies, scientific institutions, societies, trusts and FPIs who are individuals, corporate bodies and family offices which are recategorized as category II FPIs and registered with SEBI	name of Karta)
Terms of Payment	Investors at the time of sub In case of all other Bidders of the ASBA Bidder (other the UPI Mechanism (for B	ors: Full Bid Amount shall omission of their Bids <sup>(4)</sup> :: Full Bid Amount shall be be than Anchor Investors) or by RIBs using the UPI Mechanic submission of the ASBA Fo	plocked in the bank account to the Sponsor Bank through sm) that is specified in the
Mode of Bidding	Only through the ASBA pr	rocess (except for Anchor In	vestors).

<sup>\*</sup>Assuming full subscription in the Offer

- (1) Our Company and Selling Shareholders, in consultation with the BRLMs, may allocate up to 60% of the QIB Portion to Anchor Investors on a discretionary basis in accordance with the SEBI ICDR Regulations. One-third of the Anchor Investor Portion shall be reserved for domestic Mutual Funds, subject to valid Bids being received from domestic Mutual Funds at or above the price Anchor Investor Allocation Price. In the event of under-subscription or non-Allotment in the Anchor Investor Portion, the balance Equity Shares in the Anchor Investor Portion shall be added to the Net QIB Portion. For details, see "Offer Structure" on page 429.
- (2) Subject to valid Bids being received at or above the Offer Price. This is an Offer in terms of Rule 19(2)(b) of the SCRR in compliance with Regulation 6(1)) of the SEBI ICDR Regulations.
- (3) In case of joint Bids, the Bid cum Application Form should contain only the name of the first Bidder whose name should also appear as the first holder of the beneficiary account held in joint names. The signature of only such first Bidder would be required in the Bid cum Application Form and such first Bidder would be deemed to have signed on behalf of the joint holders. Our Company reserves the right to reject, in its absolute discretion, all or any multiple Bids, except as otherwise permitted, in any or all categories.
- (4) Full Bid Amount shall be payable by the Anchor Investors at the time of submission of the Anchor Investor Application Forms provided that any difference between the Anchor Investor Allocation Price and the Anchor Investor Offer Price shall be payable by the Anchor Investor Pay-In Date as indicated

in the CAN. Bidders will be required to confirm and will be deemed to have represented to our Company, the Selling Shareholders, the Underwriters, their respective directors, officers, agents, affiliates and representatives that they are eligible under applicable law, rules, regulations, guidelines and approvals to acquire the Equity Shares.

Subject to valid Bids being received at or above the Offer Price, under-subscription, if any, in the Non-Institutional Portion or the Retail Portion would be allowed to be met with spill-over from other categories or a combination of categories at the discretion of our Company and the Selling Shareholder, in consultation with the BRLMs and the Designated Stock Exchange, on a proportionate basis. However, under-subscription, if any, in the QIB Portion will not be allowed to be met with spill-over from other categories or a combination of categories. For further details, see "Terms of the Offer" on page 422.

#### OFFER PROCEDURE

All Bidders should read the General Information Document for Investing in Public Issues prepared and issued in accordance with the circular no. SEBI/HO/CFD/DIL1/CIR/P/2020/37 dated March 17, 2020, and the UPI Circulars (the "General Information Document") which highlights the key rules, processes and procedures applicable to public issues in general in accordance with the provisions of the Companies Act, the SCRA, the SCRR and the SEBI ICDR Regulations which is part of the abridged prospectus accompanying the Bid cum Application Form. The General Information Document is available on the websites of the Stock Exchanges and the BRLMs. Please refer to the relevant provisions of the General Information Document which are applicable to the Offer. The investors should note that the details and process provided in the General Information Document should be read along with this section.

Additionally, all Bidders may refer to the General Information Document for information in relation to (i) Category of investors eligible to participate in the Offer; (ii) maximum and minimum Bid size; (iii) price discovery and allocation; (iv) Payment Instructions for ASBA Bidders/Applicants; (v)Issuance of CAN and allotment in the Offer; (vi) General instructions (limited to instructions for completing the Bid Form); (vii) Submission of Bid cum Application Form; (viii) Other Instructions (limited to joint bids in cases of individual, multiple bids and instances when an application would be rejected on technical grounds); (ix) applicable provisions of the Companies Act, 2013 relating to punishment for fictitious applications; (x) mode of making refunds; (xi) Designated Date; (xii) interest in case of delay in allotment or refund; and (xiii) disposal of applications.

SEBI vide its circular no. SEBI/HO/CFD/DIL2/CIR/P/2018/138 dated November 1, 2018, read with its circular no. SEBI/HO/CFD/DIL2/CIR/P/2019/50 dated April 3, 2019, has introduced an alternate payment mechanism using Unified Payments Interface ("UPI") and consequent reduction in timelines for listing in a phased manner. From January 1, 2019, the UPI Mechanism for RIBs applying through Designated Intermediaries was made effective along with the existing process and existing timeline of T+6 days. ("UPI Phase I"). The UPI Phase I was effective till June 30, 2019.

With effect from July 1, 2019, SEBI vide its circular no. SEBI/HO/CFD/DIL2/CIR/P/2019/76 dated June 28, 2019, read with circular bearing number SEBI/HO/CFD/DIL2/CIR/P/2019/85 dated July 26, 2019 with respect to Bids by RIBs through Designated Intermediaries (other than SCSBs), the existing process of physical movement of forms from such Designated Intermediaries to SCSBs for blocking of funds has been discontinued and only the UPI Mechanism for such Bids with existing timeline of T+6 days was mandated for a period of three months or launch of five main board public issues, whichever is later ("UPI Phase II"). Subsequently, however, SEBI vide its circular no. SEBI/HO/CFD/DIL2/CIR/P/2020/50 dated March 30, 2020, extended the timeline for implementation of UPI Phase II till further notice. The final reduced timeline will be made effective using the UPI Mechanism for applications by RIBs ("UPI Phase III"), as may be prescribed by SEBI. The Offer will be undertaken pursuant to the processes and procedures under UPI Phase II, subject to any circulars, clarification or notification issued by the SEBI from time to time. Further, SEBI vide its circular no. SEBI/HO/CFD/DIL2/CIR/P/2021/2480/1/M dated March 16, 2021, as amended pursuant to SEBI circular no. SEBI/HO/CFD/DIL2/P/CIR/2021/570 dated June 2, 2021, has introduced certain additional measures for streamlining the process of initial public offers and redressing investor grievances. This circular is effective for initial public offers opening on or after May 1, 2021, and the provisions of this circular are deemed to form part Herring Subsequently. RedProspectus. SEBIvide SEBI/HO/CFD/DIL2/P/CIR/2021/570 dated June 2, 2021, and the provisions of this circular, as amended, are deemed to form part of this Draft Red Herring Prospectus. In case of any delay in unblocking of amounts in the ASBA Accounts (including amounts blocked through the UPI Mechanism) exceeding four Working Days from the Bid/Offer Closing Date, in accordance with the SEBI circular no. SEBI/HO/CFD/DIL1/CIR/P/2021/47 dated March 31, 2021, the Bidder shall be compensated at a uniform rate of ₹100 per day for the entire duration of delay exceeding four Working Days from the Bid/Offer Closing Date by the intermediary responsible for causing such delay in unblocking. The BRLMs shall, in their sole discretion, identify and fix the liability on such intermediary or entity responsible for such delay in unblocking.

The processing fees for applications made by Retail Individual Bidders using the UPI Mechanism may be released to the remitter banks (SCSBs) only after such banks provide a written confirmation on compliance with SEBI Circular No: SEBI/HO/CFD/DIL2/P/CIR/2021/570 dated June 02, 2021, read with SEBI Circular No: SEBI/HO/CFD/DIL2/CIR/P/2021/2480/1/M dated March 16, 2021.

Our Company, the Selling Shareholders and the BRLMs do not accept any responsibility for the completeness and accuracy of the information stated in this section and are not liable for any amendment, modification or change in the applicable law which may occur after the date of this Draft Red Herring Prospectus. Bidders are advised to make their independent investigations and ensure that their Bids are submitted in accordance with applicable laws and do not exceed the investment limits or maximum number of the Equity Shares that can be held by them under applicable law or as specified in the Red Herring Prospectus and the Prospectus.

Further, our Company and the Syndicate are not liable for any adverse occurrences consequent to the implementation of the UPI Mechanism for application in this Offer.

# **Book Building Procedure**

The Offer is being made in terms of Rule 19(2)(b) of the SCRR through the Book Building Process in accordance with Regulation 6(1) of the SEBI ICDR Regulations wherein not more than 50% of the Offer shall be allocated on a proportionate basis to QIBs, provided that our Company and Selling Shareholders, in consultation with the BRLMs, allocate up to 60% of the QIB Portion to Anchor Investors on a discretionary basis in accordance with the SEBI ICDR Regulations, of which one-third shall be reserved for domestic Mutual Funds, subject to valid Bids being received from domestic Mutual Funds at or above the Anchor Investor Allocation Price. In the event of under-subscription, or non-allotment in the Anchor Investor Portion, the balance Equity Shares shall be added to the Net QIB Portion. Further, 5% of the Net QIB Portion shall be available for allocation on a proportionate basis only to Mutual Funds, and spill-over from the remainder of the Net QIB Portion shall be available for allocation on a proportionate basis to all QIBs (other than Anchor Investors), including Mutual Funds, subject to valid Bids being received at or above the Offer Price. Further, not less than 15% of the Offer shall be available for allocation to Retail Individual Bidders in accordance with the SEBI ICDR Regulations, subject to valid Bids being received at or above the Offer Price.

Under-subscription, if any, in any category, except in the QIB Portion, would be allowed to be met with spill over from any other category or combination of categories of Bidders at the discretion of our Company and Selling Shareholders, in consultation with the BRLMs the Designated Stock Exchange subject to receipt of valid Bids received at or above the Offer Price. Undersubscription, if any, in the QIB Portion, would not be allowed to be met with spill-over from any other category or a combination of categories.

The Equity Shares, on Allotment, shall be traded only in the dematerialized segment of the Stock Exchanges.

Investors should note that the Equity Shares will be Allotted to all successful Bidders only in dematerialised form. The Bid cum Application Forms which do not have the details of the Bidders' depository account, including DP ID, Client ID, PAN and UPI ID, for RIBs using the UPI Mechanism, shall be treated as incomplete and will be rejected. Bidders will not have the option of being Allotted Equity Shares in physical form. However, they may get the Equity Shares rematerialized subsequent to Allotment of the Equity Shares in the Offer, in compliance with applicable laws.

Investors must ensure that their PAN is linked with Aadhaar and are in compliance with CBDT notification dated February 13, 2020 and press release dated June 25, 2021

# Phased implementation of Unified Payments Interface

SEBI has issued the UPI Circulars in relation to streamlining the process of public issue of inter alia, equity shares. Pursuant to the UPI Circulars, the UPI Mechanism has been introduced in a phased manner as a payment mechanism (in addition to mechanism of blocking funds in the account maintained with SCSBs under ASBA) for applications by RIBs through Designated Intermediaries with the objective to reduce the time duration from public issue closure to listing from six Working Days to up to three Working Days. Considering the time required for making necessary changes to the systems and to ensure complete and smooth transition to the UPI payment mechanism, the UPI Circulars have introduced the UPI Mechanism in three phases in the following manner:

**Phase I**: This phase was applicable from January 1, 2019, until March 31, 2019, or floating of five main board public issues, whichever was later. Subsequently, the timeline for implementation of Phase I was extended till June 30, 2019. Under this phase, a RIB had the option to submit the ASBA Form with any of the Designated Intermediary and use his/her UPI ID for the purpose of blocking of funds. The time duration from public issue closure to listing continued to be six Working Days.

**Phase II**: This phase has become applicable from July 1, 2019, and was to initially continue for a period of three months or floating of five main board public issues, whichever is later. SEBI vide its circular no. SEBI/HO/CFD/DCR2/CIR/P/2019/133 dated November 8, 2019, decided to extend the timeline for implementation of UPI Phase II until March 31, 2020. Subsequently, SEBI vide its circular no. SEBI/HO/CFD/DIL2/CIR/P/2020/50 dated March 30, 2020, extended the timeline for implementation of UPI Phase II till further notice. Under this phase, submission of the ASBA Form by RIBs through Designated Intermediaries (other than SCSBs) to SCSBs for blocking of funds has been discontinued and replaced by the UPI Mechanism. However, the time duration from public issue closure to listing continues to be six Working Days during this phase.

**Phase III**: The commencement period of Phase III is yet to be notified. In this phase, the time duration from public issue closure to listing would be reduced to three Working Days.

Pursuant to the UPI Streamlining Circular, SEBI has set out specific requirements for redressal of investor grievances for applications that have been made through the UPI Mechanism. The requirements of the UPI Streaming Circular include, appointment of a nodal officer by the SCSB and submission of their details to SEBI, the requirement for SCSBs to send SMS alerts for the blocking and unblocking of UPI mandates, the requirement for the Registrar to submit details of cancelled, withdrawn or deleted applications, and the requirement for the bank accounts of unsuccessful Bidders to be unblocked no later than one day from the date on which the Basis of Allotment is finalised. Failure to unblock the accounts within the timeline would result in the SCSBs being penalised under the relevant securities law. Additionally, if there is any delay in the redressal of investors' complaints, the relevant SCSB as well as the post – Offer BRLM will be required to compensate the concerned investor.

The Offer will be made under UPI Phase II of the UPI Circular, unless UPI Phase III of the UPI Circular becomes effective and applicable on or prior to the Bid/Offer Opening Date. All SCSBs offering facility of making application in public issues shall also provide facility to make application using UPI. The Company will be required to appoint one of the SCSBs as a sponsor bank to act as a conduit between the Stock Exchanges and NPCI in order to facilitate collection of requests and / or payment instructions of the RIBs using the UPI.

For further details, refer to the General Information Document available on the websites of the Stock Exchanges and the BRLMs.

# **Bid cum Application Form**

Copies of the Bid cum Application Form (other than for Anchor Investors) and the abridged prospectus will be available with the Designated Intermediaries at the Bidding Centres, and our Registered Office. An electronic copy of the Bid cum Application Form will also be available for download on the websites of NSE (www.nseindia.com) and BSE (www.bseindia.com) at least one day prior to the Bid/Offer Opening Date.

Copies of the Anchor Investor Application Form will be available with the BRLMs.

All Bidders (other than Anchor Investors) shall mandatorily participate in the Offer only through the ASBA process.

Anchor Investors are not permitted to participate in the Offer through the ASBA process. The RIBs can additionally Bid through the UPI Mechanism. RIBs bidding using the UPI Mechanism must provide the valid UPI ID in the relevant space provided in the Bid cum Application Form and the Bid cum Application Form that does not contain the UPI ID are liable to be rejected. Retail Individual Investors Bidding using the UPI Mechanism may also apply through the SCSBs and mobile applications using the UPI handles as provided on the website of SEBI ASBA Bidders (other than Retail Individual Investors using UPI Mechanism) must provide bank account details and authorisation to block funds in their respective ASBA Accounts in the relevant space provided in the ASBA Form and the ASBA Forms that do not contain such details are liable to be rejected or the UPI ID, as applicable, in the relevant space provided in the ASBA Form.

ASBA Bidders shall ensure that the Bids are made on ASBA Forms bearing the stamp of the Designated Intermediary, submitted at the Bidding Centres only (except in case of electronic ASBA Forms) and the ASBA Forms not bearing such specified stamp are liable to be rejected. RIBs using UPI Mechanism, may submit their

ASBA Forms, including details of their UPI IDs, with the Syndicate, Sub-Syndicate members, Registered Brokers, RTAs or CDPs. RIBs authorising an SCSB to block the Bid Amount in the ASBA Account. RIBs may also submit their ASBA Forms with the SCSBs (except RIBs using the UPI Mechanism). ASBA bidders must ensure that the ASBA Account has sufficient credit balance such that an amount equivalent to the full Bid Amount can be blocked by the SCSB or the Sponsor Bank, as applicable at the time of submitting the Bid. In order to ensure timely information to Bidders, SCSBs are required to send SMS alerts to investors intimating them about Bid Amounts blocked/unblocked.

The Sponsor Bank shall host a web portal for intermediaries (closed user group) from the date of Bid/Offer Opening Date till the date of listing of the Equity Shares with details of statistics of mandate blocks/unblocks, performance of apps and UPI handles, down-time/network latency (if any) across intermediaries and any such processes having an impact/bearing on the Offer Bidding process. The prescribed colour of the Bid cum Application Form for the various categories is as follows:

Category	Colour of Bid cum Application Form*
Resident Indians, including resident QIBs, Non-Institutional Bidders, Retail	[•]
Individual Bidders and Eligible NRIs applying on a non-repatriation basis	
Eligible NRIs, FVCIs, FPIs and registered bilateral and multilateral	[•]
institutions applying on a non-repatriation basis	
Anchor Investors	[•]

<sup>\*</sup>Excluding electronic Bid cum Application Forms

#### Notes:

- (1) Electronic Bid cum Application forms and the abridged prospectus will also be available for download on the website of NSE (www.nseindia.com) and BSE (www.bseindia.com)
- (2) Bid cum Application Forms for Anchor Investors shall be available at the offices of the BRLMs

In case of ASBA forms, the relevant Designated Intermediaries shall upload the relevant bid details in the electronic bidding system of the Stock Exchanges. For RIBs using UPI Mechanism, the Stock Exchanges shall share the Bid details (including UPI ID) with the Sponsor Bank on a continuous basis to enable the Sponsor Bank to initiate UPI Mandate Request to RIBs for blocking of funds. For ASBA Forms (other than RIBs using UPI Mechanism) Designated Intermediaries (other than SCSBs) shall submit/ deliver the ASBA Forms to the respective SCSB where the Bidder has an ASBA bank account and shall not submit it to any non-SCSB bank or any Escrow Collection Bank. Stock Exchanges shall validate the electronic bids with the records of the CDP for DP ID/Client ID and PAN, on a real time basis and bring inconsistencies to the notice of the relevant Designated Intermediaries, for rectification and re-submission within the time specified by Stock Exchanges. Stock Exchanges shall allow modification of either DP ID/Client ID or PAN ID, bank code and location code in the Bid details already uploaded.

The Sponsor Bank shall initiate request for blocking of funds through NPCI to RIBs, who shall accept the UPI Mandate Request for blocking of funds on their respective mobile applications associated with UPI ID linked bank account. The NPCI shall maintain an audit trail for every Bid entered in the Stock Exchanges bidding platform, and the liability to compensate RIBs (Bidding through UPI Mechanism) in case of failed transactions shall be with the concerned entity (i.e. the Sponsor Bank, NPCI or the issuer bank) at whose end the lifecycle of the transaction has come to a halt. The NPCI shall share the audit trail of all disputed transactions/ investor complaints to the Sponsor Banks and the issuer bank. The Sponsor Banks and the Bankers to the Issue shall provide the audit trail to the BRLMs for analysing the same and fixing liability. For ensuring timely information to investors, SCSBs shall send SMS alerts for mandate block and unblock including details specified in SEBI circular no. SEBI/HO/CFD/DIL2/CIR/P/2021/2480/1/M dated March 16, 2021, as amended pursuant to SEBI circular no. SEBI/HO/CFD/DIL2/P/CIR/2021/570 dated June 2, 2021. For all pending UPI Mandate Requests, the Sponsor Bank shall initiate requests for blocking of funds in the ASBA Accounts of relevant Bidders with a confirmation cut-off time of 12:00 pm on the first Working Day after the Bid/Issue Closing Date ("Cut-Off Time"). Accordingly, RIBs Bidding using through the UPI Mechanism should accept UPI Mandate Requests for blocking off funds prior to the Cut-Off Time and all pending UPI Mandate Requests at the Cut-Off Time shall lapse.

The Sponsor Bank will undertake a reconciliation of Bid responses received from Stock Exchanges and sent to NPCI and will also ensure that all the responses received from NPCI are sent to the Stock Exchanges platform with detailed error code and description, if any. Further, the Sponsor Bank will undertake reconciliation of all Bid

requests and responses throughout their lifecycle on daily basis and share reports with the BRLMs in the format and within the timelines as specified under the UPI Circulars. Sponsor Bank and issuer banks shall download UPI settlement files and raw data files from the NPCI portal after every settlement cycle and do a three way reconciliation with UPI switch data, CBS data and UPI raw data. NPCI is to coordinate with issuer banks and Sponsor Banks on a continuous basis.

# **ELECTRONIC REGISTRATION OF BIDS**

- a) The Designated Intermediary may register the Bids using the on-line facilities of the Stock Exchanges. The Designated Intermediaries can also set up facilities for off-line electronic registration of Bids, subject to the condition that they may subsequently upload the off-line data file into the on-line facilities for Book Building on a regular basis before the closure of the issue.
- b) On the Bid/Issue Closing Date, the Designated Intermediaries may upload the Bids till such time as may be permitted by the Stock Exchanges and as disclosed in this Draft Red Herring Prospectus.
- c) Only Bids that are uploaded on the Stock Exchanges Platform are considered for allocation/Allotment. The Designated Intermediaries are given till 1:00 pm on the next Working Day following the Bid/Offer Closing Date to modify select fields uploaded in the Stock Exchange Platform during the Bid/Offer Period after which the Stock Exchange(s) send the bid information to the Registrar to the Issue for further processing.

The Equity Shares offered in the Issue have not been and will not be registered under the U.S. Securities Act or the securities laws of any state of the United States and may not be offered or sold in the United States except pursuant to an exemption from, or in a transaction not subject to, the registration requirements of the U.S. Securities Act and applicable state securities laws. The Equity Shares are being offered and sold only outside the United States in reliance on Regulation S and the applicable laws of the jurisdictions where such offers and sales occurs.

The Equity Shares have not been and will not be registered, listed or otherwise qualified in any other jurisdiction outside India and may not be offered or sold, and Bids may not be made by persons in any such jurisdiction, except in compliance with the applicable laws of such jurisdiction.

# Participation by Promoters and members of the Promoter Group of the Company, the BRLMs and the Syndicate Members

The BRLMs and the Syndicate Members shall not be allowed to purchase Equity Shares in this Offer in any manner, except towards fulfilling their underwriting obligations. However, the associates and affiliates of the BRLMs and the Syndicate Members may Bid for Equity Shares in the Offer, either in the QIB Portion or in the Non-Institutional Portion as may be applicable to such Bidders, where the allocation is on a proportionate basis and such subscription may be on their own account or on behalf of their clients. All categories of investors, including associates or affiliates of the BRLMs and Syndicate Members, shall be treated equally for the purpose of allocation to be made on a proportionate basis.

Neither (i) the BRLMs or any associates of the BRLMs (except Mutual Funds sponsored by entities which are associates of the BRLMs or insurance companies promoted by entities which are associate of BRLMs or AIFs sponsored by the entities which are associate of the BRLMs or FPIs other than individuals, corporate bodies and family offices sponsored by the entities which are associates of the BRLMs) nor (ii) any "person related to the Promoters/ Promoter Group" shall apply in the Offer under the Anchor Investor Portion.

For the purposes of this section, a QIB who has any of the following rights shall be deemed to be a "person related to the Promoters/ Promoter Group": (a) rights under a shareholders' agreement or voting agreement entered into with the Promoters or Promoter Group; (b) veto rights; or (c) right to appoint any nominee director on our Board.

Further, an Anchor Investor shall be deemed to be an associate of the BRLMs, if: (a) either of them controls, directly or indirectly through its subsidiary or holding company, not less than 15% of the voting rights in the other; or (b) either of them, directly or indirectly, by itself or in combination with other persons, exercises control over the other; or (c) there is a common director, excluding a nominee director, amongst the Anchor Investor and the BRLMs.

The Promoters and members of the Promoter Group will not participate in the Offer, except to the extent of participation by our Promoters and members of the Promoter Group in the Offer for Sale.

## **Bids by Mutual Funds**

With respect to Bids by Mutual Funds, a certified copy of their SEBI registration certificate must be lodged along with the Bid cum Application Form. Failing this, our Company in consultation with the BRLMs reserve the right to reject any Bid without assigning any reason thereof.

Bids made by asset management companies or custodians of Mutual Funds shall specifically state names of the concerned schemes for which such Bids are made. In case of a Mutual Fund, a separate Bid can be made in respect of each scheme of the Mutual Fund registered with SEBI and such Bids in respect of more than one scheme of the Mutual Fund will not be treated as multiple Bids provided that the Bids clearly indicate the scheme concerned for which the Bid has been made.

No Mutual Fund scheme shall invest more than 10% of its NAV in equity shares or equity related instruments of any single company provided that the limit of 10% shall not be applicable for investments in case of index funds or sector or industry specific schemes. No Mutual Fund under all its schemes should own more than 10% of any company's paid-up share capital carrying voting rights.

## Bids by Eligible NRIs

Eligible NRIs may obtain copies of Bid cum Application Form from the Designated Intermediaries. Only Bids accompanied by payment in Indian Rupees or freely convertible foreign exchange will be considered for Allotment. Eligible NRI Bidders bidding on a non-repatriation basis by using Resident Forms should authorize their respective SCSB to block their Non-Resident Ordinary ("NRO") accounts or accept the UPI mandate request (in case of RIBs using the UPI Mechanism) for the full Bid Amount, at the time of the submission of the Bid cum Application Form. NRIs applying in the Offer through the UPI Mechanism are advised to enquire with the relevant bank, whether their account is UPI linked, prior to submitting a Bid cum Application Form.

Eligible NRIs intending to apply in the Offer on a repatriation basis cannot apply in the Offer.

Eligible NRIs Bidding on non-repatriation basis are advised to use the Bid cum Application Form for residents ([•] in colour).

For details of investment by NRIs, see "Restrictions on Foreign Ownership of Indian Securities" on page 453. Participation of Eligible NRIs shall be subject to the FEMA Non-debt Rules.

# Bids by HUFs

Bids by Hindu Undivided Families or HUFs, should be made in the individual name of the Karta. The Bidder/Applicant should specify that the Bid is being made in the name of the HUF in the Bid cum Application Form/Application Form as follows: "Name of sole or first Bidder/Applicant: XYZ Hindu Undivided Family applying through XYZ, where XYZ is the name of the *Karta*". Bids/Applications by HUFs will be considered at par with Bids/Applications from individuals.

# **Bids by FPIs**

In case of Bids made by FPIs, a certified copy of the certificate of registration issued under the SEBI FPI Regulations is required to be attached to the Bid cum Application Form, failing which our Company reserves the right to reject any Bid without assigning any reason.

To ensure compliance with the above requirement, SEBI, pursuant to its circular dated July 13, 2018, has directed that at the time of finalisation of the Basis of Allotment, the Registrar shall (i) use the PAN issued by the Income Tax Department of India for checking compliance for a single FPI; and (ii) obtain validation from Depositories for the FPIs who have invested in the Offer to ensure there is no breach of the investment limit, within the timelines for issue procedure, as prescribed by SEBI from time to time.

In terms of the SEBI FPI Regulations, the investment in Equity Shares by a single FPI or an investor group (which means multiple entities registered as FPIs and directly or indirectly having common ownership of more than 50%

or common control) must be below 10% of our post-Offer Equity Share capital. Further, in terms of the FEMA Non-debt Rules, the total holding by each FPI or an investor group shall be below 10% of the total paid-up Equity Share capital of our Company and the total holdings of all FPIs put together with effect from April 1, 2020, can be up to the sectoral cap applicable to the sector in which our Company operates (i.e. up to 51%). In terms of the FEMA Non-Debt Rules, for calculating the aggregate holding of FPIs in a company, holding of all registered FPIs shall be included.

In case of Bids made by FPIs, a certified copy of the certificate of registration issued under the SEBI FPI Regulations is required to be attached to the Bid cum Application Form, failing which our Company reserves the right to reject any Bid without assigning any reason.

A FPI may purchase or sell equity shares of an Indian company which is listed or to be listed on a recognized stock exchange in India, and/ or may purchase or sell securities other than equity instruments. FPIs are permitted to participate in the Offer subject to compliance with conditions and restrictions which may be specified by the Government from time to time. In terms of the FEMA Non-debt Rules, for calculating the aggregate holding of FPIs in a company, holding of all registered FPIs shall be included.

Subject to compliance with all applicable Indian laws, rules, regulations, guidelines and approvals in terms of Regulation 21 of the SEBI FPI Regulations, an FPI, may issue, subscribe to or otherwise deal in offshore derivative instruments (as defined under the SEBI FPI Regulations as any instrument, by whatever name called, which is issued overseas by a FPI against securities held by it in India, as its underlying) directly or indirectly, only in the event (i) such offshore derivative instruments are issued only by persons registered as Category I FPIs; (ii) such offshore derivative instruments are issued only to persons eligible for registration as Category I FPIs; (iii) such offshore derivative instruments are issued after compliance with 'know your client' norms; and (iv) such other conditions as may be specified by SEBI from time to time. In case the total holding of an FPI increases beyond 10% of the total paid-up Equity Share capital, on a fully diluted basis or 10% or more of the paid-up value of any series of debentures or preference shares or share warrants issued that may be issued by our Company, the total investment made by the FPI will be re-classified as FDI subject to the conditions as specified by SEBI and the RBI in this regard and our Company and the investor will be required to comply with applicable reporting requirements.

An FPI issuing offshore derivate instruments is also required to ensure that any transfer of derivative instrument is made by, or on behalf of it subject to, *inter alia*, the following conditions:

- a) each offshore derivative instruments are transferred to persons subject to fulfilment of SEBI FPI Regulations; and
- b) prior consent of the FPI is obtained for such transfer, except when the persons to whom the offshore derivative instruments are to be transferred to are pre-approved by the FPI.

The FPIs who wish to participate in the Offer are advised to use the Bid cum Application Form for non-residents. Further, Bids received from FPIs bearing the same PAN will be treated as multiple Bids and are liable to be rejected, except for Bids from FPIs that utilize the multiple investment manager structure in accordance with the Operational Guidelines for Foreign Portfolio Investors and Designated Depository Participants which were issued in November 2019 to facilitate implementation of SEBI (Foreign Portfolio Investors) Regulations, 2019 (such structure "MIM Structure") provided such Bids have been made with different beneficiary account numbers, Client IDs and DP IDs. Accordingly, it should be noted that multiple Bids received from FPIs, who do not utilize the MIM Structure, and bear the same PAN, are liable to be rejected. In order to ensure valid Bids, FPIs making multiple Bids using the same PAN, and with different beneficiary account numbers, Client IDs and DP IDs, were required to provide a confirmation along with each of their Bid cum Application Forms that the relevant FPIs making multiple Bids utilize the MIM Structure and indicate the names of their respective investment managers in such confirmation. In the absence of such confirmation from the relevant FPIs, such multiple Bids will be rejected. Further, in the following cases, the bids by FPIs will not be considered as multiple Bids involving (i) the MIM Structure and indicating the name of their respective investment managers in such confirmation; (ii) offshore derivative instruments ("ODI") which have obtained separate FPI registration for ODI and proprietary derivative investments; (iii) sub funds or separate class of investors with segregated portfolio who obtain separate FPI registration; (iv) FPI registrations granted at investment strategy level/sub fund level where a collective investment scheme or fund has multiple investment strategies/sub-funds with identifiable differences and managed by a single investment manager; (v) multiple branches in different jurisdictions of foreign bank registered as FPIs; (vi) Government and Government related investors registered as Category I FPIs; and (vii) Entities registered as

Collective Investment Scheme having multiple share classes.

#### Bids by SEBI registered VCFs, AIFs and FVCIs

The SEBI FVCI Regulations and the SEBI AIF Regulations, inter-alia, prescribe the respective investment restrictions on the FVCIs, VCFs and AIFs registered with SEBI. Accordingly, the holding by any individual VCF or FVCI registered with SEBI, in any company should not exceed 25% of the corpus of the VCF.

Accordingly, the holding in any company by any individual VCF or FVCIs (under Schedule I of the FEMA Non-Debt Rules) registered with SEBI in one venture capital undertaking should not exceed 25% of the corpus of the VCF or FVCI. Further, VCFs and FVCIs can invest only up to 33.33% of the investible funds in various prescribed instruments, including in public offering.

Category I and II AIFs cannot invest more than 25% of the investible funds in one investee company. A Category III AIF cannot invest more than 10% of the investible funds in one investee company. A VCF registered as a Category I AIF, as defined in the SEBI AIF Regulations, cannot invest more than one-third of its investible funds by way of subscription to an initial public offering of a venture capital undertaking whose shares are proposed to be listed. Additionally, the VCFs which have not re-registered as an AIF under the SEBI AIF Regulations shall continue to be regulated by the SEBI VCF Regulations until the existing fund or scheme managed by the fund is wound up and such funds shall not launch any new scheme after the notification of the SEBI AIF Regulations.

Further, the shareholding of VCFs, category I AIFs or category II AIFs and FVCIs holding equity shares of a company prior to an initial public offering being undertaken by such company, shall be exempt from lock-in requirements, Provided that such equity shares shall be locked in for a period of at least one year from the date of purchase by the venture capital fund or alternative investment fund or foreign venture capital investor.

There is no reservation for Eligible NRI Bidders, AIFs and FPIs. All Bidders will be treated on the same basis with other categories for the purpose of allocation.

All non-resident investors should note that refunds (in case of Anchor Investors), dividends and other distributions, if any, will be payable in Indian Rupees only and net of bank charges and commission.

Our Company or the BRLMs will not be responsible for loss, if any, incurred by the Bidder on account of conversion of foreign currency.

# Bids by limited liability partnerships

In case of Bids made by limited liability partnerships registered under the Limited Liability Partnership Act, 2008, a certified copy of certificate of registration issued under the Limited Liability Partnership Act, 2008, must be attached to the Bid cum Application Form. Failing this, our Company in consultation with the BRLMs reserves the right to reject any Bid without assigning any reason thereof.

# Bids by banking companies

In case of Bids made by banking companies registered with RBI, certified copies of: (i) the certificate of registration issued by RBI, and (ii) the approval of such banking company's investment committee are required to be attached to the Bid cum Application Form, failing which our Company in consultation with the BRLMs reserve the right to reject any Bid without assigning any reason.

The investment limit for banking companies in non-financial services companies as per the Banking Regulation Act, 1949, as amended, (the "Banking Regulation Act"), and the Master Directions – RBI (Financial Services provided by Banks) Directions, 2016, as amended, is 10% of the paid-up share capital of the investee company, not being its subsidiary engaged in non-financial services, or 10% of the bank's own paid-up share capital and reserves, whichever is lower. Further, the aggregate investment by a banking company in subsidiaries and other entities engaged in financial services company cannot exceed 20% of the investee company's paid up share capital and reserves. However, a banking company would be permitted to invest in excess of 10% but not exceeding 30% of the paid-up share capital of such investee company if (i) the investee company is engaged in non-financial activities permitted for banks in terms of Section 6(1) of the Banking Regulation Act, or (ii) the additional acquisition is through restructuring of debt/corporate debt restructuring/strategic debt restructuring, or to protect the bank's interest on investment made to a company. The bank is required to submit a time-bound action plan

for disposal of such shares within a specified period to the RBI. A banking company would require a prior approval of the RBI to make (i) investment in excess of 30% of the paid-up share capital of the investee company, (ii) investment in a subsidiary and a financial services company that is not a subsidiary (with certain exceptions prescribed), and (iii) investment in a non-financial services company in excess of 10% of such investee company's paid-up share capital as stated in 5(a)(v)(c)(i) of the RBI (Financial Services provided by Banks) Directions, 2016, as amended.

# **Bids by SCSBs**

SCSBs participating in the Offer are required to comply with the terms of the SEBI circulars (Nos. CIR/CFD/DIL/12/2012 and CIR/CFD/DIL/1/2013) dated September 13, 2012 and January 2, 2013. Such SCSBs are required to ensure that for making applications on their own account using ASBA, they should have a separate account in their own name with any other SEBI registered SCSBs. Further, such account shall be used solely for the purpose of making application in public issues and clear demarcated funds should be available in such account for such applications.

## Bids by insurance companies

In case of Bids made by insurance companies registered with the IRDAI, a certified copy of certificate of registration issued by IRDAI must be attached to the Bid cum Application Form. Failing this, our Company in consultation with the BRLMs reserve the right to reject any Bid without assigning any reason thereof.

The exposure norms for insurers, prescribed under the Insurance Regulatory and Development Authority of India (Investment) Regulations, 2016, as amended, are broadly set forth below:

- a) equity shares of a company: the lower of 10%\* of the outstanding equity shares (face value) or 10% of the respective fund in case of life insurer or 10% of investment assets in case of general insurer or reinsurer or health insurer;
- b) the entire group of the investee company: not more than 15% of the respective fund in case of a life insurer or 15% of investment assets in case of a general insurer or reinsurer or health insurer or 15% of the investment assets in all companies belonging to the group, whichever is lower; and
- c) the industry sector in which the investee company operates: not more than 15% of the fund of a life insurer or a general insurer or a reinsurer or health insurer or 15% of the investment asset, whichever is lower.

The maximum exposure limit, in the case of an investment in equity shares, cannot exceed the lower of an amount of 10% of the investment assets of a life insurer or general insurer and the amount calculated under (a), (b) and (c) above, as the case may be.

\*The above limit of 10% shall stand substituted as 15% of outstanding equity shares (face value) for insurance companies with investment assets of  $\mathbb{Z}2,50,000$  crore or more and 12% of outstanding equity shares (face value) for insurers with investment assets of  $\mathbb{Z}50,000$  crore or more but less than  $\mathbb{Z}2,50,000$  crore.

Insurance companies participating in this Offer shall comply with all applicable regulations, guidelines and circulars issued by IRDAI from time to time.

# Bids by provident funds/pension funds

In case of Bids made by provident funds/pension funds, subject to applicable laws, with minimum corpus of ₹25 crore, a certified copy of a certificate from a chartered accountant certifying the corpus of the provident fund/pension fund must be attached to the Bid cum Application Form. Failing this, our Company in consultation with the BRLMs reserves the right to reject any Bid, without assigning any reason thereof.

## **Bids under Power of Attorney**

In case of Bids made pursuant to a power of attorney or by limited companies, corporate bodies, registered societies, Eligible FPIs, Mutual Funds, insurance companies, insurance funds set up by the army, navy or air force of the India, insurance funds set up by the Department of Posts, India or the National Investment Fund and

provident funds with a minimum corpus of ₹25 crore (subject to applicable law) and pension funds with a minimum corpus of ₹25 crore, a certified copy of the power of attorney or the relevant resolution or authority, as the case may be, along with a certified copy of the memorandum of association and articles of association and/or bye laws must be lodged along with the Bid cum Application Form. Failing this, our Company in consultation with the BRLMs reserve the right to accept or reject any Bid in whole or in part, in either case, without assigning any reason thereof.

Our Company in consultation with the BRLMs in their absolute discretion, reserve the right to relax the above condition of simultaneous lodging of the power of attorney along with the Bid cum Application Form subject to the terms and conditions that our Company in consultation with the BRLMs may deem fit.

## Bids by Systemically Important Non-Banking Financial Companies

In case of Bids made by Systemically Important NBFCs registered with RBI, certified copies of: (i) the certificate of registration issued by RBI, (ii) certified copy of its last audited financial statements on a standalone basis and a net worth certificate from its statutory auditors, and (iii) such other approval as may be required by the Systemically Important NBFCs, are required to be attached to the Bid cum Application Form. Failing this, our Company in consultation with the BRLMs, reserves the right to reject any Bid without assigning any reason thereof. Systemically Important NBFCs participating in the Offer shall comply with all applicable regulations, guidelines and circulars issued by RBI from time to time.

The investment limit for Systemically Important NBFCs shall be as prescribed by RBI from time to time.

# **Bids by Anchor Investors**

In accordance with the SEBI ICDR Regulations, in addition to details and conditions mentioned in this section the key terms for participation by Anchor Investors are provided below:

- Anchor Investor Application Forms will be made available for the Anchor Investor Portion at the offices
  of the BRLMs.
- b) The Bid was required to be for a minimum of such number of Equity Shares so that the Bid Amount exceeds ₹10 crores. A Bid could not be submitted for over 60% of the QIB Portion. In case of a Mutual Fund, separate bids by individual schemes of a Mutual Fund were aggregated to determine the minimum application size of ₹10 crores.
- c) One-third of the Anchor Investor Portion will be reserved for allocation to domestic Mutual Funds.
- d) Bidding for Anchor Investors opened one Working Day before the Bid/Offer Opening Date and will completed on the same day.
- e) Our Company, in consultation with the BRLMs, finalised allocation to the Anchor Investors on a discretionary basis, provided that the minimum number of Allottees in the Anchor Investor Portion was not less than:
  - maximum of two Anchor Investors, where allocation under the Anchor Investor Portion is up to ₹10 crore;
  - minimum of two and maximum of 15 Anchor Investors, where the allocation under the Anchor Investor Portion is more than ₹ 10 crore but up to ₹ 250 crore, subject to a minimum Allotment of ₹5 crore per Anchor Investor; and
  - in case of allocation above ₹250 crore under the Anchor Investor Portion, a minimum of five such investors and a maximum of 15 Anchor Investors for allocation up to ₹250 crore, and an additional 10 Anchor Investors for every additional ₹250 crore, subject to minimum Allotment of ₹5 crore per Anchor Investor.
- f) Allocation to Anchor Investors will be completed on the Anchor Investor Bid/Offer Period. The number of Equity Shares allocated to Anchor Investors and the price at which the allocation will be made, is required to be made available in the public domain by the BRLMs before the Bid/Offer Opening Date,

through intimation to the Stock Exchanges.

- g) Anchor Investors could not withdraw or lower the size of their Bids at any stage after submission of the
- h) Equity Shares Allotted in the Anchor Investor Portion will be locked in for a period of 30 days from the date of Allotment.
- i) Neither the BRLMs nor any associate of the BRLMs (except Mutual Funds sponsored by entities which are associates of the BRLMs or insurance companies promoted by entities which are associate of BRLMs or AIFs sponsored by the entities which are associate of the BRLMs or FPIs, other than individuals, corporate bodies and family offices sponsored by the entities which are associate of the and BRLMs) could apply in the Offer under the Anchor Investor Portion.
- j) Bids made by QIBs under both the Anchor Investor Portion and the QIB Portion were not considered multiple Bids

If the aggregate demand in this portion is greater than [•] Equity Shares at or above the Offer Price, the allocation shall be made on a proportionate basis. For the method of proportionate basis of Allotment, see "Offer Procedure" on page 433.

In accordance with existing regulations issued by the RBI, OCBs cannot participate in this Offer.

The above information is given for the benefit of the Bidders. Our Company, the Selling Shareholders and the BRLMs are not liable for any amendments or modification or changes in applicable laws or regulations, which may occur after the date of this Draft Red Herring Prospectus. Bidders are advised to make their independent investigations and ensure that any single Bid from them does not exceed the applicable investment limits or maximum number of the Equity Shares that can be held by them under applicable law or regulation or as specified in the Draft Red Herring Prospectus, Red Herring Prospectus and the Prospectus

#### **General Instructions**

#### Do's:

- 1. Check if you are eligible to apply as per the terms of the Red Herring Prospectus and under applicable law, rules, regulations, guidelines and approvals. All Bidders (other than Anchor Investors) should submit their Bids through the ASBA process only;
- 2. Ensure that you have Bid within the Price Band;
- 3. Read all the instructions carefully and complete the Bid cum Application Form, as the case may be, in the prescribed form;
- 4. Ensure that you have mentioned the correct ASBA Account number if you are not an RIB using the UPI Mechanism in the Bid cum Application Form and if you are an RIB using the UPI Mechanism ensure that you have mentioned the correct UPI ID (with maximum length of 45 characters including the handle), in the Bid cum Application Form;
- 5. Ensure that you (other than the Anchor Investors) have mentioned the correct details of ASBA Account (i.e. bank account number or UPI ID, as applicable) in the Bid cum Application Form if you are not an RIB bidding using the UPI Mechanism in the Bid cum Application Form and if you are an RIB using the UPI Mechanism ensure that you have mentioned the correct UPI ID (with maximum length of 45 characters including the handle) in the Bid cum Application Form;
- 6. RIBs using UPI Mechanism through the SCSBs and mobile applications shall ensure that the name of the bank appears in the list of SCSBs which are live on UPI, as displayed on the SEBI website. RIBs shall ensure that the name of the app and the UPI handle which is used for making the application appears in Annexure 'A' to the SEBI circular no. SEBI/HO/CFD/DIL2/COR/P/2019/85 dated July 26, 2019;

- 7. Ensure that your Bid cum Application Form bearing the stamp of a Designated Intermediary is submitted to the Designated Intermediary at the Bidding Centre within the prescribed time;
- 8. Ensure that you have funds equal to the Bid Amount in the ASBA Account maintained with the SCSB, before submitting the ASBA Form to any of the Designated Intermediaries;
- 9. If the first applicant is not the bank account holder, ensure that the Bid cum Application Form is signed by the account holder. Ensure that you have mentioned the correct bank account number in the Bid cum Application Form;
- 10. Ensure that the signature of the first Bidder in case of joint Bids, is included in the Bid cum Application Forms:
- 11. Ensure that you request for and receive a stamped acknowledgement counterfoil of the Bid cum Application Form for all your Bid options from the concerned Designated Intermediary;
- 12. Ensure that the name(s) given in the Bid cum Application Form is/are exactly the same as the name(s) in which the beneficiary account is held with the Depository Participant. In case of joint Bids, the Bid cum Application Form should contain only the name of the first Bidder whose name should also appear as the first holder of the beneficiary account held in joint names. Ensure that the signature of the First Bidder is included in the Bid cum Application Forms;
- 13. RIBs Bidding in the Offer to ensure that they shall use only their own ASBA Account or only their own bank account linked UPI ID (only for RIBs using the UPI Mechanism) to make an application in the Offer and not ASBA Account or bank account linked UPI ID of any third party;
- 14. Ensure that you submit the revised Bids to the same Designated Intermediary, through whom the original Bid was placed and obtain a revised acknowledgment;
- 15. Ensure that you have correctly signed the authorisation/undertaking box in the Bid cum Application Form, or have otherwise provided an authorisation to the SCSB or Sponsor Bank, as applicable, via the electronic mode, for blocking funds in the ASBA Account equivalent to the Bid Amount mentioned in the Bid cum Application Form, as the case may be, at the time of submission of the Bid. In case of RIBs submitting their Bids and participating in the Offer through the UPI Mechanism, ensure that you authorise the UPI Mandate Request raised by the Sponsor Bank for blocking of funds equivalent to Bid Amount and subsequent debit of funds in case of Allotment;
- 16. Except for Bids (i) on behalf of the Central or State Governments and the officials appointed by the courts, who, in terms of the SEBI circular no. MRD/DoP/Cir-20/2008 dated June 30, 2008, may be exempt from specifying their PAN for transacting in the securities market, (ii) submitted by investors who are exempt from the requirement of obtaining/specifying their PAN for transacting in the securities market, and (iii) Bids by persons resident in the state of Sikkim, who, in terms of a SEBI circular dated July 20, 2006, may be exempted from specifying their PAN for transacting in the securities market, all Bidders should mention their PAN allotted under the IT Act. The exemption for the Central or the State Government and officials appointed by the courts and for investors residing in the State of Sikkim is subject to (a) the Demographic Details received from the respective depositories confirming the exemption granted to the beneficiary owner by a suitable description in the PAN field and the beneficiary account remaining in "active status"; and (b) in the case of residents of Sikkim, the address as per the Demographic Details evidencing the same. All other applications in which PAN is not mentioned will be rejected;
- 17. Ensure that the Demographic Details are updated, true and correct in all respects;
- 18. Ensure that thumb impressions and signatures other than in the languages specified in the Eighth Schedule to the Constitution of India are attested by a Magistrate or a Notary Public or a Special Executive Magistrate under official seal;
- 19. Ensure that the category and the investor status is indicated in the Bid cum Application Form;

- 20. Ensure that in case of Bids under power of attorney or by limited companies, corporates, trust, etc., relevant documents are submitted;
- 21. Ensure that Bids submitted by any person resident outside India is in compliance with applicable foreign and Indian laws:
- 22. Since the Allotment will be in demat form only, ensure that the Bidder's depository account is active, the correct DP ID, Client ID, the PAN, UPI ID, if applicable, are mentioned in their Bid cum Application Form and that the name of the Bidder, the DP ID, Client ID, the PAN and UPI ID, if applicable, entered into the online IPO system of the Stock Exchanges by the relevant Designated Intermediary, as applicable, matches with the name, DP ID, Client ID, PAN and UPI ID, if applicable, available in the Depository database;
- 23. Ensure that when applying in the Offer using UPI, the name of your SCSB appears in the list of SCSBs displayed on the SEBI website which are live on UPI. Further, also ensure that the name of the app and the UPI handle being used for making the application is also appearing in Annexure 'A' to the SEBI circular no. SEBI/HO/CFD/DIL2/CIR/P/2019/85 dated July 26, 2019;
- 24. RIBs who wish to revise their Bids using the UPI Mechanism, should submit the revised Bid with the Designated Intermediaries, pursuant to which RIBs should ensure acceptance of the UPI Mandate Request received from the Sponsor Bank to authorise blocking of funds equivalent to the revised Bid Amount in the RIB's ASBA Account;
- 25. In case of QIBs and NIBs, ensure that while Bidding through a Designated Intermediary, the ASBA Form is submitted to a Designated Intermediary in a Bidding Centre and that the SCSB where the ASBA Account, as specified in the ASBA Form, is maintained has named at least one branch at that location for the Designated Intermediary to deposit ASBA Forms (a list of such branches is available on the website of SEBI at <a href="http://www.sebi.gov.in">http://www.sebi.gov.in</a>);
- 26. Anchor Investors should submit the Anchor Investor Application Forms to the BRLMs;
- 27. Ensure that you have accepted the UPI Mandate Request received from the Sponsor Bank prior to 12:00 p.m. of the Working Day immediately after the Bid/ Offer Closing Date;
- 28. FPIs making MIM Bids using the same PAN, and different beneficiary account numbers, Client IDs and DP IDs, are required to submit a confirmation that their Bids are under the MIM structure and indicate the name of their investment managers in such confirmation which shall be submitted along with each of their Bid cum Application Forms. In the absence of such confirmation from the relevant FPIs, such MIM Bids shall be rejected;
- 29. RIBs shall ensure that details of the Bid are reviewed and verified by opening the attachment in the UPI Mandate Request and then proceed to authorize the UPI Mandate Request using his/her UPI PIN. Upon the authorization of the mandate using his/her UPI PIN, an RIB may be deemed to have verified the attachment containing the application details of the RIB in the UPI Mandate Request and have agreed to block the entire Bid Amount and authorized the Sponsor Bank to block the Bid Amount mentioned in the Bid Cum Application Form; and
- 30. Ensure that you have accepted the UPI Mandate Request received from the Sponsor Bank prior to 12:00 p.m. of the Working Day immediately after the Bid/ Offer Closing Date.
- 31. Ensure that while Bidding through a Designated Intermediary, the Bid cum Application Form (other than for Anchor Investors and RIBs bidding using the UPI Mechanism) is submitted to a Designated Intermediary in a Bidding Centre and that the SCSB where the ASBA Account, as specified in the ASBA Form, is maintained has named at least one branch at that location for the Designated Intermediary to deposit ASBA Forms (a list of such branches is available on the website of SEBI at <a href="www.sebi.gov.in">www.sebi.gov.in</a>).
- 32. RIBs using UPI Mechanism through the SCSBs and mobile applications shall ensure that the name of the bank appears in the list of SCSBs which are live on UPI, as displayed on the SEBI website. RIBs shall ensure that the name of the app and the UPI handle which is used for making the application appears in Annexure 'A' to the SEBI circular no. SEBI/HO/CFD/DIL2/COR/P/2019/85 dated July 26, 2019; and

- 33. Ensure that Anchor Investors submit their Bid cum Application Forms only to the BRLMs. Bids by Eligible NRIs for a Bid Amount of less than ₹200,000 would be considered under the Retail Category for the purposes of allocation and Bids for a Bid Amount exceeding ₹200,000 would be considered under the Non- Institutional Category for allocation in the Offer.
- 34. Investors must ensure that their PAN is linked with Aadhaar and are in compliance with CBDT notification dated February 13, 2020 and press release dated June 25, 2021

The Bid cum Application Form is liable to be rejected if the above instructions, as applicable, are not complied with.

Application made using incorrect UPI handle or using a bank account of an SCSB or SCSBs which is not mentioned in the Annexure 'A' to the SEBI circular no. SEBI/HO/CFD/DIL2/CIR/P/2019/85 dated July 26, 2019 is liable to be rejected.

#### Don'ts:

- 1. Do not Bid for lower than the minimum Bid size;
- 2. Do not Bid/revise Bid Amount to less than the Floor Price or higher than the Cap Price;
- 3. Do not Bid for a Bid Amount exceeding ₹200,000 (for Bids by Retail Individual Bidders);
- 4. Do not pay the Bid Amount in cheques, demand drafts or by cash, money order, postal order or by stock invest;
- 5. Do not send Bid cum Application Forms by post; instead submit the same to the Designated Intermediary only;
- 6. Do not Bid at Cut-off Price (for Bids by QIBs and Non-Institutional Bidders);
- 7. Do not instruct your respective banks to release the funds blocked in the ASBA Account under the ASBA process;
- 8. Do not submit the Bid for an amount more than funds available in your ASBA account.
- 9. Do not submit Bids on plain paper or on incomplete or illegible Bid cum Application Forms or on Bid cum Application Forms in a colour prescribed for another category of a Bidder;
- 10. In case of ASBA Bidders, do not submit more than one ASBA Forms per ASBA Account;
- 11. If you are a RIB and are using UPI mechanism, do not submit more than one ASBA Form for each UPI ID;
- 12. Anchor Investors should not Bid through the ASBA process;
- 13. Do not submit the ASBA Forms to any Designated Intermediary that is not authorised to collect the relevant ASBA Forms or to our Company;
- 14. Do not Bid on a Bid cum Application Form that does not have the stamp of the relevant Designated Intermediary;
- 15. Do not submit the General Index Register (GIR) number instead of the PAN;
- 16. Do not submit incorrect details of the DP ID, Client ID, PAN and UPI ID, if applicable, or provide details for a beneficiary account which is suspended or for which details cannot be verified by the Registrar to the Offer;
- 17. Do not submit a Bid in case you are not eligible to acquire Equity Shares under applicable law or your

- relevant constitutional documents or otherwise;
- 18. Do not Bid if you are not competent to contract under the Indian Contract Act, 1872 (other than minors having valid depository accounts as per Demographic Details provided by the depository);
- 19. Do not submit a Bid/revise a Bid Amount, with a price less than the Floor Price or higher than the Cap Price:
- 20. Do not submit a Bid using UPI ID, if you are not a RIB;
- 21. Do not Bid on another ASBA Form or the Anchor Investor Application Form, as the case may be, after you have submitted a Bid to any of the Designated Intermediaries;
- 22. Do not Bid for Equity Shares in excess of what is specified for each category;
- 23. Do not fill up the Bid cum Application Form such that the Equity Shares Bid for, exceeds the Offer size and/or investment limit or maximum number of the Equity Shares that can be held under applicable laws or regulations or maximum amount permissible under applicable laws or regulations, or under the terms of the Red Herring Prospectus;
- 24. Do not withdraw your Bid or lower the size of your Bid (in terms of quantity of the Equity Shares or the Bid Amount) at any stage, if you are a QIB or a Non-Institutional Bidder. Retail Individual Bidders can revise or withdraw their Bids on or before the Bid/Offer Closing Date;
- 25. Do not submit Bids to a Designated Intermediary at a location other than the Bidding Centres;
- 26. If you are an RIB which is submitting the ASBA Form with any of the Designated Intermediaries and using your UPI ID for the purpose of blocking of funds, do not use any third party bank account or third party linked bank account UPI ID;
- 27. Do not link the UPI ID with a bank account maintained with a bank that is not UPI 2.0 certified by the NPCI in case of Bids submitted by RIBs using the UPI Mechanism;
- 28. Do not submit more than one Bid cum Application Form for each UPI ID in case of RIBs Bidding using the UPI Mechanism;
- 29. Do not submit a Bid cum Application Form with a third-party UPI ID or using a third party bank account (in case of Bids submitted by Retail Individual Bidders using the UPI Mechanism);
- 30. If you are a QIB, do not submit your Bid after 3 p.m. on the QIB Bid / Offer Closing Date;
- 31. RIBs Bidding through the UPI Mechanism using the incorrect UPI handle or using a bank account of an SCSB or bank which is not mentioned in the list provided on the SEBI website is liable to be rejected; and
- 32. Do not Bid if you are an OCB.

The Bid cum Application Form is liable to be rejected if the above instructions, as applicable, are not complied with.

#### **Grounds for Technical Rejection**

In addition to the grounds for rejection of Bids on technical grounds as provided in the GID, Bidders were requested to note that Bids could be rejected on the following additional technical grounds:

- 1. Bids submitted without instruction to the SCSBs to block the entire Bid Amount;
- 2. Bids which do not contain details of the Bid Amount and the bank account details in the ASBA Form;

- 3. Bids submitted on a plain paper;
- 4. Bids submitted by RIBs using the UPI Mechanism through an SCSBs and/or using a mobile application or UPI handle, not listed on the website of SEBI;
- 5. Bids under the UPI Mechanism submitted by RIBs using third party bank accounts or using a third party linked bank account UPI ID (subject to availability of information regarding third party account from Sponsor Bank);
- 6. ASBA Form submitted to a Designated Intermediary does not bear the stamp of the Designated Intermediary;
- 7. Bids submitted without the signature of the first Bidder or sole Bidder;
- 8. The ASBA Form not being signed by the account holders, if the account holder is different from the Bidder:
- 9. ASBA Form by the RIBs by using third party bank accounts or using third party linked bank account UPI IDs;
- 10. Bids by persons for whom PAN details have not been verified and whose beneficiary accounts are "suspended for credit" in terms of SEBI circular CIR/MRD/DP/ 22 /2010 dated July 29, 2010;
- 11. GIR number furnished instead of PAN;
- 12. Bids by RIBs with Bid Amount of a value of more than ₹200,000 (net of retail discount);
- 13. Bids by persons who are not eligible to acquire Equity Shares in terms of all applicable laws, rules, regulations, guidelines and approvals;
- 14. Bids accompanied by stock invest, money order, postal order or cash; and
- 15. Bids uploaded by QIBs after 4.00 pm on the QIB Bid/ Offer Closing Date and by Non-Institutional Bidders uploaded after 4.00 p.m. on the Bid/ Offer Closing Date, and Bids by RIBs uploaded after 5.00 p.m. on the Bid/ Offer Closing Date, unless extended by the Stock Exchanges.

Further, in case of any pre-Offer or post Offer related issues regarding share certificates/demat credit/refund orders/unblocking etc., investors shall reach out to the Company Secretary and Compliance Officer. For details of our Company Secretary and Compliance Officer, see "General Information" on page 72.

In case of any delay in unblocking of amounts in the ASBA Accounts (including amounts blocked through the UPI Mechanism) exceeding four Working Days from the Bid/Offer Closing Date, the Bidder shall be compensated at a uniform rate of ₹ 100 per day for the entire duration of delay exceeding four Working Days from the Bid/Offer Closing Date by the intermediary responsible for causing such delay in unblocking. The Book Running Lead Managers shall, in their sole discretion, identify and fix the liability on such intermediary or entity responsible for such delay in unblocking. Further, Investors shall be entitled to compensation in the manner specified in the SEBI circular no. SEBI/HO/CFD/DIL2/CIR/P/2021/2480/1/M dated March 16, 2021 in case of delays in resolving investor grievances in relation to blocking/unblocking of funds. For the avoidance of doubt, the provisions of the SEBI circular no. SEBI/HO/CFD/DIL2/CIR/P/2021/2480/1/M dated March 16, 2021 shall be deemed to be incorporated in the deemed agreement of the Company with the SCSBs to the extent applicable.

For helpline details of the BRLMs pursuant to the SEBI/HO/CFD/DIL2/CIR/P/2021/2480/1/M dated March 16, 2021, please see "General Information – Book Running Lead Managers" on page 72.

## Names of entities responsible for finalising the basis of allotment in a fair and proper manner

The authorised employees of the Designated Stock Exchange, along with the BRLMs and the Registrar, shall ensure that the Basis of Allotment is finalised in a fair and proper manner in accordance with the procedure specified in SEBI ICDR Regulations.

## Method of allotment as may be prescribed by SEBI from time to time

Our Company will not make any allotment in excess of the Equity Shares through the Red Herring Prospectus and the Prospectus except in case of oversubscription for the purpose of rounding off to make allotment, in consultation with the Designated Stock Exchange. Further, upon oversubscription, an allotment of not more than one per cent of the Offer may be made for the purpose of making allotment in minimum lots.

The allotment of Equity Shares to applicants other than to the Retail Individual Bidders and Anchor Investors shall be on a proportionate basis within the respective investor categories and the number of securities allotted shall be rounded off to the nearest integer, subject to minimum allotment being equal to the minimum application size as determined and disclosed.

The allotment of Equity Shares to each Retail Individual Bidders shall not be less than the minimum bid lot, subject to the availability of shares in Retail Individual Bidders Portion, and the remaining available shares, if any, shall be allotted on a proportionate basis.

## Payment into Escrow Account(s) for Anchor Investors

Our Company and Selling Shareholders, in consultation with the BRLMs, in their absolute discretion, will decide the list of Anchor Investors to whom the CAN will be sent, pursuant to which the details of the Equity Shares allocated to them in their respective names will be notified to such Anchor Investors. For Anchor Investors, the payment instruments for payment into the Escrow Account(s) should be drawn in favour of:

- (a) In case of resident Anchor Investors: "[●]"
- (b) In case of Non-Resident Anchor Investors: "[●]"

Anchor Investors should note that the escrow mechanism is not prescribed by SEBI and has been established as an arrangement between our Company, the Selling Shareholders and the Syndicate, the Escrow Collection Bank and the Registrar to the Offer to facilitate collections of Bid amounts from Anchor Investors.

# **Pre-Offer Advertisement**

Subject to Section 30 of the Companies Act, 2013, our Company shall, after filing the Red Herring Prospectus with the RoC, publish a pre- Offer advertisement, in the form prescribed by the SEBI ICDR Regulations, in: (i) [•] editions of [•], an English national daily newspaper; and (ii) [•] editions of and [•] editions of [•] and [•] editions of [•], a Hindi daily newspaper, Hindi being the regional language of Himachal Pradesh, where our Registered Office is located, each with wide circulation.

In the pre-Offer advertisement, we shall state the Bid/Offer Opening Date and the Bid/Offer Closing Date. This advertisement, subject to the provisions of Section 30 of the Companies Act, 2013, shall be in the format prescribed in Part A of Schedule X of the SEBI ICDR Regulations.

The above information is given for the benefit of the Bidders/applicants. Our Company, the Selling Shareholders and the members of the Syndicate are not liable for any amendments or modification or changes in applicable laws or regulations, which may occur after the date of this Draft Red Herring Prospectus. Bidders/applicants are advised to make their independent investigations and ensure that the number of Equity Shares Bid for do not exceed the prescribed limits under applicable laws or regulations.

# Signing of the Underwriting Agreement and the RoC Filing

- a) Our Company, the Selling Shareholders and the Underwriters intend to enter into an Underwriting Agreement on or immediately after the finalisation of the Offer Price but prior to the filing of Prospectus.
- b) After signing the Underwriting Agreement, an updated Red Herring Prospectus will be filed with the RoC in accordance with applicable law, which then would be termed as the 'Prospectus'. The Prospectus will contain details of the Offer Price, the Anchor Investor Offer Price, Offer size, and underwriting arrangements and will be complete in all material respects.

# **Undertakings by our Company**

Our Company undertakes the following:

- adequate arrangements shall be made to collect all Bid cum Application Forms submitted by Bidders and Anchor Investor Application Form from Anchor Investors;
- the complaints received in respect of the Offer shall be attended to by our Company expeditiously and satisfactorily;
- all steps for completion of the necessary formalities for listing and commencement of trading at all the Stock Exchanges where the Equity Shares are proposed to be listed shall be taken within six Working Days of the Bid/Offer Closing Date or such other period as may be prescribed by the SEBI;
- if Allotment is not made within the prescribed time period under applicable law, the entire subscription amount received will be refunded/unblocked within the time prescribed under applicable law. If there is delay beyond the prescribed time, our Company shall pay interest prescribed under the Companies Act, 2013, the SEBI ICDR Regulations and applicable law for the delayed period;
- the funds required for making refunds to unsuccessful Bidders as per the mode(s) disclosed shall be made available to the Registrar to the Offer by our Company;
- where refunds (to the extent applicable) are made through electronic transfer of funds, a suitable communication shall be sent to the applicant within the time prescribed under applicable law, giving details of the bank where refunds shall be credited along with amount and expected date of electronic credit of refund;
- No further issue of the Equity Shares shall be made till the Equity Shares offered through the Red Herring Prospectus are listed or until the Bid monies are unblocked in ASBA Account/refunded on account of non-listing, under-subscription, etc
- Promoter's contribution, if any, shall be brought in advance before the Bid/ Offer Opening Date and the balance, if any, shall be brought in on a pro rata basis before calls are made on the Allottees.
- Our Company and Selling Shareholder, in consultation with the BRLMs, reserves the right not to proceed with the Fresh Issue, in whole or in part thereof, to the extent of the Offered Shares, after the Bid/ Offer Opening Date but before the Allotment. In such an event, our Company would issue a public notice in the newspapers in which the pre-Offer advertisements were published, within two days of the Bid/ Offer Closing Date or such other time as may be prescribed by SEBI, providing reasons for not proceeding with the Offer and inform the Stock Exchanges promptly on which the Equity Shares are proposed to be listed.
- that, except for the Pre-IPO Placement, no further issue of Equity Shares shall be made until the Equity Shares offered through the Red Herring Prospectus are listed or until the Bid monies are refunded/unblocked in the ASBA Accounts on account of non-listing, undersubscription

etc.

- that if the Offer is withdrawn after the Bid/Offer Closing Date, our Company shall be required to file a fresh Offer Document with SEBI, in the event a decision is taken to proceed with the Offer subsequently.
- that our Company shall not have recourse to the Net Proceeds until the final approval for listing and trading of the Equity Shares from all the Stock Exchanges where listing is sought has been received.

• It shall not offer any incentive, whether direct or indirect, in any manner, whether in cash or kind or services or otherwise to the Bidder for making a Bid in the Offer, and shall not make any payment, direct or indirect, in the nature of discounts, commission, allowance or otherwise to any person who makes a Bid in the Offer.

## **Undertakings by the Selling Shareholders**

The Selling Shareholders undertakes in respect of itself as a 'selling shareholder' and its portion of the Equity Shares offered by it in the Offer for Sale that:

- it is the legal and beneficial owner of, and has clear and marketable title to, the Equity Shares which are offered by it pursuant to the Offer for Sale;
- the Offered Shares have been held by it for a period of at least one year prior to the date of filing of the Draft Red Herring Prospectus with SEBI
- the Equity Shares offered for sale by the Selling Shareholder in the Offer are eligible for being offered in the Offer for Sale in terms of Regulation 8 of the SEBI ICDR Regulations;
- it shall not offer any incentive, whether direct or indirect, in any manner, whether in cash or kind or services or otherwise to the Bidder for making a Bid in the Offer, and shall not make any payment, direct or indirect, in the nature of discounts, commission, allowance or otherwise to any person who makes a Bid in the Offer;
- the Equity Shares being offered for sale by the Selling Shareholder pursuant to the Offer are free and clear of any pre-emptive rights, liens, mortgages, charges, pledges or any other encumbrances and shall be in dematerialized form at the time of transfer;
- it shall deposit its Equity Shares offered for sale in the Offer in an escrow demat in accordance with the share escrow agreement to be executed between the parties to such share escrow agreement;
- that it shall provide such reasonable assistance to our Company and the BRLMs in redressal of such investor grievances that pertain to the Equity Shares held by it and being offered pursuant to the Offer;
- it shall provide such reasonable cooperation to our Company in relation to the Equity Shares offered by it in the Offer for Sale for the completion of the necessary formalities for listing and commencement of trading at the Stock Exchanges; and
- it shall not have recourse to the proceeds of the Offer until final approval for trading of the Equity Shares from the Stock Exchanges has been received.

The decisions with respect to the Price Band, the minimum Bid lot, revision of Price Band, Offer Price, will be taken by our Company and Selling Shareholders in consultation with the BRLMs, in accordance with applicable law.

# **Depository Arrangements**

The Allotment of the Equity Shares in the Offer shall be only in a dematerialised form, (i.e. not in the form of physical certificates but be fungible and be represented by the statement issued through the electronic mode). In

this context, tripartite agreements had been signed among our Company, the respective Depositories and the Registrar to the Offer:

- Tripartite Agreement dated March 18, 2019, among CDSL, our Company and the Registrar to the Offer
- Tripartite Agreement dated January 12, 2019, among NSDL, our Company and the Registrar to the Offer

# **Impersonation**

Attention of the applicants is specifically drawn to the provisions of sub-section (1) of Section 38 of the Companies Act, which is reproduced below:

"Any person who—

- (a) makes or abets making of an application in a fictitious name to a company for acquiring, or subscribing for, its securities; or
- (b) makes or abets making of multiple applications to a company in different names or in different combinations of his name or surname for acquiring or subscribing for its securities; or
- I otherwise induces directly or indirectly a company to allot, or register any transfer of, securities to him, or to any other person in a fictitious name shall be liable for action under Section 447."

The liability prescribed under Section 447 of the Companies Act, for fraud involving an amount of at least  $\gtrless 0.1$  crore or 1% of the turnover of the company, whichever is lower, includes imprisonment for a term which shall not be less than six months extending up to 10 years and fine of an amount not less than the amount involved in the fraud, extending up to three times such amount (provided that where the fraud involves public interest, such term shall not be less than three years.) Further, where the fraud involves an amount less than  $\gtrless 0.1$  crore or one per cent of the turnover of the company, whichever is lower, and does not involve public interest, any person guilty of such fraud shall be punishable with imprisonment for a term which may extend to five years or with fine which may extend to  $\gtrless 0.5$  crore or with both.

#### **Utilisation of Offer Proceeds**

Our Board of Directors certifies and declares that:

- all monies received out of the Fresh Issue shall be credited/transferred to a separate bank account other than the bank account referred to in sub-section (3) of Section 40 of the Companies Act, 2013;
- details of all monies utilised out of the Offer shall be disclosed, and continue to be disclosed till the time any part of the Fresh Issue proceeds remains unutilised, under an appropriate head in the balance sheet of our Company indicating the purpose for which such monies have been utilised; and
- details of all unutilised monies out of the Fresh Issue, if any shall be disclosed under an appropriate separate head in the balance sheet indicating the form in which such unutilised monies have been invested.

The Company and the Selling Shareholders, specifically confirm and declare that all monies received out of the Offer shall be transferred to a separate bank account other than the bank account referred to in sub-section 3 of Section 40 of the Companies Act, 2013.

#### RESTRICTIONS ON FOREIGN OWNERSHIP OF INDIAN SECURITIES

Foreign investment in Indian securities is regulated through the Industrial Policy, 1991 of the Government of India and FEMA. While the Industrial Policy, 1991 prescribes the limits and the conditions subject to which foreign investment can be made in different sectors of the Indian economy, FEMA regulates the precise manner in which such investment may be made. Under the Industrial Policy, unless specifically restricted, foreign investment is freely permitted in all sectors of the Indian economy up to any extent and without any prior approvals, but the foreign investor is required to follow certain prescribed procedures for making such investment. The RBI and the concerned ministries/departments are responsible for granting approval for foreign investment. The Government has from time to time made policy pronouncements on foreign direct investment ("FDI") through press notes and press releases. The Department for Promotion of Industry and Internal Trade, Ministry of Commerce and Industry, Government of India (earlier known as the Department of Industrial Policy and Promotion) ("DPIIT"), issued the FDI Policy, which, with effect from October 15, 2020 consolidated, subsumed and superseded all previous press notes, press releases and clarifications on FDI issued by the DPIIT that were in force and effect prior to October 15, 2020. In terms of FDI Policy, FDI to an extent of 51% is allowed in multi brand retail trading with government approval. The FDI Policy will be valid until the DPIIT issues an updated circular. FDI in companies engaged in sectors/ activities which are not listed in the FDI Policy is permitted up to 100% of the paid up share capital of such company under the automatic route, subject to compliance with certain prescribed conditions.

Under the current FDI Policy and the FEMA Non-debt Rules, foreign direct investment is not permitted in companies engaged in (a) multi-brand retail trading, undertaking retail trading by means of e-commerce, and (b) inventory

based model of e-commerce.

In accordance with the FEMA Non-debt Rules, participation by non-residents in the Offer is restricted to participation by (i) FPIs under Schedule II of the FEMA Non-debt Rules, subject to limit of the individual holding of an FPI below 10% of the post-Offer paid-up capital of our Company and the aggregate limit for FPI investment currently not exceeding the sectoral cap i.e. 51% of the post issue paid up share capital; and (ii) Eligible NRIs applying only on a non-repatriation basis under Schedule IV of the FEMA Non-debt Rules.

Further, other non-residents applying on a repatriation basis, FVCIs and multilateral and bilateral development financial institutions are not permitted to participate in the Offer

As per the existing policy of the Government of India, OCBs cannot participate in this Offer. See "Offer Procedure" beginning on page 433.

## Foreign Exchange Laws

The foreign investment in our Company is governed by, *inter-alia*, the FEMA, the FEMA Non-debt Rules, the FDI Policy issued and amended by way of press notes.

Further, in terms of the FEMA Non-debt Rules, the aggregate FPI investment limit is the sectoral cap applicable to Indian company as prescribed in the FEMA Non-Debt Instruments Rules with respect to its paid-up equity capital on a fully diluted basis. See "Offer Procedure" beginning on page 433.

Further, in accordance with the FDI Policy, the Press Note No. 3 (2020 Series), dated April 17, 2020 issued by the DPIIT and the FEMA Non-debt Rules, any investment, subscription, purchase or sale of equity instruments by entities of a country which shares land border with India or where the beneficial owner of an investment into India is situated in or is a citizen of any such country ("Restricted Investors"), will require prior approval of the Government, as prescribed in the FDI Policy and the FEMA Non-debt Rules. Further, in the event of transfer of ownership of any existing or future foreign direct investment in an entity in India, directly or indirectly, resulting in the beneficial ownership falling within the aforesaid restriction/ purview, such subsequent change in the beneficial ownership will also require approval of the Government. Furthermore, on April 22, 2020, the Ministry of Finance, Government of India has also made a similar amendment to the FEMA Non-Debt Rules. Each Bidder should seek independent legal advice about its ability to participate in the Offer. In the event such prior approval of the Government of India is required, and such approval has been obtained, the Bidder shall intimate our Company and the Registrar in writing about such approval along with a copy thereof within the Bid/Offer Period.

The Equity Shares have not been and will not be registered under the U.S. Securities Act, and may not be offered or sold within the United States except pursuant to an exemption from, or in a transaction not

subject to, the registration requirements of the U.S. Securities Act and applicable U.S. state securities laws. Accordingly, the Equity Shares are only being offered and sold outside the United States in offshore transactions in reliance on Regulation S and the applicable laws of the jurisdiction where those offers and sales occur.

The Equity Shares have not been and will not be registered, listed or otherwise qualified in any other jurisdiction outside India and may not be offered or sold, and Bids may not be made by persons in any such jurisdiction, except in compliance with the applicable laws of such jurisdiction.

The above information is given for the benefit of the Bidders. Our Company, the Selling Shareholders and the BRLMs are not liable for any amendments or modification or changes in applicable laws or regulations, which may occur after the date of this Draft Red Herring Prospectus. Bidders are advised to make their independent investigations and ensure that the number of Equity Shares Bid for do not exceed the applicable limits under laws or regulations.

# SECTION VIII: DESCRIPTION OF EQUITY SHARES AND TERMS OF THE ARTICLES OF ASSOCIATION

The regulations contained in Table "F" in Schedule I to the Companies Act, 2013 shall apply to ETHOS LIMITED (the "Company") only to the extent that the same are not specifically provided for in these Articles of Association and are not inconsistent with these Articles of Association. In case of any inconsistency of provisions contained in Table "F" in Schedule I to the Companies Act, 2013 and these Articles of Association, the provisions of these Articles of Association will prevail, subject to provisions of the Companies Act, 2013, read with the rules framed thereunder or other applicable laws, if any.

# I. DEFINITIONS AND INTERPRETATION

- 1. In these Articles:
- (i) Unless the context otherwise requires, words or expressions contained in these Articles shall bear the same meaning as in the Act or any statutory modifications thereof in force at the date on which the Articles become binding on the Company. In these Articles:
  - "Act" means Companies Act, 2013 and all rules, regulations, notifications, circulars and clarifications issued thereunder, along with any amendments, re-enactments or other statutory modifications thereof for the time being in force.
  - "Annual General Meeting" means the Annual General Meeting held in accordance with the provisions of Section 96 of the Act.
  - "Articles" means these Articles of Association of the Company as amended or altered from time to time in accordance with the Act.
  - "Auditors" shall mean and include those persons appointed under the provisions of the 'Act' or any other applicable provisions for the time being in force, as such for the time being by the Company.
  - "Authorised Share Capital" shall mean such capital as is authorised by the memorandum of the Company to be the maximum amount of share capital of the Company.
  - **"Beneficial Owner"** means the beneficial owner as defined in clause (a) of sub-section (1) of Section 2 of the Depositories Act, 1996, as amended.
  - "Board" or "Board of Directors" means the board of Directors or collective body of the Directors of the Company as duly constituted from time to time in accordance with applicable provisions of Law, including the Act and SEBI Regulations and the terms of these Articles.
  - **"Board Meeting"** means a meeting of the Board duly called, constituted and held or as the case may be, the Directors assembled at a Board, or the requisite number of Directors entitled to pass a resolution in accordance with these Articles and the Act.
  - "Company" means Ethos Limited.
  - "Chairman" or "Chairperson" means the chairperson of the Board of Directors for the time being of the Company or the person elected or appointed to preside over the Board or/and general meetings of the Company.
  - "Debenture(s)" means Debenture(s) as defined in sub-section 30 of Section 2 of the Act.
  - "Depositories Act" means the Depositories Act, 1996, as amended or any statutory modification or reenactment thereof for the time being in force.
  - "Depository" means a depository as defined under clause I of sub-Section (1) of Section 2 of the Depositories Act.

- "Director" means a director of the Board appointed or nominated from time to time in accordance with the terms of these Articles and the provisions of the Act.
- "Documents" includes summons, notices, requisition, order, declaration, form and register, other legal process and registers, whether issued, sent or kept in pursuance of the Act or under any other law for the time being in force or otherwise, maintained on paper or in electronic form.
- "**Equity Share Capital**" means in relation to the Company, its equity Share capital within the meaning of Section 43 of the Act, as amended from time to time.
- "Financial Year" shall have the meaning assigned thereto by Section 2(41) of the Companies Act, 2013.
- "General Meeting" means any duly convened meeting of the Shareholders of the Company and includes an extra-ordinary general meeting.
- "Independent Director" shall have the meaning assigned to the said term under the Act and the Securities and Exchange Board of India (Listing Obligations and Disclosure Requirements) Regulations, 2015, as amended (as applicable).
- "INR" or "₹" means the Indian Rupee, the currency and legal tender of the Republic of India.
- "In writing" or "written" means and includes words printed, lithographed, represented or reproduced in any other modes in a visible form, including electronic mode as provided in the Information Technology Act, 2000 as amended from time to time.
- "**Key Managerial Personnel**", in relation to a company, means (*i*) the Chief Executive Officer or the managing director or the manager;(*ii*) the company secretary;(*iii*) the whole-time director; (*iv*) the Chief Financial Officer; (v) such other officer, not more than one level below the directors who is in whole-time employment, designated as key managerial personnel by the Board; and (vi) such other officer as may be prescribed under applicable law.
- "Law" includes all Indian statutes, enactments, acts of legislature or parliament, laws, ordinances, rules, bye-laws, regulations, circulars, notifications, guidelines, policies, directions, determinations, directives, writs, decrees, injunctions, judgments, rulings, awards, clarifications and other delegated legislations and orders of any governmental authority, statutory authority, tribunal, board, court, stock exchange or other judicial or quasi-judicial adjudicating authority and, if applicable, foreign law, international treaties, protocols and regulations.
- "Managing Director" means a director who, by virtue of these Articles or an agreement with the Company or a resolution passed in the General Meeting, or by the Board of Directors, is entrusted with substantial powers of management of the affairs of the company and includes a director occupying the position of managing director, by whatever name called.
- "Members" means members of the Company within the meaning of sub-Section 55 of Section 2 of the Act and the Beneficial Owner(s) as defined in clause (a) of sub-section (1) of Section 2 of the Depositories Act, 1996.
- "Memorandum" means the memorandum of association of the Company, as amended or altered from time to time in accordance with the provisions of the Act.
- "Month" means calendar month.
- "Office" means the registered office of the Company for the time being.
- "Ordinary Resolution" shall have the meaning assigned to it in Section 114 of the Act.
- "Person" means any individual, sole proprietorship, unincorporated association, unincorporated organization, association of persons, body corporate, corporation, partnership, unlimited or limited liability company, joint venture, governmental authority, Hindu undivided family, trust, union, organization or any other entity that may be treated as a person under applicable Law (whether registered or not and whether or not having separate legal personality).

"**Preference Share Capital**" means in relation to the Company, its preference Share capital within the meaning of Section 43 of the Act, as amended from time to time.

"Proxy" includes Attorney duly constituted under a power of Attorney.

"Register of Members" shall mean the register of Shareholders to be kept pursuant to Section 88 of the Act and includes the register of Beneficial Owners maintained by a Depository.

"Registrar" or "ROC" or "Registrar of Companies" means Registrar of Companies, under whose jurisdiction the registered office of the Company is situated.

"Seal" means the common seal, if any, of the Company.

"SEBI" means the Securities and Exchange Board of India, constituted under the Securities and Exchange Board of India Act, 1992 and amendment made thereof.

"SEBI Regulations" means all the regulations, rules, circulars, notifications, orders, advisory including all forms of communication and amendments, modification or re-enactment to any thereof as applicable to the Company and issued by SEBI.

"Secretary" or "Company Secretary" shall have the meaning assigned to it in Section 2(24) of the Act.

"Securities" have the meaning assigned to the term in clause (h) of section 2 of the Securities Contract (Regulation) Act, 1956, as may be amended from time to time.

"Shares" means a share in the Share Capital of the Company and includes stock.

"Share Capital" means the Equity Share Capital and Preference Share Capital of any face value together with all rights, differential rights, obligations, title, interest and claim in such Shares and includes all subsequent issue of such Shares of whatever face value or description, bonus Shares, conversion Shares and Shares issued pursuant to a stock split or the exercise of any warrant, option or other convertible security of the Company.

"Shareholder" shall mean a Member of the Company.

"Special Resolution" shall have the meaning assigned to it in Section 114 of the Act.

"Tribunal" means the National Company Law Tribunal constituted under Section 408 of the Companies Act, 2013.

- (ii) The headings hereto shall not affect the construction hereof.
- (iii) Any reference to a particular statute or provisions of the statute shall be construed to include reference to any rules, regulations or other subordinate legislation made under the statute and shall, unless the context otherwise requires, include any statutory amendment, modification or re-enactment thereof.
- (iv) Any reference to an agreement or other document shall be construed to mean a reference to the agreement or other document, as amended or novated from time to time.
- (v) Reference to statutory provisions shall be construed as meaning and including references also to any amendment or re-enactment for the time being in force and to all statutory instruments or orders made pursuant to such statutory provisions.
- (vi) In these Articles, words that are gender neutral or gender specific include each gender, as the context may require.
- (vii) Words importing the singular number includes where the context admits or requires, the plural number and vice versa.
- (viii) References to a person shall, where the context permits, include such person's respective successors, legal heirs and permitted assigns.
- (ix) Wherever the words "include," "includes," or "including" are used in these Articles, such words shall be deemed to be followed by the words "without limitation".
- (x) The terms "herein", "hereby", "hereof" and derivative or similar words refer to these entire Articles and not to any particular clause, article or section of these Articles.
- (xi) In the event any of the provisions of the Articles are contrary to the provisions of the Act and the rules,

- the provisions of the Act and rules will prevail.
- (xii) Save as aforesaid, any words or expressions defined in the Act or the Depositories Act or the SEBI Regulations, shall, as the case may be, if not inconsistent with the subject or context, bear the same meaning in these Articles.

## II. PUBLIC COMPANY

2. The Company is a public company as defined under Section 2 (71) of the Act, limited by Shares.

#### III. SHARE CAPITAL AND VARIATION OF RIGHTS

- 3. The authorized Share Capital of the Company shall be as set out in Clause V of the Memorandum of Association with the power to increase or reduce or re-classify such capital from time to time in accordance with the Articles and the legislative provisions for the time being in force in this regard and with the power also to divide the Shares in the Share Capital for the time being into Equity Share Capital and Preference Share Capital, and to attach thereto respectively any preferential, qualified or special rights, privileges or conditions, in accordance with the provisions of the Act and these Articles.
- 4. Subject to the provisions of the Act, these Articles and other applicable Law, the Shares for the time being shall be under the control of the Board, which may issue, allot or otherwise dispose off the Shares or any of them to such Persons, in such proportion, on such terms and conditions, either at a premium or at par or at a discount (subject to compliance with Sections 52 and 53 and other provisions of the Act), at such time as it may from time to time deem fit, and with the sanction of the Company in a General Meeting, to give to any Person or Persons the option or right to call for any Shares, either at par or premium during such time and for such consideration as the Board deems fit, and may issue and allot Shares on payment in full or part of any property sold and transferred or for any services rendered to the Company in the conduct of its business. Any Shares so allotted may be issued as fully paid-up Shares and if so issued, shall be deemed to be fully paid-up Shares. *Provided that, the option or right to call for Shares shall not be given to any Person or Persons without the sanction of the Company in a General Meeting*. As regards all allotments, from time to time made, the Board shall duly comply with Sections 23 and 39 of the Act, as the case may be.
- 5. Subject to these Articles and the provisions of the Act, the Company may, from time to time, by Ordinary Resolution, increase the Share Capital by such sum, to be divided into Shares of such amount, as may be specified in the resolution.
- 6. Subject to the provisions of the Act, the Company may from time to time by Ordinary Resolution, undertake any of the following:
  - (i) consolidate and divide all or any of its Share Capital into Shares of larger denomination than its existing Shares;
  - (ii) convert all or any of its fully paid-up Shares into stock, and reconvert that stock into fully paid-up Shares of any denomination;
  - (iii) sub-divide its Shares, or any of them, into Shares of smaller denomination, such that the proportion between the amount paid and the unpaid amount, if any, on each smaller denomination Share shall be the same as it was in case of the Share from which the smaller denomination Share is derived from; or
  - (iv) cancel any Shares which, at the date of the passing of the resolution in that behalf, have not been taken or agreed to be taken by any Person, and diminish the amount of its Share Capital by the amount of Shares so cancelled. A cancellation of Shares pursuant to this Article shall not be deemed to be a reduction of the Share Capital within the meaning of the Act.
- 7. Subject to the provisions of these Articles, the Act, other applicable Law and subject to such other approvals, permissions or sanctions as may be necessary, the Company may issue any Shares with or without differential rights upon such terms and conditions and with such rights and privileges (including

with regard to voting rights and dividend) as may be permitted by the Act or the applicable Law or guidelines issued by the statutory authorities and/or listing requirements and the provisions of these Articles

- 8. Subject to the provisions of these Articles, the Act, other applicable Law and subject to such other approvals, permissions or sanctions as may be necessary, the Company may issue Securities or Shares as the case may be, on rights basis, preferential basis, private placement basis, under a scheme of employees' stock option and sweat equity shares, or in any other manner as may permitted under the Act and SEBI Regulations.
- 9. Subject to the provisions of the Act, any preference Shares may be issued on the terms that they are, or at the option of the Company are, liable to be redeemed on such terms and in such manner as the Company may decide before the issue of the Shares by Special Resolution.
- 10. The period of redemption of such preference Shares shall not exceed the maximum period for redemption provided under the Act.
- 11. Subject to the provisions of the Act, preference Shareholders shall have a right to vote only on resolutions placed before the Company which directly affect the rights attached to such preference Shares and any resolution for winding up of the Company or for the repayment or reduction of Share Capital. The voting right of a preference Shareholder on a poll shall be in proportion to his share in the paid-up preference Share Capital of the Company. Further, where Dividend in respect of a class of preference Shares has not been paid for a period of two years or more, such class of preference Shareholders shall have a right to vote on all the resolutions placed before the Company.
- 12. Where at any time, it is proposed to increase its subscribed Share Capital by the issuance/allotment of further Shares either out of the unissued Share Capital or increased Authorised Share Capital:
  - (a) Such further Shares shall be offered to the Persons who, at the date of the offer, are holders of the Shares of the Company, in proportion, as nearly as circumstances admit, to the capital paid-up on those Shares at that date, in accordance with applicable Law;
  - (b) The offer aforesaid shall be made by a notice specifying the number of Shares offered and limiting a time not being less than such time, as required by applicable Law, from the date of the offer within which the offer, if not accepted, will be deemed to have been declined;
  - (c) The offer aforesaid shall be deemed to include a right exercisable by the person concerned to renounce the Shares offered to him or any of them in favour of any other person and the notice referred to in sub-clause (b) shall contain a statement of this right;
  - (d) After the expiry of the time specified in the notice aforesaid, or on receipt of earlier intimation from the Person to whom such notice is given that he declines to accept the Shares offered, the Board of Directors may dispose of them in such manner as they think most beneficial to the Company.
  - © Notwithstanding anything contained in Clause 11 (a) to (d), such further Shares may be offered to any Persons (whether or not those Persons include the Persons referred to in clause (a) of subclause (11) hereof) in any manner whatsoever, if so authorized by way of a Special Resolution.

Nothing in sub-clause © of (11) hereof shall be deemed:

- a) To extend the time within which the offer should be accepted; or
- b) To authorize any Person to exercise the right of renunciation for a second time, on the ground that the Person in whose favour the renunciation was first made has declined to take the Shares comprised in the renunciation.

Such further Shares, as referred to in Article 12, may be offered to the Persons who are:

- (i) employees under a scheme of employees' stock option, subject to Special Resolution passed by the Company and subject to such conditions as may be prescribed under the Act and other applicable Laws; or
- (ii) any Persons, whether or not those Persons include the Persons referred to in (i) or (ii) above, either for cash or for a consideration other than cash, if the price of such Shares is determined by the valuation report of a registered valuer if required under applicable Law or determined in terms of applicable SEBI Regulations, subject to compliance with the applicable provisions of Chapter III of the Act and any other conditions as may be prescribed, if a Special Resolution to this effect is passed by the Company in a General Meeting.
- (iii) The notice referred to in Article above shall be dispatched through registered post or speed post or through electronic mode or courier or any other mode having proof of delivery or through any other mode permitted under applicable Law to all the existing Shareholders at least three days before the opening of the issue.
- 13. Nothing in Article 12 above shall apply to the increase of the subscribed capital of the Company caused by the exercise of an option as a term attached to the Debentures issued or loan raised by the Company to convert such Debentures or loans into Shares in the Company or to subscribe for Shares in the Company; *provided that* the terms of issue of such Debentures or loan containing such an option have been approved before the issue of such Debentures or the raising of loan by a Special Resolution adopted by the Company in a General Meeting.
- 14. Save as otherwise provided in the Articles, the Company shall be entitled to treat the registered holder of the Shares in records of the depository as the absolute owner thereof as regards receipt of dividend or bonus or service of notices and all or any other matters connected with the Company, and accordingly, the Company shall not, except as ordered by a Court of competent jurisdiction, or as by Law required, be bound to recognize any equitable or other claim to or interest in such Shares on the part of any other Person.
- 15. Any Debentures, debenture-stock or other Securities may be issued at a discount, premium or otherwise, if permissible under the Act, and may be issued on the condition that they shall be convertible into Shares of any denomination and with any privileges and conditions as to redemption, surrender, drawings, allotment of Shares, attending (but not voting) at General Meetings, appointment of Directors and otherwise. Debentures with the rights to conversion into or allotment of Shares shall not be issued except with the sanction of the Company in General Meeting by a Special Resolution and subject to the provisions of the Act.
- 16. The Company shall, subject to the applicable provisions of the Act, compliance with all the Laws, consent of the Board, and consent of its Shareholders' by way of Special Resolution, have the power to issue American Depository Receipts or Global Depository Receipts on such terms and in such manner as the Board deems fit including their conversion and repayment. Such terms may include at the discretion of the Board, limitations on voting by holders of American Depository Receipts or Global Depository Receipts, including without limitation, exercise of voting rights in accordance with the directions of the Board.
- 17. If at any time the Share Capital is divided into different classes of Shares, the rights attached to any class (unless otherwise provided by the terms of issue of the Shares of that class) may, subject to the provisions of the Act, and whether or not the Company is being wound up, be varied with the consent in writing of the holders of three-fourths of the issued Shares of that class, or with the sanction of a Special Resolution passed at a separate meeting of the holders of the Shares of that class. To every such separate General Meeting of the holders of the Shares of that class, the provisions of these Articles relating to General Meetings shall *mutatis mutandis* apply.
- 18. The rights conferred upon the holders of the Shares of any class issued with preferred or other rights shall not, unless otherwise expressly provided by the terms of issue of the Shares of that class, be deemed to be varied by the creation or issue of further Shares ranking *pari passu* therewith.
- 19. Subject to the provisions of the Act, the Company may issue bonus Shares to its Members out of (i) its

free reserves; (ii) the securities premium account; or (iii) the capital redemption reserve account, in any manner as the Board may deem fit.

- 20. Subject to the provisions of Sections 68 to 70 and other applicable provisions of the Act or any other Law for the time being in force, the Company shall have the power to buy-back its own Shares or other Securities, as it may consider necessary.
- 21. The Board of the Company may recommend an employee shares or security option scheme or plan from time to time.
- 22. Subject to the provisions of the Act, the Company shall have the power to make compromise or make arrangements with creditors and Members, consolidate, demerge, amalgamate or merge with other company or companies in accordance with the provisions of the Act and any other applicable Laws.
- 23. The Company may from time to time by Special Resolution, subject to confirmation by the Tribunal and subject to the provisions of Sections 52 and 66 of the Companies Act, 2013 and other applicable provisions including applicable rules and SEBI Regulations, if any, reduce its Share Capital in any manner and in particular may
  - Extinguish or reduce the liability on any of its Shares in respect of the Share Capital not paid-up;
     or
  - (b) either with or without extinguishing or reducing the liability on any of its Shares, -
    - (i) cancel any paid up Share Capital which is lost or is unrepresented by available assets;
    - (ii) Pay off any paid up Share Capital which is in excess of the wants of the Company.

Further, subject to the provisions of the Act, the Company may, from time to time, by Special Resolution and subject to confirmation by the Tribunal and subject to the provisions of Sections 52, 55 and 66 of the Companies Act, 2013 and other applicable provisions including applicable rules and SEBI Regulations, if any reduce in any manner and with, and subject to, any incident authorised and consent required under applicable Law:

- (i) the Share Capital;
- (ii) any capital redemption reserve account; or
- (iii) any securities premium account.

#### IV. NOMINATION BY SECURITIES HOLDERS

- 24. Every holder of Securities of the Company may, at any time, nominate, in the manner prescribed under the Companies (Share Capital and Debentures) Rules, 2014, a Person as his nominee in whom the Securities of the Company held by him shall vest in the event of his death.
- 25. Where the Securities of the Company are held by more than one Person jointly, the joint holders may together nominate, in the manner prescribed under the Companies (Share Capital and Debentures) Rules, 2014, a Person as their nominee in whom all the rights in the Securities of the Company shall vest in the event of death of all the joint holders.
- 26. Notwithstanding anything contained in any other Law for the time being in force or in any disposition, whether testamentary or otherwise, in respect of the Securities of the Company, where a nomination made in the manner prescribed under the Companies (Share Capital and Debentures) Rules, 2014, purports to confer on any Person the right to vest the Securities of the Company, the nominee shall, on the death of the holder of Securities of the Company or, as the case may be, on the death of the joint holders become entitled to all the rights in Securities of the holder or, as the case may be, of all the joint holders, in relation to such Securities of the Company to the exclusion of all other Persons, unless the nomination is varied or cancelled

- in the prescribed manner under the Companies (Share Capital and Debentures) Rules, 2014.
- 27. Where the nominee is a minor, the holder of the Securities concerned, can make the nomination to appoint in prescribed manner under the Companies (Share Capital and Debentures) Rules, 2014, any Person to become entitled to the Securities of the Company in the event of his death, during the minority.
- 28. The transmission of Securities of the Company by the holders of such Securities and transfer in case of nomination shall be subject to and in accordance with the provisions of the Companies (Share Capital and Debentures) Rules, 2014.

#### V. BUY BACK OF SHARES

29. Subject to the provisions of the Act and rules made thereunder, the Company may purchase its own Shares or other Securities, and the Board of Directors may, when and if thought fit, buy back such of the Company's own Shares or Securities as it may think necessary, subject to such limits, upon such terms and conditions and subject to such approvals as required under the Act, SEBI Regulations or any other competent authority, as may be permitted by Law.

## VI. CAPITALISATION OF PROFITS

- 30. The Company in General Meeting may, upon the recommendation of the Board, resolve
  - (i) that it is desirable to capitalise any part of the amount for the time being standing to the credit of any of the Company's reserve accounts, or to the credit of the profit and loss account or otherwise available for distribution; and
  - (ii) that such sum be accordingly set free for distribution in the manner specified in Article 31 below amongst the Members who would have been entitled thereto, if distributed by way of Dividend and in the same proportions.
- 31. The sum aforesaid shall not be paid in cash, but shall be applied, subject to the provision contained in Article 32 below and provisions of Act, either in or towards:
  - (i) paying of any amounts for the time being unpaid on any Shares held by such Members respectively; or
  - (ii) paying up in full, un-issued Shares of the company to be allotted and distributed, credited as fully paid, to and amongst such Members in the proportions aforesaid; or
  - (iii) partly in the way specified in Article 31(i) and partly in that specified in Article 31(ii);
  - (iv) A securities premium account and a capital redemption reserve account may, for the purposes of this Article, only be applied in the paying up of un-issued Shares to be issued to Members of the Company as fully paid bonus Shares.
  - (v) The Board shall give effect to the resolution passed by the Company in pursuance of this Article.
- 32. Whenever such a resolution as aforesaid shall have been passed, the Board shall:
  - (i) make all appropriations and applications of the undivided profits resolved to be capitalised thereby, and all allotments and issues of fully paid Shares, if any; and
  - (ii) Generally do all acts and things required to give effect thereto.
- 33. The Board shall have power to:
  - (i) make such provision, by the issue of fractional certificates or by payment in cash or otherwise as it thinks fit, for the case of Shares or Debentures becoming distributable in fractions; and
  - (ii) authorise any Person to enter, on behalf of all the Members entitled thereto, into an agreement

with the Company providing for the allotment to them respectively, credited as fully paid up, of any further Shares to which they may be entitled upon such capitalisation, or (as the case may require) for the payment by the Company on their behalf, by the application thereto of their respective proportions of profits resolved to be capitalised, of the amount or any part of the amounts remaining unpaid on their existing Shares.

- (iii) That for the purpose of giving effect to any resolution, under the preceding paragraph of this Article, the Directors may give such directions as may be necessary and settle any questions or difficulties that may arise in regard to any issue including distribution of new equity Shares and fractional certificates as they think fit.
- 34. Any agreement made under such authority shall be effective and binding on such Members.

#### VII. COMMISSION AND BROKERAGE

- 35. The Company may exercise the powers of paying commissions conferred by sub-section (6) of Section 40 of the Act read with the Companies (Prospectus and Allotment of Securities) Rules, 2014 or any other provision of the Act or other applicable Law, provided that the rate per cent or amount of the commission paid or agreed to be paid shall be disclosed in the manner required by that section and rules made thereunder.
- 36. The rate or amount of the commission shall not exceed the rate or amount prescribed under the applicable rules.
- 37. The commission may be satisfied by the payment of cash or the allotment of fully or partly paid Shares or other Securities or partly in the one way and partly in the other.
- 38. The Company may also, on any issue of Shares, Debentures or other Securities, pay such brokerage as may be lawful.

# VIII. LIEN

- 39. The Company shall have a first and paramount lien upon all the Shares/ Debentures (other than fully paid up Shares/ Debentures) registered in the name of each Member (whether solely or jointly with others) to the extent of monies called and payable in respect thereof, and upon the proceeds of sale thereof for all moneys (whether presently payable or not) called or payable at a fixed time in respect of such Shares/ Debentures and no equitable interest in any Share shall be created except upon the footing and condition that this Article will have full effect. Such lien shall extend to all Dividends and bonuses from time to time declared in respect of such Shares/ Debentures. Fully paid up Shares shall be free from all liens. Unless otherwise agreed, the registration of a transfer of Shares/ Debentures shall operate as a waiver of the Company's lien if any, on such Shares/ Debentures. In case of partly-paid Shares, Company's lien shall be restricted to the monies called or payable at a fixed time in respect of such Shares. Provided that the Board may at any time declare any Shares/ Debentures wholly or in part to be exempt from the provisions of this Article.
- 40. Subject to the provisions of the Act, the Company may sell, in such manner as the Board thinks fit, any Shares on which the Company has a lien. *Provided that* no sale shall be made
  - (i) unless a sum in respect of which the lien exists is presently payable; or
  - (ii) until the expiration of 14 (fourteen) days after a notice in writing stating and demanding payment of such part of the amount in respect of which the lien exists as is presently payable, has been given to the registered holder for the time being of the Share or the Person entitled thereto by reason of his death or insolvency.
- 41. A Member shall not exercise any voting rights in respect of the Shares in regard to which the Company has exercised the right of lien.
- 42. (i) To give effect to any such sale, the Board may authorise some Person to transfer the

Shares sold to the purchaser thereof.

- (ii) The purchaser shall be registered as the holder of the Shares comprised in any such transfer.
- (iii) The purchaser shall not be bound to see to the application of the purchase money, nor shall his title to the Shares be affected by any irregularity or invalidity in the proceedings in reference to the sale.
- 43. (i) The proceeds of the sale shall be received by the Company and applied in payment of such part of the amount in respect of which the lien exists as is presently payable.
  - (ii) The residue, if any, shall, subject to a like lien for sums not presently payable as existed upon the Shares before the sale, be paid to the Person entitled to the Shares at the date of the sale.

#### IX. CALLS ON SHARES

44. Subject to the provisions of the Act and other applicable Law, the Board may, from time to time, make calls upon the Members in respect of any money unpaid on their Shares (whether on account of the nominal value of the Shares or by way of premium) and not by the conditions of allotment thereof made payable at fixed times.

Provided that no call shall exceed one-fourth of the nominal value of the Share or be payable at less than one Month from the date fixed for the payment of the last preceding call subject to applicable Law.

- 45. Each Member shall, subject to receiving at least 14 (fourteen) days' notice specifying the time or times and place of payment, pay to the Company, at the time or times and place so specified, the amount called on his Shares.
- 46. A call may be revoked or postponed at the discretion of the Board.
- 47. A call shall be deemed to have been made at the time when the resolution of the Board authorising the call was passed and may be required to be paid by instalments.
- 48. The joint-holders of a Share shall be jointly and severally liable to pay all calls in respect thereof.
- 49. If a sum called in respect of a Share is not paid before or on the day appointed for payment thereof, the Person from whom the sum is due shall pay interest thereof from the day appointed for payment thereof to the time of actual payment at 10% (ten per cent) per annum or at such lower rate, if any, as the Board may determine. The Board shall be at liberty to waive payment of any such interest wholly or in part.
- 50. Any sum which by the terms of the issue of a Share becomes payable on allotment or at any fixed date, whether on account of the nominal value of the Share or by way of premium, shall, for the purposes of these Articles, be deemed to be a call duly made and payable on the date on which by the terms of issue, such sum becomes payable. In case of non-payment of such sum, all the relevant provisions of these Articles as to payment of interest and expenses, forfeiture or otherwise shall apply as if such sum had become payable by virtue of a call duly made and notified.
- 51. The Board may, if it thinks fit, subject to the provisions of the Section 50 of the Act, agree to and receive from any Member willing to advance the same, whole or any part of the moneys due upon the Shares held by him beyond the sums actually called for and upon the amount so paid or satisfied in advance, or so much thereof as from time to time exceeds the amount of the calls then made upon the Shares in respect of which such advance has been made, the Company may pay interest at twelve per cent per annum. Provided that money paid in advance of calls shall not confer a right to participate in profits or dividend. The Board may at any time repay the amount so advanced.

The Member shall not be entitled to any voting rights in respect of the moneys so paid by him until the same would, but for such payment, become presently payable.

The provisions of these Articles shall mutatis mutandis apply to any calls on Debentures of the Company.

## X. DEMATERIALIZATION OF SECURITIES

52. The Company shall be entitled to treat the Person whose name appears on the Register of Members as the holder of any Share or whose name appears as the Beneficial Owner of Shares in the records of the Depository, as the absolute owner thereof.

Provided however that provisions of the Act or these Articles relating to distinctive numbering shall not apply to the Shares of the Company, which have been dematerialized.

- 53. Notwithstanding anything contained herein but subject to the provisions of Law, the Company shall be entitled to dematerialize its Shares, Debentures and other Securities pursuant to the Depositories Act and offer its Shares, Debentures and other Securities for subscription in a dematerialized form. The Company shall be further entitled to maintain a Register of Members with the details of Members holding Shares both in material and dematerialized form in any medium as permitted by Law including any form of electronic medium.
- 54. If a Person opts to hold his Securities in dematerialised form through a Depository, then notwithstanding anything to the contrary contained in these Articles the Company shall intimate such Depository the details of allotment of the Securities, and on receipt of the information, the Depository shall enter in its record the name of the allottee as the Beneficial Owner of the Securities.
- 55. All Securities held by a Depository shall be dematerialized and shall be in a fungible form.
  - (i) Notwithstanding anything to the contrary contained in the Act or the Articles, a Depository shall be deemed to be the registered owner for the purposes of effecting any transfer of ownership of Securities on behalf of the Beneficial Owner.
  - (ii) Save as otherwise provided in (i) above, the Securities as the registered owner of the Securities shall not have any voting rights or any other rights in respect of Securities held by it.
- 56. Every Person holding Shares of the Company and whose name is entered as the Beneficial Owner in the records of the Depository shall be deemed to be the owner of such Shares and shall also be deemed to be a Shareholder of the Company. The Beneficial Owner of the Shares shall, in accordance with the provisions of these Articles and the Act, be entitled to all the liabilities in respect of his Shares which are held by a Depository.
- 57. Notwithstanding anything in the Act or the Articles to the contrary, where Shares are held in a Depository, the records of the Beneficial Ownership may be served by such Depository on the Company by means of electronic mode or by delivery of disks, drives or any other mode as prescribed by Law from time to time.
- 58. In the case of transfer of Shares or other marketable Securities where the Company has not issued any certificates and where such Shares or Securities are being held in an electronic and fungible form, the provisions of the Depositories Act shall apply.

## XI. TRANSFER OF SECURITIES

- 59. Subject to the provisions of the applicable Law, the Securities or other interest of any Member shall be freely transferable, *provided that* any contract or arrangement between 2 (two) or more Persons in respect of transfer of Securities shall be enforceable as a contract. The instrument of transfer of any Share in the Company shall be duly executed by or on behalf of both the transferor and transferee. The transferor shall be deemed to remain a holder of the Share until the name of the transferee is entered in the Register of Members in respect thereof. *A common form of transfer shall be used in case of transfer of Securities*. The instrument of transfer shall be in writing and shall be executed by or on behalf of both the transferor and transferee and shall be in conformity with all the provisions of Section 56 of the Act and of any statutory modification thereof for the time being and the applicable SEBI Regulations shall be duly complied with in respect of all transfers of Shares and the registration thereof.
- 60. Where Shares are converted into stock:

- (i) the holders of stock may transfer the same or any part thereof in the same manner as, and subject to the same regulations under which, the Shares from which the stock arose might before the conversion have been transferred, or as near thereto as circumstances admit; *Provided that* the Board may, from time to time, fix the minimum amount of stock transferable, so, however, that such minimum shall not exceed the nominal amount of the Shares from which the stock arose.
- (iii) the holders of stock shall, according to the amount of stock held by them, have the same rights, privileges and advantages as regards dividends, voting at meetings of the Company, and other matters, as if they held the Shares from which the stock arose; but no such privilege or advantage (except participation in the dividends and profits of the company and in the assets on winding up) shall be conferred by an amount of stock which would not, if existing in Shares, have conferred that privilege or advantage.
- 61. Save as otherwise provided in the Act or any applicable Law, no transfer of a Share shall be registered unless a proper instrument of transfer duly stamped and executed by or on behalf of the transferor and by or on behalf of the transferee has been delivered to the Company together with the certificate or certificates of Shares, and if no such certificate is in existence, then the letter of allotment of the Shares. Application for the registration of the transfer of a Share may be made either by the transferor or by the transferee provided that where such application is made by the transferor, no registration shall, in the case of a partly paid Share be affected unless the Company gives notice of the application to the transferee in the manner prescribed under the Act, and subject to the provisions of these Articles, the Company shall, unless objection is made by the transferee, within 2 (two) weeks from the date of receipt of the notice, enter in the register the name of the transferee in the same manner and subject to the same conditions as if the application for registration of the transfer was made by the transferee. On giving not less than 7 (seven) days previous notice in accordance with the Act or any other time period as may be specified by Law, the registration of transfers may be suspended at such times and for such periods as the Board may from time to time determine, provided that such registration shall not be suspended for more than 30 (thirty) days at any one time or for more than 45 (forty five) days in the aggregate in any vear.
- 62. Subject to the provisions of the Act, these Articles, the Securities Contracts (Regulation) Act, 1956, as amended, any listing agreement entered into with any recognized stock exchange and other applicable provisions of the Act or any other Law for the time being in force, the Board may refuse whether in pursuance of any power of the Company under these Articles or otherwise to register the transfer of, or the transmission by operation of law of the right to, any Shares or interest of a Member in or Debentures of the Company. The Company shall within thirty days from the date on which the instrument of transfer, or the intimation of such transmission, as the case may be, was delivered to Company, send notice of the refusal to the transferee and the transferor or to the person giving intimation of such transmission, as the case may be, giving reasons for such refusal. *Provided that* the registration of a transfer shall not be refused on the ground of the transferor being either alone or jointly with any other person or persons indebted to the Company on any account whatsoever except where the Company has a lien on Shares or other Securities.
- 63. Only fully paid Shares or Debentures shall be transferred to a minor acting through his/her legal or natural guardian. Under no circumstances, Shares or Debentures be transferred to any insolvent or a Person of unsound mind.
- 64. The instrument of transfer shall after registration be retained by the Company and shall remain in their custody. All instruments of transfer which the Directors may decline to register, shall on demand be returned to the Persons depositing the same. The Directors may cause to be destroyed all transfer deeds lying with the Company after such period as they may determine.
- 65. The Board may, subject to the right of appeal conferred by Section 58 of the Act decline to register—
  - (i) the transfer of a Share, not being a fully paid Share, to a person of whom they do not approve; or
  - (ii) any transfer of Shares on which the Company has a lien.
- 66. The Board may decline to recognize any instrument of transfer unless—

- (i) the instrument of transfer is in the form as prescribed in rules made under sub-section (1) of Section 56 of the Act;
- (ii) the instrument of transfer is accompanied by the certificate of the Shares to which it relates, and such other evidence as the Board may reasonably require to show the right of the transferor to make the transfer; and
- (iii) the instrument of transfer is in respect of only one class of Shares.
- 67. No fee shall be charged for registration of transfer, transmission, probate, succession certificate and letters of administration, certificate of death or marriage, power of attorney or similar other documents.
- 68. The Company may close the Register of Members or the register of debenture-holders or the register of other Security holders for any period or periods not exceeding in the aggregate forty-five days in each year, but not exceeding thirty days at any one time, subject to giving of previous notice of at least 7 (seven days) or such lesser period as may be specified by SEBI.

## XII. TRANSMISSION OF SHARES

- 69. Subject to the provisions of the applicable Law, on the death of a Member, the survivor or survivors where the Member was a joint holder of the Shares, and his nominee or nominees or legal representatives where he was a sole holder, shall be the only Person(s) recognised by the Company as having any title to his interest in the Shares. Nothing in this Article shall release the estate of the deceased joint holder from any liability in respect of any Share which had been jointly held by him with other Persons.
- 70. Any Person becoming entitled to a Share in consequence of the death or insolvency of a Member may, upon such evidence being produced as the Board may from time to time require, and subject as hereinafter provided, elect, either:
  - (i) to be registered as holder of the Share; or
  - (ii) to make such transfer of the Share as the deceased or insolvent Member could have made.

All the limitations, restrictions and provisions of these Articles relating to the right to transfer and the registration of transfers of Shares shall be applicable to any such notice or transfer as aforesaid as if the death or insolvency of the Member had not occurred and the notice or transfer were a transfer signed by that Member.

- 71. The Board shall, in either case, have the same right to decline or suspend registration as it would have had, if the deceased or insolvent Member had transferred the Share before his death or insolvency.
- 72. If the Person so becoming entitled shall elect to be registered as holder of the Shares, such person shall deliver or send to the Company a notice in writing signed by him stating that he so elects.
- 73. If the Person aforesaid shall elect to transfer the Share, he shall testify his election by executing an instrument of transfer in accordance with the provisions of these Articles relating to transfer of Shares.
- A Person becoming entitled to a Share by reason of the death or insolvency of the holder shall be entitled to the same dividends and other advantages to which he would be entitled if he were the registered holder of the Share, except that he shall not, before being registered as a Member in respect of the Share, be entitled in respect of it to exercise any right conferred by membership in relation to the General Meetings of the Company, provided that the Board may, at any time, give notice requiring any such Person to elect either to be registered himself or to transfer the Share, and if the notice is not complied with within 90 (ninety) days, the Board may thereafter withhold payment of all dividends, bonuses or other moneys payable in respect of the Share, until the requirements of the notice have been complied with.

The provisions as mentioned above, to the extent relevant, shall be also applicable on Debentures and other securities of the Company, *mutatis mutandis*.

#### 75. Share Warrant

- (i) Share warrants may be issued as per the provisions of Applicable Law.
- (ii) Power to issue share warrants

The Company may issue share warrants subject to, and in accordance with the provisions of the Act, and accordingly the Board may in its discretion, with respect to any share which is fully paid-up on application in writing signed by the persons registered as holder of the share, and authenticated, by such evidence (if any) as the Board may, from time to time, require as to the identity of the person signing the application, and on receiving the certificate (if any) of the share, and the amount of the stamp duty on the warrant and such fee as the Board may from time to time require, issue a share warrant.

## (iii) Deposit of share warrant

- (a) The bearer of a share warrant may at any time deposit the warrant at the office of the Company, and so long as the warrant remains so deposited, the depositor shall have the same right of signing a requisition for calling a meeting of the Company, and of attending, and voting and exercising the other privileges of a Member at any meeting held after the expiry of two clear days from the time of deposit as if his name were inserted in the Register of Members as the holder of the share included in the deposited warrant.
- (b) Not more than one person shall be recognised as depositor of the share warrant.
- I The Company shall, on two days' written notice, return the deposited share warrant to the depositor.
- (iv). Privileges and disabilities of the holders of share warrant
  - (a) Subject as herein otherwise expressly provided, no person shall, as bearer of a share warrant sign a requisition for calling a meeting of the Company, or attend or vote or exercise any other privileges of a Member at a meeting of the Company, or be entitled to receive any notices from the Company.
  - (b) The bearer of a share warrant shall be entitled in all other respects to the same privileges and advantages as if he was named in the Register of Members as the holder of the share included in the warrant, and shall be a Member of the Company.
- (v). Issue of new Share Warrant or Coupon

The Board may, from time to time, make rules as to the terms on which (if it shall think fit) a new share warrant or coupon may be issued by way of renewal in case of defacement, loss or destruction

## XIII. FORFEITURE OF SHARES

- 76. If a Member fails to pay any call, or instalment of a call or any part thereof, on the day appointed for payment thereof, the Board may, at any time thereafter during such time as any part of the call or instalment remains unpaid, serve a notice on him requiring payment of so much of the call or instalment as is unpaid, together with any interest which may have accrued.
- 77. The notice issued under Article 76 shall:
  - (i) name a further day (not being earlier than the expiry of 14 (fourteen) days from the date of service of the notice) on or before which the payment required by the notice is to be made; and
  - (ii) state that, in the event of non-payment on or before the day so named, the Shares in respect of which the call was made will be liable to be forfeited.

- 78. If the requirements of any such notice as aforesaid is not complied with, any Share in respect of which the notice has been given may, at any time thereafter, before the payment required by the notice has been made, be forfeited by a resolution of the Board to that effect.
- 79. A forfeited Share may be sold or otherwise disposed of on such terms and in such manner as the Board thinks fit.
- 80. At any time before a sale or disposal as aforesaid, the Board may cancel the forfeiture on such terms as it thinks fit.
- A Person whose Shares have been forfeited shall cease to be a Member in respect of the forfeited Shares, but shall, notwithstanding the forfeiture, remain liable to pay to the Company all monies which, at the date of forfeiture, were presently payable by the Person to the Company in respect of the Shares.
- 82. The liability of such Person shall cease if and when the Company shall have received payment in full of all such monies in respect of the Shares.
- 83. A duly verified declaration in writing that the declarant is a Director, the manager or the Secretary of the Company, and that a Share in the Company has been duly forfeited on a date stated in the declaration, shall be conclusive evidence of the facts therein stated as against all Person claiming to be entitled to the Share.
- 84. The Company may receive the consideration, if any, given for the Share on any sale or disposal thereof and may execute a transfer of the Share in favour of the Person to whom the Share is sold or otherwise disposed of.
- 85. The transferee shall there upon be registered as the holder of the Share.
- 86. The transferee shall not be bound to ascertain or confirm the application of the purchase money, if any, nor shall his title to the Share be affected by any irregularity to invalidity in the proceedings in reference to the forfeiture, sale or disposal of the Share.
- 87. The provision of these Articles as to forfeiture shall apply in the case of non-payment of any sum which, by the terms of issue of a Share, become payable at a fixed time, whether on account of the nominal value of the Share or by way of premium, as the same had been payable by virtue of a call duly made and notified.

## XIV SHARES AND SHARE CERTIFICATES

- 88. The Company shall cause to be kept a Register of Members in accordance with Section 88 of the Act. The Company shall be entitled to maintain in any country outside India a "foreign register" of Members or Debenture holders resident in that country
- 89. Subject to provision of applicable Law, a Person subscribing to Shares of the Company shall have the option either to receive certificates for such Shares or hold the Shares with a Depository in electronic form. Where Person opts to hold any Share with the Depository, the Company shall intimate such Depository of details of allotment of the Shares to enable the Depository to enter in its records the name of such Person as the Beneficial Owner of such Shares. Where a Person opts to hold any Share with the Depository, the rights and obligations of the parties concerned and matters connected therewith or incidental thereof, shall be governed by the provisions of the Depositories Act, 1996 as amended from time to time or any statutory modification thereto or re-enactment thereof. Such a Person who is the Beneficial Owner of the Shares can at any time opt-out of a Depository, if permitted by the Law, in respect of any Shares in the manner provided by the Depositories Act and the regulations made thereunder and the Company shall in the manner and within the time prescribed, issue to the Beneficial Owner the required certificate of Shares.
- 90. Unless the Shares have been issued in dematerialized form, every person whose name is entered as a Member in the Register of Members shall be entitled to receive within two Months after incorporation, in case of subscribers to the Memorandum or after allotment or within one Month after the application for the registration of transfer or transmission or sub-division or consolidation or renewal of any of its

Shares as the case may be or within a period of six Months from the date of allotment in the case of any allotment of Debenture or within such other period as the conditions of issue shall be provided –

- (i) one certificate for all his Shares without payment of any charges; or
- (ii) several certificates, each for one or more of his Shares, upon payment of twenty rupees for each certificate after the first.
- 91. Every certificate of Shares shall be under the Seal of the Company, if any, and shall specify the number and distinctive numbers of Shares to which it relates and amount paid-up thereon and shall be signed by two Directors or by a Director and the Company Secretary. The common Seal shall be affixed in the presence of the Persons required to sign the certificate. Further, out of the two Directors there shall be at least one Director other than managing or whole-time Director, where the composition of the Board so permits. *Provided that* in respect of a Share or Shares held jointly by several Persons, the Company shall not be bound to issue more than one certificate and delivery of a certificate for a Share to one of several joint-holders shall be sufficient delivery to all such holders.
- 92. If any Share stands in the names of 2 (two) or more Persons, the Person first named in the Register of Members of the Company shall as regards voting at General Meetings, service of notice and all or any matters connected with the Company, except the transfer of Shares and any other matters herein otherwise provided, be deemed to be sole holder thereof but joint holders of the Shares shall be severally as well as jointly liable for the payment of all deposits, instalments and calls due in respect of such Shares and for all incidents thereof according to these Articles.
- 93. The Board may subject to the provisions of the Act, accept from any member on such terms and conditions as they think fit, a surrender of his Shares or stock or any part thereof.
- 94. If any certificate be worn out, defaced, mutilated or torn or if there be no further space on the back thereof for endorsement of transfer or in case of sub-division or consolidation of Shares, then upon production and surrender thereof to the Company, a new certificate may be issued in lieu thereof, and if any certificate is lost or destroyed then upon proof thereof to the satisfaction of the Company and on execution of such indemnity as the Company deems adequate, being given, a new certificate in lieu thereof shall be given to the party entitled to such lost or destroyed certificate. Every certificate under this Article shall be issued without payment of fee if the Board so decides, or on payment of such fee (not exceeding ₹ 20 for each certificate) as the Directors shall prescribe. *Provided that* no fee shall be charged for issue of new certificates in replacement of those which are old, defaced or worn out or where there is not further space on the back thereof for endorsement of transfer or in case of sub-division or consolidation of Shares.

Provided that notwithstanding what is stated above, the Directors shall comply with such rules or regulations and requirements of any stock exchange including the SEBI (Listing Obligations and Disclosure Requirements) Regulations, 2015, or the rules made under the Act or the rules made under Securities Contracts (Regulation) Act, 1956, as amended or any other act or rules applicable in this behalf.

The provisions of this Article shall *mutatis mutandis* apply to issue of certificates for any other Securities, including Debentures, of the Company.

- 95. Subject to the provisions of Section 89 of the Act, a Person whose name is entered in the Register of Members of the Company as the holder of the Shares but who does not hold the beneficial interest in such Shares shall file with the Company, a declaration to that effect in the form prescribed under the Act and the Company shall make necessary filings with the Registrar as may be required, within a prescribed period as set out in the Act and the rules framed thereunder.
- 96. Subject to provisions of Section 90 of the Act, every individual, who acting alone or together, or through one or more persons or trust, including a trust and Persons resident outside India, holds beneficial interests, of not less than twenty-five per cent. Or such other percentage as may be prescribed under the Act, in Shares of the Company or the right to exercise, or the actual exercising of significant influence or control as defined in clause (27) of Section 2 of the Act, over the Company shall make a declaration to the Company, specifying the nature of his interest and other particulars, in such manner and within

such period of acquisition of the beneficial interest or rights and any change thereof. The Company shall maintain a register of the interest declared by such individuals and changes therein which shall include the name of individual, his date of birth, address, details of ownership in the Company and such other details as may be prescribed under the Act.

97. Notwithstanding anything contained hereinabove, a Member has a right to nominate one or more persons as his/her nominee(s) to be entitled to the rights and privileges as may be permitted under the law of such member in the event of death of the said member/s subject to the provisions of the Companies Act, 2013, and other applicable Laws.

#### XV. SHAREHOLDERS' MEETINGS

- 98. An Annual General Meeting shall be held each year within the period specified by the Law. Not more than 15 (fifteen) Months shall elapse between the date of one Annual General Meeting of the Company and that of the next. Nothing contained in the foregoing provisions shall be taken as affecting the right conferred upon the Registrar under the provisions of Section 96 of the Act to extend the time within which any Annual General Meeting may be held. Every Annual General Meeting shall be called during business hours on a day that is not a national holiday (declared as such by the Central Government), and shall be held either at the registered Office or at some other place within the city in which the registered Office of the Company is situate, as the Board may determine. Every Member of the Company shall be entitled to attend every General Meeting either in person or by Proxy.
- 99. All notices of, and other communications relating to, any General Meeting shall be forwarded to the Auditor of the Company, and the Auditor shall, unless otherwise exempted by the Company, attend either by himself or through his authorised representative, who shall also be qualified to be an Auditor, any General meeting and shall have right to be heard at such meeting on any part of the business which concerns him as the Auditor.
- 100. All General Meetings other than the Annual General Meeting shall be called extraordinary General Meetings.
- 101. Subject to the provisions of the Act, the business of an Annual General Meeting shall be the consideration of financial statements and the reports of the Board of Directors and auditors; the declaration of any Dividend; the appointment of Directors in place of those retiring; the appointment of, and the fixing of the remuneration of, the Auditors; in the case of any other meeting, all business shall be deemed to be special.
- 102. No business shall be discussed at any General Meeting except election of a Chairperson while the chair is vacant.
- 103. (i) The Board may, whenever it thinks fit, call an extraordinary General Meeting.
  - (ii) The Board shall on the requisition of such number of Member or Members of the Company as is specified in Section 100 of the Act, forthwith proceed to call an extra-ordinary General Meeting of the Company and in respect of any such requisition and of any meeting to be called pursuant thereto, all other provisions of Section 100 of the Act shall for the time being apply.
  - (iii) A General Meeting of the Company may be convened by giving not less than clear 21 (twentyone) days' notice either in writing or through electronic mode in such manner as prescribed
    under the Act, *provided that* a General Meeting may be called after giving a shorter notice if
    consent is given in writing or by electronic mode (a) in the case of an Annual General Meeting,
    by not less than 95% (ninety-five percent) of the members entitled to vote thereat; and (b) in the
    case of any other General Meeting, by majority in number of members entitled to vote and who
    represent not less than 95% (ninety-five percent) of such part of the paid-up Share Capital of
    the Company as gives a right to vote at such General Meeting. Provided that where any Member
    of the Company is entitled to vote only on some resolution or resolutions to be moved at a
    meeting and not on the others, those Members shall be taken into account for the purposes of
    this Article in respect of the former resolution or resolutions and not in respect of the latter.
  - (iv) Notice of every General Meeting shall be given to the Members and to such other Person or

- Persons as required by and in accordance with Sections 101 and 102 of the Act and it shall be served in the manner authorized by Section 20 of the Act.
- (v) Any accidental omission to give notice to, or the non-receipt of such notice by, any Member or other Person who is entitled to such notice for any meeting shall not invalidate the proceedings of the meeting.
- (vi) Subject to the provisions contained under Section 115 of the Act, where, by any provision contained in the Act or in these Articles, special notice is required of any resolution, notice of the intention to move such resolution shall be given to the Company by such number of Members holding not less than one per cent of total voting power or holding Shares on which such aggregate sum not exceeding five lakh rupees, has been paid-up and the Company shall immediately after receipt of the notice, give its members notice of the resolution at least 7 (seven) days before the meeting, exclusive of the day of dispatch of notice and day of the meeting, in the same manner as it gives notice of any General Meetings.

#### XVI. PROCEEDINGS AT SHAREHOLDERS' MEETINGS

- 104. The Chairman of the Board of Directors shall be entitled to take the chair at every General Meeting, or if there be no such Chairman, or if at any meeting he shall not be present within fifteen minutes after the time appointed for holding such meeting, or shall decline to take the chair, the Directors present shall elect one of them as Chairman and if no Director be present or if the Directors present decline to take the chair, then the Members present shall elect one of their Members to be a Chairman. If a poll is demanded on the election of the Chairman it shall be taken forthwith in accordance with the provisions of the Act and the Chairman elected on show of hands shall exercise all the powers of the Chairman under the said provisions. If some other person is elected as a result of the poll he shall be the Chairman for the rest of the meeting.
- 105. No business shall be discussed at any General Meeting except the election of a Chairman whilst the chair is vacant.
- 106. No business shall be transacted at any General Meeting, unless a quorum of Members is present at the time when the meeting proceeds to transact business.
- 107. Save as otherwise provided herein, the quorum for the General Meetings shall be as provided in Section 103 of the Act.
- 108. In the event a quorum as required herein is not present within 30 (thirty) minutes of the appointed time, then subject to the provisions of Section 103 of the Act, the General Meeting shall stand adjourned to the same place and time 7 (seven) days later or to such other date and such other time and place as the Board may determine, *provided that* the agenda for such adjourned General Meeting shall remain the same. The said General Meeting if called by requisitionists under Section 100 of the Act shall stand cancelled.
- 109. In case of an adjourned meeting or of a change of day, time or place of meeting, the Company shall give not less than 3 (three) days' notice to the Members either individually or by publishing an advertisement in the newspapers (one in English and one in vernacular language) which is in circulation at the place where the registered Office of the Company is situated.
- 110. The required quorum at any adjourned General Meeting shall be the same as that required at the original General Meeting.
- 111. If at the adjourned meeting also a quorum is not present within 30 (thirty) minutes from the time appointed for holding such meeting, the Members present shall be the quorum and may transact the business for which the meeting was called.
- 112. The Chairperson may, with the consent of Members at any meeting at which a quorum is present, and shall, if so directed at the meeting, adjourn the meeting, from time to time and from place to place.
- 113. No business shall be transacted at any adjourned General Meeting other than the business left unfinished at the meeting from which the adjournment took place.

- When a meeting is adjourned for 30 (thirty) days or more, notice of the adjourned meeting shall be given as in the case of an original meeting.
- Save as aforesaid, and as provided in Section 103 of the Act, it shall not be necessary to give any notice of an adjournment or of the business to be transacted at an adjourned meeting.
- Before or on the declaration of the results of the voting on any resolution on a show of hands, a poll may be ordered to be taken by the Chairperson of the meeting on his/her own motion and shall be ordered to be taken by him/her on a demand made in accordance with Section 109 of the Act.
- 117. The demand for a poll may be withdrawn at any time by the person or persons who made the demand.
- 118. Notwithstanding anything contained elsewhere in these Articles, the Company:
  - (i) shall, in respect of such items of business as the Central Government may, by notification, declare or which are under any other applicable Law required to be transacted only by means of postal ballot; and
  - (ii) may, in respect of any item of business, other than ordinary business and any business in respect of which Directors or auditors have a right to be heard at any meeting, transact by means of postal ballot,

in such manner as may be prescribed, instead of transacting such business at a General Meeting and any resolution approved by the requisite majority of the Members by means of such postal ballot, shall be deemed to have been duly passed at a General Meeting convened in that behalf and shall have effect accordingly.

- 119. Directors may attend and speak at General Meetings, whether or not they are Shareholders.
- 120. A body corporate being a Member shall be deemed to be personally present if it is represented in accordance with Section 113 of the Act and the Articles.
- 121. The Chairperson of the Board of Directors or in his absence the vice-Chairperson of the Board shall, preside as chairperson at every General Meeting, annual or extraordinary.

#### XVII. VOTES OF MEMBERS

- 122. Subject to any rights or restrictions for the time being attached to any class or classes of Shares:
  - (i) on a show of hands, every Member present in person shall have one vote; and
  - (ii) on a poll, the voting rights of Members shall be in proportion to their Share in the paid-up Share Capital.
- 123. In the case of an equality of votes, the Chairman shall, on a poll (if any) have casting vote in addition to the vote or votes to which he may be entitled as a Member.
- 124. A Member paying the whole or a part of the amount remaining unpaid on any share held by them although no part of that amount has been called up, shall not be entitled to any voting rights in respect of the monies so paid by him until the same would but for such payment become presently payable.
- 125. No Member shall exercise any voting rights in respect of any Shares registered in his name on which any calls or other sums presently payable by him have not been paid or in regard to which the Company has exercised any right of lien or which have been transferred to IEPF.
- 126. At any General Meeting, a resolution put to vote of the meeting shall be decided as per the provisions of the Act and applicable SEBI Regulations, unless a poll is (before or on the declaration of the result of the voting on any resolution on show of hands) demanded by any Member or Members present in Person or by Proxy, and having not less than one-tenth of the total voting power or holding Shares on which an aggregate sum of not less than ₹ 5,00,000 (Rupees five lakh) or such higher amount as may be prescribed

- has been paid up.
- 127. Any business other than that upon which a poll has been demanded may be proceeded with, pending the taking of the poll.
- 128. A Member may exercise his vote at a meeting by electronic means in accordance with Section 108 of the Act and shall vote only once.
- 129. In case of joint holders, the vote of the senior who tenders a vote, whether in Person or Proxy, shall be accepted to the exclusion of the votes of the other joint holders. For this purpose, seniority shall be determined by the order in which the names are stated in the Register of Members of the Company.
- 130. A Member of unsound mind, or in respect of whom an order has been made by any court having jurisdiction, may vote, whether on a show of hands or on a poll, by his committee or other legal guardian, and any such committee or guardian may, on a poll, vote by Proxy.
- 131. No Member shall be entitled to exercise any voting rights either personally or by Proxy at any General Meeting or meeting of a class of Shareholders either upon a show of hands or upon a poll in respect of any Shares registered in his/her name on which any calls or other sums presently payable by him in respect of Shares in the Company have not been paid.
- 132. No objection shall be raised to the qualification of any voter except at the General Meeting or adjourned General Meeting at which the vote objected to is given or tendered, and every vote not disallowed at such General Meeting and whether given personally or by Proxy or otherwise shall be deemed valid for all purpose. Any such objection made in due time shall be referred to the Chairperson of the General Meeting whose decision shall be final and conclusive.
- 133. A declaration by the Chairperson of the meeting of the passing of a resolution or otherwise by show of hands and an entry to that effect in the books containing the minutes of the meeting of the Company shall be conclusive evidence of the fact of passing of such resolution or otherwise.
- 134. Any poll duly demanded on the question of adjournment shall be taken forthwith. A poll demanded on any other question (not being a question relating to the election of a Chairperson or adjournment of the meeting) shall be taken at such time not exceeding 48 hours from the time when the demand was made, as the Chairperson may direct.
- 135. The demand of a poll shall not prevent the continuance of a meeting for the transaction of any business other than the question of which a poll has been demanded.
- Where a poll is to be taken, the Chairperson of the meeting shall appoint two scrutinisers to scrutinise the votes given on the poll and to report thereon to him/her in accordance with Section 109 of the Act.
- 137. The Chairperson shall have power, at any time before the result of the poll is declared to remove a scrutiniser from office and to fill vacancies in the office of scrutiniser arising from such removal or from any other cause.
- 138. The Chairperson of the meeting shall have power to regulate the manner in which a poll shall be taken.
- 139. The result of the poll shall be deemed to be decision of the meeting on the resolution on which the poll was taken.
- 140. The Chairperson of any meeting shall be the sole judge of the validity of every vote tendered at such meeting.
- On a poll taken at meeting of the Company, a Member entitled to more than one vote, or his Proxy or other person entitled to vote for him, as the case may be, need not, if he votes, use all his votes or cast in the same way all the votes he uses.
- Where a resolution is passed at an adjourned meeting of the Company, the resolution shall, for all purposes, be treated as having been passed on the date on which it was in fact passed and shall not be deemed to have been passed on any earlier date.

- 143. At every Annual General Meeting of the Company, there shall be laid on the table the Directors' report, audited statements of accounts, auditor's report (if not already, incorporated in the audited statements of accounts), the Proxy register with proxies and the register of Directors' holdings.
- 144. A body corporate (whether a company within the meaning of the Act or not) may,
  - (a) if it is member of the Company by a resolution of its board of directors or other governing body, authorize such Person as it thinks fit to act as its representative at any meeting of the Company, or at any meeting of any class of Members of the Company;
  - (b) if it is a creditor, (including a holder of Debentures of the Company) by a resolution of its directors or other governing body, authorise such person as it thinks fit to act as its representative at any meeting of any creditors of the Company held in pursuance of the Act or of any rules made thereunder, or in pursuance of the provisions contained in any Debenture or trust deed, as the case may be.

A Person authorised by resolution as aforesaid shall be entitled to exercise the same rights and power (including the right to vote by Proxy) on behalf of the body corporate which he represents as that body could exercise if it were an individual member, creditor or holder of Debentures of the Company.

#### XVIII. PROXY

- Subject to the provisions of the Act and these Articles, any Member of the Company entitled to attend and vote at a General Meeting of the Company shall be entitled to appoint a Proxy to attend and vote instead of himself and the Proxy so appointed shall have no right to speak at the meeting.
- 146. The Proxy shall not be entitled to vote except on a poll.
- 147. The instrument appointing a Proxy and the power of attorney or other authority, if any, under which it is signed or a notarised copy of that power or authority, shall be deposited at the registered Office not less than 48 (forty eight) hours before the time for holding the meeting or adjourned meeting at which the Person named in the instrument proposes to vote; or in the case of a poll, not less than 24 (twenty four) hours before the time appointed for the taking of the poll; and in default the instrument of Proxy shall not be treated as valid.
- 148. An instrument appointing a Proxy shall be in the form as prescribed under the Act and the rules framed thereunder.
- 149. A vote given in accordance with the terms of an instrument of Proxy shall be valid, notwithstanding the previous death or insanity of the principal or the revocation of the Proxy or of the authority under which the Proxy was executed, or the transfer of the Shares in respect of which the Proxy is given; *provided that* no intimation in writing of such death, insanity, revocation or transfer shall have been received by the Company at its Office before the commencement of the meeting or the adjourned meeting at which the Proxy is used.

# XIX. DIRECTORS

- 150. The business of the Company shall be managed by the Directors who may exercise all such powers of the Company as are not restricted by the Act or by these Articles.
- 151. Subject to the provisions of the Act, the number of Directors shall not be less than 3 (three) and more than 15 (fifteen) *provided that* the Company may appoint more than 15 (fifteen) directors after passing a Special Resolution. At least one Director shall reside in India for a total period of not less than 182 (one hundred and eighty-two) days or for such number of days as may be notified by the Government from time to time in each Financial Year.
- 152. The Directors need not hold any qualification Shares in the Company.
- 153. Subject to the provisions of the Act, each Director shall be paid sitting fees for each meeting of the Board

- or a Committee thereof attended by him, subject to the ceiling prescribed under the Act and other applicable Law.
- 154. The Directors shall also be paid travelling and other expenses for attending and returning from meeting of the Board of Directors (including hotel expenses) and any other expenses properly incurred by them in connection with the business of the Company, in accordance with the provisions of the Act.
- 155. Subject to the applicable provisions of the Act and Law, if any Director, being willing shall be called upon to perform extra services for the purposes of the Company, the Company shall remunerate such Director by such fixed sum or percentage of profits or otherwise as may be determined by the Directors and such remuneration may be either in addition to or in substitution for his remuneration provided above.
- Subject to the provisions of Section 197 and the other applicable provisions of the Act, the remuneration of Directors may be fixed at a particular sum or a percentage of the net profits or partly by one way and partly by the other.
- In the event that a Director is absent for a continuous period of not less than 3 (three) Months from India (an "Original Director"), subject to these Articles, the Board may appoint another person (an "Alternate Director"), not being a person holding any alternate directorship for any other Director or holding directorship in the Company, for and in place of the Original Director. The Alternate Director shall be entitled to receive notice of all meetings and to attend and vote at such meetings in place of the Original Director and generally to perform all functions of the Original Director in the Original Director's absence. No Person shall be appointed as an Alternate Director to an Independent Director unless such Person is qualified to be appointed as an Independent Director of the Company. Any Person so appointed as Alternate Director shall not hold office for a period longer than that permissible to the Original Director and shall vacate the office if and when the Original Director returns to India. If the term of the office of the Original Director is determined before he so returns to India, any provisions in the Act or in these Articles for automatic re-appointment shall apply to the Original Director and not to the Alternate Director.
- 158. The office of a Director shall automatically become vacant, if he is disqualified under any of the provisions of the Act. Further, subject to the provisions of the Act, a Director may resign from his office at any time by giving a notice in writing to the Company and the Board shall on receipt of such notice take note of the same and the Company shall intimate the Registrar and also place the fact of such resignation in the report of Directors laid in the immediately following General Meeting. Such Director may also forward a copy of his resignation along with detailed reasons for the resignation to the Registrar within 30 (thirty) days of resignation. The resignation of a Director shall take effect from the date on which the notice is received by the Company or the date, if any, specified by the Director in the notice, whichever is later.
- Not less than two-thirds of the total number of Directors shall (a) be persons whose period of the office is liable to determination by retirement of Directors by rotation and (b) save as otherwise expressly provided in the Articles or the Act, be appointed by the Company in General Meeting.
- 160. Subject to the provisions Section 169(5) and 169(6) of the Act, at every Annual General Meeting of the Company one-third of such of the Directors for the time being as are liable to retire by rotation, or if their number is not three or a multiple of three the number nearest to one-third, shall retire from office. The Independent Directors and Managing Director (till such person's term ends as per applicable law or term of appointment) shall not be subject to retirement under this Article and shall not be taken into account in determining the number of Directors to retire by rotation. In these Articles a "Retiring Director" means a Director retiring by rotation.
- 161. The Directors who retire by rotation under Article 160 at every Annual General Meeting shall be those who have been longest in office since their last appointment, but as between those who become Directors on the same day, those who are to retire shall, in default of and subject to any agreement amongst themselves, be determined by lot.
- 162. At any Annual General Meeting at which a Director retires, the Company may fill up the vacancy by appointing the Retiring Director who is eligible for re-election or some other Person if a notice for the said purpose has been left at the office of the Company in accordance with the provisions of the Act.

- 163. No Person shall be appointed as a Director unless he furnishes to the Company his Director Identification Number under Section 154 of the Act or any other number as may be prescribed under Section 153 of the Act and a declaration that he is not disqualified to become a Director under the Act.
- No Person appointed as a Director shall act as a Director unless he gives his consent to hold the office as a Director and such consent has been filed with the Registrar within 30 (thirty) days of his appointment in the manner prescribed in the Act.
- 165. Subject to the provisions of the Act, the Directors shall have the power, at any time and from time to time to appoint any Persons as additional Director in addition to the existing Directors so that the total number of Directors shall not at any time exceed the number fixed for Directors in these Articles. Any Director so appointed shall hold office only until the next following Annual General Meeting or the last date on which the Annual General Meeting should have been held, whichever is earlier, but shall be eligible for re-appointment as Director.
- 166. The Company, may by Ordinary Resolution, of which special notice has been given in accordance with the Section 169 of the Act, remove any Director including the Managing Director, if any, before the expiration of the period of his office. Notwithstanding anything contained in these Articles or in any agreement between the Company and such Director, such removal shall be without prejudice to any contract of service between him and the Company.
- 167. If the office of any Director appointed by the Company in General Meeting, is vacated before his term of office expires in the normal course, the resulting casual vacancy may be filled up by the Board at a meeting of the Board but any Person so appointed shall retain his office so long only as the vacating Director would have retained the same if such vacancy had not occurred.
- 168. In the event of the Company borrowing any money from any financial corporation or institution or government or any government body or a collaborator, bank, Person or Persons or from any other source, while any money remains due to them or any of them the lender concerned may have and may exercise the right and power to appoint, from time to time, any Person or Persons to be a Director or Directors of the Company and the Directors so appointed, shall not be liable to retire by rotation, subject however, to the limits prescribed by the Act and as permitted under applicable Law. Any Person so appointed may at any time be removed from the office by the appointing authority who may from the time of such removal or in case of death or resignation of Person, appoint any other or others in his place. Any such appointment or removal shall be in writing, signed by the appointee and served on the Company. Such Director need not hold any qualification Shares.
- 169. The Company may, subject to the provisions of the Act and Law, take and maintain any insurance as the Board may think fit on behalf of its present and/or former Directors and key managerial personnel for indemnifying all or any of them against any liability for any acts in relation to the Company for which they may be liable but have acted honestly or reasonably.

# XX. MANAGING DIRECTOR, WHOLE TIME DIRECTOR AND KEY MANAGERIAL PERSONNEL

- 170. The Board may, from time to time, subject to Section 196 and other applicable provisions of the Act, appoint one or more of their Directors to the office of the managing director or whole time Director for such period not exceeding five years at time as they may think fit to manage the affairs and business of the Company and on such remuneration and other terms, as they think fit and subject to the terms of any agreement entered into in any particular case, may revoke such appointment.
- 171. The Managing Director or Managing Directors or whole-time Director so appointed shall be liable to retire by rotation. A Managing Director or Whole-time Director who is appointed as Director immediately on the retirement by rotation shall continue to hold his office as Managing Director or Whole-time Director and such re-appointment as such Director shall not be deemed to constitute a break in his appointment as Managing Director or Whole-time Director.
- 172. Subject to the provisions of the Act, the Directors, may from time to time entrust and confer upon a Managing Director, whole time director(s), executive director(s) or managers for the time being such of the powers exercisable upon such terms and conditions and with such restrictions as they may think fit

- either collaterally with or to the exclusion of and in substitution for all or any of their own powers and from time to time revoke, withdraw, alter or vary ail or any of such powers
- 173. Subject to the provisions of any contract between him and the Company, the managing director/ whole-time director, shall be subject to the same provisions as to resignation and removal as the other Directors and his appointment shall automatically terminate if he ceases to be a Director.
- 174. Subject to the provisions of the Act, a Managing Director or whole time Director may be paid such remuneration (whether by way of salary, commission or participation in profits or partly in one way and party in other) as the Board may determine subject to the approval of the Shareholders at the next General Meeting and as per the applicable provisions of the Act and SEBI Regulations.
- 175. The Board, subject to Section 179 and any other applicable provisions of the Act, may entrust to and confer upon a Managing Director or whole time Director any of the powers exercisable by them upon such terms and conditions and with such transfers, as they may think fit and either collaterally with or to the exclusion of their own powers and may, from time to time, revoke, withdraw or alter or vary all or any of such powers.
- 176. Subject to the provisions of the Act, the Board and/or any committee, duly constituted by the Board and/or any director, duly empowered by the Board of Directors in this regard, shall be eligible to appoint such Key Managerial Personnel other than the Managing Director and whole time Director already specified in Articles 170 to 175, on such terms and conditions including the remuneration as may be appropriate and required for the proper functioning of the business of the Company. Such Key Managerial Personnel shall be governed by the terms of engagement and shall be responsible for all such things as may be required by the terms of engagement or the Act or any other Law time being in force.

## XXI. MEETINGS OF THE BOARD

- 177. The Board may meet for the conduct of business, adjourn and otherwise regulate its meetings, as it thinks fit, subject to the provisions of the Act and applicable SEBI Regulations.
- 178. A Director may, and the manager or the Secretary of the Company upon the requisition of a Director shall, at any time convene a meeting of the Board, subject to the provisions of the Act.
- 179. Subject to the provisions the Act, the Board shall meet at least 4 (four) times in a year in such a manner that not more than 120 (one hundred and twenty) days shall intervene between 2 (two) consecutive meetings of the Board.
- 180. The quorum for the meeting of the Board shall be one third of its total strength or 2 (two) Directors, whichever is higher, and the participation of the Directors by video conferencing or by other audio visual means shall also be counted for the purpose of quorum. *Provided that* where at any time the number of interested Directors is equal to or exceeds two-thirds of the total strength of the Board, the number of remaining Directors, that is to say the number of Directors who are not interested and present at the meeting being not less than 2 (two), shall be the quorum during such time.
- 181. The continuing Directors may act notwithstanding any vacancy in the Board; but if and so long as their number is reduced below the quorum fixed by the Act for a meeting of the Board, the continuing Directors or Director may act for the purpose of increasing the number of Directors to that fixed for the quorum, or of summoning a General Meeting of the Company, but for no other purpose.
- 182. If quorum is found to be not present within 30 (thirty) minutes from the time when the meeting should have begun or if during the meeting, valid quorum no longer exists, the meeting shall be reconvened at the same time and at the same place 7 (seven) days later. At the reconvened meeting, the Directors present and not being less than 2 (two) Persons shall constitute the quorum and may transact the business for which the meeting was called and any resolution duly passed at such meeting shall be valid and binding on the Company.
- 183. Subject to the provisions of the Act allowing for shorter notice periods, a meeting of the Board shall be convened by giving not less than 7 (seven) days' notice in writing to every Director at his address registered with the Company and such notice shall be sent by hand delivery or by post or by electronic

means.

- 184. Save as otherwise expressly provided in the Act, questions arising at any meeting of the Board shall be decided by a majority of votes.
- 185. The Board may elect a Chairperson for its meetings and determine the period for which he is to hold office. The Board may likewise appoint a vice-chairman of the Board of Directors to preside over the meeting at which the chairman shall not be present. If no such Chairperson is elected, or if at any meeting the Chairperson is not present within 5 (five) minutes after the time appointed for holding the meeting, the Directors present may choose one of their member to be Chairperson of the meeting.
- 186. In case of equality of votes, the Chairperson of the Board shall have the casting vote to decide the matter.
- 187. The Board may, subject to the provisions of the Act, delegate any of its powers to committees consisting of such Member or Members of its body as it thinks fit.
- Any committee so formed shall, in the exercise of the powers so delegated, conform to any regulations that may be imposed on it by the Board and applicable under Law.
- 189. A committee may elect a chairperson of its meetings and may also determine the period for which he is to hold office. If no such chairperson is elected, or if at any meeting the chairperson is not present within 5 (five) minutes after the time appointed for holding the meeting, the members present may choose one of their members to be chairperson of the meeting.
- 190. A committee may meet and adjourn as it thinks fit.
- 191. Questions arising at any meeting of a committee shall be determined by a majority of votes of the Directors present. The Chairperson of the committee, if any, shall not have any second or casting vote.
- 192. Subject to these Articles and Sections 175, 179 and other applicable provisions of the Act, a circular resolution in writing, executed by or on behalf of a majority of the Directors or members of the Committee, shall constitute a valid decision of the Board or committee thereof, as the case may be, *provided that* a draft of such resolution together with the information required to make a fully-informed good faith decision with respect to such resolution and appropriate documents required to evidence passage of such resolution, if any, was sent to all of the Directors or members of the committee (as the case may be) at their addresses registered with the Company in India by hand delivery or by post or by courier, or through such electronic means as may be prescribed under the Act, and has been approved by a majority of the Directors or members who are entitled to vote on the resolution.
- 193. All acts done in any meeting of the Board or of a committee thereof or by any Person acting as a Director shall, notwithstanding that it may be afterwards discovered that his appointment was invalid by reason of any defect for disqualification or had terminated by virtue of any provisions contained in the Act, or in these Articles, be as valid as if every such Director or such Person had been duly appointed and was qualified to be a Director.
- 194. Subject to the provisions of the Act, no Director shall be disqualified from his office for contracting with the Company, nor shall any such contract entered into by or on behalf of the Company in which any Director shall be in any way interested be avoided, nor shall any Director contracting or being so interested be liable to account to the Company for any profit realized by any such contract by reason only of such Director holding that office or of the fiduciary relations thereby established; *provided that* every Director who is in any way whether directly or indirectly concerned or interested in a contract or arrangement, entered into or to be entered into by or on behalf of the Company, shall disclose the nature of his concern or interest at a meeting of the Board and shall not participate in such meeting as required under Section 184 and other applicable provisions of the Act, and his presence shall not be counted for the purposes of forming a quorum at the time of such discussion or vote.
- 195. Subject to the provisions of the Act, the Board shall exercise the following powers on behalf of the Company and the said powers shall be exercised only by resolutions passed at the meeting of the Board:

- a. to make calls on Shareholders in respect of money unpaid on their shares;
- b. to authorise buy-back of securities under Section 68 of the Act;
- c. to issue securities, including debentures, whether in or outside India;
- d. to borrow money(ies);
- e. to invest the funds of the Company;
- f. to grant loans or give guarantee or provide security in respect of loans; and
- g. any other matter which may be prescribed under the Act, Companies (Meetings of Board and its Powers) Rules, 2014 and the SEBI Listing Regulations to be exercised by the Board only by resolutions passed at the meeting of the Board.

The Board may, by a resolution passed at a meeting, delegate to any Committee of Directors, the Managing Director, or to any person permitted by Law the powers specified in sub clauses (d) to (f) above. In respect of dealings between the company and its bankers the exercise by the company of the powers specified in clause (d) shall mean the arrangement made by the company with its bankers for the borrowing of money by way of overdraft or cash credit or otherwise and not the actual day to day operation on overdraft, cash credit or other accounts by means of which the arrangement so made is actually availed of.

196. The aforesaid powers shall be exercised in accordance with the provisions of the Companies (Meetings of Board and its Powers) Rules, 2014 and shall be subject to the restrictions on the powers of the Board under section 180 of the Act.

## XXII. POWERS OF THE DIRECTORS

- 197. The Directors shall have powers for the engagement and dismissal of managers, engineers, clerks and assistants and shall have power of general directions, management and superintendence of the business of the Company with full power or do all such acts, matters and things deemed necessary, proper or expedient for carrying on the business of the Company and to make and sign all such contracts, and other government papers and instruments that shall be necessary, proper or expedient, for the authority and direction of the Company except only such of them as by the Act or by these Articles are expressly directed to be exercised by the Members in the General Meeting.
- 198. Subject to Section 179 of the Act, the Directors shall have the right to delegate any of their powers covered under Section 179(3)(d) to Section 179(3)(f) to any committee of the Board, managers, or any other principal officer of the Company as they may deem fit and may at their own discretion revoke such powers.
- 199. The Board of Directors shall, or shall authorize Persons in their behalf, to make necessary filings with governmental authorities in accordance with the Act and other applicable Law, as may be required from time to time.
- 200. Subject to the provisions of the Act, these Articles and other applicable provisions of Law, the Board shall be entitled to exercise all such powers, and to do all such acts and things as the Company is authorized to exercise and do; *provided that* the Board shall not exercise any power or do any act or thing which is directed or required, whether by the Act, or any other statute or by the Memorandum of Association or by these Articles or otherwise, to be exercised or done by the Company in a General Meeting; provided further that in exercising any such power or doing any such act or thing, the Board shall be subject to the provisions in that behalf contained in the Act or any other statute or in the Memorandum of Association of the Company or in these Articles, or in any regulations not inconsistent therewith and duly made thereunder, including regulations made by the Company in General Meeting, but no regulation made by the Company in General meeting shall invalidate any prior act of the Board which would have been valid if that regulation had not been made.
- 201. Subject to the provisions of the Act and any other applicable Law for the time being in force, the Directors shall have the power, from time to time and at their discretion, to borrow, raise or secure the payment of any sum of money for and on behalf of the Company in such manner and upon such terms and conditions in all respects as they think fit and through the issue of Debentures or bonds of the Company or by mortgage or charge upon all or any of the properties of the Company both present and future including its uncalled capital then available.

- 202. The Directors shall have the power to open bank accounts, to sign cheques on behalf of the Company and to operate all banking accounts of the Company and to receive payments, make endorsements, draw and accept negotiable instruments, *hundies* and bills or may authorise any other Person or Persons to exercise such powers.
- 203. All acts done by any meeting of the Board or by a committee of the Board or by any person acting as a Director shall, notwithstanding that it shall afterwards be discovered that there was some defect in the appointment of one or more of such Directors or any person acting as aforesaid, or that they or any of them were disqualified or had vacated office or that the appointment of any of them is deemed to be terminated by virtue of any provisions contained in the Act or in these Articles, be as valid as if every such person had been duly appointed and was qualified to be a Director. Provided nothing in this Article shall be deemed to give validity to acts done by a Director after his appointment has been shown to the Company to be invalid or to have terminated.

#### XXIII. SPECIAL NOTICE

204. Where by any provision contained in the Act or in these Articles special notice is required for any resolution, notice of the intention to move the resolution shall be given to the Company by such number of members holding not less than one percent of total voting power or holding shares on which such aggregate sum not exceeding five lakh rupees, as may be prescribed, has been paid-up and the Company shall give its members notice of the resolution in such manner as may be prescribed.

#### XIV. BORROWING POWERS

- 205. Subject to the provisions of the Act and these Articles the Board may from time to time, at their discretion raise or borrow or secure the payment of any sum or sums of money for and on behalf of the Company. Any such money may be raised or the payment or repayment thereof may be secured in such manner and upon such terms and conditions in all respect as the Board may think fit by promissory notes or by opening loan or current accounts or by receiving deposits and advances at interest with or without security or otherwise and in particular by the issue of bonds, perpetual or redeemable Debentures of the Company charged upon all or any part of the property of the Company (both present and future) including its uncalled capital for the time being or by mortgaging or charging or pledging any lands, buildings, machinery, plant, goods or other property and Securities of the Company or by other means as the Board deems expedient.
- 206. The Board of Directors shall not except with the consent of the Company by way of a Special Resolution, borrow moneys where the moneys to be borrowed together with the moneys already borrowed by the Company (apart from temporary loans obtained from the Company's bankers in the ordinary course of business) exceeds the aggregate of paid-up Share Capital, free reserves and securities premium of the Company.

## XV. DIVIDEND AND RESERVES

- 207. The Company in a General Meeting may declare Dividends, to be paid to Members according to their respective rights and interests in the profits and may fix the time for payment and the Company shall comply with the provisions of Section 123-126 of the Act, but no Dividend shall exceed the amount recommended by the Board. However, the Company may declare a smaller dividend in General Meeting
- 208. Subject to the provisions of the Act, the Board may from time to time pay to the Members such interim Dividends as appear to it to be justified by the profits of the Company.
- 209. The Board may, before recommending any Dividend, set aside out of the profits of the Company such sums as it thinks fit as a reserve or reserves which shall, at the discretion of the Board, be applicable for any purpose to which the profits of the Company may be properly applied, including provision for meeting contingencies or for equalising Dividends; and pending such application, may, at the like discretion, either be employed in the business of the Company or be invested in such investments (other than Shares of the Company) as the Board may, from time to time, think fit. The Board may also carry forward any profits which it may consider necessary not to divide, without setting them aside as a reserve.

- 210. No Member shall be entitled to receive payment of any interest or Dividend or bonus in respect of his Share or Shares, whilst any money may be due or owing from him to the Company in respect of such Share or Shares (or otherwise however, either alone or jointly with any other Person or Persons) and the Board of Directors may deduct from the interest or Dividend payable to any Member all such sums of money so due from him to the Company.
- 211. A transfer of Shares does not pass the right to any Dividend declared thereon before the registration of the transfer.
- 212. Subject to the rights of Persons, if any, entitled to Shares with special rights as to Dividends, all Dividends shall be declared and paid according to the amounts paid or credited as paid on the Shares in respect whereof the Dividend is paid, but if and so long as nothing is paid upon any of the Shares in the Company, Dividends may be declared and paid according to the amounts of the Shares.
- 213. No amount paid or credited as paid on a Share in advance of calls shall be treated for the purpose of these Articles as paid on the Share.
- 214. All Dividends shall be apportioned and paid proportionately to the amounts, paid or credited as paid on the Shares during any portion or portions of the period in respect of which the Dividend is paid, but if any Share is issued on terms providing that it shall rank for Dividend as from a particular date such Share shall rank for Dividend accordingly.
- 215. The Board may deduct from any Dividend payable to any Member all sums of money, if any, presently payable by him to the Company on account of calls or otherwise in relation to the Shares.
- 216. Any Dividend, interest or other monies payable in cash in respect of Shares may be paid by electronic mode or by cheque, demand draft or warrant sent through the post directed to the registered address of the holder or, in the case of joint holders, to the registered address of that one of the joint holders who is first named on the Register of Members of the Company, or to such Person and to such address as the holder or joint holders may in writing direct.
- 217. Every such cheque or warrant shall be made payable to the order of the Person to whom it is sent.
- 218. Any one of two or more joint holders of a Share may give effectual receipts for any Dividends, bonuses or other payments in respect of such Share.
- 219. Notice of any Dividend, whether interim or otherwise, that may have been declared shall be given to the Persons entitled to Share therein in the manner mentioned in the Act.
- 220. No Dividend shall bear interest against the Company.
- 221. A Shareholder can waive/forgo the right to receive the Dividend (either final and/or interim) to which he is entitled, on some or all the Shares held by him in the Company. However, the Shareholder cannot waive/forgo the right to receive the Dividend (either final and/or interim) for a part of percentage of Dividend on Share(s).
- Where a Dividend has been declared by the Company but has not been paid or claimed within thirty days from the date of the declaration to any Shareholder entitled to the payment of the dividend, the Company shall, within seven days from the date of expiry of the said period of thirty days, transfer the total amount of Dividend which remains unpaid or unclaimed to a special account to be opened by the Company in that behalf in any scheduled bank to be called the 'Unpaid Dividend Account'.
- 223. Any money transferred to the 'Unpaid Dividend Account' of a company which remains unpaid or unclaimed for a period of 7 (seven) years from the date of such transfer, shall be transferred by the Company to the fund known as Investor Education and Protection Fund established under Section 125 of the Act. There shall be no forfeiture of unclaimed Dividends before the claim becomes barred by law.
- 224. All Shares in respect of which the Dividend has not been paid or claimed for 7 (seven) consecutive years or more shall be transferred by the Company in the name of Investor Education and Protection Fund along with a statement containing such details as may be prescribed. Provided that any claimant of Shares

so transferred shall be entitled to claim the transfer of Shares from Investor Education and Protection Fund in accordance with such procedure and on submission of such documents as may be prescribed.

The Company shall comply with the provisions of the Act in respect of any Dividend remaining unpaid or unclaimed with the Company.

#### XVI. INSPECTION OF ACCOUNTS

- 225. (i) The Board shall cause proper books of account to be maintained under Section 128 and other applicable provisions of the Act.
  - (ii) The Board shall, from time to time, in accordance with the Act, determine whether and to what extent and at what times and places and under what conditions or regulations all books of the Company or any of them, shall be open to the inspection of Members not being Directors.
  - (iii) No Member (not being a Director) or other Person shall have any right of inspecting any account book or document of the Company except as conferred by Law or authorised by the Board or by the Company in General Meetings.
  - (iv) Each Director shall be entitled to examine the books, accounts and records of the Company, and shall have free access, at all reasonable times and with prior written notice, to any and all properties and facilities of the Company.
  - (v) The books containing the minutes of the proceedings of any General Meeting of the Company, or a resolution passed by postal ballot shall:
    - (a) be kept at the registered/corporate Office of the Company; and
    - (b) be open to inspection of any Member without charge, during business hours on all working days other than Saturdays and Sundays or public holiday between 11:00 a.m. to 5:00 p.m.

## XVII. DOCUMENTS AND NOTICES

- 226. Service of documents or notices on Members by the Company
  - 1. A document or notice may be served by the Company on any Member thereof either personally or by sending it by registered post or by speed post or by courier service or by leaving it at his registered address or if he has no registered address in India, to the address if any, within India supplied by him to the Company for serving documents or notice on him or by means of such electronic or other mode as may be prescribed under the Act.
  - 2. A document or notice advertised in a newspaper circulating in the neighbourhood of the registered Office of the Company shall be deemed to be duly served on the day on which the advertisement appears, on every Member of the Company who has no registered address in India and has not supplied to the Company an address within India for the giving of notices to him.
  - 3. A document or notice may be served by the Company on the joint holders of a Share by serving it on the joint holder named first in the Register in respect of the Share.
  - 4. The signature to any document or notice to be given by the Company may be written or printed or lithographed, facsimile or through digital means.
  - 5. Document or notice of every General Meeting shall be served or given in the same manner hereinbefore authorised on or to (a) every Member, (b) every Person entitled to a Share in consequence of the death or insolvency of a Member and (c) the Auditor or Auditors for the time being of the Company d) any other Person or authority as may be applicable under the Act or SEBI Regulations.
  - 6. A document may be served on the Company or an officer thereof by sending it to the Company or officer at the registered Office of the Company by registered post or by speed post or by courier service or by leaving it at its registered Office or by means of such electronic or other

- mode as may be prescribed. Provided that where Securities are held with a Depository, the records of the Beneficial Ownership may be served by such Depository on the Company by means of electronic or other mode.
- 7. Save as otherwise expressly provided in the Act, a document or proceeding requiring authentication by the Company may be signed by a Director, the Manager, or Secretary or any other authorised Officer of the Company and need not be under the common Seal of the Company.

## XVIII. REGISTERS AND DOCUMENTS TO BE MAINTAINED BY THE COMPANY

- 227. The Company shall keep and maintain registers, books and Documents as required by the Act or these Articles, including the following:
  - (1) Register of Investments made by the Company but not held in its own name, as required by Section 187(3) of the Act, and shall keep it open for inspection by any Member or Debenture Holder of the Company without charge.
  - (2) Register of Charges and copies of instrument creating any charge requiring registration according to Section 85 of the Act, and shall keep them open for inspection by any creditor or Member of the Company without fee and for inspection by any person on payment of a fee of rupee ten for each inspection.
  - (3) Register and Index of Members as required by Section 88 of the Act, and shall keep the same open for inspection during business hours, at such reasonable time on every working day as the Board may decide by any member, Debenture Holder, other security holder or Beneficial Owner without payment of fee and by any other person on payment of a fee of rupees fifty for each inspection.
  - (4) Register and Index of Debenture Holders or Security Holders under Section 88 of the Act, and keep it open for inspection during business hours, at such reasonable time on every working day as the Board may decide by any Member, Debenture Holder, other security holder or Beneficial Owner without payment of fee and by any other person on payment of rupees fifty for each inspection.
  - (5) Foreign Register, if so thought fit, as required by Section 88 of the Act, and it shall be open for inspection and may be closed and extracts may be taken therefrom and copies thereof as maybe required in the manner, mutatis mutandis, as is applicable to the Principal Register.
  - (6) Register of Contracts with related parties and companies and firms etc. in which Directors are interested as required by Section 189 of the Act, and shall keep it open for inspection at the registered Office of the Company during business hours by any Member of the Company. The Company shall provide extracts from such register to a Member of the Company on his request, within seven days from the date on which such request is made upon the payment of fee of ten rupees per page.
  - (7) Register of Directors and Key Managerial Personnel etc., as required by Section 170 of the Act and shall keep it open for inspection during business hours and the Members of the Company shall have a right to take extracts therefrom and copies thereof, on a request by the Members, be provided to them free of cost within thirty days. Such register shall also be kept open for inspection at every Annual General Meeting of the Company and shall be made accessible to any person attending the meeting.
  - (8) Register of loans, guarantee, security and acquisition made by the Company as required by Section186 (9) of the Act. The extracts from such register may be furnished to any member of

the Company on payment of fees of ten rupees for each page.

- (9) Books recording minutes of all proceedings of meetings in accordance with the provisions of Section 118 of the Act.
- (10) Copies of Annual Returns prepared under Section 92 of the Act, together with the copies of certificates and documents required to be annexed thereto.

Provided that any Member, Debenture Holder, security holder or Beneficial Owner or any other Person may require a copy of any such register referred to sub-clause (3), (4) or (5), or the entries therein or the copies of annual returns referred to in this sub-clause (10) on payment of a fee of ten rupees for each page. Such copy or entries or return shall be supplied within seven days of deposit of such fee.

# XXIX. COPIES OF MEMORANDUM AND ARTICLES OF ASSOCIATION TO BE SENT TO MEMBERS

- 228. The Company shall subject to the payment of the fee prescribed under Section 17 of the Act, or its statutory modification for the time being in force, on being so required by a member, send to him with seven days of the requirement, a copy of each of the following documents as in force for the time being.
  - (a) The Memorandum,
  - (b) The Articles, and
  - I Every agreement and every resolution referred to in sub-section (1) of Section 117 of the Act, if and in so far as they have not been embodied in the Memorandum of the Company or these Articles.

## XXX. SECRECY

- Every manager, Auditor, trustee, Member of a committee, officer, servant, agent, accountant or other Persons employed in the business of the Company shall, if so required by the Board, before entering upon the duties, sign a declaration pledging himself to observe strict secrecy respecting all bona fide transactions of the Company with its customers and the state of accounts with individuals and in matters relating thereto and shall by such declaration pledge himself not to reveal any of the matters which may come to his knowledge in the discharge of his duties except when required to do so by the Directors or by any General Meeting or by the Law of the country and except so far as may be necessary in order to comply with any of the provisions in these Articles, the provisions of the Act and the Law.
- No Member or other Person (other than a Director) shall be entitled to enter the property of the Company or to inspect or examine the Company's premises or properties or the books of accounts of the Company without the permission of the Board of Directors of the Company for the time being or to require discovery of or any information in respect of any detail of the Company's trading or any matter which is or may be in the nature of trade secret, mystery of trade or secret process or of any matter whatsoever which may relate to the conduct of the business of the Company and which in the opinion of the Board it will be inexpedient in the interest of the Company to disclose or to communicate.

## XXXI DIRECTOR, OFFICER NOT RESPONSIBLE FOR ACTS OF OTHERS

Subject to the provisions of Section 197 of the Act, no Director, Auditor or other officer of the Company shall be liable for the acts, receipts, neglects, or defaults of any other Director or officer or for joining in any receipt or other act for conformity or for any loss or expenses happening to the Company through insufficiency or deficiency of title to any property acquired by order of the Directors for or on behalf of the Company or for insufficiency or deficiency of any security in or upon which any of the monies of the Company shall be invested, or for any loss or damages arising from insolvency or tortuous act of any person, firm or company to or with whom any monies, securities or effects shall be entrusted or deposited or any loss occasioned by any error of judgement, omission, default or oversight on his part or for any other loss, damage, or misfortune whatever which shall happen in relation to the execution of the duties of his office or in relation thereto unless the same shall happen through his own dishonesty.

#### XXXII. WINDING UP

- 232. Subject to the provisions of Chapter XX of the Act and rules made thereunder—
  - (i) If the Company shall be wound up, the liquidator may, with the sanction of a Special Resolution of the Company and any other sanction required by the Act, divide amongst the Members, in specie or kind, the whole or any part of the assets of the Company, whether they shall consist of property of the same kind or not.
  - (ii) For the purpose aforesaid, the liquidator may set such value as he deems fair upon any property to be divided as aforesaid and may determine how such division shall be carried out as between the Members or different classes of Members.
  - (iii) The liquidator may, with the like sanction, vest the whole or any part of such assets in trustees upon such trusts for the benefit of the contributories if he considers necessary, but so that no Member shall be compelled to accept any Shares or other Securities whereon there is any liability.
- 233. The Company may be wound up in accordance with the Act and the Insolvency and Bankruptcy Code, 2016, as amended (to the extent applicable).

#### XXXIII. THE SEAL

- 234. (i) The Board shall provide for the safe custody of the Seal, if any, of the Company.
  - (ii) The Seal shall not be affixed to any instrument except by the authority of resolution of the Board or a committee of the Board authorised by it in that behalf, and except in the presence of at least 1 (one) Director or Company Secretary or any other official of the Company as the Board may decide and that 1 (one) Director or Company Secretary or such official shall sign every instrument to which the Seal of the Company is so affixed in their presence. The Share certificates will, however, be signed and sealed in accordance with Rule 5 of the Companies (Share Capital and Debentures) Rules, 2014, as amended.
  - (iii) The Board shall provide a common Seal for the purposes of the Company, and shall have power from time to time to destroy the same and substitute a new Seal in lieu thereof, and the Board shall provide for the safe custody of the Seal for the time being, and the Seal shall never be used except by the authority of the Board or a committee of the Board previously given.
  - (iv) The Company shall also be at liberty to have an official Seal in accordance with of the Act, for use in any territory, district or place outside India.

## XXXIV.AUDIT

- 235. Subject to the provisions of the Act, the Company shall appoint an Auditor at an Annual General Meeting to hold office from the conclusion of that Annual General Meeting until a continuous period of five years or such time as permitted under the Act and Law, and every Auditor so appointed shall be informed of his appointment.
- 236. The Directors may fill up any casual vacancy in the office of the Auditors within 30 (thirty) days subject to the provisions of Sections 139 and 140 of the Act and the rules framed thereunder.
- 237. The remuneration of the Auditors shall be fixed by the Company in the Annual General Meeting or in such manner as the Company may in the General Meeting determine.

# XXXV. UNDERWRITING

238. Subject to the provisions of Section 40 of the Companies Act, 2013, the Company may at any time pay commission to any person in consideration of his subscribing or agreeing to subscribe (whether absolutely or conditionally) for any Shares or Debentures or Debenture stock in the Company, or

procuring, or agreeing to procure subscriptions (whether absolute or conditional) for any Shares, Debentures or Debenture-stock of the Company, but so that the commission shall not exceed in the case of Shares five per cent of the price at which the Shares are issued and in the case of Debentures two and a half percent of the price at which the Debentures are issued. Such commission shall be paid either out of the proceeds of the issue or the profit of the Company or both. Subject to the provisions of the Act, any commission payable as aforesaid may be satisfied by payment of cash or by allotment of fully or partly paid Shares or Debentures as the case may be or partly in one way and partly in the other.

## XXXVI.GENERAL AUTHORITY

239. Wherever in the Act, it has been provided that the Company shall have any right, privilege or authority or that the Company cannot carry out any transaction unless the Company is so authorized by its Articles then in that case, these Articles hereby authorize and empower the Company to have such rights, privilege or authority and to carry out such transaction as have been permitted by the Act, without there being any specific Article in that behalf herein provided.

## XXXVII. INDEMNITY

- 240. Every officer of the Company shall be indemnified out of the assets of the Company against any liability incurred by him in defending any proceedings, whether civil or criminal, in which judgment is given in his favour or in which he is acquitted or in connection with any application under Section 463 of the Act on which relief is granted to him by the court or the National Company Law Tribunal.
- 241. Subject to the provisions of the Act, no Director, Managing Director or other officer of the Company shall be liable for the acts, receipts, neglects or defaults of any other Directors or Officer, or for joining in any receipt or other act for conformity, or for any loss or expense happening to the Company through insufficiency or deficiency of title to any property acquired by order of the Directors for or on behalf of the Company or for the insufficiency or deficiency of any security in or upon which any of the moneys of the Company shall be invested, or for any loss or damage arising from the bankruptcy, insolvency or tortuous act of any person, company or corporation, with whom any moneys, securities or effects shall be entrusted or deposited, or for any loss occasioned by any error of judgment or oversight on his part, or for any other loss or damage or misfortune whatever which shall happen in the execution of the duties of his office or in relation thereto, unless the same happens through his own dishonesty.

# SECTION IX: OTHER INFORMATION MATERIAL CONTRACTS AND DOCUMENTS FOR INSPECTION

The copies of the following documents and contracts which have been entered or are to be entered into by our Company (not being contracts entered into in the ordinary course of business carried on by our Company and includes contracts entered into until the date of this Draft Red Herring Prospectus) which are or may be deemed material, will be attached to the copy of the Red Herring Prospectus which will be delivered to the RoC for filing and are also available at the following weblink [•]. Copies of the abovementioned contracts and also the documents for inspection referred to hereunder, may be inspected at our Registered and Corporate Office between 10:00 a.m. to 05:00 p.m. on all Working Days from the date of the Red Herring Prospectus until the Bid / Offer Closing Date (except for such agreements executed after the Bid / Offer Closing Date).

#### A. Material Contracts for the Offer

- Offer Agreement dated January 21, 2022, among our Company, the Selling Shareholder and the Book Running Lead Managers.
- 2. Registrar Agreement dated January 21, 2022, among our Company, the Selling Shareholder, and the Registrar to the Offer.
- 3. Service Provider cum Ad Agency Agreement dated January 21, 2022, among Company, the Selling Shareholder and ad agency
- 4. Escrow and Sponsor Bank Agreement dated [●], 2022 among our Company, Selling Shareholder, the Registrar to the Offer, the Book Running Lead Managers, the Syndicate Members, and the Banker(s) to the Offer.
- 4. Share Escrow Agreement dated [●], 2022 among our Company, Selling Shareholder, and the Share Escrow Agent.
- 5. Syndicate Agreement dated [•] among our Company, the Selling Shareholder, the Book Running Lead Managers, the Syndicate Members, and the Registrar to the Offer.
- 6. Underwriting Agreement dated [●] among our Company, the Selling Shareholder, and the Underwriters.
- 7. Monitoring Agency Agreement dated [●] between our Company and Monitoring Agency.

## **B.** Material Documents

- 1. Certified copies of the Memorandum and Articles of Association of our Company, as amended from time to time.
- 2. Certificate of incorporation dated November 5, 2007 issued to our Company under the name of Kamla Retail Limited by the Assistant Registrar of Companies, Punjab, Himachal Pradesh, and Chandigarh.
- 3. Fresh certificate of incorporation dated March 5, 2012 issued by the RoC upon change in the name of our Company from Kamla Retail Limited to Ethos Limited.
- 4. Certificate of commencement of business dated November 16, 2007.
- 5. Annual report for the financial year ended March 31, 2021, March 31, 2020 and March 31, 2019 and audit report for six months period ended September 30, 2021.
- 6. Resolution of meeting of our Board of Directors dated December 1, 2021 authorising the Offer and other related matters.
- 7. Consent letters as specified in Annexure A provided by Selling Shareholders, consenting to participate in the Offer for Sale.

- 8. Resolution of the shareholders of KDDL Limited dated January 18, 2022, approving the alteration of capital structure of our Company
- 9. Resolution of our IPO Committee dated January 21, 2021, approving this Draft Red Herring Prospectus.
- 10. Agreement to sell dated January 1, 2022, to transfer brand names by KDDL Limited in favour of our Company.
- 11. The examination report dated January 19, 2022, of our Statutory Auditor on the Restated Consolidated Summary Statement.
- 12. The report dated January 19, 2022 on the statement of possible special tax benefits issued by our statutory auditors
- 13. Consents in writing of Selling Shareholders, our Directors, our Company Secretary and Compliance Officer, Legal Counsel to the Offer, Legal Counsel to Selling Shareholder, bankers to our Company, the Book Running Lead Managers, independent chartered accountant, the Syndicate Member(s), and the Registrar to the Offer, to act in their respective capacities.
- Written consent dated January 21, 2022 from S.R. Batliboi & Co. LLP, Chartered Accountants, to include their name as required under section 26 (1) of the Companies Act, 2013 read with SEBI ICDR Regulations, in this Draft Red Herring Prospectus, and as an "expert" as defined under section 2(38) of the Companies Act to the extent and in their capacity as our Statutory Auditor, and in respect of their (i) examination report, dated 19, 2022 on our Restated Consolidated Summary Statements; and (ii) their report dated January 19, 2022 on the Statement of Special Tax Benefits in this Draft Red Herring Prospectus and such consent has not been withdrawn as on the date of this Draft Red Herring Prospectus.

However, the term 'expert' shall not be construed to mean an 'expert' as defined under the U.S. Securities Act.

15. Written consent dated January 21, 2022 from B S R & Co. LLP, Chartered Accountants, to include their name as required under section 26 (1) of the Companies Act, 2013 read with SEBI ICDR Regulations, in this Draft Red Herring Prospectus, and as an "expert" as defined under section 2(38) of the Companies Act to the extent and in their capacity as our Predecessor Auditor and such consent has not been withdrawn as on the date of this Draft Red Herring Prospectus.

However, the term 'expert' shall not be construed to mean an 'expert' as defined under the U.S. Securities Act.

- 16. Consent dated January 15, 2022, B K S & Co., Chartered Accountants to include their name this Draft Red Herring Prospectus, and as an "expert" as defined under section 2(38) of the Companies Act to the extent and in their capacity as independent chartered accountant and such consent has not been withdrawn as on the date of this Draft Red Herring Prospectus.
- 17. Report titled "Industry Report on Premium and Luxury Watch Retail in India" dated January 3, 2022 issued by Technopak Advisors Private Limited;
- 18. Consent letter from Technopak dated January 17, 2021, to rely on and reproduce part or whole of the Technopak report and include their name in this Draft Red Herring Prospectus.
- 19. Due diligence certificate dated January 21, 2021, addressed to SEBI.
- 20. In-principle listing approvals dated [•] and [•] issued by BSE and NSE, respectively.
- 21. Tripartite agreement dated March 18, 2019 among our Company, CDSL and the Registrar to the Offer.
- 22. Tripartite agreement dated January 12, 2019 among our Company, NSDL and the Registrar to the Offer.
- 23. SEBI observation letter bearing reference number [●] and dated [●].

# ANNEXURE A

S. no.	Name of the Shareholder	Number of Equity Shares offered in the Offer for Sale	Date of the consent letter to participate in the Offer for Sale	Date of corporate action / board resolution / power of attorney
1	Yashovardhan Saboo	Up to 2,75,000	December 22, 2021	-
2	KDDL Limited	Up to 5,00,000	December 22, 2021	December 21, 2021
3	Mahen Distribution Limited	Up to 50,000	December 22, 2021	December 22, 2021
4	Saboo Ventures LLP	Up to 1,50,000	December 22, 2021	December 22, 2021
5	Anuradha Saboo	Up to 60,000	December 22, 2021	-
6	Jai Vardhan Saboo	Up to 15,000	December 22, 2021	December 31, 2021
7	VBL Innovations Private Limited	Up to 10,500	December 22, 2021	December 29, 2021
8	Anil Khanna	Up to 6,250	December 7, 2021	January 7, 2022
9	Nagarajan Subramanian	Up to 19,231	December 22, 2021	January 6, 2022
10	C. Raja Sekhar	Up to 10,556	December 18, 2021	January 6, 2022
11	Karan Singh Bhandari	Up to 3,000	December 22, 2021	January 7, 2022
12	Harsh Vardhan Bhuwalka	Up to 2,125	December 22, 2021	January 7, 2022
13	Anand Vardhan Bhuwalka	Up to 2,125	December 22, 2021	January 7, 2022
14	Shalini Bhuwalka	Up to 2,125	December 22, 2021	January 7, 2022
15	Manju Bhuwalka	Up to 2,125	December 22, 2021	January 7, 2022
	Total	Up to <b>11,08,037</b>		

I hereby certify and declare that all relevant provisions of the Companies Act, 2013 and the guidelines, regulations or rules issued by the Government of India or the guidelines, or regulations issued by the Securities and Exchange Board of India ("SEBI"), established under Section 3 of the SEBI Act, as the case may be, have been complied with and no statement made in this Draft Red Herring Prospectus is contrary to the provisions of the Companies Act, 2013, the Securities and Contracts (Regulation) Act, 1956, as amended, the Securities and Contracts (Regulation) Rules, 1957, as amended, the Securities and Exchange Board of India Act, 1992, as amended, or rules made or guidelines or regulations issued there under, as the case may be. We further certify that all statements in this Draft Red Herring Prospectus are true and correct.

SIGN	ED	$\mathbf{RV}$
7111	ענינו	$\mathbf{p}_{\mathbf{I}}$

Yashovardhan Saboo

(Managing Director)

Place: Chandigarh

I hereby certify and declare that all relevant provisions of the Companies Act, 2013 and the guidelines, regulations or rules issued by the Government of India or the guidelines, or regulations issued by the Securities and Exchange Board of India ("SEBI"), established under Section 3 of the SEBI Act, as the case may be, have been complied with and no statement made in this Draft Red Herring Prospectus is contrary to the provisions of the Companies Act, 2013, the Securities and Contracts (Regulation) Act, 1956, as amended, the Securities and Contracts (Regulation) Rules, 1957, as amended, the Securities and Exchange Board of India Act, 1992, as amended, or rules made or guidelines or regulations issued there under, as the case may be. We further certify that all statements in this Draft Red Herring Prospectus are true and correct.

SIGNED BY	
Anil Khanna	
(Independent Director)	
Place: Chandigarh	

I hereby certify and declare that all relevant provisions of the Companies Act, 2013 and the guidelines, regulations or rules issued by the Government of India or the guidelines, or regulations issued by the Securities and Exchange Board of India ("SEBI"), established under Section 3 of the SEBI Act, as the case may be, have been complied with and no statement made in this Draft Red Herring Prospectus is contrary to the provisions of the Companies Act, 2013, the Securities and Contracts (Regulation) Act, 1956, as amended, the Securities and Contracts (Regulation) Rules, 1957, as amended, the Securities and Exchange Board of India Act, 1992, as amended, or rules made or guidelines or regulations issued there under, as the case may be. We further certify that all statements in this Draft Red Herring Prospectus are true and correct.

SIGN	1ED	$\mathbf{R}\mathbf{V}$

Nagarajan Subramanian

(Independent Director)

Place: Mumbai

I hereby certify and declare that all relevant provisions of the Companies Act, 2013 and the guidelines, regulations or rules issued by the Government of India or the guidelines, or regulations issued by the Securities and Exchange Board of India ("SEBI"), established under Section 3 of the SEBI Act, as the case may be, have been complied with and no statement made in this Draft Red Herring Prospectus is contrary to the provisions of the Companies Act, 2013, the Securities and Contracts (Regulation) Act, 1956, as amended, the Securities and Contracts (Regulation) Rules, 1957, as amended, the Securities and Exchange Board of India Act, 1992, as amended, or rules made or guidelines or regulations issued there under, as the case may be. We further certify that all statements in this Draft Red Herring Prospectus are true and correct.

Neelima Tripathi
(Independent Director)

Place: New Delhi

I hereby certify and declare that all relevant provisions of the Companies Act, 2013 and the guidelines, regulations or rules issued by the Government of India or the guidelines, or regulations issued by the Securities and Exchange Board of India ("SEBI"), established under Section 3 of the SEBI Act, as the case may be, have been complied with and no statement made in this Draft Red Herring Prospectus is contrary to the provisions of the Companies Act, 2013, the Securities and Contracts (Regulation) Act, 1956, as amended, the Securities and Contracts (Regulation) Rules, 1957, as amended, the Securities and Exchange Board of India Act, 1992, as amended, or rules made or guidelines or regulations issued there under, as the case may be. We further certify that all statements in this Draft Red Herring Prospectus are true and correct.

SIGNED BY	
Sundeep Kumar	
(Independent Director)	
Place: Gurgaon	

I hereby certify and declare that all relevant provisions of the Companies Act, 2013 and the guidelines, regulations or rules issued by the Government of India or the guidelines, or regulations issued by the Securities and Exchange Board of India ("SEBI"), established under Section 3 of the SEBI Act, as the case may be, have been complied with and no statement made in this Draft Red Herring Prospectus is contrary to the provisions of the Companies Act, 2013, the Securities and Contracts (Regulation) Act, 1956, as amended, the Securities and Contracts (Regulation) Rules, 1957, as amended, the Securities and Exchange Board of India Act, 1992, as amended, or rules made or guidelines or regulations issued there under, as the case may be. We further certify that all statements in this Draft Red Herring Prospectus are true and correct.

SIGNED BY	
Dilpreet Singh	
(Independent Director	r)

Date: 21 January, 2022

Place: Chandigarh

I hereby certify and declare that all relevant provisions of the Companies Act, 2013 and the guidelines, regulations or rules issued by the Government of India or the guidelines, or regulations issued by the Securities and Exchange Board of India ("SEBI"), established under Section 3 of the SEBI Act, as the case may be, have been complied with and no statement made in this Draft Red Herring Prospectus is contrary to the provisions of the Companies Act, 2013, the Securities and Contracts (Regulation) Act, 1956, as amended, the Securities and Contracts (Regulation) Rules, 1957, as amended, the Securities and Exchange Board of India Act, 1992, as amended, or rules made or guidelines or regulations issued there under, as the case may be. We further certify that all statements in this Draft Red Herring Prospectus are true and correct.

SIGN	ED	$\mathbf{R}\mathbf{V}$

Mohaimin Altaf
(Independent Director)

Place: New Delhi

I hereby certify and declare that all relevant provisions of the Companies Act, 2013 and the guidelines, regulations or rules issued by the Government of India or the guidelines, or regulations issued by the Securities and Exchange Board of India ("SEBI"), established under Section 3 of the SEBI Act, as the case may be, have been complied with and no statement made in this Draft Red Herring Prospectus is contrary to the provisions of the Companies Act, 2013, the Securities and Contracts (Regulation) Act, 1956, as amended, the Securities and Contracts (Regulation) Rules, 1957, as amended, the Securities and Exchange Board of India Act, 1992, as amended, or rules made or guidelines or regulations issued there under, as the case may be. We further certify that all statements in this Draft Red Herring Prospectus are true and correct.

Manoj Gupta		

Place: Chandigarh

(Whole time Director)

SIGNED BY

I hereby certify and declare that all relevant provisions of the Companies Act, 2013 and the guidelines, regulations or rules issued by the Government of India or the guidelines, or regulations issued by the Securities and Exchange Board of India ("SEBI"), established under Section 3 of the SEBI Act, as the case may be, have been complied with and no statement made in this Draft Red Herring Prospectus is contrary to the provisions of the Companies Act, 2013, the Securities and Contracts (Regulation) Act, 1956, as amended, the Securities and Contracts (Regulation) Rules, 1957, as amended, the Securities and Exchange Board of India Act, 1992, as amended, or rules made or guidelines or regulations issued there under, as the case may be. We further certify that all statements in this Draft Red Herring Prospectus are true and correct.

CT.	CN	ED	$\mathbf{RV}$
וכי	(TI)	ענים	1) 1

Patrik Paul Hoffman

(Non-Independent Director)

Place: La Chaux-de-Fonds, Switzerland

I hereby certify and declare that all relevant provisions of the Companies Act, 2013 and the guidelines, regulations or rules issued by the Government of India or the guidelines, or regulations issued by the Securities and Exchange Board of India ("SEBI"), established under Section 3 of the Securities and Exchange Board of India Act, 1992, as amended, as the case may be, have been complied with and no statement made in this Draft Red Herring Prospectus is contrary to the provisions of the Companies Act, 2013, the Securities and Contracts (Regulation) Act, 1956, as amended, the Securities and Contracts (Regulation) Rules, 1957, as amended, the Securities and Exchange Board of India Act, 1992, as amended, or rules made or guidelines or regulations issued there under, as the case may be. I further certify that all statements in this Draft Red Herring Prospectus are true and correct.

#### SIGNED BY THE CHIEF FINANCIAL OFFICER OF OUR COMPANY

Ritesh Kumar Agrawal

Place: Chandigarh

I, Yashovardhan Saboo, hereby confirm and certify that all statements, disclosures, and undertakings made or confirmed by it in this Draft Red Herring Prospectus about or in relation to itself, as one of the Selling Shareholders and its portion of the Offered Shares, are true and correct. I, Yashovardhan Saboo, assume no responsibility for any other statements, disclosures and undertakings, including any statements, disclosures and undertakings made by, or relating to the Company or any other Selling Shareholder or any other person(s) in this Draft Red Herring Prospectus.

Signed by Yashovardhan Saboo

Place: Chandigarh

We, KDDL Limited, hereby confirm and certify that all statements, disclosures, and undertakings made or confirmed by it in this Draft Red Herring Prospectus about or in relation to itself, as one of the Selling Shareholders and its portion of the Offered Shares, are true and correct. We KDDL Limited assume no responsibility for any other statements, disclosures and undertakings, including any statements, disclosures and undertakings made by, or relating to the Company or any other Selling Shareholder or any other person(s) in this Draft Red Herring Prospectus.

#### FOR AND ON BEHALF OF KDDL LIMITED

Signed by Sanjeev Kumar Masown

Designation: Whole Time Director cum Chief Financial Officer

Place: Chandigarh

We, Mahen Distribution Limited, hereby confirm and certify that all statements, disclosures, and undertakings made or confirmed by it in this Draft Red Herring Prospectus about or in relation to itself, as one of the Selling Shareholders and its portion of the Offered Shares, are true and correct. We Mahen Distribution Limited assume no responsibility for any other statements, disclosures and undertakings, including any statements, disclosures and undertakings made by, or relating to the Company or any other Selling Shareholder or any other person(s) in this Draft Red Herring Prospectus.

## FOR AND ON BEHALF OF MAHEN DISTRIBUTION LIMITED

Signed by Sanjeev Kumar Masown Authorised Signatory

Place: Chandigarh

I, Jai Vardhan Saboo, hereby confirm and certify that all statements, disclosures, and undertakings made or confirmed by it in this Draft Red Herring Prospectus about or in relation to itself, as one of the Selling Shareholders and its portion of the Offered Shares, are true and correct. I, Jai Vardhan Saboo, assume no responsibility for any other statements, disclosures and undertakings, including any statements, disclosures and undertakings made by, or relating to the Company or any other Selling Shareholder or any other person(s) in this Draft Red Herring Prospectus.

### SIGNED BY JAI VARDHAN SABOO

Place: Mclean, VA, USA

I, Anuradha Saboo, hereby confirm and certify that all statements, disclosures, and undertakings made or confirmed by it in this Draft Red Herring Prospectus about or in relation to itself, as one of the Selling Shareholders and its portion of the Offered Shares, are true and correct. I, Anuradha Saboo, assume no responsibility for any other statements, disclosures and undertakings, including any statements, disclosures and undertakings made by, or relating to the Company or any other Selling Shareholder or any other person(s) in this Draft Red Herring Prospectus.

#### SIGNED BY ANURADHA SABOO

Place: Chandigarh

We, Saboo Ventures LLP, hereby confirm and certify that all statements, disclosures, and undertakings made or confirmed by it in this Draft Red Herring Prospectus about or in relation to itself, as one of the Selling Shareholders and its portion of the Offered Shares, are true and correct. We, Saboo Ventures LLP, assume no responsibility for any other statements, disclosures and undertakings, including any statements, disclosures and undertakings made by, or relating to the Company or any other Selling Shareholder or any other person(s) in this Draft Red Herring Prospectus.

### SIGNED BY AND ON BEHALF OF SABOO VENTURES LLP

Name: Pawan Kumar Goyal

**Designation: Authorised Signatory** 

Place: Chandigarh

I, Anil Khanna, hereby confirm and certify that all statements, disclosures, and undertakings made or confirmed by it in this Draft Red Herring Prospectus about or in relation to itself, as one of the Selling Shareholders and its portion of the Offered Shares, are true and correct. I, Anil Khanna, assume no responsibility for any other statements, disclosures and undertakings, including any statements, disclosures and undertakings made by, or relating to the Company or any other Selling Shareholder or any other person(s) in this Draft Red Herring Prospectus.

#### SIGNED BY ANIL KHANNA

Place: Chandigarh

I, Nagarajan Subramanian, hereby confirm and certify that all statements, disclosures, and undertakings made or confirmed by it in this Draft Red Herring Prospectus about or in relation to itself, as one of the Selling Shareholders and its portion of the Offered Shares, are true and correct. I, Nagarajan Subramanian, assume no responsibility for any other statements, disclosures and undertakings, including any statements, disclosures and undertakings made by, or relating to the Company or any other Selling Shareholder or any other person(s) in this Draft Red Herring Prospectus.

#### SIGNED BY NAGARAJAN SUBRAMANIAN

Place: Mumbai

I, C. Raja Sekhar, hereby confirm and certify that all statements, disclosures, and undertakings made or confirmed by it in this Draft Red Herring Prospectus about or in relation to itself, as one of the Selling Shareholders and its portion of the Offered Shares, are true and correct. I, C. Raja Sekhar, assume no responsibility for any other statements, disclosures and undertakings, including any statements, disclosures and undertakings made by, or relating to the Company or any other Selling Shareholder or any other person(s) in this Draft Red Herring Prospectus.

#### SIGNED BY C RAJA SEKHAR

Place: Chandigarh

I, Karan Singh Bhandari, hereby confirm and certify that all statements, disclosures, and undertakings made or confirmed by it in this Draft Red Herring Prospectus about or in relation to itself, as one of the Selling Shareholders and its portion of the Offered Shares, are true and correct. I, Karan Singh Bhandari, assume no responsibility for any other statements, disclosures and undertakings, including any statements, disclosures and undertakings made by, or relating to the Company or any other Selling Shareholder or any other person(s) in this Draft Red Herring Prospectus.

### SIGNED BY KARAN SINGH BHANDARI

Place: Chandigarh

I, Harsh Vardhan Bhuwalka, hereby confirm and certify that all statements, disclosures, and undertakings made or confirmed by it in this Draft Red Herring Prospectus about or in relation to itself, as one of the Selling Shareholders and its portion of the Offered Shares, are true and correct. I, Harsh Vardhan Bhuwalka, assume no responsibility for any other statements, disclosures and undertakings, including any statements, disclosures and undertakings made by, or relating to the Company or any other Selling Shareholder or any other person(s) in this Draft Red Herring Prospectus.

### SIGNED BY HARSH VARDHAN BHUWALKA

Place: Bangalore

I, Anand Vardhan Bhuwalka, hereby confirm and certify that all statements, disclosures, and undertakings made or confirmed by it in this Draft Red Herring Prospectus about or in relation to itself, as one of the Selling Shareholders and its portion of the Offered Shares, are true and correct. I, Anand Vardhan Bhuwalka, assume no responsibility for any other statements, disclosures and undertakings, including any statements, disclosures and undertakings made by, or relating to the Company or any other Selling Shareholder or any other person(s) in this Draft Red Herring Prospectus.

### SIGNED BY ANAND VARDHAN BHUWALKA

Place: Kolkata

I, Shalini Bhuwalka, hereby confirm and certify that all statements, disclosures, and undertakings made or confirmed by it in this Draft Red Herring Prospectus about or in relation to itself, as one of the Selling Shareholders and its portion of the Offered Shares, are true and correct. I, Shalini Bhuwalka, assume no responsibility for any other statements, disclosures and undertakings, including any statements, disclosures and undertakings made by, or relating to the Company or any other Selling Shareholder or any other person(s) in this Draft Red Herring Prospectus.

### SIGNED BY SHALINI BHUWALKA

Place: Kolkata

I, Manju Bhuwalka, hereby confirm and certify that all statements, disclosures, and undertakings made or confirmed by it in this Draft Red Herring Prospectus about or in relation to itself, as one of the Selling Shareholders and its portion of the Offered Shares, are true and correct. I, Manju Bhuwalka, assume no responsibility for any other statements, disclosures and undertakings, including any statements, disclosures and undertakings made by, or relating to the Company or any other Selling Shareholder or any other person(s) in this Draft Red Herring Prospectus.

#### SIGNED BY MANJU BHUWALKA

Place: Bangalore

We, VBL Innovations Private Limited, hereby confirm and certify that all statements, disclosures, and undertakings made or confirmed by it in this Draft Red Herring Prospectus about or in relation to itself, as one of the Selling Shareholders and its portion of the Offered Shares, are true and correct. We, VBL Innovations Private Limited, assume no responsibility for any other statements, disclosures and undertakings, including any statements, disclosures and undertakings made by, or relating to the Company or any other Selling Shareholder or any other person(s) in this Draft Red Herring Prospectus.

#### SIGNED BY AND ON BEHALF OF VBL INNOVATIONS PRIVATE LIMITED

Name: Yashovardhan Saboo

**Designation: Director** 

Place: Chandigarh

**Date: January 21, 2022**